

NATIONAL DISASTER RISK REDUCTION AND MANAGEMENT COUNCIL

National Disaster Risk Reduction and Management Center, Camp Aguinaldo, Quezon City, Philippines

NATIONAL TASK FORCE CORONAVIRUS DISEASE-2019 SITUATIONAL REPORT NO. 855

Issued on 1200H, 04 August 2022 Report Coverage: 03 August 2022

GLOBAL SITUATION

The summary of total cases worldwide, countries, and territories affected:



+Source: WHO Global Data as of 03 August 2022

PHILIPPINE SITUATION

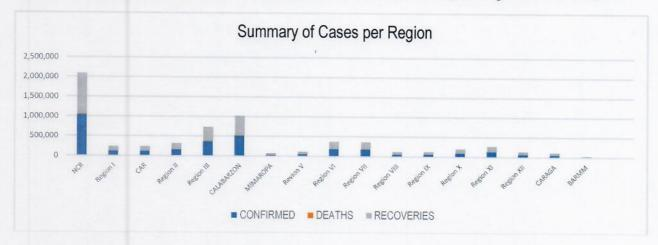
The summary of total cases, active cases, deaths and recoveries in the Philippines are as follows:

	TOTAL	NEW	remarks
Total Cases	3,790,309	+4,439	
Active Cases	34,213		
Deaths	60,773	+11	1.6% Case Fatality Rate
Recoveries	3,695,323	+2,208	97.5% Case Recovery Rate

Source: COVID-19 Tracker as of 04 August 2022 (https://doh.gov.ph/covid19tracker)

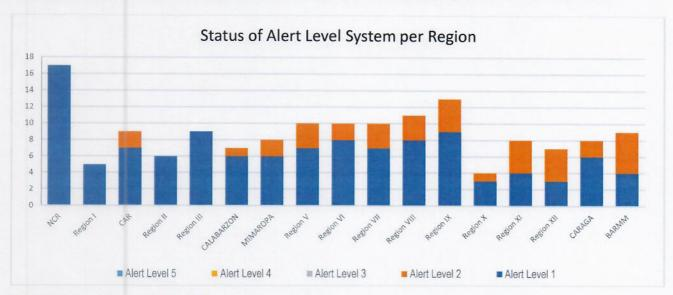
CASES PER REGION

The summary of total cases, active cases, deaths and recoveries per Region are as follows:



STATUS OF ALERT LEVEL SYSTEMS

The summary of Alert Level System as declared by the Interagency Task Force is as follows:



Source: IATF Resolution No. 169-A, s. 2022

Prepared by:

EUGENE F GALANG
Duty Team Leader

REFERENCES: Reports from World Health Organization Office of Civil Defense Department of Health NOTE:

Other reports are available upon request



Republic of the Philippines INTER-AGENCY TASK FORCE FOR THE MANAGEMENT OF EMERGING INFECTIOUS DISEASE NATIONAL TASK FORCE - COVID-19 TASK GROUP RESOURCE MANAGEMENT AND LOGISTICS



Situation Report As of 03 August 2022

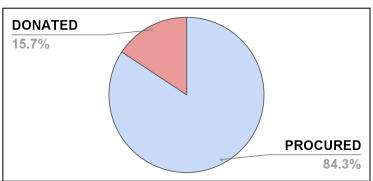
I. DOH-OCD DISTRIBUTION OF SUPPLIES

PARTICULARS	DISPATCHED (PROCURED)	DISPATCHED (DONATED)	DISPATCHED (TOTAL)
Protective Gown	5,509,879	181,635	5,691,514
Protective Suit (Clothing)	5,969,794	213,305	6,183,099
Masks (Surgical)	23,357,079	8,417,576	31,774,655
Head Cover	5,952,274	35,250	5,987,524
Shoe Cover	6,321,149	82,770	6,403,919
Gloves (Surgical)	14,307,812	1,175,900	15,483,712
Goggles	1,050,811	284,498	1,335,309
Masks (N95)	6,224,329	432,025	6,656,354
Masks (KN95)	2,986,742	793,648	3,780,390
Face Shield	4,797,169	468,827	5,265,996
Non-Invasive Ventilator	0	30	30
Alcohol (500ml)	12,608	46,832	59,440

Most distributed medical supply (Procured)	Surgical Mask (23,357,079) pieces
Most distributed medical supply (Donated)	Surgical Mask (8,417,576) pieces
Average Dispatch Percentage (Combined)	96.59%

II. SUMMARY OF PROCURED AND DONATED ITEMS

Total Items Dispatched	115,632,504 individual pieces
Total Procured Items Dispatched	97,467,814 individual pieces
Total Donated Items Dispatched	18,164,690 individual pieces

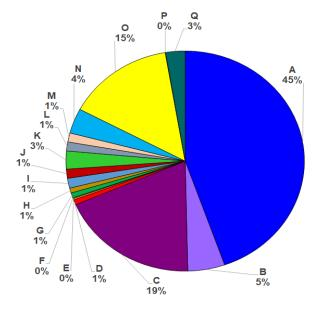


III. STATUS OF PROCURED COVID-19 ANTIGEN KITS

ВАТСН	TOTAL PROCURED	TOTAL DISPATCHED	BALANCE
BATCH 1 (ABBOTT)	E00 000	500,000	0
· BAICH I (ABBOTT)	500,000	100.00%	0.00%
DATCH 2 (CD DIOCENCOD)	E0 000	50,000	0
¹ BATCH 2 (SD BIOSENSOR)	50,000	100.00%	0.00%
DATCH 2 (DADICENI)	15 500	15,500	0
BATCH 3 (RAPIGEN)	15,500	100.00%	0.00%

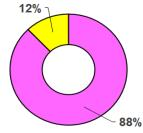
A. Financial Donations Received by OCD

Α	AFP	P 16,901,934.27
В	ANONYMOUS	P 1,903,100.00
С	ВЈМР	P 7,151,337.94
D	DBM	P 273,170.00
E	DENR	P 88,500.00
F	DILG	P 45,000.00
G	DOE	P 273,165.10
Н	DOJ	P 273,165.00
1	MALACAÑANG	P 546,330.20
J	MMDA	P 510,000.00
K	NICA	P 1,000,000.00
L	NSC	P 500,000.00
М	OCD	P 499,700.00
Ν	PHILIPPINE MARINE	P 1,390,350.00
0	PHILIPPINE NAVY	P 5,506,950.00
Р	PRIVATE DONATIONS	P 15,000.00
Q	TRANSGLOBAL CONSOLIDATIONS	P 1,000,000.00



DOMESTIC CASH DONATIONS RECEIVED BY OCD PHP 37,877,702.51

B. Summary of Utilization for Cash Donations (as of 20 April 2021)



Total Cash Donations Received by OCD	Php 37,877.702.51
Cash Donations Utilized	Php 33,279,155.13
Funds Available	Php 4,583,547.38

C. Donations Summary

	DOMESTIC DONATION	INTERNATIONAL DONATION	GRAND TOTAL
MEDICAL SUPPLIES AND EQUIPMENT	8743	561	9304
WATER AND FOOD ITEMS	1990	4	1994
NON-FOOD ITEMS	1404	32	1436
SERVICES	165	6	171
CASH	166	-	166
VARIOUS DONATIONS	137	24	161
OTHERS	37	-	37
VACCINES	12	8	20
RENTALS	3	-	3
Total	12657	635	13292

Prepared by:

Reviewed by:

JAROLD D. MATIAS

JOSE ANGELO A. MANGAOANG

ASEC BERNARDO RAFAELITO R ALEJANDRO IV, CESO IV, MNSA

Approved by:

Head, Task Group Resource Management and Logistics



Republic of the Philippines INTER-AGENCY TASK FORCE FOR THE MANAGEMENT OF EMERGING INFECTIOUS DISEASE NATIONAL TASK FORCE - COVID 19



Task Group on Management of Returning Overseas Filipinos

Summary Report

03 August 2022

TOTAL ARRIVAL OF ROFs 3,836,231

OFWs 2,347,508 **LAND-BASED** 1,517,437 830,071

886,547 **NON-OFWs**

594,913 **FOREIGN NATIONALS**

7,263

DECEASED OFs

SEA-BASED

OSS-MROF BALIK PROBINSYA AND UWIAN NA PROGRAM

TOTAL ASSISTED ROFs: 1,025,878



OWWA COVID-19 RELATED ASSISTANCE TO OFWs

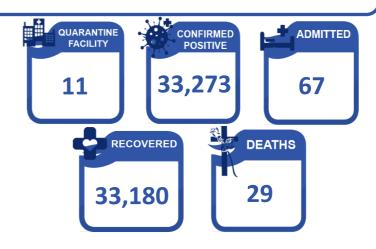
RETURNED TO : 802,538 **HOME REGIONS**

OFW KALINGA : 829,067

TOTAL NO. OF RETURNING FILIPINOS FROM SABAH (As of 22 May 2021)

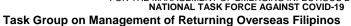
3,289

HEALTH STATUS of ROFs





Republic of the Philippines INTER-AGENCY TASK FORCE FOR THE MANAGEMENT OF EMERGING INFECTIOUS DISEASE NATIONAL TASK FORCE AGAINST COVID-19





TG-MROF Daily Operational Report as of 02 August 2022

		TOTAL ARRIVAL ON AIRPORTS: 3,751,423									1					
ROFs	Tern	NINOY A		TERNATIONAL	AIRPORT	minal 3	CL INTERN	ARK IATIONAL PORT	MACTA INTERN	AN-CEBU IATIONAL PORT	LAOAG AIRPORT	DAVAO AIRPORT	SUBIC AIRPORT	BOHOL-PANGLAO AIRPORT	-	AL ARRIVAL OF
		ril 2020 - ne 2022)		pril 2020 - une 2022)		nly 2020 - ne 2022)		ne 2020 - ne 2022)		ne 2020 - ne 2022)	(18 June - 30 June 2022)	(27 June - 30 June 2022)	(18 June - 30 June 2022)	(Nov. 18 - 30 June 2022)	F	ROFs
	Now	Cumulative	Now	Cumulative	Now	Cumulative	Now	Cumulative	Now	Cumulative	Cumulative	Cumulative	Cumulative	Cumulative	Now	Cumulative
SUBTOTAL	5,311	933,547	3,159	1,040,410	5,985	1,122,226	1,045	331,174	989	270,988	405	29,646	22,808	219	21,378	3,836,231
OFWs	2,427	642,687	829	498,114	2,456	647,211	386	264,371	119	177,937	381	17,586	21,511	165	6,239	2,347,508
Land-based	2,265	515,064	545	303,495	1,969	416,504	267	161,649	101	83,563	352	16,620	20,036	154	5,147	1,517,437
Sea-based	162	127,623	284	194,619	487	230,707	119	102,722	18	94,374	29	966	1,475	11	1,092	830,071
NON-OFWs	1,116	154,848	1,319	369,801	1,940	260,352	217	37,528	167	55,431	24	7,212	1,297	54	4,759	886,547
Foreign Nationals	1,768	136,012	1,011	172,495	1,589	214,663	442	29,275	703	37,620	0	4,848	0	0	10,361	594,913
Deceased OFs	19	7,263													19	7,263
				TOTA	L ARRIV	AL ON SEA	PORTS:	77,545								
ROFs	MA	NILA	c	EBU	SI	JBIC	ВА	TAAN		I-TAWI/ OANGA	DA	VAO	BATA	ANGAS	1	
	Now	Cumulative	Now	Cumulative	Now	Cumulative	Now	Cumulative	Now	Cumulative	Now	Cumulative	Now	Cumulative		
SUBTOTAL	13	69,388	0	1,335	0	1,626	0	1,445	0	3,289	9	145	0	317	1	
OFWs	13	69,388	0	1,335	0	1,626	0	0	0	3,289	9	145	0	317		
Sea-based	13	69,388	0	1,335	0	1,626	0	1,445	0	3,289	9	145	0	317		

ources: 1) OSS Report dated 30 June 2022, 2) BOO Report No. 805 dated 03 August 2022, 3) BOO Human Remains Report No. 742 dated 03 August 2022, and 4) OCD BARMM Report dated 22 May 2021.

ROFS IN TREATMENT AND MONITORING FACILITIES									
No. of QFs	Confirmed Positive		Admitted		Rec	overed	Deaths		
11	Now	Cumulative	Now	Cumulative	Now	Cumulative	Now	Cumulative	
''	7	33,273	0	67	7	33,180	0	29	

Source: 1) BOQ Report No. 804 dated 02 August 2022. (Note: Figures from previous reports may differ due to data verification process.)

OSS-MROF BALIK PROBINSYA & UWIAN NA PROGRAM (May 25, 2020 - April 18, 2022)

		DE OF TRANSPORTA	TION	
ROFs ASSISTED THRU THEIR	Air (NAIA T2)	Land (PITX)	Sea (N. Harbor)	GRAND TOTAL
DESTINATION	Cumulative	Cumulative	Cumulative	
	514,120	415,666	96,092	1,025,878

Sources: 1) OSS Report as of 08 June 2022, 2) PITX Report (Uwian Na Program) dated 09 June 2022 and "DOTr (Hatid Tulong Program) Report of 14 May 2021. "Data starting from June 2 includes LSI and APOR."
(Note: Figures Term previous reports may differ due to data verification process.)

RETURNING FILIPINOS FROM SABAH

SHARMAIN B. TUYAY

Technical Support

TOTAL NO. OF FRO	3,289	
First Batch	July 5, 2020	395
Second Batch	July 29, 2020	394
Third Batch	August 13, 2020	400
Fourth Batch	August 28, 2020	379
Fifth Batch	September 24, 2020	400
Sixth Batch	November 12, 2020	151
Seventh Batch	December 13-20, 2020	Failed deportation due to force majeure
Eighth Batch	March 7, 2021	316
Ninth Batch	April 17, 2021	358
Tenth Batch	May 22, 2021	496
As of June 21, 20	021, 4,683 remaining Filipinos are st	till in Sabah for transfer.

1) OCD BARMM Report dated 22 May 2021. (Note: Figures from previous reports may differ due to data verification process.)

OWWA COVID-19 RELATED ASSISTANCE TO OFWs (March 2020 - November 2021)

Returned to Home Regions	802,538
OFW Kalinga	829,067

Source: 1) OWWA Monitoring Report dated November 2021.

REMAINS OF DECEASED OFs

COUNTRY OF ORIGIN		CAUSE OF DEATH		
COUNTRY	NOW	CUMULATIVE	CUMULATIVE	
TOTAL	19	7,263		7,263
Saudi Arabia	0	798	COVID-19	645
USA	0	287		
United Arab Emirates	0	149	NON COVID-19	6,618
Qatar	0	67		
Kuwait	0	51		
Othere	40	E 011		

Others 19 5,911
Source: 1) BOO Human Remains Report No. 741 dates 25 July 2022.
(Note: Figures from previous reports may differ due to data verification process.)

Prepared by: Reviewed by: Approved by:

> MS. SUSANA E. QUIAMBAO Chief, Response and Operational Coordination Division

DIRAHAMID T BAYAO

Republic of the Philippines Inter-Agency Task Force FOR THE MANAGEMENT OF EMERGENCY INFECTIOUS DISEASE NATIONAL TASK FORCE COVID-19

Task Group on Management of Returning Overseas Filipinos

NARRATIVE REPORT 03 August 2022

ACTIONS TAKEN: Management of Returning Overseas Filipinos (MROF)

The Task Group on Management of Returning Overseas Filipinos (TG-MROF) was created by the National Incident Command-National Task Force COVID 19 to solely cater to the medical and social needs of Returning Overseas Filipinos (ROFs). The TG-MROF in coordination with various government agencies, private entities, and other task groups created to response with the prevailing crisis, regional task units, and local government agencies that are task to facilitate the safe return of the ROFs back to their home provinces.

Members: DND, DOTr, DOLE, DILG, DFA, DOT, DSWD, DOH, OCD, OWWA, BOQ, CAAP, MARINA, PCG, PNP and AFP

ARRIVALS: As of 30 June 2022, a total of <u>3,836,231</u> Returning Overseas Filipinos (ROFs) arrived at the NAIA Terminals 1, 2, and 3, Clark International Airport, Mactan-Cebu International Airport, Laoag International Airport, South Harbor, Subic, Bataan, Zamboanga, and Batangas Port. Of which, a total of <u>2,347,508</u> are OFWs (<u>1,517,437</u> are land-based and <u>830,071</u> are sea-based) and <u>886,547</u> are non-OFWs including <u>594,913</u> Foreign Nationals.

A total of <u>7,263</u> deceased ROFs had arrived in the country from 07 July 2020 – 27 July 2022. Of which, <u>645</u> died due to COVID-19.

QUARANTINE: As of 03 August 2022, a total of <u>33,273</u> ROFs were confirmed positive with COVID-19. Of which, <u>67</u> are admitted at <u>11</u> quarantine facilities, <u>33,180</u> were able to recover and <u>29</u> died.

OSS-MROF BALIK PROBINSYA AND UWIAN NA PROGRAM: As of 30 May 2022, a total of 1,025,878 ROFs were assisted back to their home provinces. Of which, 415,666 were assisted by land, 514,120 by air, and 96,092 by sea.

OWWA COVID-19 RELATED ASSISTANCE TO OFWs: From March 2020 to 10 October, 2021, a total of **829,067** OFWs were assisted by OWWA on their "Returned to Home Regions" program and **801,037** OFWs are also assisted through "OFW Kalinga" program.

RETURNING FILIPINOS (REFs) from SABAH: As of 22 May 2021, a total of <u>3,289</u> REFs from Sabah had arrived in the country. While as of 21 June 2021, a total of <u>4,683</u> remaining Filipinos are still in Sabah for transfer.

Prepared by:

Reviewed by:

SHARMAM B. TUYAY Technical Support MS. SUSANA E. QUIAMBAO
Chief, Response and Operational Coordination Division

Approved by:

DIR. HANID T. BAYAO Director III, Operations Division