

REPUBLIC OF THE PHILIPPINES NATIONAL DISASTER RISK REDUCTION AND NANAGEMENT COUNCIL

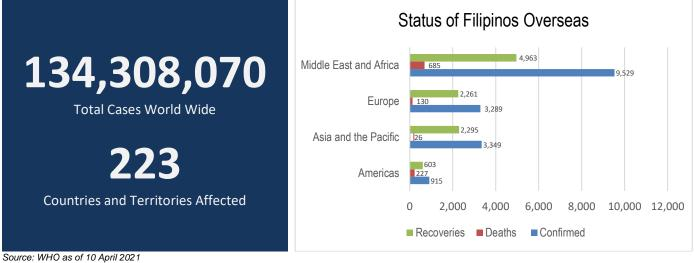
National Disaster Risk Reduction and Management Center, Camp Aguinaldo, Quezon City, Philippines

NATIONAL TASK FORCE

CORONAVIRUS DISEASE-2019 SITUATIONAL REPORT NO. 375

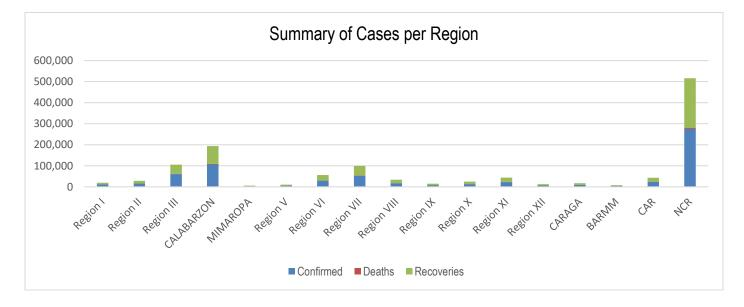
Issued on 1200H, 11 April 2021 Report Coverage: 10 April 2021

GLOBAL SITUATION



PHILIPPINE SITUATION

	TOTAL	NEW	REMARKS
TOTAL CASES	864,868	+11,681	
Active Cases	146,519		16.9% Positivity Rate
DEATHS	14,945	+201	1.73% Case Fatality Rate
Recoveries	703,404	+55,204	81.3% Case Recovery Rate

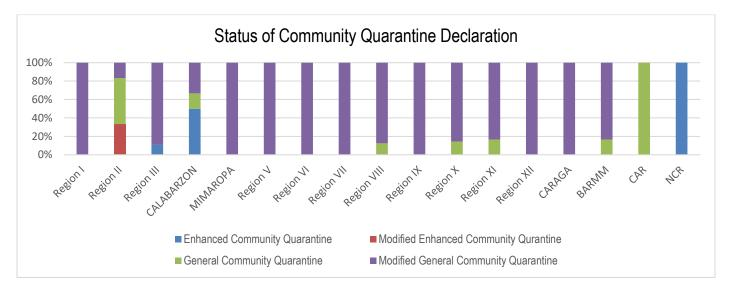


P-D-I-T-R STRATEGY

With reference to the National Action Plan (NAP) for COVID-19, the National Task Force is intensifying efforts to PREVENT the spread of the COVID-19, TEST individuals and communities, ISOLATE those that are identified to be confirmed cases, TREAT and provide with appropriate health care, and REINTEGRATE them back to the community.

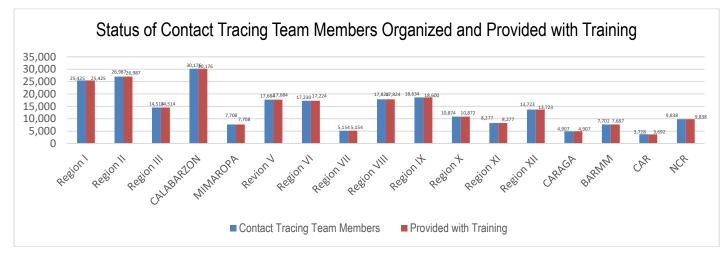
PREVENT

PREVENT enables to change mindsets and behaviors to advocate for a shared responsibility in ensuring compliance to minimum public health standards and protocols and address stigma and division in the communities, workplaces, schools. To implement the PREVENT strategy, community quarantine declarations are made in various localities, enforcing stricter regulations and disease preventive measures particular for areas with high cases. Status of community quarantine declarations is summarized as follows:



DETECT

DETECT entails active screening of those presenting with signs and symptoms of COVID-19 in the community as well as other disease surveillance activities. For this purpose, contact tracing teams have been organized and provided with appropriate training. Summary is as follows:



The overall results of contact tracing are summarized as follows:



Also, part of DETECT strategy is the enhancement of the COVID-19 testing capacities of the country. For this purpose, testing laboratories are setup and provided with appropriate licensing. The summary is as follows:

42

Licensed RT-PCR and GeneXpert Laboratories Laboratories wi

Laboratories with Ongoing Licensing Applications

The overall testing results is summarized as follows:

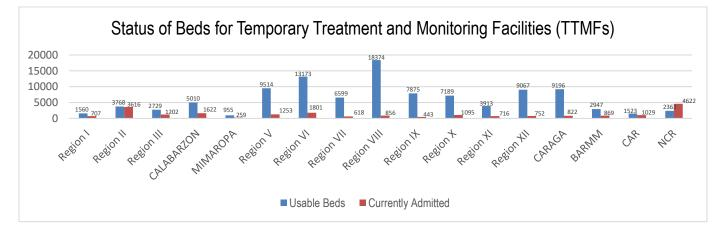
	TOTAL	NEW	
TESTS CONDUCTED	10,764,163	+46,274	
UNIQUE INDIVIDUALS TESTED	10,122,977	+43,974	
POSITIVITY RATE	9.31%		
BACKLOGS	460		

To aid in the testing efforts, Mega Swabbing Sites have been established. The outputs of the Mega Swabbing Sites are as follows:

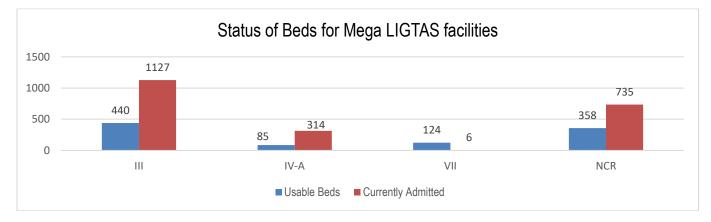
	TOTAL	NEW
ACT MOBILE TEAM	243,940	+1,573
MOA ARENA	245,461	+1,118
NINOY AQUINO STADIUM	224,815	+819
PHILIPPINE SPORTS ARENA	339,504	+1,857

ISOLATE

Isolate involves implementation of measures to separate those identified as exposed and confirmed cases and provide medical interventions to further prevent the spread of the disease. This strategy involves setting up of Temporary Treatment and Monitoring Facilities (TTMFs). The summary of TTMFs established is as follows:

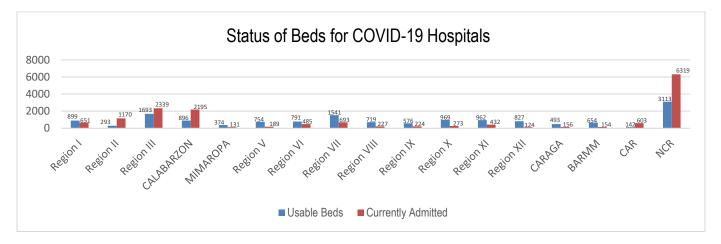


Aside from the TTMFs, Mega LIGTAS facilities have also been established. The summary of occupancies for the Mega LIGTAS facilities is as follows:



TREAT

For the TREAT strategy, One Hospital Command has been established to facilitate centralized referral system. Further, wards, isolation and intensive care units are in operation to provide treatment services for COVID-19 positives. The occupancy rate for all beds dedicated to COVID-19 (Ward, Isolation, Intensive Care) among reporting hospitals is summarized as follows.



PROCUREMENT AND DONATIONS

In terms of resources, the following is the summary of total domestic donations, international donations received by the Philippine government as well as the total procured personal protective equipment (PPE) distributed.



MANAGEMENT OF RETURNING OVERSEAS FILIPINOS

Returning Overseas Filipinos are provided with assistance by facilitating their arrival from different points of origin abroad until their return to their respective homes, and attend to their medical and social needs, in order to give them comfort, ensure their safety, and prevent the spread of COVID-19. The following is the summary of ROFs

1,003,461 Total ROFs Arrivals



For the Chairperson, NDRRMC:

(SGD.) UNDERSECRETARY RICARDO B JALAD Executive Director, NDRRMC and

Administrator, OCD

REFERENCES: Reports from World Health Organization Office of Civil Defense Department of Health Department of the Interior and Local Government Department of Public Works and Highways Department of Foreign Affairs

ANNEXES:

Community Quarantine Declaration per Region Breakdown of Returning Overseas Filipinos

NOTE:

Other reports are available upon request

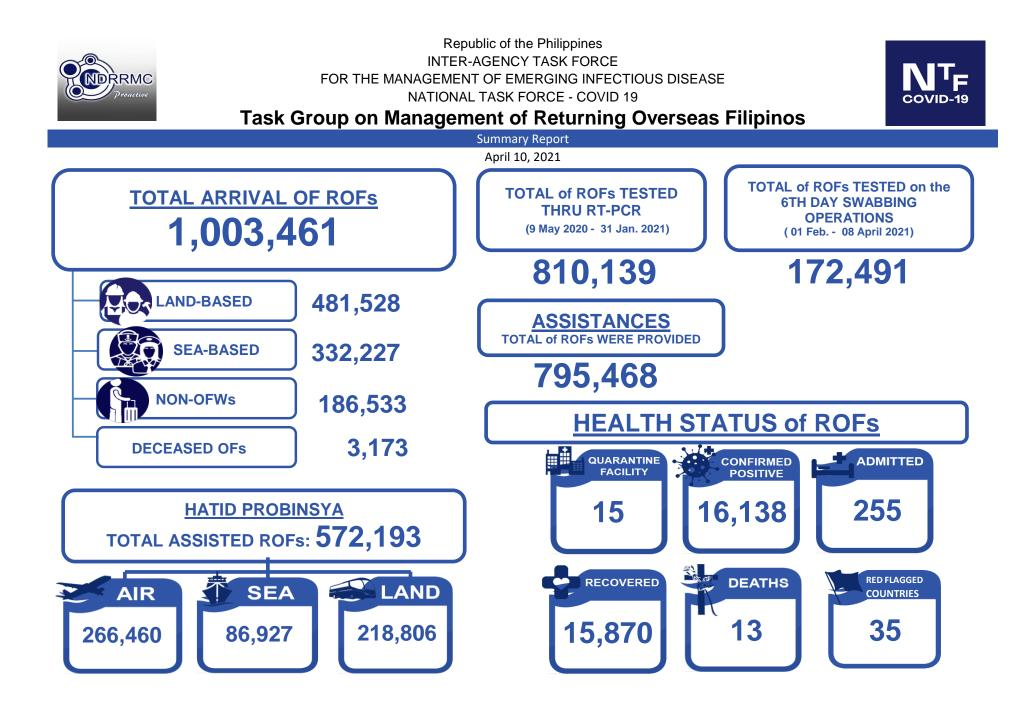
Community Quarantine Declaration per LGU As of 10 April 2021

PROVINCE/ CHARTERED CITY / MUNICIPALITY	COMMUNITY QUARANTINE DECLARATION (ECQ, MECQ, GCQ, MGCQ)	EFFECTIVITY DATE		
NCR				
Caloocan	ECQ	29 March-11 April 2021		
Malabon	ECQ	29 March-11 April 2021		
Navotas	ECQ	29 March-11 April 2021		
Valenzuela	ECQ	29 March-11 April 2021		
Pasig	ECQ	29 March-11 April 2021		
Pateros	ECQ	29 March-11 April 2021		
Marikina	ECQ	29 March-11 April 2021		
Taguig	ECQ	29 March-11 April 2021		
Quezon City	ECQ	29 March-11 April 2021		
Manila	ECQ	29 March-11 April 2021		
Makati	ECQ	29 March-11 April 2021		
Mandaluyong	ECQ	29 March-11 April 2021		
San Juan	ECQ	29 March-11 April 2021		
Muntinlupa	ECQ	29 March-11 April 2021		
Paranaque	ECQ	29 March-11 April 2021		
Las Pinas	ECQ	29 March-11 April 2021		
Pasay	ECQ	29 March-11 April 2021		
CAR				
Abra	GCQ	01-30 April 2021		
Арауао	GCQ	01-30 April 2021		
Benguet	GCQ	01-30 April 2021		
Ifugao	GCQ	01-30 April 2021		
Kalinga	GCQ	01-30 April 2021		
Mt. Province	GCQ	01-30 April 2021		
Baguio City	GCQ	01-30 April 2021		
Region I				
La Union	MGCQ	01-30 April 2021		
Pangasinan	MGCQ	01-30 April 2021		
llocos Sur	MGCQ	01-30 April 2021		
Ilocos Norte	MGCQ	01-30 April 2021		
Dagupan City	MGCQ	01-30 April 2021		
Region II				
Batanes	MGCQ	01-30 April 2021		
Cagayan	GCQ	01-30 April 2021		
Isabela	GCQ	01-30 April 2021		
Santiago City	MECQ	01-30 April 2021		
Quirino	MECQ	01-15 April 2021		
Nueva Vizcaya	GCQ	01-30 April 2021		
Region III				
Aurora	MGCQ	01-30 April 2021		
Bataan	MGCQ	01-30 April 2021		
Bulacan	ECQ	29 March-11 April 2021		
Nueva Ecija	MGCQ	01-30 April 2021		
Pampanga	MGCQ	01-30 April 2021		
Tarlac	MGCQ	01-30 April 2021		
Zambales	MGCQ	01-30 April 2021		

PROVINCE/ CHARTERED CITY / MUNICIPALITY	COMMUNITY QUARANTINE DECLARATION (ECQ, MECQ, GCQ, MGCQ)	EFFECTIVITY DATE
Angeles City	MGCQ	01-30 April 2021
Olongapo City	MGCQ	01-30 April 2021
CALABARZON		
Cavite	ECQ	29 March-11 April 2021
Laguna	ECQ	29 March-11 April 2021
Batangas	GCQ	01-30 April 2021
Rizal	ECQ	29 March-04 April 2021
Quezon	MGCQ	01-30 April 2021
Lucena City	MGCQ	01-30 April 2021
MIMAROPA		
Oriental Mindoro	MGCQ	01-30 April 2021
Occidental Mindoro	MGCQ	01-30 April 2021
Marinduque	MGCQ	01-30 April 2021
Rombion	MGCQ	01-30 April 2021
Palawan	MGCQ	01-30 April 2021
Puerto Princesa City	MGCQ	01-30 April 2021
Region V		
Albay	MGCQ	01-30 April 2021
Camarines Norte	MGCQ	01-30 April 2021
Camarines Sur	MGCQ	01-30 April 2021
Naga City	MGCQ	01-30 April 2021
Catanduanes	MGCQ	01-30 April 2021
Masbate	MGCQ	01-30 April 2021
Sosorgon	MGCQ	01-30 April 2021
Region VI		
Aklan	MGCQ	01-30 April 2021
Antique	MGCQ	01-30 April 2021
Capiz	MGCQ	01-30 April 2021
Guimaras	MGCQ	01-30 April 2021
lloilo	MGCQ	01-30 April 2021
lloilo City	MGCQ	01-30 April 2021
Negros Occidental	MGCQ	01-30 April 2021
Bacolod City	MGCQ	01-30 April 2021
Region VII		
Bohol	MGCQ	01-30 April 2021
Cebu	MGCQ	01-30 April 2021
Cebu City	MGCQ	01-30 April 2021
Lapulapu City	MGCQ	01-30 April 2021
Mandaue City	MGCQ	01-30 April 2021
Negros Oriental	MGCQ	01-30 April 2021
Siquijor	MGCQ	01-30 April 2021
Region VIII		
Leyte	MGCQ	01-30 April 2021
Tacloban City	GCQ	01-30 April 2021
Southern Leyte	MGCQ	01-30 April 2021
Biliran	MGCQ	01-30 April 2021
Samar	MGCQ	01-30 April 2021
Eastern Samar	MGCQ	01-30 April 2021
Northern Samar	MGCQ	01-30 April 2021

PROVINCE/ CHARTERED CITY / MUNICIPALITY	COMMUNITY QUARANTINE DECLARATION (ECQ, MECQ, GCQ, MGCQ)	EFFECTIVITY DATE
Ormoc City	MGCQ	01-30 April 2021
Region IX		
Zamboanga Del Norte	MGCQ	01-30 April 2021
Zamboanga Del Sur	MGCQ	01-30 April 2021
Zamboanga Sibugay	MGCQ	01-30 April 2021
Zamboanga City	MGCQ	01-30 April 2021
Region X		
Bukidnon	MGCQ	01-30 April 2021
Camiguin	MGCQ	01-30 April 2021
Lanao del Norte	MGCQ	01-30 April 2021
lligan City	GCQ	01-30 April 2021
Misamis Occidental	MGCQ	01-30 April 2021
Misamis Oriental	MGCQ	01-30 April 2021
Cagayan de Oro City	MGCQ	01-30 April 2021
Region XI		
Davao del Norte	MGCQ	01-30 April 2021
Davao del Sur	MGCQ	01-30 April 2021
Davao City	GCQ	01-30 April 2021
Davao de Oro	MGCQ	01-30 April 2021
Davao Occidental	MGCQ	01-30 April 2021
Davao Oriental	MGCQ	01-30 April 2021
Region XII		
North Cotabato	MGCQ	01-30 April 2021
Sarangani	MGCQ	01-30 April 2021
South Cotabato	MGCQ	01-30 April 2021
Sultan Kudarat	MGCQ	01-30 April 2021
General Santos City	MGCQ	01-30 April 2021
CARAGA		
Agusan del Norte	MGCQ	01-30 April 2021
Butuan City	MGCQ	01-30 April 2021
Agusan del Sur	MGCQ	01-30 April 2021
Surigao del Norte	MGCQ	01-30 April 2021
Surigao del Sur	MGCQ	01-30 April 2021
Dinagat Islands	MGCQ	01-30 April 2021
BARMM		
Maguindanao	MGCQ	01-30 April 2021
Cotabato City	MGCQ	01-30 April 2021
Lanao del Sur	GCQ	01-30 April 2021
Basilan	MGCQ	01-30 April 2021
Sulu	MGCQ	01-30 April 2021
Tawi-Tawi	MGCQ	01-30 April 2021

Source: IATF Resolution No. 108-A series of 2020 issued on 04 April 2021





Republic of the Philippines INTER-AGENCY TASK FORCE FOR THE MANAGEMENT OF EMERGING INFECTIOUS DISEASE NATIONAL TASK FORCE COVID19



Task Group on Management of Returning Overseas Filipinos

TG-MROF Daily Operational Report as of 10 April 2021

ARRIVALS

					AIRPORTS	ΤΟΤΔΙ	947 129								
		N					- , -		MACTAN- CEBU INTL AIRPORT(1)		GRAND TOTAL				
						(05 June 2020 - 08 Apr 2021)						•		AKRIVAL	OF RUFS
Now	Cumulative	Now	Cumulative	Now	Cumulative	Now	Cumulative	Now	Cumulative	Now	Cumulative				
331	230,107	904	337,310	505	235,503	0	87,172	373	57,037	2,126	1,003,461				
284	194,279	746	252,427	458	190,801	0	79,091	343	43,998	1,833	813,755				
161	127,283	602	185,207	294	107,099	0	46,061	159	15,878	1,216	481,528				
123	66,996	144	67,220	164	83,702	0	33,030	184	28, 120	617	332,227				
47	35,828	158	84,883	47	44,702	0	8,081	30	13,039	282	186,533				
		11	3,173							11	3,173				
					SEAPORTS	TOTAL	53,159								
MAN	MANILA[2] CEB		CEBU[2] SUBIC[2]		SUBIC _[2]		BATAAN _[2] TAWI-TAWI / ZAMBOANGA _[4]			DAV	AO[2]				
Now	Cumulative	Now	Cumulative	Now	Cumulative	Now	Cumulative	Now	Cumulative	Now	Cumulative				
0	49,483	0	119	0	533	2	737	0	2,279	0	8				
0	49,483	0	119	0	533	2	737	0	2,279	0	8				
0	49,483	0	119	0	533	2	737	0	2,279	0	8				
	08 Apr Now 331 284 161 123 47 47 MAN Now 0 0	331 230,107 284 194,279 161 127,283 123 66,996 47 35,828 MANILA[2] Now Cumulative 0 49,483 0 49,483	T1 (23 Apr 2020 - 08 Apr 2021) T2 (23 08 Apr 2021) Now Cumulative Now 331 230,107 904 284 194,279 746 161 127,283 602 123 66,996 144 47 35,828 158 T11 MANILA[2] CE Now Cumulative Now 0 49,483 0 0 49,483 0	08 Aor 2021) 08 Aor 2021) Now Cumulative Now Cumulative 331 230,107 904 337,310 284 194,279 746 252,427 161 127,283 602 185,207 123 66,996 144 67,220 47 35,828 158 84,883 USA MANILA[2] CEBU[2] Now Cumulative Now Cumulative 0 49,483 0 119 0 49,483 0 119	T1 (23 Apr 2020- 08 Apr 2021) T2 (23 Apr 2020- 08 Apr 2021) T3 (08 08 Apr 2021) Now Cumulative Now Cumulative Now 331 230,107 904 337,310 505 284 194,279 746 252,427 458 161 127,283 602 185,207 294 123 66,996 144 67,220 164 47 35,828 158 84,883 47 11 3,173 MANILA[2] CEBU[2] SI Now Cumulative Now Cumulative Now 0 49,483 0 119 0 0 49,483 0 119 0	NAIA[1] T1 (23 Apr 2020 - 08 Apr 2021) T2 (23 Apr 2020 - 08 Apr 2021) T3 (08 July 2020 - 08 Apr 2021) Now Cumulative Now Cumulative Now Cumulative 331 230,107 904 337,310 505 235,503 284 194,279 746 252,427 458 190,801 161 127,283 602 185,207 294 107,099 123 66,996 144 67,220 164 83,702 47 35,828 158 84,883 47 44,702 SEAPORTS MANILA[2] CEBU[2] SUBIC[2] Now Cumulative Now Cumulative 0 49,483 0 119 0 533 0 49,483 0 119 0 533	T1 (23 Apr 2020- 08 Apr 2021) T2 (23 Apr 2020- 08 Apr 2021) T3 (08 July 2020- 08 Apr 2021) (05. 08 Apr 2021) Now Cumulative Now Cumulative Now Cumulative Now 331 230,107 904 337,310 505 235,503 0 284 194,279 746 252,427 458 190,801 0 161 127,283 602 185,207 294 107,099 0 47 35,828 158 84,883 47 44.702 0 47 35,828 158 84,883 47 44.702 0 SEAPORTS TOTAL MANILA[2] CEBU[2] SUBIC[2] B/ Now Cumulative Now Cumulative Now Now Now Cumulative Now Cumulative Now 23 2	NAIA[1] CLARK INTL. AIRPORT[1] T1 (23 Apr 2020 - 08 Apr 2021) T2 (23 Apr 2020 - 08 Apr 2021) (05 June 2020 - 08 Apr 2021) (05 June 2020 - 08 Apr 2021) Now Cumulative Now Cumulative Now Cumulative 331 230,107 904 337,310 505 235,503 0 87,172 284 194,279 746 252,427 458 190,801 0 79,091 161 127,283 602 185,207 294 107,099 0 46,061 123 66,996 144 67,220 164 83,702 0 33,030 47 35,828 158 84,883 47 44,702 0 8,081 11 3,173 SEAPORTS TOTAL 53,159 MANILA(2) CEBU[2] SUBIC[2] BATAAN[2] Now Cumulative Now Cumulative Now Cumulative 0 49,483 0 119 0 533 2 737	NAIA[1] CLARK INTL. AIRPORT[1] MACTAN AIR T1 (23 Apr 2020 - 08 Apr 2021) T2 (23 Apr 2020 - 08 Apr 2021) T3 (08 July 2020 - 08 Apr 2021) (05 June 2020 - 08 Apr 2021) (28 July 08 Apr 2021) Now Cumulative Now Cumulative Now Cumulative Now 08 Apr 2021)	NAIA[1] CLARK INTL. AIRPORT[1] MACTAN- CEBU INTL AIRPORT[1] T1 (23 Apr 2020 - 08 Apr 2021) T2 (23 Apr 2020 - 08 Apr 2021) T3 (08 July 2020 - 08 Apr 2021) (05 June 2020 - 08 Apr 2021) (28 June 2020 - 0 49,483 (28 Ju	NAIA[1] CLARK INTL. AIRPORT[1] MACTAN- CEBU INTL AIRPORT[1] GRAND ARRIVAL T1 (23 Apr 2020 - 08 Apr 2021) T2 (23 Apr 2020 - 08 Apr 2021) T3 (08 July 2020 - 08 Apr 2021) (05 June 2020 - 08 Apr 2021) (28 June 2020 - 08 Apr 2021) (28 June 2020 - 08 Apr 2021) (28 June 2020 - 08 Apr 2021) Apr 2021) Now Cumulative				

Sources: 1) OSS Report as of 08 April 2021, 2) BOQ Report No. 324 as of 09 April 2021, 3) BOQ Report No. 267 re Deceased OFs as of 0 4) TG-MROF Secretariat as of 08 March 2021 (6th batch of REFs arrived on 06 March 2020).

TESTING (9 May 2020 - 31 January 2021)

		NAIA _[1]		CLARK	MACTAN-CEBU INTL	GRAND TOTAL OF
ROFs	T1	T2	Т3	INTL AIRPORT[1]		TESTED ROFs
	Cumulative	Cumulative	Cumulative	Cumulative	Cumulative	Cumulative
SUBTOTAL	193,297	270,090	186,044	67,026	42,925	810,139
RT-PCR (Viral	Test)					
Conducted by PCG	170,310	210,044	161,860	67,026	42,925	702,922
Arranged by LMA	2,256	2,011	0	0	0	4,267
Arranged by Marikina LGU	20	27	44	0	0	91
Arranged by Pampanga LGU	907	1,747	592	0	0	3,246
Conducted by PAGSS / PADL	19,804	0	23,548	0	0	43,352
Conducted by PAL / Detoxicare	0	56,261	0	0	0	56,261
			SEA	PORTS		

	OLAI ONTO										
ROFs	MANILA[2]	CEBU[2]	SUBIC[2]	BATAAN[2]	TAWI-TAWI/ ZAMBOANG A	DAVAO[2]					
	Cumulative	Cumulative	Cumulative	Cumulative	Cumulative	Cumulative					
SUBTOTAL	47,509	119	438	697	1,986	8					
RT-PCR (Viral Test)											
Conducted by PCG	47,509	119	438	697	1,986	8					
Sources: 1) OSS Bong	Sources 11 OSS Report as of 31 January 2021 and 2) BOO Report No. 258 as of 2 February 2021										

Note: Figures from previous reports may differ due to data verification process.

6TH DAY SWABBING OPERATIONS (01 February - 08 April 2021)

		GRAND	GRAND TOTAL OF		
Agency	NAIA	CLARK	CEBU	TESTED ROFs	
-	Now	Now	Now	Now	Cumulative
SUBTOTAL	1,395	131	255	1,781	172,491
RT-PCR (Viral Te	est)				
PCG	1,166	0	0	1,166	111,975
BOQ	0	130	0	130	15,136
DETOXICARE	163	0	0	163	15,164
PADL	66	1	0	67	17,785
PRIMECARE	0	0	255	255	12,431

Note: Figures from previous reports may differ due to data verification process.



Republic of the Philippines INTER-AGENCY TASK FORCE FOR THE MANAGEMENT OF EMERGING INFECTIOUS DISEASE NATIONAL TASK FORCE COVID19



Task Group on Management of Returning Overseas Filipinos

TG-MROF Daily Report as of 10 April 2021

QUARANTINE

	ROFs in TREATMENT AND MONITORING FACILITIES								ROFs in ACCOMMODATIO	ON ESTABLISHMENTS (AEs)		
No. of QFs	Confirme	d Positive	Adı	mitted	Re	covered	Deaths		Deaths		No. of AEs	NON-OFWs
15	Now	Cumulative	Now	Total	Now	Cumulative	Now	Cumulative	2	243		
15	29	16,138	5	255	24	15,870	0	13	2	243		

Sources: 1) BOQ report No. 324 as of 09 April 2021. Note: Figures from previous reports may differ due data verification process

Balik Probinsya

	N	GRAND TOTAL			
ROFs Assisted thru their destination	Air (NAIA T2)[1]	Land (PITX)[2]	Sea (N.HARBOR)[3]	GRAND TOTAL	
	Cumulative	Cumulative	Cumulative	Cumulative	
	266,460	218,806	86,927	572,193	

Source: 1) OSS Report as of 08 April 2021, 2) PITX Report (Uwian Na Program) as of 09 April 2021, and 3) DOTR (Hatid Tulong Program) Report as of 26 March 2021.* *Data starting from June 2 includes LSI and APOR. Note: Figures from previous reports may differ due data verification process

	TOTAL ROFs ASSISTED
ASSISTANCE	
KINDS	795,468
Hatid - Sundo	269,495
(Free transportation from ports to hotel and vice-versa)	209,495
OFW Kalinga	499,383
(Free food and accomodation to stranded OFW returnees)	499,303
Tulong Marino	7 100
(Free food packs for locally stranded seafarers)	7,123
Assistance to stranded OFWs in the Regions	10.107
(Provided with food, accommodation and transportation)	19,467
ource: OWWA Monitoring Reports as of 22 March 2021	•

Remains of DECEASED OFs

COUNTRY OF REGION		CAUSE OF DEATH		
COUNTRY	NOW	CUMULATIVE		CUMULATIVE
TOTAL	11	3,173		3,173
Saudi Arabia	0	798	COVID-19	426
USA	0	285	NON-COVID-19	2,747
United Arab Emirates	0	142		
Qatar	0	67		
Kuwait	0	51]	
Others	11	1.830	7	

Source: BOQ Report No. 267 re Deceased OFs as of 09 April 2021 Note: Figures from previous reports may differ due data verification

Returning Filipino				
Total No of Filipinos from Sabah for Transfer (per letter from Sabah dated 09 June 2020)	Total No of Filipinos from Sabah Transferred (as of 06 March 2021)	Remaining No of Filipinos in Sabah for Transfer (as of 01 September)		
5,300	2,279	3,337		
BATCH	DATE OF TRANSFER	TOTAL NO. OF RETURNEES		
First Batch	July 03, 2020	394		
Second Batch	July 28, 2020	390		
Third Batch	August 12,2020	400		
Fourth Batch	August 27, 2020	379		
Fifth Batch	September 23,2020	400		
Sixth Batch	March 06, 2021	316		
	Total	2.279		

Source: TG-MROF Secretariat as of 08 March 2021 (6th batch of REEs arrived on 06 March 2020) Note: Figures from previous reports may differ due data verification process

dated Jan 5, 8,12 and 15 2021 Source: Memo from the E.S, OP

Prepared by:

Reviewed by:

Approved by:

(SGD) MS. ARIANNE JEWEL G PEROLA Duty Staff

(SGD) MR. MARVIN T MANZANO Officer, TG MROF Coordination Center

(SGD) DIR. BERNARDO RAFAELITO R ALEJANDRO IV, CESO IV Head, TG MROF Coordination Center

Red Flagged Countries

Country	Period	Country	Period	
Australia		Pakistan		
Canada		Jamaica		
Denmark		Luxembourg	Dec. 29,2020- Jan.31,2021	
France		Oman		
Germany		PR China		
Hongkong		USA	January 2- 31,2021	
lceland		Singapore		
Ireland		Brazil		
Israel	Dec. 29,2020-	Finland		
Italy	Jan.31,2021	India	January 8-31, 2021	
Japan		Jordan		
Lebanon		Norway		
Netherlands		Portugal		
South Korea		Austria	January 10-31, 2021	
South Africa	1	UK	Dec. 22,2020-Jan. 31,2021	
Spain	1	UAE	January 17-31,2021	
Sweden	1	Hungary		
Switzerland	1	/	•	

Republic of the Philippines Inter-Agency Task Force FOR THE MANAGEMENT OF EMERGENCY INFECTIOUS DISEASE NATIONAL TASK FORCE COVID-19

Task Group on Management of Returning Overseas Filipinos

NARRATIVE REPORT 10 April 2021

ACTIONS TAKEN: Management of Returning Overseas Filipinos (MROF)

The Task Group on Management of Returning Overseas Filipinos (TG-MROF) was created by the National Incident Command-National Task Force COVID 19 to solely cater to the medical and social needs of Returning Overseas Filipinos (ROFs). The TG-MROF in coordination with various government agencies, private entities, and other task groups created to respo nse with the prevailing crisis, regional task units, and local government agencies that are task to facilitate the safe return of the ROFs back to their home provinces.

Members: DND, DOTr, DOLE, DILG, DFA, DOT, DSWD, DOH, OCD, OWWA, BOQ, CAAP, MARINA, PCG, PNP and AFP

ARRIVALS: As of 08 April 2021, a total of <u>1,003,461</u> **Returning Overseas Filipinos (ROFs)** arrived at the NAIA Terminals 1, 2, and 3, Clark International Airport, Mactan-Cebu International Airport, South Harbor, Subic, Bataan, and Zamboanga Port. Of which, <u>481,528</u> are **land-based** OFWs, <u>332,227</u> are **sea-based** OFWs and <u>186,533</u> are **Non-OFWs**.

A total of <u>3,173</u> deceased OFs had arrived in the country from 01 July 2020 – 09 April 2021. Of which, <u>426</u> died due to COVID-19.

TESTING: From May 9, 2020 to 31 January 2021, a total of 810,134 ROFs were tested thru RT-PCR.

6TH DAY OF SWABBING: As of 08 April 2021, a total of <u>172,491</u> Returning Overseas Filipinos (ROFs) were tested thru RT-PCR on the 6th day of their quarantine period. Of which, <u>111,975</u> were tested by PCG, <u>15,136</u> were tested by BOQ, <u>15,164</u> were tested by Detoxicare, <u>17,785</u> were tested by PADL, and <u>12,431</u> were tested by PrimeCare.

QUARANTINE: As of 09 April 2021, a total of <u>16,138</u> ROFs were confirmed positive with COVID-19. Of which, <u>255</u> are admitted at <u>15</u> quarantine facilities, <u>15,870</u> were able to recover and <u>13</u> died.

As of 31 December 2020, a total of $\underline{243}$ Non-OFWs under quarantine in $\underline{2}$ Accommodation Establishments (AEs) in Batangas.

DEPARTURES: As of 08 April 2021, TG-MROF was able to assist <u>572,193</u> ROFs back to their home provinces. Of which, <u>218,806</u> were assisted by land, <u>266,460</u> by air, and <u>86,927</u> by sea.

ASSISTANCE: As of 22 March 2021, a total of <u>795,468</u> OFWs were assisted thru OWWA. Of which, <u>269,495</u> were assisted through the "Hatid-sundo" Program, <u>499,383</u> through the "OFW Kalinga" Program, <u>7,123</u> were assisted through the "Tulong Marino" Program and <u>19,467</u> assistances to stranded OFWs in the region.

RETURNING FILIPINOS (REFs) from SABAH: As of 06 March 2021, a total of <u>2,279</u> REFs from Sabah arrived in the country and were assisted to go back in their home provinces.

TRAVEL BANNED COUNTRIES: As of 15 January 2021, Philippines bans entry by foreign nationals from <u>35 countries</u> due to concerns over COVID-19 variant.

Prepared by:

Reviewed by:

(SGD) MS. ARIANNE JEWEL G. PEROLA Duty Staff (SGD) MR MARVIN T. MANZANO Officer, TG MROF Coordination Center

Approved by: