

## REPUBLIC OF THE PHILIPPINES

## NATIONAL DISASTER RISK REDUCTION AND MANAGEMENT COUNCIL

National Disaster Risk Reduction and Management Center, Camp Aguinaldo, Quezon City, Philippines

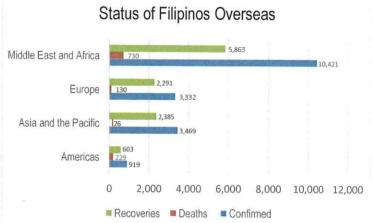
NATIONAL TASK FORCE

## **CORONAVIRUS DISEASE-2019** SITUATIONAL REPORT NO. 383

Issued on 1200H, 19 April 2021 Report Coverage: 18 April 2021

## **GLOBAL SITUATION**



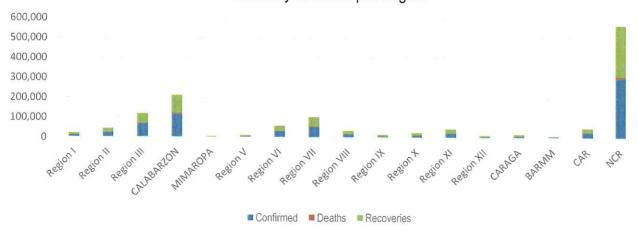


Source: WHO as of 19 April 2021

## PHILIPPINE SITUATION

	TOTAL	NEW	REMARKS
TOTAL CASES	945,745	+9,628	
ACTIVE CASES	141,375		14.9% Positivity Rate
DEATHS	16,048	+88	1.70% Case Fatality Rate
RECOVERIES	788,322	+9,266	83.4% Case Recovery Rate

#### Summary of Cases per Region

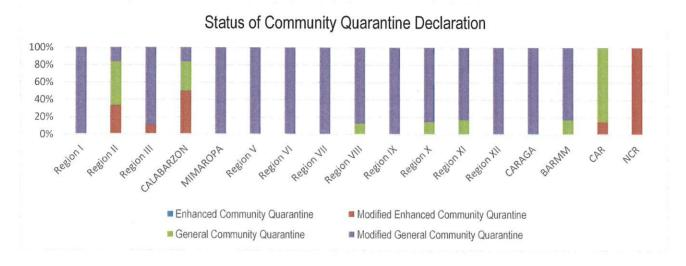


### P-D-I-T-R STRATEGY

With reference to the National Action Plan (NAP) for COVID-19, the National Task Force is intensifying efforts to PREVENT the spread of the COVID-19, TEST individuals and communities, ISOLATE those that are identified to be confirmed cases, TREAT and provide with appropriate health care, and REINTEGRATE them back to the community.

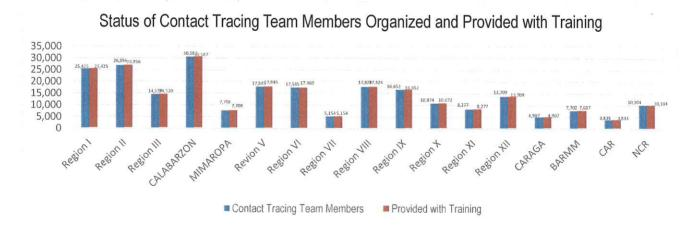
#### PREVENT

PREVENT enables to change mindsets and behaviors to advocate for a shared responsibility in ensuring compliance to minimum public health standards and protocols and address stigma and division in the communities, workplaces, schools. To implement the PREVENT strategy, community quarantine declarations are made in various localities, enforcing stricter regulations and disease preventive measures particular for areas with high cases. Status of community quarantine declarations is summarized as follows:



#### DETECT

DETECT entails active screening of those presenting with signs and symptoms of COVID-19 in the community as well as other disease surveillance activities. For this purpose, contact tracing teams have been organized and provided with appropriate training. Summary is as follows:



The overall results of contact tracing are summarized as follows:

1:6
Scase: Close Contacts Ratio
Scase: Close Contacts Ratio
Scantact Tracing Done for All Close Contacts of Confirmed Cases
Scantact Tracing Done for All Close Contacts Of Confirmed Cases
Scantact Tracing Done for All Close Contacts Profiled

Also, part of DETECT strategy is the enhancement of the COVID-19 testing capacities of the country. For this purpose, testing laboratories are setup and provided with appropriate licensing. The summary is as follows:



The overall testing results is summarized as follows:

	TOTAL	NEW
TESTS CONDUCTED	11,197,550	+33,796
UNIQUE INDIVIDUALS TESTED	10,523,055	+32,244
POSITIVITY RATE	9.67	7%
BACKLOGS	64	9

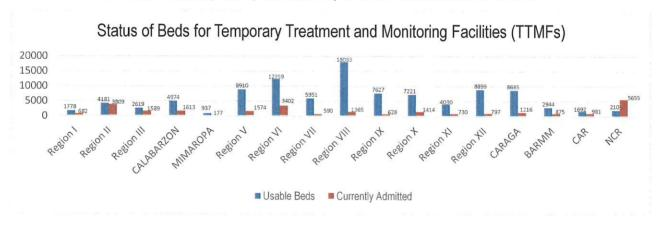
Source: Beat COVID Issue 357

To aid in the testing efforts, Mega Swabbing Sites have been established. The outputs of the Mega Swabbing Sites are as follows:

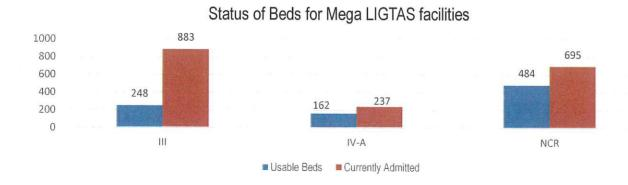
	TOTAL	NEW
ACT MOBILE TEAM	253,234	1-
MOA ARENA	253,538	1-
NINOY AQUINO STADIUM	233,863	1-
PHILIPPINE SPORTS ARENA	354,056	-

#### **ISOLATE**

Isolate involves implementation of measures to separate those identified as exposed and confirmed cases and provide medical interventions to further prevent the spread of the disease. This strategy involves setting up of Temporary Treatment and Monitoring Facilities (TTMFs). The summary of TTMFs established is as follows:

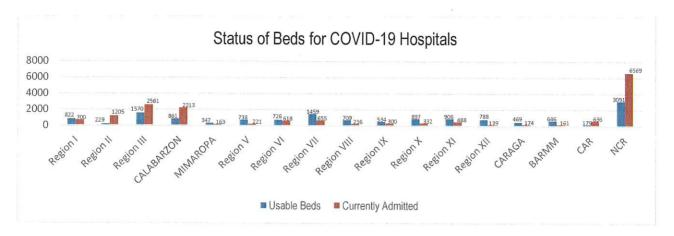


Aside from the TTMFs, Mega LIGTAS facilities have also been established. The summary of occupancies for the Mega LIGTAS facilities is as follows:



#### TREAT

For the TREAT strategy, One Hospital Command has been established to facilitate centralized referral system. Further, wards, isolation and intensive care units are in operation to provide treatment services for COVID-19 positives. The occupancy rate for all beds dedicated to COVID-19 (Ward, Isolation, Intensive Care) among reporting hospitals is summarized as follows.



## PROCUREMENT AND DONATIONS

In terms of resources, the following is the summary of total domestic donations, international donations received by the Philippine government as well as the total procured personal protective equipment (PPE) distributed.

11,652 502 5,584,809

Total Domestic Donations Total International Donations Total Procured PPEs Distributed

## MANAGEMENT OF RETURNING OVERSEAS FILIPINOS

Returning Overseas Filipinos are provided with assistance by facilitating their arrival from different points of origin abroad until their return to their respective homes, and attend to their medical and social needs, in order to give them comfort, ensure their safety, and prevent the spread of COVID-19. The following is the summary of ROFs

1,020,327

**Total ROFs Arrivals** 

589,960

**Total Hatid Probinsya Services Provided** 

For the Chairperson, NDRRMC:

UNDERSECRETARY RICARDO B JALAD Executive Director, NDRRMC and

Administrator, OCD

REFERENCES: Reports from World Health Organization Office of Civil Defense Department of Health

Department of the Interior and Local Government Department of Public Works and Highways

Department of Foreign Affairs

ANNEXES:

Community Quarantine Declaration per Region Breakdown of Returning Overseas Filipinos

NOTE:

Other reports are available upon request

## Community Quarantine Declaration per LGU As of 18 April 2021

PROVINCE/ CHARTERED CITY / MUNICIPALITY	COMMUNITY QUARANTINE DECLARATION (ECQ, MECQ, GCQ, MGCQ)	EFFECTIVITY DATE
NCR		
Caloocan	MECQ	12-30 April 2021
Malabon	MECQ	12-30 April 2021
Navotas	MECQ	12-30 April 2021
Valenzuela	MECQ	12-30 April 2021
Pasig	MECQ	12-30 April 2021
Pateros	MECQ	12-30 April 2021
Marikina	MECQ	12-30 April 2021
Taguig	MECQ	12-30 April 2021
Quezon City	MECQ	12-30 April 2021
Manila	MECQ	12-30 April 2021
Makati	MECQ	12-30 April 2021
Mandaluyong	MECQ	12-30 April 2021
San Juan	MECQ	12-30 April 2021
Muntinlupa	MECQ	12-30 April 2021
Paranaque	MECQ	12-30 April 2021
Las Pinas	MECQ	12-30 April 2021
Pasay	MECQ	12-30 April 2021
CAR		
Abra	MECQ	12-30 April 2021
Apayao	GCQ	01-30 April 2021
Benguet	GCQ	01-30 April 2021
Ifugao	GCQ	01-30 April 2021
Kalinga	GCQ	01-30 April 2021
Mt. Province	GCQ	01-30 April 2021
Baguio City	GCQ	01-30 April 2021
Region I		
La Union	MGCQ	01-30 April 2021
Pangasinan	MGCQ	01-30 April 2021
Ilocos Sur	MGCQ	01-30 April 2021
Ilocos Norte	MGCQ	01-30 April 2021
Dagupan City	MGCQ	01-30 April 2021
Region II		·
Batanes	MGCQ	01-30 April 2021
Cagayan	GCQ	01-30 April 2021
Isabela	GCQ	01-30 April 2021
Santiago City	MECQ	01-30 April 2021
Quirino	MECQ	01-15 April 2021
Nueva Vizcaya	GCQ	01-30 April 2021
Region III		·
Aurora	MGCQ	01-30 April 2021
Bataan	MGCQ	01-30 April 2021
Bulacan	MECQ	12-30 April 2021
Nueva Ecija	MGCQ	01-30 April 2021
Pampanga	MGCQ	01-30 April 2021
Tarlac	MGCQ	01-30 April 2021
Zambales	MGCQ	01-30 April 2021

PROVINCE/ CHARTERED CITY / MUNICIPALITY	COMMUNITY QUARANTINE DECLARATION (ECQ, MECQ, GCQ, MGCQ)	EFFECTIVITY DATE
Angeles City	MGCQ	01-30 April 2021
Olongapo City	MGCQ	01-30 April 2021
CALABARZON		
Cavite	MECQ	12-30 April 2021
Laguna	MECQ	12-30 April 2021
Batangas	GCQ	01-30 April 2021
Rizal	MECQ	12-30 April 2021
Quezon	GCQ	12-30 April 2021
Lucena City	MGCQ	01-30 April 2021
MIMAROPA		
Oriental Mindoro	MGCQ	01-30 April 2021
Occidental Mindoro	MGCQ	01-30 April 2021
Marinduque	MGCQ	01-30 April 2021
Rombion	MGCQ	01-30 April 2021
Palawan	MGCQ	01-30 April 2021
Puerto Princesa City	MGCQ	01-30 April 2021
Region V		
Albay	MGCQ	01-30 April 2021
Camarines Norte	MGCQ	01-30 April 2021
Camarines Sur	MGCQ	01-30 April 2021
Naga City	MGCQ	01-30 April 2021
Catanduanes	MGCQ	01-30 April 2021
Masbate	MGCQ	01-30 April 2021
Sosorgon	MGCQ	01-30 April 2021
Region VI		·
Aklan	MGCQ	01-30 April 2021
Antique	MGCQ	01-30 April 2021
Capiz	MGCQ	01-30 April 2021
Guimaras	MGCQ	01-30 April 2021
lloilo	MGCQ	01-30 April 2021
Iloilo City	MGCQ	01-30 April 2021
Negros Occidental	MGCQ	01-30 April 2021
Bacolod City	MGCQ	01-30 April 2021
Region VII		
Bohol	MGCQ	01-30 April 2021
Cebu	MGCQ	01-30 April 2021
Cebu City	MGCQ	01-30 April 2021
Lapulapu City	MGCQ	01-30 April 2021
Mandaue City	MGCQ	01-30 April 2021
Negros Oriental	MGCQ	01-30 April 2021
Siquijor	MGCQ	01-30 April 2021
Region VIII		·
Leyte	MGCQ	01-30 April 2021
Tacloban City	GCQ	01-30 April 2021
Southern Leyte	MGCQ	01-30 April 2021
Biliran	MGCQ	01-30 April 2021
Samar	MGCQ	01-30 April 2021
Eastern Samar	MGCQ	01-30 April 2021
Northern Samar	MGCQ	01-30 April 2021

PROVINCE/ CHARTERED CITY / MUNICIPALITY	COMMUNITY QUARANTINE DECLARATION (ECQ, MECQ, GCQ, MGCQ)	EFFECTIVITY DATE
Ormoc City	MGCQ	01-30 April 2021
Region IX		
Zamboanga Del Norte	MGCQ	01-30 April 2021
Zamboanga Del Sur	MGCQ	01-30 April 2021
Zamboanga Sibugay	MGCQ	01-30 April 2021
Zamboanga City	MGCQ	01-30 April 2021
Region X		
Bukidnon	MGCQ	01-30 April 2021
Camiguin	MGCQ	01-30 April 2021
Lanao del Norte	MGCQ	01-30 April 2021
Iligan City	GCQ	01-30 April 2021
Misamis Occidental	MGCQ	01-30 April 2021
Misamis Oriental	MGCQ	01-30 April 2021
Cagayan de Oro City	MGCQ	01-30 April 2021
Region XI		
Davao del Norte	MGCQ	01-30 April 2021
Davao del Sur	MGCQ	01-30 April 2021
Davao City	GCQ	01-30 April 2021
Davao de Oro	MGCQ	01-30 April 2021
Davao Occidental	MGCQ	01-30 April 2021
Davao Oriental	MGCQ	01-30 April 2021
Region XII		
North Cotabato	MGCQ	01-30 April 2021
Sarangani	MGCQ	01-30 April 2021
South Cotabato	MGCQ	01-30 April 2021
Sultan Kudarat	MGCQ	01-30 April 2021
General Santos City	MGCQ	01-30 April 2021
CARAGA		
Agusan del Norte	MGCQ	01-30 April 2021
Butuan City	MGCQ	01-30 April 2021
Agusan del Sur	MGCQ	01-30 April 2021
Surigao del Norte	MGCQ	01-30 April 2021
Surigao del Sur	MGCQ	01-30 April 2021
Dinagat Islands	MGCQ	01-30 April 2021
BARMM		·
Maguindanao	MGCQ	01-30 April 2021
Cotabato City	MGCQ	01-30 April 2021
Lanao del Sur	GCQ	01-30 April 2021
Basilan	MGCQ	01-30 April 2021
Sulu	MGCQ	01-30 April 2021
Tawi-Tawi	MGCQ	01-30 April 2021

Source: IATF Resolution Nos. 107-A series of 2021 issued on 04 April 2021 and 109-A series of 2021 issued on 10 April 2021



# Republic of the Philippines INTER-AGENCY TASK FORCE FOR THE MANAGEMENT OF EMERGING INFECTIOUS DISEASE NATIONAL TASK FORCE - COVID 19



### Task Group on Management of Returning Overseas Filipinos

**Summary Report** 

April 18, 2021

TOTAL ARRIVAL OF ROFs

1,020,327

, , , , ,

LAND-BASED 490,870

SEA-BASED 337,404

NON-OFWs 188,841

DECEASED OFS 3,212

HATID PROBINSYA
TOTAL ASSISTED ROFs: 589,960



TOTAL of ROFs TESTED THRU RT-PCR

(9 May 2020 - 31 Jan. 2021)

810,139

TOTAL of ROFs TESTED on the 6TH DAY SWABBING OPERATIONS

(01 Feb. - 16 April 2021)

186,317

### **ASSISTANCES**

TOTAL of ROFs WERE PROVIDED

795,468

## **HEALTH STATUS of ROFs**









# Republic of the Philippines Inter-Agency Task Force FOR THE MANAGEMENT OF EMERGENCY INFECTIOUS DISEASE NATIONAL TASK FORCE COVID-19

#### Task Group on Management of Returning Overseas Filipinos

#### NARRATIVE REPORT 18 April 2021

ACTIONS TAKEN: Management of Returning Overseas Filipinos (MROF)

The Task Group on Management of Returning Overseas Filipinos (TG-MROF) was created by the National Incident Command-National Task Force COVID 19 to solely cater to the medical and social needs of Returning Overseas Filipinos (ROFs). The TG-MROF in coordination with various government agencies, private entities, and other task groups created toresponsewith the prevailing crisis, regional task units, and local government agencies that are task to facilitate the safe return of the ROFs back to their home provinces.

Members: DND, DOTr, DOLE, DILG, DFA, DOT, DSWD, DOH, OCD, OWWA, BOQ, CAAP, MARINA, PCG, PNP and AFP

**ARRIVALS:** As of 16 April 2021, a total of <u>1,020,327</u> **Returning Overseas Filipinos (ROFs)** arrived at the NAIA Terminals 1, 2, and 3, Clark International Airport, Mactan-Cebu International Airport, South Harbor, Subic,Bataan,and Zamboanga Port. Of which,<u>490,870</u> are **land-based** OFWs, <u>337,404</u> are **sea-based** OFWs and **188,841** are **Non-OFWs**.

A total of <u>3,212</u> deceased ROFs had arrived in the country from 01July 2020 –17 April2021. Of which, **433** died due to COVID-19.

**TESTING**: From May 9, 2020 to 31 January 2021, a total of <u>810,134</u> ROFs weretestedthru RT-PCR.

6<sup>TH</sup> DAY OF SWABBING: As of 16 April 2021, a total of <u>186,317</u> Returning Overseas Filipinos (ROFs) were tested thru RT-PCR on the 6<sup>th</sup> day of their quarantine period. Of which, <u>123,222</u> were tested by PCG, <u>17,136</u> were tested by BOQ, <u>16,004</u> were tested by Detoxicare, <u>18,607</u> were tested by PADL, and <u>11,348</u> were tested by PrimeCare.

**QUARANTINE**: As of 17 April 2021, a total of <u>16,326</u> ROFs were confirmed positive withCOVID-19. Of which,191 are admitted at 15 quarantine facilities,16,122 were able to recover and 13 died.

As of 31 December 2020, a total of  $\underline{243}$  Non-OFWs under quarantine in  $\underline{2}$  Accommodation Establishments (AEs) in Batangas.

**DEPARTURES**: As of 17 April 2021, TG-MROF was able to assist <u>589,960</u> ROFs back to their home provinces. Of which, <u>223,211</u> were assisted by land, <u>276,378</u> by air, and <u>90,371</u> by sea.

**ASSISTANCE**: As of 22 March2021, a total of <u>795,468</u>OFWs were assisted thru OWWA. Of which, <u>269,495</u>were assisted through the "Hatid-sundo" Program, <u>499,383</u> through the "OFW Kalinga" Program, <u>7,123</u> were assisted through the "Tulong Marino" Program and <u>19,467</u> assistances to stranded OFWs in the region.

**RETURNING FILIPINOS (REFs) from SABAH:** As of 06 March 2021, a total of <u>2,279</u> REFs from Sabah arrived in the country and were assisted to go back in their home provinces.

**TRAVEL BANNED COUNTRIES:** As of 15 January2021, Philippines bans entry by foreign nationals from <u>35 countries</u> due to concerns over COVID-19 variant.

Prepared by: Reviewed by:

(SGD) MS. JAMELAH L. JOSE

**Duty Staff** 

**(SGD) MR MARVIN T. MANZANO**Officer, TG MROF Coordination Center

Approved by:



#### Republic of the Philippines INTER-AGENCY TASK FORCE FOR THE MANAGEMENT OF EMERGING INFECTIOUS DISEASE **NATIONAL TASK FORCE COVID19**



#### **Task Group on Management of Returning Overseas Filipinos**

#### TG-MROF Daily Operational Report as of 18 April 2021

	AIRPORTS TOTAL 963,661											
ROFs	NAIA[1] CLARK INTL. AIRPORT[1] MACTAN- CEBU INTL AIRPORT[1]								GRAND TOTAL ARRIVAL OF ROFS			
KOFS	T1 (23 A 16 Apr	pr 2020 - · 2021)		Apr 2020 - or 2021)		3 July 2020 - Apr 2021)		June 2020 - Apr 2021)		ne 2020 - pr 2021)	AKKIVAL	OF ROFS
	Now	Cumulative	Now	Cumulative	Now	Cumulative	Now	Cumulative	Now	Cumulative	Now	Cumulative
SUBTOTAL	279	232,954	656	342,088	469	239,397	0	89,760	0	59,462	1,410	1,020,327
OFWs	233	196,709	531	256,357	400	194,141	0	81,499	0	46,114	1,164	828,274
Land-Based	121	128,976	520	188,637	254	109,201	0	47,493	0	16,563	895	490,870
Sea-Based	112	67,733	11	67,720	146	84,940	0	34,006	0	29,551	269	337,404
NON-OFWs	46	36,245	125	85,731	69	45,256	0	8,261	0	13,348	240	188,841
Deceased OFs[3] 6 3,212						6	3,212					

		SEAPORTS TOTAL 53,454										
ROFs	MAN	MANILA[2] CEBU[2] SUBIC[2] BA		UBIC[2] BATAAN[2]		BATAAN[2] TAWI-TAWI / ZAMBOANGA[4]			DAVAO[2]			
	Now	Cumulative	Now	Cumulative	Now	Cumulative	Now	Cumulative	Now	Cumulative	Now	Cumulative
SUBTOTAL	0	49,734	0	119	0	568	0	746	0	2,279	0	8
OFWs	0	49,734	0	119	0	568	0	746	0	2,279	0	8
Sea-Based	0	49,734	0	119	0	568	0	746	0	2,279	0	8

Sources: 1) OSS Report as of 16 April 2021, 2) BOO Report No. 332 as of 17 April 2021, 3) BOO Report No. 275 re Deceased OFs as of 17 April 2021, and 4) TG-MROF Secretariat as of 08 March 2021 (8th batch of REFs arrived on 06 March 2020).

#### **TESTING** (9 May 2020 - 31 January 2021)

	1											
			AIR	PORTS								
		NAIA <sub>[1]</sub>		CLARK	CLARK INTL MACTAN-CEBU INTL AIRPORT[1]		GRAND TOTAL OF					
ROFs	T1	T2	Т3						TESTED ROFs			
	Cumulative	Cumulative	Cumulative	Cumulative	Cı	ımulative	Cumulative					
SUBTOTAL	193,297	270,090	186,044	67,026	4	12,925	810,139					
RT-PCR (Viral	T-PCR (Viral Test)											
Conducted by PCG	170,310	210,044	161,860	67,026		42,925	702,922					
Arranged by LMA	2,256	2,011	0	0		0	4,267					
Arranged by Marikina LGU	20	27	44	0	0		91					
Arranged by Pampanga LGU	907	1,747	592	0		0	3,246					
Conducted by PAGSS / PADL	19,804	0	23,548	0		0	43,352					
Conducted by PAL / Detoxicare	0	56,261	0	0		0	56,261					
			SEA	PORTS								
ROFs	MANILA[2]	CEBU[2]	SUBIC[2]	BATAAN[2]	TAWI-TAWI/ ZAMBOANG A	DAVAO[2]						
	Cumulative	Cumulative	Cumulative	Cumulative	Cumulative	Cumulative						
SUBTOTAL	47,509	119	438	697	1,986	8						
RT-PCR (Viral	Test)		•									
Conducted by	47,509	119	438	697	1,986	8						

		AIRPORTS								
Agency	NAIA	CLARK	CEBU	TEST	TED ROFs					
	Now	Now	Now	Now	Cumulative					
SUBTOTAL	1,530	194	0	1,266	186,317					
RT-PCR (Viral	Test)									
PCG	1,417	0	0	1,146	123,222					
BOQ	0	194	0	0	17,136					
DETOXICARE	113	0	0	120	16,004					
PADL	TBC	TBC	0	0	18,607					
PRIMECARE	0	0	0	0	11,348					

Sources: 1) OSS Report as of 16 April 2021.

Note: Figures from previous reports may differ due to data verification process



#### Republic of the Philippines INTER-AGENCY TASK FORCE FOR THE MANAGEMENT OF EMERGING INFECTIOUS DISEASE **NATIONAL TASK FORCE COVID19**



#### **Task Group on Management of Returning Overseas Filipinos**

#### TG-MROF Daily Report as of 18 April 2021

#### QUARANTINE

	ROFs in TREATMENT AND MONITORING FACILITIES									ON ESTABLISHMENTS (AEs)
No. of QFs	Confirme	d Positive	Adı	mitted	Re	Recovered Deaths		No. of AEs	NON-OFWs	
15	Now	Cumulative	Now	Total	Now	Cumulative	Now	Cumulative	2	243
13	20	16,326	6	191	15	16,122	0	13	2	243

Sources: 1) BOQ report No. 332 as of 17 April 2021. Note: Figures from previous reports may differ due data

#### Balik Probinsya

	N	lode of Transportat	ion	GRAND TOTAL
ROFs Assisted	Air (NAIA T2)[1]	Land (PITX)[2]	Sea (N.HARBOR)[3]	GRAND TOTAL
thru their destination	Cumulative	Cumulative	Cumulative	Cumulative
	276,378	223,211	90,371	589,960

Source: 1) OSS Report as of 15 April 2021, 2) PITX Report (Uwian Na Program) as of 17 April 2021, and 3) DOTR (Hatid Tulong Program) Report as of 16 April 2021.\*

\*Data starting from June 2 includes LSI and APOR.

Note: Figures from previous reports may differ due data verification process.

TOTAL ROFs ASSISTED	
795,468	
1 95,400	
269,495	
7,123	

#### **Remains of DECEASED OFs**

COUNTRY OF REGION			CAUSE OF DE	EATH
COUNTRY	NOW	CUMULATIVE		CUMULATIVE
TOTAL	6	3,212		3,212
Saudi Arabia	0	798	COVID-19	433
USA	0	285	NON-COVID-19	2,779
United Arab Emirates	0	142		
Qatar	0	67		
Kuwait	0	51		
Others	6	1.869		

#### **Returning Filipinos from SABAH**

Total No of Filipinos from Sabah for Transfer (per letter from Sabah dated 09 June 2020)	Total No of Filipinos from Sabah Transferred (as of 06 March 2021)	Remaining No of Filipinos in Sabah for Transfer (as of 06 March)
5,300	2,279	3,021
BATCH	DATE OF TRANSFER	TOTAL NO. OF RETURNEES
First Batch	July 03, 2020	394
Second Batch	July 28, 2020	390
Third Batch	August 12,2020	400
Fourth Batch	August 27, 2020	379
Fifth Batch	September 23,2020	400
Sixth Batch	March 06, 2021	316
	Total	2,279

#### **Red Flagged Countries**

Country	Period	Country	Period		
Australia		Pakistan			
Canada		Jamaica			
Denmark		Luxembourg	Dec. 29,2020- Jan.31,2021		
France		Oman			
Germany		PR China			
Hongkong	Dec. 29,2020-	USA	January 2- 31,2021		
Iceland		Singapore			
Ireland		Brazil			
Israel		Finland			
Italy	Jan.31,2021	India	January 8-31, 2021		
Japan		Jordan			
Lebanon		Norway			
Netherlands		Portugal			
South Korea		Austria	January 10-31, 2021		
South Africa		UK	Dec. 22,2020-Jan. 31,2021		
Spain		UAE	January 17-31,2021		
Sweden		Hungary	January 17-31,2021		
Switzerland	1				

Source: Memo from the E.S, OP dated Jan 5, 8,12 and 15 2021

Prepared by: Reviewed by: Approved by:

(SGD) JAMELAH KAY L JOSE (SGD) MR. MARVIN T MANZANO (SGD) DIR. BERNARDO RAFAELITO R ALEJANDRO IV, CESO IV

Officer, TG MROF Coordination Center Head, TG MROF Coordination Center