

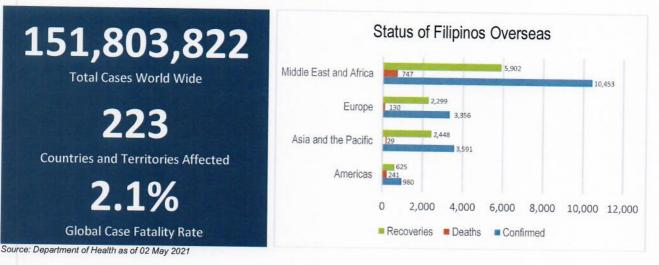
NATIONAL DISASTER RISK REDUCTION AND MANAGEMENT COUNCIL

National Disaster Risk Reduction and Management Center, Camp Aguinaldo, Quezon City, Philippines

# NATIONAL TASK FORCE CORONAVIRUS DISEASE-2019 SITUATIONAL REPORT NO. 397

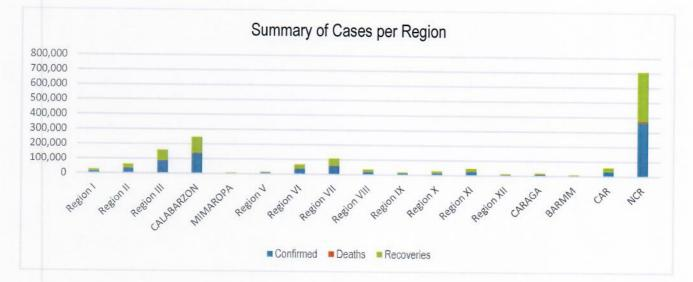
Issued on 1200H, 03 May 2021 Report Coverage: 02 May 2021

# **GLOBAL SITUATION**



# PHILIPPINE SITUATION

	TOTAL ·	NEW	REMARKS
TOTAL CASES	1,062,225	+7,255	
ACTIVE CASES	69,466	-	6.5% Positivity Rate
DEATHS	17,525	+94	1.65% Case Fatality Rate
RECOVERIES	975,234	+9,214	91.8% Case Recovery Rate

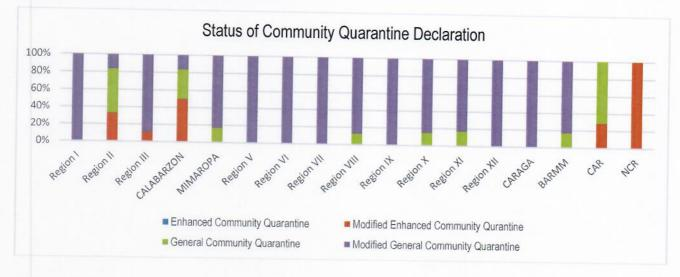


# P-D-I-T-R STRATEGY

With reference to the National Action Plan (NAP) for COVID-19, the National Task Force is intensifying efforts to PREVENT the spread of the COVID-19, TEST individuals and communities, ISOLATE those that are identified to be confirmed cases, TREAT and provide with appropriate health care, and REINTEGRATE them back to the community.

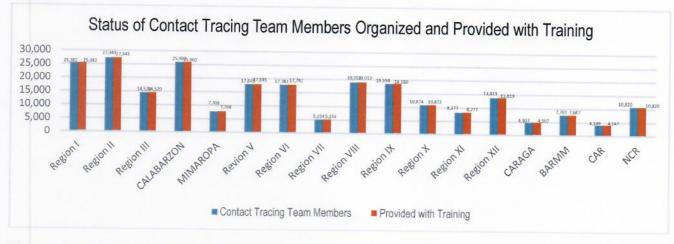
## PREVENT

PREVENT enables to change mindsets and behaviors to advocate for a shared responsibility in ensuring compliance to minimum public health standards and protocols and address stigma and division in the communities, workplaces, schools. To implement the PREVENT strategy, community quarantine declarations are made in various localities, enforcing stricter regulations and disease preventive measures particular for areas with high cases. Status of community quarantine declarations is summarized as follows:



# DETECT

DETECT entails active screening of those presenting with signs and symptoms of COVID-19 in the community as well as other disease surveillance activities. For this purpose, contact tracing teams have been organized and provided with appropriate training. Summary is as follows:



The overall results of contact tracing are summarized as follows:



Also, part of DETECT strategy is the enhancement of the COVID-19 testing capacities of the country. For this purpose, testing laboratories are setup and provided with appropriate licensing. The summary is as follows:

250	44
Licensed RT-PCR and GeneXpert Laboratories	Laboratories with Ongoing Licensing Applications

The overall testing results is summarized as follows:

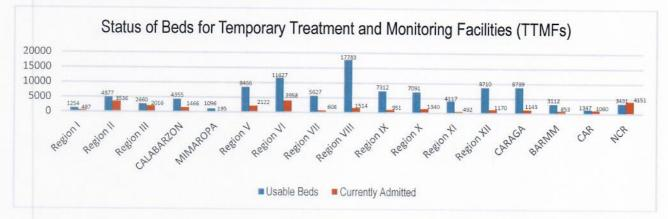
	TOTAL	NEW
TESTS CONDUCTED	11,951,869	+37,366
UNIQUE INDIVIDUALS TESTED	11,229,189	+34,269
POSITIVITY RATE	10.1	1%
BACKLOGS	122	
ource: Beat COVID Issue 371		

To aid in the testing efforts, Mega Swabbing Sites have been established. The outputs of the Mega Swabbing Sites are as follows:

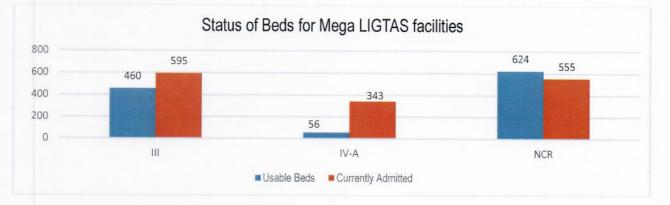
	TOTAL	NEW
ACT MOBILE TEAM	268,042	
MOA ARENA	268,793	1
NINOY AQUINO STADIUM	251,144	1
PHILIPPINE SPORTS ARENA	373,722	1

## ISOLATE

Isolate involves implementation of measures to separate those identified as exposed and confirmed cases and provide medical interventions to further prevent the spread of the disease. This strategy involves setting up of Temporary Treatment and Monitoring Facilities (TTMFs). The summary of TTMFs established is as follows:

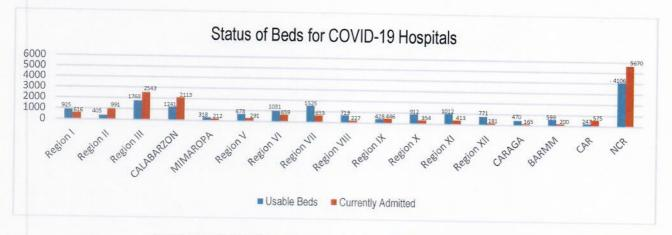


Aside from the TTMFs, Mega LIGTAS facilities have also been established. The summary of occupancies for the Mega LIGTAS facilities is as follows:



# TREAT

For the TREAT strategy, One Hospital Command has been established to facilitate centralized referral system. Further, wards, isolation and intensive care units are in operation to provide treatment services for COVID-19 positives. The occupancy rate for all beds dedicated to COVID-19 (Ward, Isolation, Intensive Care) among reporting hospitals is summarized as follows.



# PROCUREMENT AND DONATIONS

In terms of resources, the following is the summary of total domestic donations, international donations received by the Philippine government as well as the total procured personal protective equipment (PPE) distributed.

11,655	605	5,584,809
Total Domestic Donations To	tal International Donations	Total Procured PPEs Distributed
MANAGEMENT OF R	ETURNING OVE	RSEAS FILIPINOS
eturning Overseas Filipinos are provided with ntil their return to their respective homes, and nsure their safety, and prevent the spread of	d attend to their medical and so	cial needs in order to give them comfor
1,064,342	5	97,582
Total ROFs Arrivals	Total Hatic	Probinsya Services Provided
	Por	RETARY RICARDO B JALAD rector, NDRRMC and r, OCD
REFERENCES: Reports from World Health Organization Office of Civil Defense Department of Health	ANNEXES: Community Quarantine Declara Breakdown of Returning Overse	
Department of the Interior and Local Government Department of Public Works and Highways Department of Foreign Affairs	<b>NOTE:</b> Other reports are available upo	on request

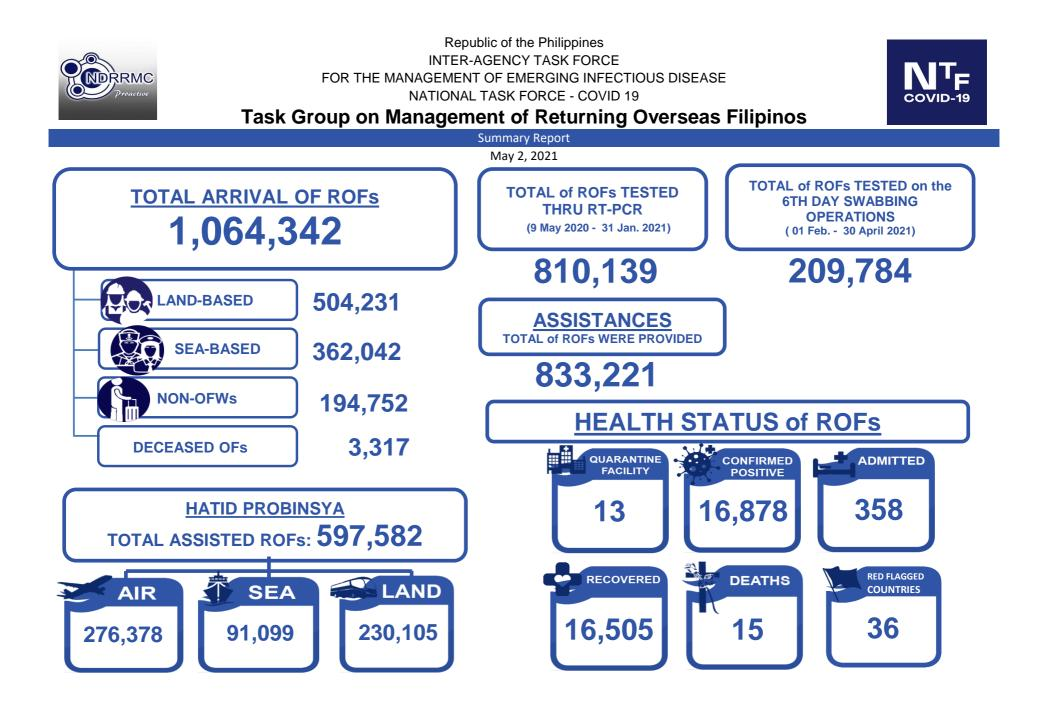
## Community Quarantine Declaration per LGU As of 02 May 2021

PROVINCE/ CHARTERED CITY / MUNICIPALITY	COMMUNITY QUARANTINE DECLARATION (ECQ, MECQ, GCQ, MGCQ)	EFFECTIVITY DATE
NCR		
Caloocan	MECQ	01-14 May 2021
Malabon	MECQ	01-14 May 2021
Navotas	MECQ	01-14 May 2021
Valenzuela	MECQ	01-14 May 2021
Pasig	MECQ	01-14 May 2021
Pateros	MECQ	01-14 May 2021
Marikina	MECQ	01-14 May 2021
Taguig	MECQ	01-14 May 2021
Quezon City	MECQ	01-14 May 2021
Manila	MECQ	01-14 May 2021
Makati	MECQ	01-14 May 2021
Mandaluyong	MECQ	01-14 May 2021
San Juan	MECQ	01-14 May 2021
Muntinlupa	MECQ	01-14 May 2021
Paranaque	MECQ	01-14 May 2021
Las Pinas	MECQ	01-14 May 2021
Pasay	MECQ	01-14 May 2021
CAR		
Abra	MECQ	01-14 May 2021
Арауао	GCQ	01-31 May 2021
Benguet	GCQ	01-31 May 2021
lfugao	MECQ	01-14 May 2021
Kalinga	GCQ	01-31 May 2021
Mt. Province	GCQ	01-31 May 2021
Baguio City	GCQ	01-31 May 2021
Region I	11000	
La Union	MGCQ	01-31 May 2021
Pangasinan	MGCQ	01-31 May 2021
llocos Sur	MGCQ	01-31 May 2021
Ilocos Norte	MGCQ	01-31 May 2021
Dagupan City	MGCQ	01-31 May 2021
Region II		
Batanes	MGCQ	01-31 May 2021
Cagayan	GCQ	01-31 May 2021
Isabela	GCQ	01-31 May 2021
Santiago City	MECQ	01-14 May 2021
Quirino	MECQ	01-14 May 2021
Nueva Vizcaya	GCQ	01-31 May 2021
Region III	000	01 01 May 2021
Aurora	MGCQ	01-31 May 2021
Bataan	MGCQ	01-31 May 2021
		•
Bulacan	MECQ	01-14 May 2021

Nueva Ecija	MGCQ	01-31 May 2021
Pampanga	MGCQ	01-31 May 2021
Tarlac	MGCQ	01-31 May 2021
Zambales	MGCQ	01-31 May 2021
Angeles City	MGCQ	01-31 May 2021
Olongapo City	MGCQ	01-31 May 2021
CALABARZON	MECO	01.11.May 2021
Cavite	MECQ	01-14 May 2021
Laguna	MECQ	01-14 May 2021
Batangas	GCQ	01-31 May 2021
Rizal	MECQ	01-14 May 2021
Quezon	GCQ	01-31 May 2021
Lucena City	MGCQ	01-31 May 2021
MIMAROPA		
Oriental Mindoro	MGCQ	01-31 May 2021
Occidental Mindoro	MGCQ	01-31 May 2021
Marinduque	MGCQ	01-31 May 2021
Rombion	MGCQ	01-31 May 2021
Palawan	MGCQ	01-31 May 2021
Puerto Princesa City	GCQ	01-31 May 2021
Region V		
Albay	MGCQ	01-31 May 2021
Camarines Norte	MGCQ	01-31 May 2021
Camarines Sur	MGCQ	01-31 May 2021
Naga City	MGCQ	01-31 May 2021
Catanduanes	MGCQ	01-31 May 2021
Masbate	MGCQ	01-31 May 2021
Sosorgon	MGCQ	01-31 May 2021
Region VI		
Aklan	MGCQ	01-31 May 2021
Antique	MGCQ	01-31 May 2021
Capiz	MGCQ	01-31 May 2021
Guimaras	MGCQ	01-31 May 2021
lloilo	MGCQ	01-31 May 2021
lloilo City	MGCQ	01-31 May 2021
Negros Occidental	MGCQ	01-31 May 2021
Bacolod City	MGCQ	01-31 May 2021
Region VII		
Bohol	MGCQ	01-31 May 2021
Cebu	MGCQ	01-31 May 2021
Cebu City	MGCQ	01-31 May 2021
Lapulapu City	MGCQ	01-31 May 2021
Mandaue City	MGCQ	01-31 May 2021
Negros Oriental	MGCQ	· · · · · · · · · · · · · · · · · · ·
		01-31 May 2021
Siquijor	MGCQ	01-31 May 2021
Region VIII	MCCO	01 21 May 2021
Leyte	MGCQ	01-31 May 2021
Tacloban City	GCQ	01-31 May 2021

Southern Leyte	MGCQ	01-31 May 2021
Biliran	MGCQ	01-31 May 2021
Samar	MGCQ	01-31 May 2021
Eastern Samar	MGCQ	01-31 May 2021
Northern Samar	MGCQ	01-31 May 2021
Ormoc City	MGCQ	01-31 May 2021
Region IX	MGCQ	01-31 Way 2021
Zamboanga Del Norte	MGCQ	01-31 May 2021
Zamboanga Del Norte	MGCQ	01-31 May 2021
Zamboanga Sibugay	MGCQ	01-31 May 2021
Zamboanga City	MGCQ	01-31 May 2021
Region X	MOCQ	01-31 Way 2021
Bukidnon	MGCQ	01-31 May 2021
Camiguin	MGCQ	01-31 May 2021
Lanao del Norte	MGCQ	01-31 May 2021 01-31 May 2021
lligan City	GCQ	01-31 May 2021
Misamis Occidental	MGCQ	01-31 May 2021 01-31 May 2021
Misamis Occidental	MGCQ	· · · · · · · · · · · · · · · · · · ·
		01-31 May 2021
Cagayan de Oro City	MGCQ	01-31 May 2021
Region XI Davao del Norte	MGCQ	01.21 May 2021
Davao del Sur	MGCQ	01-31 May 2021
		01-31 May 2021
Davao City Davao de Oro	GCQ	01-31 May 2021
	MGCQ	01-31 May 2021
Davao Occidental	MGCQ	01-31 May 2021
Davao Oriental	MGCQ	01-31 May 2021
Region XII North Cotabato	MCCO	01.21 May 2021
	MGCQ	01-31 May 2021
Sarangani South Cotabato	MGCQ	01-31 May 2021
	MGCQ	01-31 May 2021
Sultan Kudarat	MGCQ	01-31 May 2021
General Santos City	MGCQ	01-31 May 2021
CARAGA	MCCO	01.21 May 2021
Agusan del Norte	MGCQ	01-31 May 2021
Butuan City	MGCQ	01-31 May 2021
Agusan del Sur	MGCQ	01-31 May 2021
Surigao del Norte	MGCQ	01-31 May 2021
Surigao del Sur	MGCQ	01-31 May 2021
Dinagat Islands	MGCQ	01-31 May 2021
BARMM		
Maguindanao	MGCQ	01-31 May 2021
Cotabato City	MGCQ	01-31 May 2021
Lanao del Sur	GCQ	01-31 May 2021
Basilan	MGCQ	01-31 May 2021
Sulu	MGCQ	01-31 May 2021
Tawi-Tawi Source: IATE Resolution No. 113-A series of 2021 issu	MGCQ	01-31 May 2021

Source: IATF Resolution No. 113-A series of 2021 issued on 29 April 2021





## Republic of the Philippines INTER-AGENCY TASK FORCE FOR THE MANAGEMENT OF EMERGING INFECTIOUS DISEASE NATIONAL TASK FORCE COVID19



## Task Group on Management of Returning Overseas Filipinos

## TG-MROF Daily Operational Report as of 2 May 2021

AR	RIVALS											
	AIRPORT, TOTAL ARRIVAL OF ROFs: 1,006,367											
ROFs NAIA(1) CLARK INTL. AIRPORT(1) MACTAN- CEBU INTL AIRPORT(1) AIRPORT(1)									GRAND TOTAL ARRIVAL OF ROFs			
NOI 3	T1 (23 Apr 2020 - 30 Apr 2021)		T2 (23 Apr 2020 - 30 Apr 2021)		T3 (08 July 2020 - 30 Apr 2021)		(05 June 2020 - 30 Apr 2021)		(28 June 2020 - 30 Apr 2021)			OF KOPS
	Now	Cumulative	Now	Cumulative	Now	Cumulative	Now	Cumulative	Now	Cumulative	Now	Cumulative
SUBTOTAL	271	238,155	671	350,101	501	245,909	387	106,259	517	65,943	2,355	1,064,342
OFWs	201	200,782	426	262,609	407	199,169	370	97,419	333	51,636	1,737	866,273
Land-Based	127	131,752	392	193,710	283	112,222	204	48,015	74	18,532	1,080	504,231
Sea-Based	74	69,030	34	68,899	124	86,947	166	49,404	259	33,104	657	362,042
NON-OFWs	70	37,373	245	87,492	94	46,740	17	8,840	184	14,307	610	194,752
Deceased OFs[3]			8	3,317							8	3,317

	SEAPORT, TOTAL ARRIVAL OF ROFs: 54,658											
ROFs	MAN	ILA <sub>[2]</sub>	CE	BU[2]	s	UBIC[2]	В	ATAAN[2]		I-TAWI / OANGA[4]	DAV	/AO[2]
	Now	Cumulative	Now	Cumulative	Now	Cumulative	Now	Cumulative	Now	Cumulative	Now	Cumulative
SUBTOTAL	0	50,044	0	292	0	584	0	777	0	2,953	0	8
OFWs	0	50,044	0	292	0	584	0	777	0	2,953	0	8
Sea-Based	0	50,044	0	292	0	584	0	777	0	2,953	0	8

 User-Lease
 U
 U
 U
 222
 U
 264
 U

 Scures:
 10 SReport As of 30 Anal 2021; 21 BOC Report No. 304 as of 1 May 2021; 3) BOQ Report No. 289 re Deceased OFs as of 31 May 2021; and
 4) OCD BARMM as of 17 April 2021 (2021)
 and
 17 April 2021; 2020)
 and
 and

**TESTING** (9 May 2020 - 31 January 2021)

565		NAIA <sub>[1]</sub>		CLARK	MACTAN-CEBU INTL	GRAND TOTAL OF					
ROFs	T1	T2	Т3	INTL AIRPORT[1]		TESTED ROFs					
	Cumulative	Cumulative	Cumulative	Cumulative	Cumulative	Cumulative					
SUBTOTAL	193,297	270,090	186,044	67,026	42,925	810,139					
RT-PCR (Viral	RT-PCR (Viral Test)										
Conducted by PCG		210,044	161,860	67,026	42,925	702,922					
Arranged by LMA	2,256	2,011	0	0	0	4,267					
Arranged by Marikina LGU		27	44	0	0	91					
Arranged by Pampanga LGU		1,747	592	0	0	3,246					
Conducted by PAGSS / PADL	19,804	0	23,548	0	0	43,352					
Conducted by PAL / Detoxicare		56,261	0	0	0	56,261					
			SEA	PORTS							

ROFs	MANILA[2]	CEBU[2]	SUBIC[2]	BATAAN[2]	TAWI-TAWI/ ZAMBOANG A	DAVAO[2]				
	Cumulative	Cumulative	Cumulative	Cumulative	Cumulative	Cumulative				
SUBTOTAL	47,509	119	438	697	1,986	8				
RT-PCR (Viral Test)										
Conducted by PCG	47,509	119	438	697	1,986	8				

PCC5 Sources: 1) DSS Report as of 31 January 2021, and 2) BOC Report No. 258 as of 2 February 2021 Note: Figures from previous reports may differ due to data verification process.

6TH DAY SWABBING OPERATIONS (01 February - 30 April 2021)

		AIRPORTS					
Agency	NAIA	CLARK	CEBU	TEST	TESTED ROFs		
	Now	Now	Now	Now	Cumulative		
SUBTOTAL	1,183	320	0	1,503	209,784		
RT-PCR (Viral Test)							
PCG	1,085	0	0	1,085	139,254		
BOQ	0	320	0	320	21,613		
DETOXICARE	98	0	0	98	17,242		
PADL	TBC	TBC	0	0	20,327		
PRIMECARE	0	0	0	0	11,348		

Sources: 1) OSS Report as of 30 April 2021. Note: Figures from previous reports may differ due to data verification process.



## Republic of the Philippines INTER-AGENCY TASK FORCE FOR THE MANAGEMENT OF EMERGING INFECTIOUS DISEASE NATIONAL TASK FORCE COVID19



## Task Group on Management of Returning Overseas Filipinos

## TG-MROF Daily Report as of 2 May 2021

### QUARANTINE

	ROFs in TREATMENT AND MONITORING FACILITIES						ROFs in ACCOMMODATIO	ON ESTABLISHMENTS (AEs)		
No. of QFs Confirmed Positive		Adı	nitted	Recovered Deaths		No. of AEs	NON-OFWs			
13	Now	Cumulative	Now	Total	Now	Cumulative	Now	Cumulative	2	243
15	31	16,878	0	358	38	16,505	0	15	2	
Sources: 1) BOQ repo	Sources: 1) BOQ report No. 346 as of 1 May 2021									

Note: Figures from previous reports may differ due data verification process

#### Balik Probinsya

	N				
ROFs Assisted	Air (NAIA T2)[1]	Land (PITX)[2]	Sea (N.HARBOR)[3]	GRAND TOTAL	
thru their destination	Cumulative	Cumulative	Cumulative	Cumulative	
	276,378	230,105	91,099	597,582	
Source: 1) OSS Report as of 15 April 2021, 2) PITX Report (Uwian Na Program) as of 1 May 2021, and 3) DOTR (Hatid Tulong Program) Report as of 24 April 2021.*					

\*Data starting from June 2 includes LSI and APOR. Note: Figures from previous reports may differ due data verification process.

ACCICTANICE	TOTAL ROFs ASSISTED
ASSISTANCE	833,221
KINDS	000,221
Hatid - Sundo	269,495
(Free transportation from ports to hotel and vice-versa)	209,495
OFW Kalinga	537,136
(Free food and accomodation to stranded OFW returnees)	557,150
Tulong Marino	7,123
(Free food packs for locally stranded seafarers)	7,123
Assistance to stranded OFWs in the Regions	10.10-
(Provided with food, accommodation and transportation)	19,467
Source: OWWA Monitoring Reports as of 25 April 2021	·

• • •

### Remains of DECEASED OFs

CO	UNTRY OF REGIC	CAUSE OF DEATH		
COUNTRY	NOW	CUMULATIVE		CUMULATIVE
TOTAL	8	3,317		3,317
Saudi Arabia	0	798	COVID-19	450
USA	0	287	NON-COVID-19	2,867
United Arab Emirates	0	149		
Qatar	0	67		
Kuwait	0	51		
Others	8	1,965		

Source: BOQ Report No. 289 re Deceased OFs as of 1 May 2021. Note: Figures from previous reports may differ due data verification process

### Returning Filipinos from SABAH

Total No of Filipinos from Sabah for Transfer (per letter from Sabah dated 09 June 2020)	Total No of Filipinos from Sabah Transferred ( as of 17 April 2021)	Remaining No of Filipinos in Sabah for Transfer (as of 17 April 2021)				
5,300	2,953	2,347				
	-					
BATCH	DATE OF TRANSFER	TOTAL NO. OF RETURNEES				
First Batch	July 03, 2020	394				
Second Batch	July 28, 2020	390				
Third Batch	August 12,2020	400				
Fourth Batch	August 27, 2020	379				
Fifth Batch	September 23,2020	400				
Sixth Batch	March 06, 2021	316				
Seventh Batch	March 07,2021	316				
Eighth Batch	April 17, 2021	358				
	Total	2,953				

Source: OCD BARMM as of 17 April 2021 (8th batch of REFs arrived on 17 April 2020) Note: Figures from previous reports may differ due data verification process.

### Prepared by:

## Reviewed by:

(SGD) MS. ARIANNE JEWEL G PEROLA Duty Staff (SGD) <u>MR. MARVIN T MANZANO</u> Officer, TG MROF Coordination Center **Red Flagged Countries** 

Country	Period	Country	Period
Australia		Pakistan	
Canada		Jamaica	
Denmark		Luxembourg	Dec. 29,2020- Jan.31,2021
France		Oman	
Germany		PR China	
Hongkong		USA	January 2- 31,2021
Iceland		Singapore	
Ireland	Dec. 29,2020- Jan.31,2021	Brazil	
Israel		Finland	
Italy		India	January 8-31, 2021
Japan		Jordan	
Lebanon		Norway	
Netherlands	1	Portugal	
South Korea		Austria	January 10-31, 2021
South Africa		UK	Dec. 22,2020-Jan. 31,2021
Spain		UAE	January 17-31,2021
Sweden		Hungary	January 17-31,2021
Switzerland		India	April 29, 2021- May 14, 2021

Source: Memo from the E.S, OP dated Jan 5, 8,12 and 15 2021 and IATF Resolution No. 112, s. 2021 27 April 2021

Approved by:

#### (SGD) <u>DIR. BERNARDO RAFAELITO R ALEJANDRO IV, CESO IV</u> Head, TG MROF Coordination Center

## Republic of the Philippines Inter-Agency Task Force FOR THE MANAGEMENT OF EMERGENCY INFECTIOUS DISEASE NATIONAL TASK FORCE COVID-19

## Task Group on Management of Returning Overseas Filipinos

## NARRATIVE REPORT 2 May 2021

ACTIONS TAKEN: Management of Returning Overseas Filipinos (MROF)

The Task Group on Management of Returning Overseas Filipinos (TG-MROF) was created by the National Incident Command-National Task Force COVID 19 to solely cater to the medical and social needs of Returning Overseas Filipinos (ROFs). The TG-MROF in coordination with various government agencies, private entities, and other task groups created toresponsewith the prevailing crisis, regional task units, and local government agencies that are task to facilitate the safe return of the ROFs back to their home provinces.

**Members:**DND, DOTr, DOLE, DILG, DFA, DOT, DSWD, DOH, OCD, OWWA, BOQ, CAAP, MARINA, PCG, PNP and AFP

**ARRIVALS:** As of 30 April 2021, a total of <u>1,064,342</u> **Returning Overseas Filipinos (ROFs)** arrived at the NAIA Terminals 1, 2, and 3, Clark International Airport, Mactan-Cebu International Airport, South Harbor, Subic,Bataan,and Zamboanga Port. Of which, <u>504,231</u> are **land-based** OFWs, <u>362,042</u> are **sea-based** OFWs and <u>194,752</u> are **Non-OFWs**.

A total of <u>3,317</u> deceased ROFs had arrived in the country from 01July 2020 – 1 May 2021. Of which, <u>450</u> died due to COVID-19.

TESTING: From May 9, 2020 to 31 January 2021, a total of <u>810,134</u> ROFs weretestedthru RT-PCR.

6<sup>TH</sup> DAY OF SWABBING: As of 30 April 2021, a total of <u>209,784</u> Returning Overseas Filipinos (ROFs) were tested thru RT-PCR on the 6<sup>th</sup> day of their quarantine period. Of which, <u>139,254</u> were tested by PCG, <u>21,613</u> were tested by BOQ, <u>17,242</u> were tested by Detoxicare, <u>20,327</u> were tested by PADL, and <u>11,348</u> were tested by PrimeCare.

**QUARANTINE**: As of 1 May 2021, a total of <u>16,878</u> ROFs were confirmed positive with COVID-19. Of which, <u>358</u> are admitted at <u>13</u> quarantine facilities, <u>16,505</u> were able to recover and <u>15</u> died.

As of 31 December 2020, a total of  $\underline{243}$  Non-OFWs under quarantine in  $\underline{2}$  Accommodation Establishments (AEs) in Batangas.

**DEPARTURES**: As of 30 April 2021, TG-MROF was able to assist <u>597,582</u> ROFs back to their home provinces. Of which, <u>230,105</u> were assisted by land, <u>276,378</u> by air, and <u>91,099</u> by sea.

**ASSISTANCE**: As of 25 April 2021, a total of <u>833,221</u> OFWs were assisted thru OWWA. Of which, <u>269,495</u> were assisted through the "Hatid-sundo" Program, <u>537,136</u> through the "OFW Kalinga" Program, <u>7,123</u> were assisted through the "Tulong Marino" Program and <u>19,467</u> assistances to stranded OFWs in the region.

**RETURNING FILIPINOS (REFs) from SABAH:** As of 17 April 2021, a total of <u>2,953</u> REFs from Sabah arrived in the country and were assisted to go back in their home provinces.

**TRAVEL BANNED COUNTRIES:** As of 29 April 2021, Philippines bans entry by foreign nationals from <u>36 countries</u> due to concerns over COVID-19 variant.

Prepared by:

Reviewed by:

(SGD) MS.ARIANNE JEWEL G. PEROLA Duty Staff (SGD) MR MARVIN T. MANZANO Officer, TG MROF Coordination Center

Approved by: