

REPUBLIC OF THE PHILIPPINES

NATIONAL DISASTER RISK REDUCTION AND MANAGEMENT COUNCIL

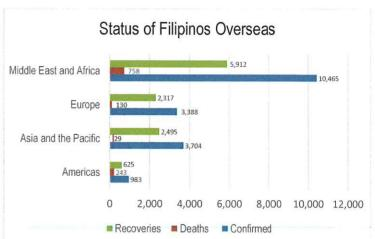
National Disaster Risk Reduction and Management Center, Camp Aguinaldo, Quezon City, Philippines

NATIONAL TASK FORCE CORONAVIRUS DISEASE-2019 SITUATIONAL REPORT NO. 404

Issued on 1200H, 10 May 2021 Report Coverage: 09 May 2021

GLOBAL SITUATION




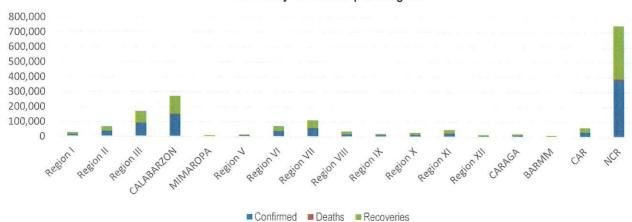


Source: Department of Health as of 09 May 2021

PHILIPPINE SITUATION

	TOTAL	NEW	REMARKS
TOTAL CASES	1,108,826	+6,846	The control of the co
ACTIVE CASES	59,897	-	5.4% Positivity Rate
DEATHS	18,562	+90	1.67% Case Fatality Rate
RECOVERIES	1,030,367	+8,193	92.9% Case Recovery Rate



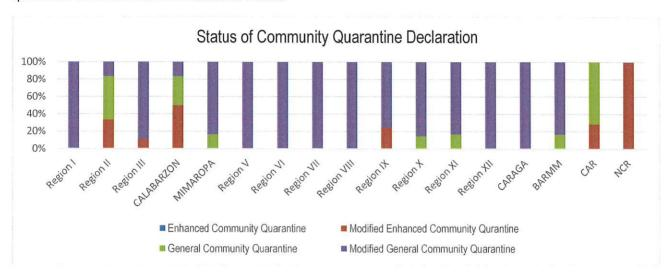


P-D-I-T-R STRATEGY

With reference to the National Action Plan (NAP) for COVID-19, the National Task Force is intensifying efforts to PREVENT the spread of the COVID-19, TEST individuals and communities, ISOLATE those that are identified to be confirmed cases, TREAT and provide with appropriate health care, and REINTEGRATE them back to the community.

PREVENT

PREVENT enables to change mindsets and behaviors to advocate for a shared responsibility in ensuring compliance to minimum public health standards and protocols and address stigma and division in the communities, workplaces, schools. To implement the PREVENT strategy, community quarantine declarations are made in various localities, enforcing stricter regulations and disease preventive measures particular for areas with high cases. Status of community quarantine declarations is summarized as follows:



DETECT

DETECT entails active screening of those presenting with signs and symptoms of COVID-19 in the community as well as other disease surveillance activities. For this purpose, contact tracing teams have been organized and provided with appropriate training. Summary is as follows:



The overall results of contact tracing are summarized as follows:

1:5
Case: Close Contacts Ratio

99.73%
3,824,516
Contact Tracing Done for All Close
Contacts of Confirmed Cases

Contacts Profiled

Also, part of DETECT strategy is the enhancement of the COVID-19 testing capacities of the country. For this purpose, testing laboratories are setup and provided with appropriate licensing. The summary is as follows:



The overall testing results is summarized as follows:

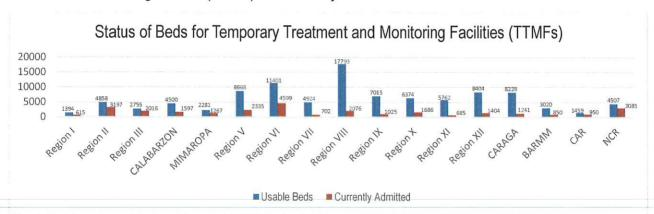
	TOTAL	NEW
TESTS CONDUCTED	12,328,120	+31,393
UNIQUE INDIVIDUALS TESTED	11,581,505	+29,439
POSITIVITY RATE	10.2	3%
BACKLOGS	67	7

To aid in the testing efforts, Mega Swabbing Sites have been established. The outputs of the Mega Swabbing Sites are as follows:

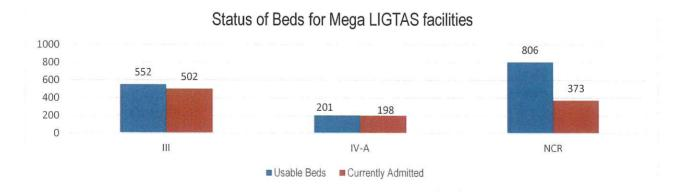
	TOTAL	NEW
ACT MOBILE TEAM	273,521	-
MOA ARENA	275,517	-
NINOY AQUINO STADIUM	258,264	[-
PHILIPPINE SPORTS ARENA	384,471	-

ISOLATE

Isolate involves implementation of measures to separate those identified as exposed and confirmed cases and provide medical interventions to further prevent the spread of the disease. This strategy involves setting up of Temporary Treatment and Monitoring Facilities (TTMFs). The summary of TTMFs established is as follows:

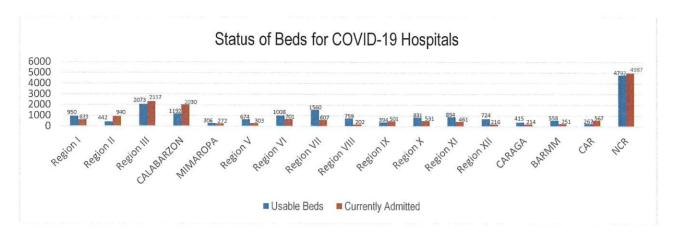


Aside from the TTMFs, Mega LIGTAS facilities have also been established. The summary of occupancies for the Mega LIGTAS facilities is as follows:



TREAT

For the TREAT strategy, One Hospital Command has been established to facilitate a centralized referral system. Further, wards, isolation and intensive care units are in operation to provide treatment services for COVID-19 positives. The occupancy rate for all beds dedicated to COVID-19 (Ward, Isolation, Intensive Care) among reporting hospitals is summarized as follows.



PROCUREMENT AND DONATIONS

In terms of resources, the following is the summary of total domestic donations, international donations received by the Philippine government as well as the total procured personal protective equipment (PPE) distributed.

11,655 605 5,584,809
Total Domestic Donations Total International Donations Total Procured PPEs Distributed

MANAGEMENT OF RETURNING OVERSEAS FILIPINOS

Returning Overseas Filipinos are provided with assistance by facilitating their arrival from different points of origin abroad until their return to their respective homes, and attend to their medical and social needs, in order to give them comfort, ensure their safety, and prevent the spread of COVID-19. The following is the summary of ROFs

1,084,615 600,533

Total ROFs Arrivals Total Hatid Probinsya Services Provided

For the Chairperson, NDRRMC:

UNDERSECRETARY RICARDO B JALAD
Executive Director, NDRRMC and
Administrator, OCD

World Health Organization
Office of Civil Defense
Department of Health
Department of the Interior and Local Government
Department of Public Works and Highways
Department of Foreign Affairs

REFERENCES: Reports from

ANNEXES:

Community Quarantine Declaration per Region Breakdown of Returning Overseas Filipinos

NOTE:

Other reports are available upon request

Community Quarantine Declaration per LGU As of 09 May 2021

PROVINCE/ CHARTERED CITY / MUNICIPALITY	COMMUNITY QUARANTINE DECLARATION (ECQ, MECQ, GCQ, MGCQ)	EFFECTIVITY DATE
NCR		
Caloocan	MECQ	01-14 May 2021
Malabon	MECQ	01-14 May 2021
Navotas	MECQ	01-14 May 2021
Valenzuela	MECQ	01-14 May 2021
Pasig	MECQ	01-14 May 2021
Pateros	MECQ	01-14 May 2021
Marikina	MECQ	01-14 May 2021
Taguig	MECQ	01-14 May 2021
Quezon City	MECQ	01-14 May 2021
Manila	MECQ	01-14 May 2021
Makati	MECQ	01-14 May 2021
Mandaluyong San Juan	MECQ	01-14 May 2021
San Juan	MECQ	01-14 May 2021
Muntinlupa	MECQ	01-14 May 2021
Paranaque	MECQ	01-14 May 2021
Las Pinas	MECQ	01-14 May 2021
Pasay	MECQ	01-14 May 2021
CAR		
Abra	MECQ	01-14 May 2021
Apayao	GCQ	01-31 May 2021
Benguet	GCQ	01-31 May 2021
Ifugao	MECQ	01-14 May 2021
Kalinga	GCQ	01-31 May 2021
Mt. Province	GCQ	01-31 May 2021
Baguio City	GCQ	01-31 May 2021
Region I		5 : 6 :
La Union	MGCQ	01-31 May 2021
Pangasinan	MGCQ	01-31 May 2021
llocos Sur	MGCQ	01-31 May 2021
Ilocos Norte	MGCQ	01-31 May 2021
Dagupan City	MGCQ	01-31 May 2021 01-31 May 2021
	WIGCQ	01-31 May 2021
Region II	MCCC	04 24 May 2004
Batanes	MGCQ	01-31 May 2021
Cagayan	GCQ	01-31 May 2021
Isabela	GCQ	01-31 May 2021
Santiago City	MECQ	01-14 May 2021
Quirino	MECQ	01-14 May 2021
Nueva Vizcaya	GCQ	01-31 May 2021
Region III		
Aurora	MGCQ	01-31 May 2021
Bataan	MGCQ	01-31 May 2021
Bulacan	MECQ	01-14 May 2021

Nueva Ecija	MGCQ	01-31 May 2021
Pampanga	MGCQ	01-31 May 2021
Tarlac	MGCQ	01-31 May 2021
Zambales	MGCQ	01-31 May 2021
Angeles City	MGCQ	01-31 May 2021
Olongapo City	MGCQ	01-31 May 2021
CALABARZON		
Cavite	MECQ	01-14 May 2021
Laguna	MECQ	01-14 May 2021
Batangas	GCQ	01-31 May 2021
Rizal	MECQ	01-14 May 2021
Quezon	GCQ	01-31 May 2021
Lucena City	MGCQ	01-31 May 2021
MIMAROPA		
Oriental Mindoro	MGCQ	01-31 May 2021
Occidental Mindoro	MGCQ	01-31 May 2021
Marinduque	MGCQ	01-31 May 2021
Romblon	MGCQ	01-31 May 2021
Palawan	MGCQ	01-31 May 2021
Puerto Princesa City	GCQ	01-31 May 2021
Region V		
Albay	MGCQ	01-31 May 2021
Camarines Norte	MGCQ	01-31 May 2021
Camarines Sur	MGCQ	01-31 May 2021
Naga City	MGCQ	01-31 May 2021
Catanduanes	MGCQ	01-31 May 2021
Masbate	MGCQ	01-31 May 2021
Sosorgon	MGCQ	01-31 May 2021
Region VI		
Aklan	MGCQ	01-31 May 2021
Antique	MGCQ	01-31 May 2021
Capiz	MGCQ	01-31 May 2021
Guimaras	MGCQ	01-31 May 2021
lloilo	MGCQ	01-31 May 2021
lloilo City	MGCQ	01-31 May 2021
Negros Occidental	MGCQ	01-31 May 2021
Bacolod City	MGCQ	01-31 May 2021
Region VII		
Bohol	MGCQ	01-31 May 2021
Cebu	MGCQ	01-31 May 2021
Cebu City	MGCQ	01-31 May 2021
Lapulapu City	MGCQ	01-31 May 2021
Mandaue City	MGCQ	01-31 May 2021
Negros Oriental	MGCQ	01-31 May 2021
Siquijor	MGCQ	01-31 May 2021
Region VIII		
Leyte	MGCQ	01-31 May 2021
Tacloban City	MGCQ	06-31 May 2021

Southern Leyte	MGCQ	01 21 May 2021
Biliran	MGCQ	01-31 May 2021
Samar	MGCQ	01-31 May 2021
		01-31 May 2021
Eastern Samar	MGCQ	01-31 May 2021
Northern Samar	MGCQ	01-31 May 2021
Ormoc City	MGCQ	01-31 May 2021
Region IX	N000	04.04.14
Zamboanga Del Norte	MGCQ	01-31 May 2021
Zamboanga Del Sur	MGCQ	01-31 May 2021
Zamboanga Sibugay	MGCQ	01-31 May 2021
Zamboanga City	MECQ	06-14 May 2021
Region X		
Bukidnon	MGCQ	01-31 May 2021
Camiguin	MGCQ	01-31 May 2021
Lanao del Norte	MGCQ	01-31 May 2021
Iligan City	GCQ	01-31 May 2021
Misamis Occidental	MGCQ	01-31 May 2021
Misamis Oriental	MGCQ	01-31 May 2021
Cagayan de Oro City	MGCQ	01-31 May 2021
Region XI		
DAVAO CITY	GCQ	01-31 May 2021
DAVAO DEL SUR	MGCQ	01-31 May 2021
DAVAO OCCIDENTAL	MGCQ	01-31 May 2021
DAVAO DEL NORTE	MGCQ	01-31 May 2021
DAVAO ORIENTAL	MGCQ	01-31 May 2021
DAVAO DE ORO	MGCQ	01-31 May 2021
Region XII		,
General Santos City	MGCQ	01-31 May 2021
North Cotabato	MGCQ	01-31 May 2021
Sarangani	MGCQ	01-31 May 2021
South Cotabato	MGCQ	01-31 May 2021
Sultan Kudarat	MGCQ	01-31 May 2021
CARAGA		·
Agusan del Norte	MGCQ	01-31 May 2021
Butuan City	MGCQ	01-31 May 2021
Agusan del Sur	MGCQ	01-31 May 2021
Surigao del Norte	MGCQ	01-31 May 2021
Surigao del Sur	MGCQ	01-31 May 2021
Dinagat Islands	MGCQ	01-31 May 2021
BARMM		1 1 15, 2021
Maguindanao	MGCQ	01-31 May 2021
Cotabato City	MGCQ	01-31 May 2021
Lanao del Sur	GCQ	01-31 May 2021
Basilan	MGCQ	01-31 May 2021
Sulu	MGCQ	01-31 May 2021
Tawi-Tawi	MGCQ	01-31 May 2021 01-31 May 2021
Source: IATE Resolution No. 112 A a 2021 insued		

Sources: IATF Resolution Nos. 113-A, s. 2021 issued on 29 April 2021 and 114-A, s. 2021 issued on 6 May 2021



Republic of the Philippines INTER-AGENCY TASK FORCE FOR THE MANAGEMENT OF EMERGING INFECTIOUS DISEASE NATIONAL TASK FORCE - COVID 19



Task Group on Management of Returning Overseas Filipinos

Summary Report May 9, 2021

TOTAL ARRIVAL OF ROFs

1,084,615







DECEASED OFS 3,399

HATID PROBINSYA
TOTAL ASSISTED ROFs: 600,533



TOTAL of ROFs TESTED THRU RT-PCR

(9 May 2020 - 31 Jan. 2021)

810,139

TOTAL of ROFs TESTED on the 6TH DAY SWABBING OPERATIONS

(01 Feb. - 7 May 2021)

221,957

ASSISTANCES

TOTAL of ROFs WERE PROVIDED

833,221

HEALTH STATUS of ROFs





Republic of the Philippines INTER-AGENCY TASK FORCE FOR THE MANAGEMENT OF EMERGING INFECTIOUS DISEASE NATIONAL TASK FORCE COVID19



Task Group on Management of Returning Overseas Filipinos

TG-MROF Daily Operational Report as of 9 May 2021

ARRIVAIS

			AIRPO	RT, TOTAL	ARRIVA	L OF ROFs:	1,025,21	14				
ROFs			N	AIA [1]	CLARK INTL. AIRPORT[1] MACTAN- CEBU INTL AIRPORT[1]				TOTAL OF ROFs			
KOFS		pr 2020 - 2021)	T2 (23 Apr 2020 - 7 May 2021)			08 July 2020 - May 2021)		(05 June 2020 - 7 May 2021)		(28 June 2020 - 7 May2021)		OF ROFS
	Now	Cumulative	Now	Cumulative	Now	Cumulative	Now	Cumulative	Now	Cumulative	Now	Cumulative
SUBTOTAL	349	240,641	929	355,981	585	249,825	371	109,049	511	69,718	2,779	1,084,615
OFWs	244	202,590	646	266,510	427	202,140	342	99,927	286	54,528	1,976	881,697
Land-Based	164	133,062	370	196,392	264	114,197	223	49,365	70	19,720	1,091	512,736
Sea-Based	80	69,528	276	70,118	163	87,943	119	50,562	216	34,808	885	368,961
NON-OFWs	105	38,051	283	89,471	158	47,685	29	9,122	225	15,190	800	199,519
Deceased OFs[3]			3	3,399						3	3,399	
			SEAPO	RT, TOTAL	ARRIVA	L OF ROFs:	56,002					
POFe	MAN	MANUA CERUS SURICE PATAANCE TAWI-TAWI /							DAY	/AOres		

ROFs	MAN	ILA _[2]	CE	:BU _[2]	s	UBIC[2]	В	ATAAN[2]		I-TAWI / OANGA[4]	DAV	/AO[2]
	Now	Cumulative	Now	Cumulative	Now	Cumulative	Now	Cumulative	Now	Cumulative	Now	Cumulative
SUBTOTAL	28	51,362	0	302	0	584	3	793	0	2,953	0	8
OFWs	28	51,362	0	302	0	584	3	793	0	2,953	0	8
Sea-Based	28	51,362	0	302	0	584	3	793	0	2,953	0	8

Sources: 1) OSS Report as of 7 May 2021, 2) BOQ Report No. 353 as of 8 May 2021, 3) BOQ Report No. 296 re Deceased OFs as of 8 May 2021, and

TESTING (9 May 2020 - 31 January 2021)

			AIR	PORTS			
505		NAIA[1]		CLARK	MACTAI	N-CEBU INTL	GRAND TOTAL OF
ROFs	T1	T2	Т3	INTL AIRPORT[1]	AIR	PORT[1]	TESTED ROFs
	Cumulative	Cumulative	Cumulative	Cumulative	Cı	ımulative	Cumulative
SUBTOTAL	193,297	270,090	186,044	67,026	4	12,925	810,139
RT-PCR (Viral							
Conducted by PCG	170,310	210,044	161,860	67,026	4	12,925	702,922
Arranged by LMA	2,256	2,011	0	0		0	4,267
Arranged by Marikina LGU	20	27	44	0	o		91
Arranged by Pampanga LGU	907	1,747	592	0		0	3,246
Conducted by PAGSS / PADL	19,804	0	23,548	0		0	43,352
Conducted by PAL / Detoxicare	0	56,261	0	0		0	56,261
			SEA	PORTS			
ROFs	MANILA[2]	CEBU[2]	SUBIC[2]	BATAAN[2]	TAWI-TAWI/ ZAMBOANG DAVAO[2] A		
	Cumulative	Cumulative	Cumulative	Cumulative	Cumulative Cumulative		
SUBTOTAL	47,509	119	438	697	1,986 8		
RT-PCR (Viral	Test)						
Conducted by PCG	47,509	119	438	697	1,986	8	

PCG 47,509 119 430 097 Sources: 1) OSS Report as of 31 January 2021, and 2) BOQ Report No. 258 as of 2 February 2021 Note: Figures from previous reports may differ due to data verification process.

6TH DAY SWABBING OPERATIONS (01 February - 7 May 2021)

		GRANE	GRAND TOTAL OF			
Agency	NAIA	NAIA CLARK		TESTED ROFs		
	Now	Now	Now	Now	Cumulative	
SUBTOTAL	1,457	396	0	1,853	221,957	
RT-PCR (Viral	Test)					
PCG	1,155	0	0	1,155	146,681	
BOQ	0	396	0	396	23,631	
DETOXICARE	302	0	0	302	18,587	
PADL	TBC	TBC	0	0	21,710	
PRIMECARE	0	0	0	0	11,348	

Sources: 1) OSS Report as of 7 May 2021. Note: Figures from previous reports may differ due to data verification process.



Republic of the Philippines INTER-AGENCY TASK FORCE FOR THE MANAGEMENT OF EMERGING INFECTIOUS DISEASE **NATIONAL TASK FORCE COVID19**



Task Group on Management of Returning Overseas Filipinos

TG-MROF Daily Report as of 9 May 2021

QUARANTINE

	ROFs in TREATMENT AND MONITORING FACILITIES									ON ESTABLISHMENTS (AEs)
No. of QFs	Confirme	d Positive	Adı	mitted	Re	covered		Deaths	No. of AEs	NON-OFWs
17	Now	Cumulative	Now	Total	Now	Cumulative	Now	Cumulative	2	243
''	32	17,121	4	214	28	16,892	0	15	2	243

Sources: 1) BOQ report No. 353 as of 8 May 2021

Note: Figures from previous reports may differ due data verification process

Balik Probinsya

	N	lode of Transportat	ion	GRAND TOTAL
ROFs Assisted	Air (NAIA T2)[1]	Land (PITX)[2]	Sea (N.HARBOR)[3]	GRAND TOTAL
thru their destination	Cumulative	Cumulative	Cumulative	Cumulative
1	276,378	233,056	91,099	600,533

Source: 1) OSS Report as of 15 April 2021, 2) PITX Report (Uwia *Data starting from June 2 includes LSI and APOR. Na Program) as of 8 May 2021, and 3) DOTR (Hatid Tulong Program) Report as of 24 April 2021.* Note: Figures from previous reports may differ due data verification process.

ACCICTANICE	TOTAL ROFs ASSISTED
ASSISTANCE	833,221
KINDS	033,221
Hatid - Sundo	269,495
(Free transportation from ports to hotel and vice-versa)	209,495
OFW Kalinga	537,136
(Free food and accomodation to stranded OFW returnees)	557,150
Tulong Marino	7.123
(Free food packs for locally stranded seafarers)	7,123
Assistance to stranded OFWs in the Regions	
(Provided with food, accommodation and transportation)	19,467

Remains of DECEASED OFs

COUNTRY OF REGION		CAUSE OF DEATH		
COUNTRY	NOW	CUMULATIVE		CUMULATIVE
TOTAL	3	3,399		3,399
Saudi Arabia	0	798	COVID-19	463
USA	0	287	NON-COVID-19	2,936
United Arab Emirates	0	149		
Qatar	0	67		
Kuwait	0	51		
Others	3	2,047		

Source: BOO Report No. 296 re Deceased OFs as of 8 May 2021. Note: Figures from previous reports may differ due data verification process. Returning Filipinos from SABAH

Total No of Filipinos from Sabah for Transfer (per letter from Sabah dated 09 June 2020)	Total No of Filipinos from Sabah Transferred (as of 17 April 2021)	Remaining No of Filipinos in Sabah for Transfer (as of 17 April 2021)
5,300	2,953	2,347
BATCH	DATE OF TRANSFER	TOTAL NO. OF RETURNEES
First Batch	July 03, 2020	394
Second Batch	July 28, 2020	390
Third Batch	August 12,2020	400
Fourth Batch	August 27, 2020	379
Fifth Batch	September 23,2020	400
Sixth Batch	March 06, 2021	316
Seventh Batch	March 07,2021 316	
Eighth Batch	April 17, 2021	358
	Total	2,953

Source: OCD BARMM as of 17 April 2021 (8th batch of REFs arrived on 17 April 2020) Note: Figures from previous reports may differ due data verification process.

Red Flagged Countries

Country	Period	Country	Period	
Australia	Dec. 29,2020-	Pakistan		
Canada		Jamaica		
Denmark		Luxembourg	Dec. 29,2020- Jan.31,2021	
France		Oman		
Germany		PR China		
Hongkong		USA	January 2- 31,2021	
Iceland		Singapore		
Ireland		Brazil		
Israel		Finland		
Italy	Jan.31,2021	India	January 8-31, 2021	
Japan	Jordan			
Lebanon		Norway		
Netherlands		Portugal		
South Korea		Austria	January 10-31, 2021	
South Africa		UK	Dec. 22,2020-Jan. 31,2021	
Spain		UAE	January 17-31,2021	
Sweden		Hungary	January 17-31,2021	
Switzerland		India	April 29, 2021- May 14, 2021	

Source: Memo from the E.S, OP dated Jan 5, 8,12 and 15 2021 and IATF Resolution No. 112, s. 2021 27 April 2021

Prepared by:

Reviewed by:

Approved by:

(SGD) MS. ARIANNE JEWEL G PEROLA

(SGD) MR. MARVIN T MANZANO Officer, TG MROF Coordination Center (SGD) DIR. BERNARDO RAFAELITO R ALEJANDRO IV, CESO IV

Head, TG MROF Coordination Center

Republic of the Philippines Inter-Agency Task Force FOR THE MANAGEMENT OF EMERGENCY INFECTIOUS DISEASE NATIONAL TASK FORCE COVID-19

Task Group on Management of Returning Overseas Filipinos

NARRATIVE REPORT 9 May 2021

ACTIONS TAKEN: Management of Returning Overseas Filipinos (MROF)

The Task Group on Management of Returning Overseas Filipinos (TG-MROF) was created by the National Incident Command-National Task Force COVID 19 to solely cater to the medical and social needs of Returning Overseas Filipinos (ROFs). The TG-MROF in coordination with various government agencies, private entities, and other task groups created toresponsewith the prevailing crisis, regional task units, and local government agencies that are task to facilitate the safe return of the ROFs back to their home provinces.

Members: DND, DOTr, DOLE, DILG, DFA, DOT, DSWD, DOH, OCD, OWWA, BOQ, CAAP, MARINA, PCG, PNP and AFP

ARRIVALS: As of 7 May 2021, a total of <u>1,084,615</u> Returning Overseas Filipinos (ROFs) arrived at the NAIA Terminals 1, 2, and 3, Clark International Airport, Mactan-Cebu International Airport, South Harbor, Subic, Bataan, and Zamboanga Port. Of which, <u>512,736</u> are land-based OFWs, <u>368,961</u> are sea-based OFWs and <u>199,519</u> are Non-OFWs.

A total of <u>3,399</u> **deceased ROFs** had arrived in the country from 01July 2020 – 8 May 2021. Of which, **463** died due to COVID-19.

TESTING: From May 9, 2020 to 31 January 2021, a total of <u>810,134</u> ROFs were tested thru RT-PCR.

6TH DAY OF SWABBING: As of 7 May 2021, a total of <u>221,957</u> Returning Overseas Filipinos (ROFs) were tested thru RT-PCR on the 6th day of their quarantine period. Of which, <u>146,681</u> were tested by PCG, <u>23,631</u> were tested by BOQ, <u>18,587</u> were tested by Detoxicare, <u>21,710</u> were tested by PADL, and <u>11,348</u> were tested by PrimeCare.

QUARANTINE: As of 8 May 2021, a total of <u>17,121</u> ROFs were confirmed positive with COVID-19. Of which, **214** are admitted at **17** guarantine facilities, **16,892** were able to recover and **15** died.

As of 31 December 2020, a total of $\underline{243}$ Non-OFWs under quarantine in $\underline{2}$ Accommodation Establishments (AEs) in Batangas.

DEPARTURES: As of 7 May 2021, TG-MROF was able to assist <u>600,533</u> ROFs back to their home provinces. Of which, <u>233,056</u> were assisted by land, <u>276,378</u> by air, and <u>91,099</u> by sea.

ASSISTANCE: As of 25 April 2021, a total of <u>833,221</u> OFWs were assisted thru OWWA. Of which, <u>269,495</u> were assisted through the "Hatid-sundo" Program, <u>537,136</u> through the "OFW Kalinga" Program, <u>7,123</u> were assisted through the "Tulong Marino" Program and <u>19,467</u> assistances to stranded OFWs in the region.

RETURNING FILIPINOS (REFs) from SABAH: As of 17 April 2021, a total of <u>2,953</u> REFs from Sabah arrived in the country and were assisted to go back in their home provinces.

TRAVEL BANNED COUNTRIES: As of 29 April 2021, Philippines bans entry by foreign nationals from <u>36 countries</u> due to concerns over COVID-19 variant.

Prepared by: Reviewed by:

(SGD) MS. ARIANNE JEWEL G. PEROLA

(SGD) MR MARVIN T. MANZANO
Officer, TG MROF Coordination Center

Duty Staff

Approved by: