NATIONAL DISASTER RISK REDUCTION AND MANAGEMENT COUNCIL




National Disaster Risk Reduction and Management Center, Camp Aguinaldo, Quezon City, Philippines

NATIONAL TASK FORCE CORONAVIRUS DISEASE-2019 SITUATIONAL REPORT NO. 419

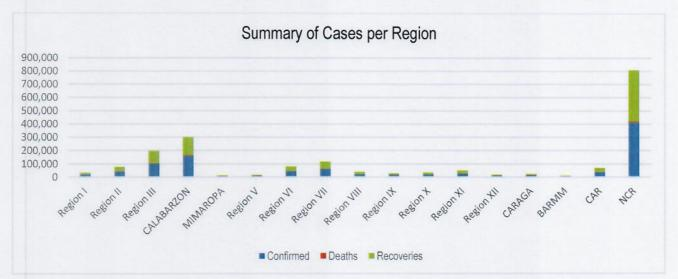
Issued on 1200H, 25 May 2021 Report Coverage: 24 May 2021

GLOBAL SITUATION



PHILIPPINE SITUATION

	TOTAL	NEW	REMARKS
TOTAL CASES	1,188,672	+ 3,972	
ACTIVE CASES	48,201	-	4.1% Positivity Rate
DEATHS	20,019	+ 36	1.68% Case Fatality Rate
RECOVERIES	1,120,452	+ 4,659	94.3% Case Recovery Rate

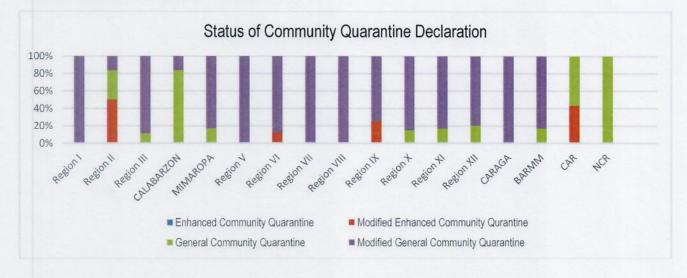


P-D-I-T-R STRATEGY

With reference to the National Action Plan (NAP) for COVID-19, the National Task Force is intensifying efforts to PREVENT the spread of the COVID-19, TEST individuals and communities, ISOLATE those that are identified to be confirmed cases, TREAT and provide with appropriate health care, and REINTEGRATE them back to the community.

PREVENT

PREVENT enables to change mindsets and behaviors to advocate for a shared responsibility in ensuring compliance to minimum public health standards and protocols and address stigma and division in the communities, workplaces, schools. To implement the PREVENT strategy, community quarantine declarations are made in various localities, enforcing stricter regulations and disease preventive measures particular for areas with high cases. Status of community quarantine declarations is summarized as follows:



DETECT

DETECT entails active screening of those presenting with signs and symptoms of COVID-19 in the community as well as other disease surveillance activities. For this purpose, contact tracing teams have been organized and provided with appropriate training. Summary is as follows:



The overall results of contact tracing are summarized as follows:

1:599.73%3,824,516Case: Close Contacts RatioContact Tracing Done for All Close
Contacts of Confirmed CasesContacts Profiled

Source: Department of the Interior and Local Government as of 30 April 2021

Also, part of DETECT strategy is the enhancement of the COVID-19 testing capacities of the country. For this purpose, testing laboratories are setup and provided with appropriate licensing. The summary is as follows:

252	43
Licensed RT-PCR and GeneXpert Laboratories	Laboratories with Ongoing Licensing Applications

The overall testing results is summarized as follows:

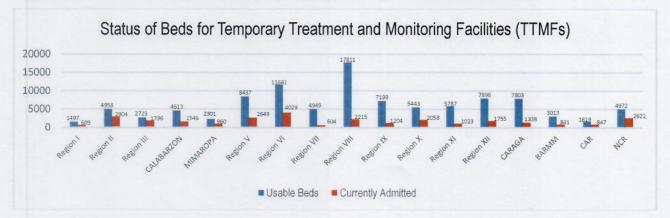
	TOTAL	NEW
TESTS CONDUCTED	13,084,980	+ 34,044
UNIQUE INDIVIDUALS TESTED	12,286,851	+ 31,431
POSITIVITY RATE	10.3	7%
BACKLOGS	66	5

To aid in the testing efforts, Mega Swabbing Sites have been established. The outputs of the Mega Swabbing Sites are as follows:

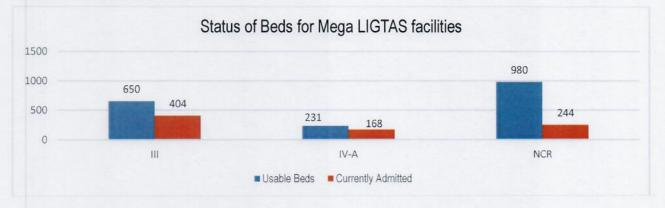
	TOTAL	NEW
ACT MOBILE TEAM	284,838	+1,293
MOA ARENA	288,566	+ 1,298
NINOY AQUINO STADIUM	272,744	+ 1,879
PHILIPPINE SPORTS ARENA	406,221	+ 2,689

ISOLATE

Isolate involves implementation of measures to separate those identified as exposed and confirmed cases and provide medical interventions to further prevent the spread of the disease. This strategy involves setting up of Temporary Treatment and Monitoring Facilities (TTMFs). The summary of TTMFs established is as follows:

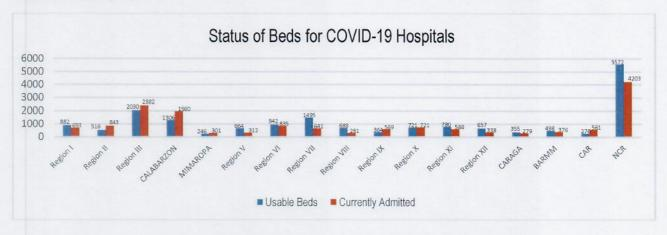


Aside from the TTMFs, Mega LIGTAS facilities have also been established. The summary of occupancies for the Mega LIGTAS facilities is as follows:



TREAT

For the TREAT strategy, One Hospital Command has been established to facilitate a centralized referral system. Further, wards, isolation and intensive care units are in operation to provide treatment services for COVID-19 positives. The occupancy rate for all beds dedicated to COVID-19 (Ward, Isolation, Intensive Care) among reporting hospitals is summarized as follows.



PROCUREMENT AND DONATIONS

In terms of resources, the following is the summary of total domestic donations, international donations received by the Philippine government as well as the total procured personal protective equipment (PPE) distributed.

11,655	605	5,584,809
Total Domestic Donations Tota	al International Donations	Total Procured PPEs Distributed
MANAGEMENT OF R		
MANAGEMENT OF RE		RSEAS FILIFINUS
eturning Overseas Filipinos are provided with a ntil their return to their respective homes, and nsure their safety, and prevent the spread of C	attend to their medical and so	cial needs, in order to give them comfor
1,123,669	6	26,889
Total ROFs Arrivals		d Probinsya Services Provided
	UNDERSEC	irperson, NDRRMC: RETARY RICARDO B JALAD rector, NDRRMC and r, OCD
REFERENCES: Reports from Norld Health Organization Dffice of Civil Defense Department of Health	ANNEXES: Community Quarantine Declar Breakdown of Returning Overs	
Department of the Interior and Local Government	NOTE: Other reports are available up	

Community Quarantine Declaration per LGU As of 24 May 2021

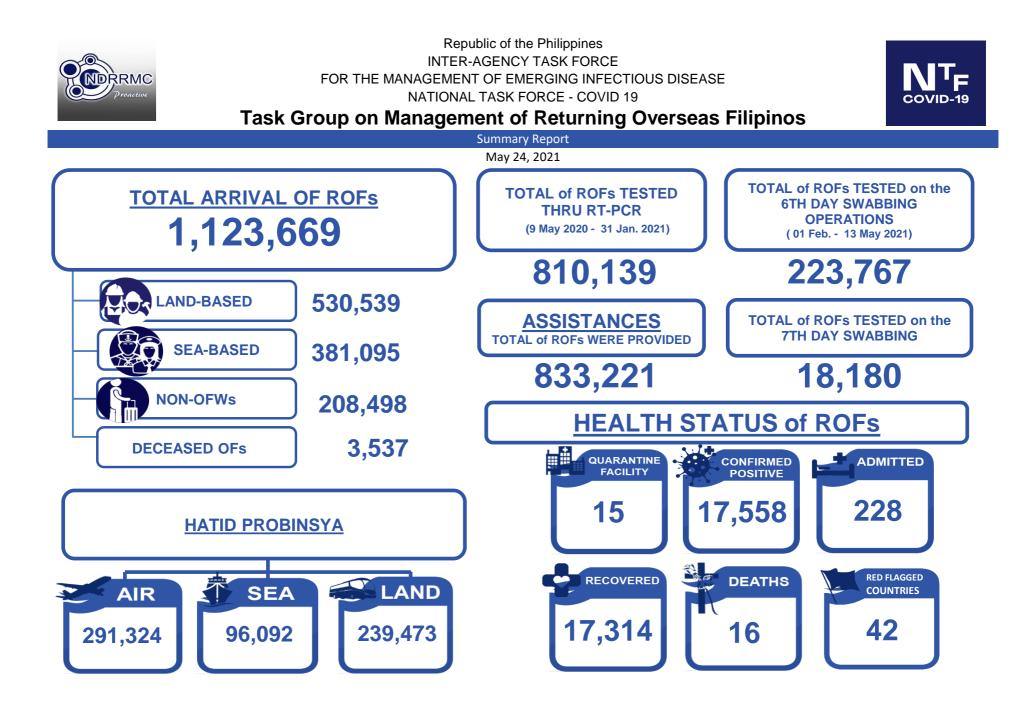
PROVINCE/ CHARTERED CITY / MUNICIPALITY	COMMUNITY QUARANTINE DECLARATION (ECQ, MECQ, GCQ, MGCQ)	EFFECTIVITY DATE		
NCR				
Caloocan	GCQ	15-31 May 2021		
Malabon	GCQ	15-31 May 2021		
Navotas	GCQ	15-31 May 2021		
Valenzuela	GCQ	15-31 May 2021		
Pasig	GCQ	15-31 May 2021		
Pateros	GCQ	15-31 May 2021		
Marikina	GCQ	15-31 May 2021		
Taguig	GCQ	15-31 May 2021		
Quezon City	GCQ	15-31 May 2021		
Manila	GCQ	15-31 May 2021		
Makati	GCQ	15-31 May 2021		
Mandaluyong	GCQ	15-31 May 2021		
San Juan	GCQ	15-31 May 2021		
Muntinlupa	GCQ	15-31 May 2021		
Paranaque	GCQ	15-31 May 2021		
Las Pinas	GCQ	15-31 May 2021		
Pasay	GCQ	15-31 May 2021		
CAR				
Abra	GCQ	15-31 May 2021		
Арауао	MECQ	24-31 May 2021		
Benguet	MECQ	24-31 May 2021		
Ifugao	MECQ	15-31 May 2021		
Kalinga	GCQ	01-31 May 2021		
Mt. Province	GCQ	01-31 May 2021		
Baguio City	GCQ	01-31 May 2021		
Region I		,		
La Union	MGCQ	01-31 May 2021		
Pangasinan	MGCQ	01-31 May 2021		
llocos Sur	MGCQ	01-31 May 2021		
llocos Norte	MGCQ	01-31 May 2021		
Dagupan City	MGCQ	01-31 May 2021		
Region II	INICOQ	01-01 May 2021		
Batanes	MGCQ	01-31 May 2021		
	MECQ			
Cagayan		24-31 May 2021		
Isabela	GCQ	01-31 May 2021		
Santiago City	MECQ	15-31 May 2021		
Quirino	MECQ	15-31 May 2021		
Nueva Vizcaya	GCQ	01-31 May 2021		

Region III		
Aurora	MGCQ	01-31 May 2021
Bataan	MGCQ	01-31 May 2021
Bulacan	GCQ	15-31 May 2021
Nueva Ecija	MGCQ	01-31 May 2021
Pampanga	MGCQ	01-31 May 2021
Tarlac	MGCQ	01-31 May 2021
Zambales	MGCQ	01-31 May 2021
Angeles City	MGCQ	01-31 May 2021
Olongapo City	MGCQ	01-31 May 2021
CALABARZON		
Cavite	GCQ	15-31 May 2021
Laguna	GCQ	15-31 May 2021
Batangas	GCQ	01-31 May 2021
Rizal	GCQ	15-31 May 2021
Quezon	GCQ	01-31 May 2021
Lucena City	MGCQ	01-31 May 2021
MIMAROPA		
Oriental Mindoro	MGCQ	01-31 May 2021
Occidental Mindoro	MGCQ	01-31 May 2021
Marinduque	MGCQ	01-31 May 2021
Rombion	MGCQ	01-31 May 2021
Palawan	MGCQ	01-31 May 2021
Puerto Princesa City	GCQ	01-31 May 2021
Region V		
Albay	MGCQ	01-31 May 2021
Camarines Norte	MGCQ	01-31 May 2021
Camarines Sur	MGCQ	01-31 May 2021
Naga City	MGCQ	01-31 May 2021
Catanduanes	MGCQ	01-31 May 2021
Masbate	MGCQ	01-31 May 2021
Sosorgon	MGCQ	01-31 May 2021
Region VI		
Aklan	MGCQ	01-31 May 2021
Antique	MGCQ	01-31 May 2021
Capiz	MGCQ	01-31 May 2021
Guimaras	MGCQ	01-31 May 2021
lloilo	MGCQ	01-31 May 2021
lloilo City	MECQ	23-31 May 2021
Negros Occidental	MGCQ	01-31 May 2021
Bacolod City	MGCQ	01-31 May 2021

Region VII		
Bohol	MGCQ	01-31 May 2021
Cebu	MGCQ	01-31 May 2021
Cebu City	MGCQ	01-31 May 2021
Lapulapu City	MGCQ	01-31 May 2021
Mandaue City	MGCQ	01-31 May 2021
Negros Oriental	MGCQ	01-31 May 2021
Siquijor	MGCQ	01-31 May 2021
Region VIII		
Leyte	MGCQ	01-31 May 2021
Tacloban City	MGCQ	06-31 May 2021
Southern Leyte	MGCQ	01-31 May 2021
Biliran	MGCQ	01-31 May 2021
Samar	MGCQ	01-31 May 2021
Eastern Samar	MGCQ	01-31 May 2021
Northern Samar	MGCQ	01-31 May 2021
Ormoc City	MGCQ	01-31 May 2021
Region IX		
Zamboanga Del Norte	MGCQ	01-31 May 2021
Zamboanga Del Sur	MGCQ	01-31 May 2021
Zamboanga Sibugay	MGCQ	01-31 May 2021
Zamboanga City	MECQ	15-31 May 2021
Region X		
Bukidnon	MGCQ	01-31 May 2021
Camiguin	MGCQ	01-31 May 2021
Lanao del Norte	MGCQ	01-31 May 2021
lligan City	GCQ	01-31 May 2021
Misamis Occidental	MGCQ	01-31 May 2021
Misamis Oriental	MGCQ	01-31 May 2021
Cagayan de Oro City	MGCQ	01-31 May 2021
Region XI		
Davao del Norte	MGCQ	01-31 May 2021
Davao del Sur	MGCQ	01-31 May 2021
Davao City	GCQ	01-31 May 2021
Davao de Oro	MGCQ	01-31 May 2021
Davao Occidental	MGCQ	01-31 May 2021
Davao Oriental	MGCQ	01-31 May 2021
Region XII		
General Santos City	MGCQ	01-31 May 2021
North Cotabato	MGCQ	01-31 May 2021
Sarangani	MGCQ	01-31 May 2021
South Cotabato	GCQ	01-31 May 2021
Sultan Kudarat	MGCQ	01-31 May 2021

CARAGA		
Agusan del Norte	MGCQ	01-31 May 2021
Butuan City	MGCQ	01-31 May 2021
Agusan del Sur	MGCQ	01-31 May 2021
Surigao del Norte	MGCQ	01-31 May 2021
Surigao del Sur	MGCQ	01-31 May 2021
Dinagat Islands	MGCQ	01-31 May 2021
BARMM		
Maguindanao	MGCQ	01-31 May 2021
Cotabato City	MGCQ	01-31 May 2021
Lanao del Sur	GCQ	01-31 May 2021
Basilan	MGCQ	01-31 May 2021
Sulu	MGCQ	01-31 May 2021
Tawi-Tawi	MGCQ	01-31 May 2021

Sources: IATF Resolution, Nos. 113-A issued on 29 April 2021; 114-A issued on 6 May 2021; 115-A issued on 13 May 202; and 116-C issued on 22 May 2021, and South Cotabato EO No. 21 issued on 30 April 2021





Republic of the Philippines **INTER-AGENCY TASK FORCE** FOR THE MANAGEMENT OF EMERGING INFECTIOUS DISEASE NATIONAL TASK FORCE COVID19



Task Group on Management of Returning Overseas Filipinos

TG-MROF Daily Operational Report as of 24 May 2021

ARRIVALS

			AIRP	ORT, TOTA	AL ARRIVAL	OF ROFs:	1,063,641					
ROFs	NAIA[1]						CLARK INTL. AIRPORT[1]		MACTAN- CEBU INTL AIRPORT[1]		GRAND TOTAL ARRIVAL OF ROFs	
NOT 3	T1 (23 A 22 May	pr 2020 - / 2021)		Apr 2020 - ay 2021)	T3 (08 Jul) 22 May 2			ne 2020 - ny 2021)		ne 2020 - ay2021)		
	Now	Cumulative	Now	Cumulative	Now	Cumulative	Now	Cumulative	Now	Cumulative	Now	Cumulative
SUBTOTAL	1,344	249,505	626	367,494	485	258,319	171	113,940	291	74,383	2,930	1,123,669
OFWs	1,163	209,708	180	274,535	327	208,382	155	104,486	272	58,032	2,097	911,634
Land-Based	998	138,495	47	202,131	97	117,306	83	51,697	80	20,910	1,305	530,539
Sea-Based	165	71,213	133	72,404	230	91,076	72	52,789	192	37,122	792	381,095
NON-OFWs	181	39,797	446	92,959	158	49,937	16	9,454	19	16,351	820	208,498
Deceased OFs[3]			13	3,537							13	3,537
			SEAP	ORT, TOTA	AL ARRIVAL	OF ROFs:	56,491					
ROFs	MAN	ILA _[2]	CE	BU[2]	SUBI	C _[2]	BAT	AAN [2]		I-TAWI / DANGA[4]	DAVAO[2]	
	Now	Cumulative	Now	Cumulative	Now	Cumulative	Now	Cumulative	Now	Cumulative	Now	Cumulative
SUBTOTAL	0	51,753	0	326	0	615	0	804	0	2,953	0	40
OFWs	0	51,753	0	326	0	615	0	804	0	2,953	0	40
Sea-Based	0	51,753	0	326	0	615	0	804	0	2,953	0	40
SUBTOTAL OFWs	Now 0 0 0 0	Cumulative 51,753 51,753 51,753	Now 0 0 0	Cumulative 326 326 326	Now 0 0 0 0	Cumulative 615 615 615	Now 0 0 0	Cumulative 804 804	Now 0 0	Cumulative 2,953 2,953	Now 0 0	

Sources: 1) OSS Report as of 22 May 2021, 2) BOQ Report No. 368 as of 23 May 2021 4) OCD BARMM as of 17 April 2021 (8th batch of REFs arrived on 17 April 2021 2020). **TESTING** (9 May 2020 - 31 January 2021)

		NAIA[1]		CLARK	MACTAN-CEBU INTL	GRAND TOTAL OF TESTED
ROFs	T1	T2	Т3	INTL AIRPORT[1]		ROFs
	Cumulative	Cumulative	Cumulative	Cumulative	Cumulative	Cumulative
SUBTOTAL	193,297	270,090	186,044	67,026	42,925	810,139
RT-PCR (Viral 1	'est)					
Conducted by PCG	170,310	210,044	161,860	67,026	42,925	702,922
Arranged by LMA	2,256	2,011	0	0	0	4,267
Arranged by Marikina LGU	20	27	44	0	0	91
Arranged by Pampanga LGU	907	1,747	592	0	0	3,246
Conducted by PAGSS / PADL	19,804	0	23,548	0	0	43,352
Conducted by PAL / Detoxicare	0	56,261	0	0	0	56,261
			05	ADODTO		

	JEAPORTS SEAPORTS								
ROFs	MANILA[2]	CEBU[2]	SUBIC[2]	BATAAN[2]	TAWI-TAWI/ ZAMBOANGA [2]	DAVAO[2]			
	Cumulative	Cumulative	Cumulative	Cumulative	Cumulative	Cumulative			
SUBTOTAL	47,509	119	438	697	1,986	8			
RT-PCR (Viral 1	Test)								
Conducted by PCG	47.509	119	438	697	1,986	8			
Sources: 1) OSS Report	tas of 21 January	2021 and 21 BOO	Report No. 258	as of 2 Eebruary 200	21				

Sources: 1) OSS Report as of 31 January 2021, and 2) BOQ Report No. 258 a: Note: Figures from previous reports may differ due to data verification process.

6TH DAY SWABBING OPERATIONS

Agency	GRAND TOTAL OF TESTED ROFs			
SUBTOTAL	233,767			
RT-PCR (Viral Test)				
PCG	154,815			
BOQ	25,082			
DETOXICARE	19,795			
PADL	22,727			
PRIMECARE	11,348			

SWABBING UPON ARRIVAL

	AIRPORT	GRAND TOTAL OF				
Agency	CEBU	TESTED ROFs				
	Now	Now	Cumulative			
SUBTOTAL	291	291	1,769			
RT-PCR (Viral Test)						
DOH-RESU 7	291	291	1,769			

Sources: 1) OSS Report as of 22 May 2021. Note: Figures from previous reports may differ due to data verification process.

rts may differ due to data verification process). 7TH DAY SWABBING OPERATIONS (May 14 - 22 2021)

	AIRPO	DRTS	GRAND TOTAL OF			
Agency	NAIA	TESTED ROFs				
	Now	Now	Now	Cumulative		
SUBTOTAL	1,485	0	1,485	18,180		
RT-PCR (Viral Test)						
PCG/GOV'T	1,127	0	1.127	13.657		
LABS	1,121	-	1,127	13,007		
BOQ CLARK	0	TBC	0	1,884		
DETOXICARE	358	0	358	1,938		
PADL	TBC	TBC	0	701		

Sources: 1) OSS Report as of 22 May 2021 (Note: Figures from previous reports may differ due to data verification process).



Republic of the Philippines **INTER-AGENCY TASK FORCE** FOR THE MANAGEMENT OF EMERGING INFECTIOUS DISEASE NATIONAL TASK FORCE COVID19



Task Group on Management of Returning Overseas Filipinos

TG-MROF Daily Report as of 24 May 2021

	ROFs in TREATMENT AND MONITORING FACILITIES						ROFs in ACCOMMODATION ESTABLISHMENTS (AEs)			
No. of QFs	Confirme	d Positive	Adı	mitted	Recovered Deaths		No. of AEs	NON-OFWs		
15	Now	Cumulative	Now	Total	Now	Cumulative	Now	Cumulative	0	0
15	26	17,558	0	228	52	17,314	0	16	U	U

Sources: 1) BOQ report No. 368 as of 23 May 2021 Note: Figures from previous reports may differ due data verification process

Balik Probinsya

ROFs Assisted	Air (NAIA T2)[1]	Land (PITX)[2]	Sea (N.HARBOR)[3]	GRAND TOTAL
thru their destination	Cumulative	Cumulative	Cumulative	Cumulative
	291,324	239,473	96,092	626,889

Source: 1) OSS Report as of 12 May 2021, 2) PITX Report (Uwian Na Program) as of 23 May 2021, and 3) DOTR (Hatid Tulong Program) Report as of 14 May 2021. verification process

*Data starting from June 2 includes LSI and APOR.	Note: Figures from previous reports may differ due data
	TOTAL ROFs ASSISTED
ASSISTANCE	833,221
KINDS	055,221
Hatid - Sundo	269,495
(Free transportation from ports to hotel and vice-	versa) 209,495
OFW Kalinga	537,136
(Free food and accomodation to stranded OFW re	tumees) 537,130
Tulong Marino	7.123
(Free food packs for locally stranded sea	afarers) 7,123
Assistance to stranded OFWs in the R	egions to to 7
(Provided with food, accommodation and transpo	rtation) 19,467
Source: OWWA Monitoring Reports as of 25 April 2021	

Remains of DECEASED OFs

	COUNTRY OF REGION			ATH
COUNTRY	NOW	CUMULATIVE		CUMULATIVE
TOTAL	13	3,537		3,537
Saudi Arabia	0	798	COVID-19	483
USA	0	287	NON-COVID-19	3,054
United Arab Emirates	0	149		
Qatar	0	67		
Kuwait	0	51		
Others	13	2,185	Red Flagged Countries	

Source: BOO Report No. 311 re Deceased OFs as of 23 May 2021. Note: Figures from mervious menots may differ due data verification process. Returning Filipinos from SABAH

Total No of Filipinos from Sabah for Transfer (per letter from Sabah dated 09 June 2020)	Total No of Filipinos from Sabah Transferred (as of 17 April 2021)	Remaining No of Filipinos in Sabah for Transfer (as of 17 April 2021)
5,300	2,953	2,347
BATCH	DATE OF TRANSFER	TOTAL NO. OF RETURNEES
First Batch	July 03, 2020	394
Second Batch	July 28, 2020	390
Third Batch	August 12,2020	400
Fourth Batch	August 27, 2020	379
Fifth Batch	September 23,2020	400
Sixth Batch	March 06, 2021	316
Seventh Batch	March 07,2021	316
Eighth Batch	April 17, 2021	358
	Total	2,953

ce: OCD BARMM as of 17 April 2021 (8th batch of REFs arrived on 17 Apr Figures from previous reports may differ due data verification process.

Red Flagged Countries				
Country	Period	Country	Period	
Australia		Pakistan		
Canada		Jamaica	Dec. 29. 2020 -	
Denmark		Luxembourg	Jan. 31, 2021	
France	_	Oman	Jan. 31, 2021	
Germany		China		
Hong Kong		Singapore		
Iceland		Brazil		
Ireland		Finland		
Israel	Dec. 26,	India	Jan. 8 - 31, 2021	
Italy	2020 - Jan.	Jordan		
Japan	31, 2021	Norway		
Lebanon		Portugal		
Netherlands		UK	Dec. 22, 2020 - Jan. 31, 2021	
South Korea		UAE	Jan. 17 - 31, 2021	
South Africa		Hungary	Jan: 17 - 31, 2021	
Spain		India	April 29 - May 31, 2021	
Sweden		Pakistan		
Switzerland		Nepal		
USA	Jan. 2-31, 2021	Sri Lanka	May 7 - 31, 2021	
Austria	Jan. 10-31, 2021	Bangladesh		
		UAE	May 15 - May 31, 2021	
		Oman	Way 10 - Way 31, 2021	

Source: Memo from the E.S, OP dated Jan 5, 8,12 , 15 ,May 4 and May 15 2021 and IATF Resolution No. 112, s. 2021 27 April 2021

Approved by:

(Sgd) MS. SHARMAIN B TUYAY Duty Staff

Prepared by:

(Sgd) MR. MARVIN T MANZANO Officer, TG MROF Coordination Center

Reviewed by:

(Sgd) DIR. BERNARDO RAFAELITO R ALEJANDRO IV, CESO IV Head, TG MROF Coordination Center

Republic of the Philippines Inter-Agency Task Force FOR THE MANAGEMENT OF EMERGENCY INFECTIOUS DISEASE NATIONAL TASK FORCE COVID-19

Task Group on Management of Returning Overseas Filipinos

NARRATIVE REPORT 24 May 2021

ACTIONS TAKEN: Management of Returning Overseas Filipinos (MROF)

The Task Group on Management of Returning Overseas Filipinos (TG-MROF) was created by the National Incident Command-National Task Force COVID 19 to solely cater to the medical and social needs of Returning Overseas Filipinos (ROFs). The TG-MROF in coordination with various government agencies, private entities, and other task groups created to response with the prevailing crisis, regional task units, and local government agencies that are task to facilitate the safe return of the ROFs back to their home provinces.

Members: DND, DOTr, DOLE, DILG, DFA, DOT, DSWD, DOH, OCD, OWWA, BOQ, CAAP, MARINA, PCG, PNP and AFP

ARRIVALS: As of 19 May 2021, a total of <u>1,123,669</u> **Returning Overseas Filipinos (ROFs)** arrived at the NAIA Terminals 1, 2, and 3, Clark International Airport, Mactan-Cebu International Airport, South Harbor, Subic, Bataan, and Zamboanga Port. Of which, <u>530,539</u> are **land-based** OFWs, <u>381,095</u> are **sea-based** OFWs and <u>208,498</u> are **Non-OFWs**.

A total of <u>3,537</u> deceased ROFs had arrived in the country from 01July 2020 – 23 May 2021. Of which, <u>483</u> died due to COVID-19.

TESTING: From May 9, 2020 to 31 January 2021, a total of <u>810,134</u> ROFs were tested thru RT-PCR.

6TH DAY OF SWABBING: From 01 February to 13 May 2021, a total of <u>233,767</u> Returning Overseas Filipinos (ROFs) were tested thru RT-PCR, on the 6th day of their quarantine period.

7TH DAY OF SWABBING: As of 22 May 2021, a total of <u>18,180</u> Returning Overseas Filipinos (ROFs) were tested thru RT-PCR on the 7th day of their quarantine period. Of which, <u>13,657</u> were tested by PCG, <u>1,884</u> were tested by BOQ Clark, <u>1,938</u> were tested by Detoxicare and <u>701</u> were tested by PADL.

SWABBING UPON ARRIVAL: As of 22 May 2021, a total of <u>1,769</u> Returning Overseas Filipinos (ROFs) were tested thru RT-PCR upon arrival at Mactan Cebu International Airport by DOH-RESU 7.

QUARANTINE: As of 23 May 2021, a total of <u>17,558</u> ROFs were confirmed positive with COVID-19. Of which, <u>228</u> are admitted at <u>15</u> quarantine facilities, <u>17,314</u> were able to recover and <u>16</u> died.

DEPARTURES: As of 22 May 2021, TG-MROF was able to assist <u>626,889</u> ROFs back to their home provinces. Of which, <u>239,473</u> were assisted by land, <u>291,324</u> by air, and <u>96,092</u> by sea.

ASSISTANCE: As of 25 April 2021, a total of <u>833,221</u> OFWs were assisted thru OWWA. Of which, <u>269,495</u> were assisted through the "Hatid-Sundo" Program, <u>537,136</u> through the "OFW Kalinga" Program, <u>7,123</u> were assisted through the "Tulong Marino" Program and <u>19,467</u> assistances to stranded OFWs in the region.

RETURNING FILIPINOS (REFs) from SABAH: As of 17 April 2021, a total of <u>2,953</u> REFs from Sabah arrived in the country and were assisted to go back in their home provinces.

TRAVEL BANNED COUNTRIES: As of 14 May 2021, Travelers from <u>7</u> countries are prohibited to enter the Philippines until 31 May, 2021. A total of <u>42</u> countries were issued a travel restriction by the Philippines since 26 December 2020.

Prepared by:

Reviewed by:

(Sgd) MS. SHARMAIN B. TUYAY Duty Staff (Sgd) MR MARVIN T. MANZANO Officer, TG MROF Coordination Center

Approved by:

(Sgd) DIR. BERNARDO RAFAELITO R. ALEJANDRO IV, CESO IV Head, TG MROF Coordination Center