REPUBLIC OF THE PHILIPPINES NATIONAL DISASTER RISK REDUCTION AND MANAGEMENT COUNCIL

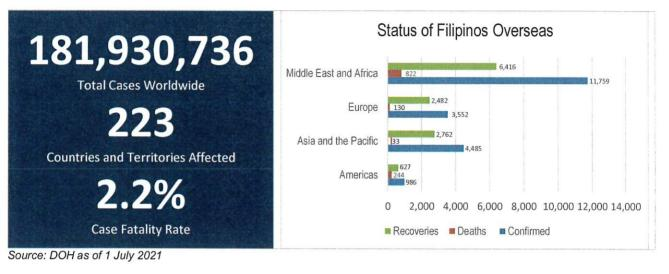


National Disaster Risk Reduction and Management Center, Camp Aguinaldo, Quezon City, Philippines

# NATIONAL TASK FORCE CORONAVIRUS DISEASE-2019 SITUATIONAL REPORT NO. 457

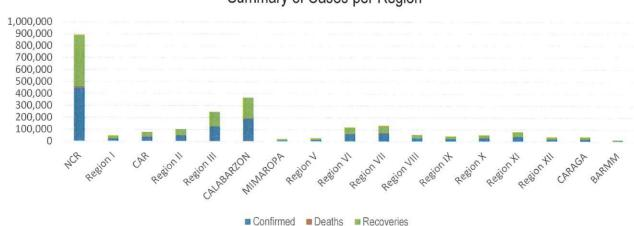
Issued on 1200H, 02 July 2021 Report Coverage: 01 July 2021

# **GLOBAL SITUATION**



## PHILIPPINE SITUATION

	TOTAL	NEW	REMARKS
TOTAL CASES	1,424,518	+ 6,192	
Active Cases	55,482		3.9% Positivity Rate
DEATHS	24,973	+ 177	1.75% Case Fatality Rate
RECOVERIES	1,344,063	+ 2,212	94.4% Case Recovery Rate



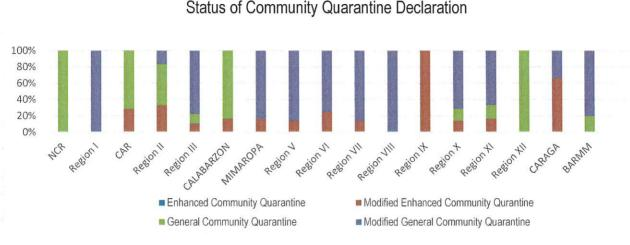
### Summary of Cases per Region

# P-D-I-T-R STRATEGY

With reference to the National Action Plan (NAP) for COVID-19, the National Task Force is intensifying efforts to PREVENT the spread of the COVID-19, TEST individuals, and communities, ISOLATE those that are identified to be confirmed cases, TREAT and provide with appropriate health care, and REINTEGRATE them back to the community.

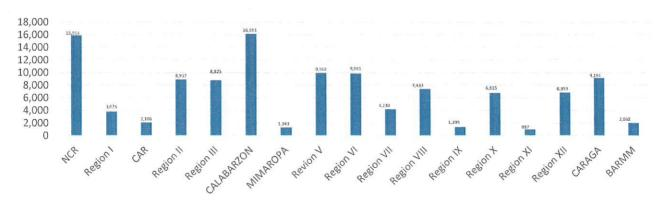
### PREVENT

PREVENT enables to change mindsets and behaviors to advocate for shared responsibility in ensuring compliance to minimum public health standards and protocols and address stigma and division in the communities, workplaces, schools. To implement the PREVENT strategy, community quarantine declarations are made in various localities, enforcing stricter regulations and disease preventive measures particular for areas with high cases. The status of community quarantine declarations is summarized as follows:



### DETECT

DETECT entails active screening of those presenting with signs and symptoms of COVID-19 in the community as well as other disease surveillance activities. For this purpose, contact tracing teams have been organized and provided with appropriate training. Summary is as follows:



Contact Tracing Team Members

Source: Department of the Interior and Local Government (DILG) as of 17 June 2021

The overall results of contact tracing are summarized as follows:



Source: DILG as of 17 June 2021

Also, part of DETECT strategy is the enhancement of the COVID-19 testing capacities of the country. For this purpose, testing laboratories are setup and provided with appropriate licensing. The summary is as follows:

Liconcod	RT_DCR	and	GonoVnort	ahoratories

Laboratories with Ongoing Licensing Applications

The overall testing results is summarized as follows:

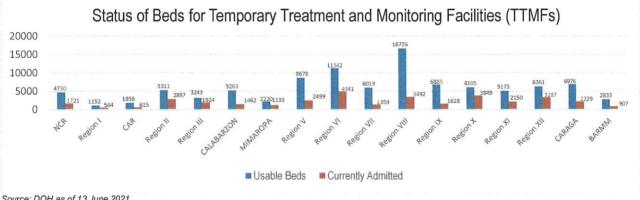
	TOTAL	NEW
TESTS CONDUCTED	15,059,199	+53,755
UNIQUE INDIVIDUALS TESTED	14,136,019	+50,397
POSITIVITY RATE	10.64%	
BACKLOGS	182	

To aid in the testing efforts, Mega Swabbing Sites have been established. The outputs of the Mega Swabbing Sites are as follows:

	TOTAL	NEW
ACT MOBILE TEAM	304,678	-
MOA ARENA	315,006	-
NINOY AQUINO STADIUM	307,784	-
PHILIPPINE SPORTS ARENA	448,498	-

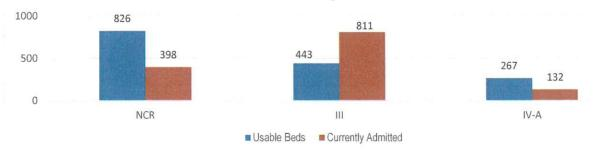
### ISOLATE

Isolate involves implementation of measures to separate those identified as exposed and confirmed cases and provide medical interventions to further prevent the spread of the disease. This strategy involves setting up of Temporary Treatment and Monitoring Facilities (TTMFs). The summary of TTMFs established is as follows:



Source: DOH as of 13 June 2021

Aside from the TTMFs, Mega LIGTAS facilities have also been established. The summary of occupancies for the Mega LIGTAS facilities is as follows:

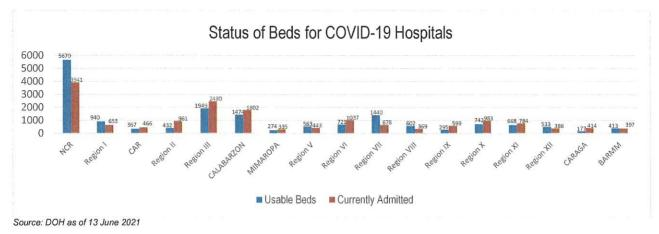


### Status of Beds for Mega LIGTAS facilities

Source: DOH as of 13 June 2021

### TREAT

For the TREAT strategy, One Hospital Command has been established to facilitate a centralized referral system. Further, wards, isolation, and intensive care units are in operation to provide treatment services for COVID-19 positives. The occupancy rate for all beds dedicated to COVID-19 (Ward, Isolation, Intensive Care) among reporting hospitals is summarized as follows.




# PROCUREMENT AND DONATIONS

In terms of resources, the following is the summary of total domestic donations, international donations received by the Philippine government as well as the total procured personal protective equipment (PPE) distributed.



# MANAGEMENT OF RETURNING OVERSEAS FILIPINOS

Returning Overseas Filipinos are provided with assistance by facilitating their arrival from different points of origin abroad until their return to their respective homes, and attend to their medical and social needs, in order to give them comfort, ensure their safety, and prevent the spread of COVID-19. The following is the summary of ROFs



<sup>م</sup> **UNDERSECRETARY RICARDO B JALAD** Executive Director, NDRRMC and Administrator, OCD

REFERENCES: Reports from	ANNEXES:
World Health Organization	Community Quarantine Declaration per Region
Office of Civil Defense	Breakdown of Returning Overseas Filipinos
Department of Health	
Department of the Interior and Local Government	NOTE:
Department of Foreign Affairs	Other reports are available upon request

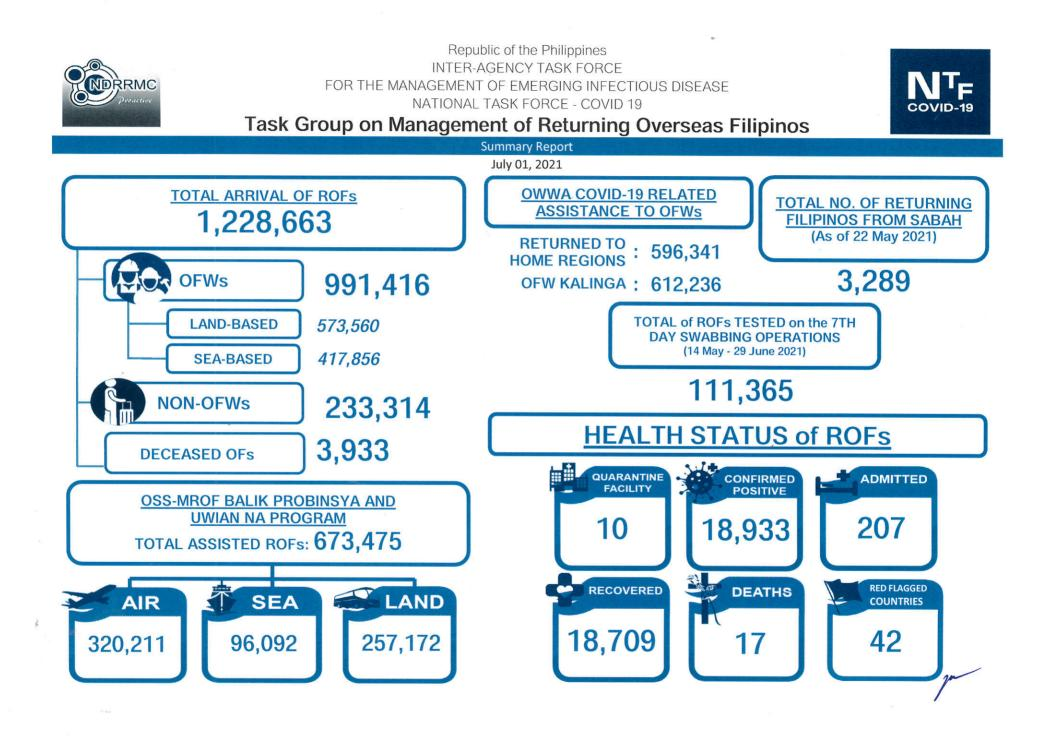
### Community Quarantine Declaration per LGU As of 01 July 2021

PROVINCE/ CHARTERED CITY / MUNICIPALITY	COMMUNITY QUARANTINE DECLARATION (ECQ, MECQ, GCQ, MGCQ)	EFFECTIVITY DATE
NCR		
Caloocan	GCQ	01-15 July 2021
Malabon	GCQ	01-15 July 2021
Navotas	GCQ	01-15 July 2021
Valenzuela	GCQ	01-15 July 2021
Pasig	GCQ	01-15 July 2021
Pateros	GCQ	01-15 July 2021
Marikina	GCQ	01-15 July 2021
Taguig	GCQ	01-15 July 2021
Quezon City	GCQ	01-15 July 2021
Manila	GCQ	01-15 July 2021
Makati	GCQ	01-15 July 2021
Mandaluyong	GCQ	01-15 July 2021
San Juan	GCQ	01-15 July 2021
Muntinlupa	GCQ	01-15 July 2021
Paranaque	GCQ	01-15 July 2021
Las Pinas	GCQ	01-15 July 2021
Pasay	GCQ	01-15 July 2021
CAR		
Abra	MGCQ	01-31 July 2021
Арауао	GCQ	01-15 July 2021
Benguet	MGCQ	01-31 July 2021
lfugao	MGCQ	01-31 July 2021
Kalinga	MGCQ	01-31 July 2021
Mt. Province	MGCQ	01-31 July 2021
Baguio City	GCQ	01-31 July 2021
Region I	900	01-31 July 2021
La Union	Meeo	04.24 http://024
	MGCQ	01-31 July 2021
Pangasinan	MGCQ	01-31 July 2021
llocos Sur	MGCQ	01-31 July 2021
Ilocos Norte	MGCQ	01-31 July 2021
Dagupan City	MGCQ	01-31 July 2021
Region II		
Batanes	MGCQ	01-31 July 2021
Cagayan	MECQ	01-15 July 2021
Isabela	GCQ	01-31 July 2021
Santiago City	GCQ	01-31 July 2021
Quirino	GCQ	01-31 July 2021
Nueva Vizcaya	GCQ	01-31 July 2021
Region III		
Aurora	MGCQ	01-31 July 2021
Bataan	MECQ	01-15 July 2021
Bulacan	GCQ	01-15 July 2021
Nueva Ecija	MGCQ	01-31 July 2021
Pampanga	MGCQ	01-31 July 2021

PROVINCE/ CHARTERED CITY	COMMUNITY QUARANTINE	
/ MUNICIPALITY	DECLARATION	EFFECTIVITY DATE
/ MUNICIPALITY	(ECQ, MECQ, GCQ, MGCQ)	
Tarlac	MGCQ	01-31 July 2021
Zambales	MGCQ	01-31 July 2021
Angeles City	MGCQ	01-31 July 2021
Olongapo City	MGCQ	01-31 July 2021
CALABARZON		
Cavite	GCQ	01-15 July 2021
Laguna	GCQ	01-15 July 2021
Batangas	GCQ	01-31 July 2021
Rizal	GCQ	01-15 July 2021
Quezon	GCQ	01-31 July 2021
Lucena City	MECQ	01-15 July 2021
MIMAROPA		
Oriental Mindoro	MGCQ	01-31 July 2021
Occidental Mindoro	MGCQ	01-31 July 2021
Marinduque	MGCQ	01-31 July 2021
Rombion	MGCQ	01-31 July 2021
Palawan	MGCQ	01-31 July 2021
Puerto Princesa City	MECQ	01-15 July 2021
Region V		
Albay	MGCQ	01-31 July 2021
Camarines Norte	MGCQ	01-31 July 2021
Camarines Sur	MGCQ	01-31 July 2021
Naga City	MECQ	01-15 July 2021
Catanduanes	MGCQ	01-31 July 2021
Masbate	MGCQ	01-31 July 2021
Sosorgon	MGCQ	01-31 July 2021
Region VI		
Aklan	GCQ	01-31 July 2021
Antique	GCQ	01-31 July 2021
Capiz	GCQ	01-31 July 2021
Guimaras	GCQ	01-31 July 2021
lloilo	MECQ	01-15 July 2021
lloilo City	MECQ	01-15 July 2021
Negros Occidental	GCQ	01-31 July 2021
Bacolod City	GCQ	01-31 July 2021
Region VII		
Bohol	MGCQ	01-31 July 2021
Cebu	MGCQ	01-31 July 2021
Cebu City	MGCQ	01-31 July 2021
Lapulapu City	MGCQ	01-31 July 2021
Mandaue City	MGCQ	01-31 July 2021
Negros Oriental	MECQ	01-15 July 2021
Siquijor	MGCQ	01-31 July 2021
Region VIII		
Leyte	MGCQ	01-31 July 2021
Southern Leyte	MGCQ	01-31 July 2021
Biliran	MGCQ	01-31 July 2021

PROVINCE/ CHARTERED CITY / MUNICIPALITY	COMMUNITY QUARANTINE DECLARATION	EFFECTIVITY DATE
	(ECQ, MECQ, GCQ, MGCQ)	
Samar	MGCQ	01-31 July 2021
Eastern Samar	MGCQ	01-31 July 2021
Northern Samar	MGCQ	01-31 July 2021
Ormoc City	MGCQ	01-31 July 2021
Region IX		
Zamboanga Del Norte	MECQ	01-15 July 2021
Zamboanga Del Sur	MECQ	01-15 July 2021
Zamboanga Sibugay	GCQ	01-31 July 2021
Zamboanga City	GCQ	01-31 July 2021
Region X		
Bukidnon	MGCQ	01-31 July 2021
Camiguin	MGCQ	01-31 July 2021
Lanao del Norte	MGCQ	01-31 July 2021
lligan City	GCQ	01-31 July 2021
Misamis Occidental	MGCQ	01-31 July 2021
Misamis Oriental	MGCQ	01-31 July 2021
Cagayan de Oro City	MECQ	01-15 July 2021
Region XI		
Davao del Norte	MECQ	01-15 July 2021
Davao del Sur	MECQ	01-15 July 2021
Davao City	MECQ	01-15 July 2021
Davao de Oro	MECQ	01-15 July 2021
Davao Occidental	MECQ	01-15 July 2021
Davao Oriental	MECQ	01-15 July 2021
Region XII		
General Santos City	GCQ	01-31 July 2021
North Cotabato	MGCQ	01-31 July 2021
Sarangani	GCQ	01-31 July 2021
South Cotabato	GCQ	01-31 July 2021
Sultan Kudarat	GCQ	01-31 July 2021
CARAGA		
Agusan del Norte	GCQ	01-31 July 2021
Butuan City	MECQ	01-15 July 2021
Agusan del Sur	GCQ	01-31 July 2021
Surigao del Norte	GCQ	01-31 July 2021
Surigao del Sur	MECQ	01-15 July 2021
Dinagat Islands	MECQ	01-15 July 2021
BARMM		
Maguindanao	MGCQ	01-31 July 2021
Cotabato City	GCQ	01-31 July 2021
Basilan	MGCQ	01-31 July 2021
Sulu	MGCQ	01-31 July 2021
Tawi-Tawi	MGCQ	01-31 July 2021
		01-51 July 2021

Sources: IATF Resolution No. 124 dated 30 June 2021, RTF Situation Reports





#### Republic of the Philippines INTER-AGENCY TASK FORCE FOR THE MANAGEMENT OF EMERGING INFECTIOUS DISEASE NATIONAL TASK FORCE COVID19



### Task Group on Management of Returning Overseas Filipinos

### TG-MROF Daily Operational Report as of 01 July 2021

37	1	1000	17262	122
AR	RIV	AL	5	

		Starting the s	144 - Sea	TC	DTAL ARRI	VAL ON AI	<b>RPORT:</b>	1,165,828	1. 1.	State and she				
ROFs				a the second		CLARK INTERNATIONAL AIRPORT[1]		MACTAN-CEBU INTL AIRPORT[1]		LAOAG INTL AIRPORT	DAVAO INTL AIRPORT	GRAND TOTAL		
		Apr 2020 - ne 2021)		Apr 2020 - ne 2021)	T3 (08 Ju 29 June	ıly 2020 - ə 2021)		lune 2020 - lune 2021)		une 2020 - une 2021)	(18 June 2021 - (27 June 2021 - 29 June 2021) 29 June 2021)		ARRIVAL OF ROFS	
	Now	Cumulative	Now	Cumulative	Now	Cumulative	Now	Cumulative	Now	Cumulative	Cumulative	Cumulative	Now	Cumulative
SUBTOTAL	1,199	283,915	552	392,987	827	282,129	187	125,502	285	81,049	147	99	3,075	1,228,663
OFWs	1,085	239,602	382	288,266	553	225,611	173	115,145	268	63,659	132	99	2,486	991,416
Land-Based	930	163,541	78	205,186	216	124,821	78	56,600	93	23,288	124	0	1,395	573,560
Sea-Based	155	76,061	304	83,080	337	100,790	95	58,545	175	40,371	8	99	1,091	417,856
NON-OFWs	114	44,313	170	104,721	274	56,518	14	10,357	17	17,390	15	0	589	233,314
Deceased OFs[3]		and the second	0	3,933		ST STORES			Pur barro	17.20			0	3,933
	PLE NO			TO	TAL ARRIV	AL ON SE	APORT:	58,902	St. W.				12	
1		the second s		and the second second		Contraction of the second second		and the second se	100 m 100	the second s				

ROFs	MANILA <sub>[2]</sub>		CEBU[2]		SUBIC[2]		B	ATAAN[2]	TAWI-TAWI / ZAMBOANGA[4]		DA	VAO[2]
	Now	Cumulative	Now	Cumulative	Now	Cumulative	Now	Cumulative	Now	Cumulative	Now	Cumulative
SUBTOTAL	0	53,474	17	433	8	782	0	876	0	3,289	0	48
OFWs	0	53,474	17	433	8	782	0	876	0	3,289	0	48
Sea-Based	0	53,474	17	433	8	782	0	876	0	3,289	0	48

#### Sources, 1) OSS Report as of 29 June 2021, 2) BOQ Report No. 406 as of 30 June 4) OCD BARMM as of 17 April 2021 (8th batch of REFs arrived on 17 April 2021 2 TESTING (9 May 2020 - 31 January 2021)

			AIRPORTS								
DOC-	Way Deals	NAIA[1]	1. States	CLARK	MACTAN-0	CEBU INTL	GRAND TOTAL OF				
ROFs	T1	T2	Т3	INTL AIRPORT[1]	AIRPORT[1]		TESTED ROFs				
	Cumulative	Cumulative	Cumulative	Cumulative	Cumu	llative	Cumulative				
SUBTOTAL	193,297	270,090	186,044	67,026	42,	925	810,139				
RT-PCR (Viral T	est)		1.500000	Sector Sector							
Conducted by PCG	170,310	210,044	161,860	67,026	42,925		42,925		702,922		
Arranged by LMA	2,256	2,011	0	0	0		0		0		4,267
Arranged by Marikina LGU	20	27	44	0	0		0		91		
Arranged by Pampanga LGU	907	1,747	592	0	C		3,246				
Conducted by PAGSS / PADL	19,804	0	23,548	0	C		43,352				
Conducted by PAL / Detoxicare	0	56,261	0	0	0		0		56,261		
	and the second second		SEA	PORTS							
ROFs	MANILA[2]	CEBU[2]	SUBIC[2]	BATAAN[2]	TAWI-TAWI/ ZAMBOANGA [2]	DAVAO[2]					
	Cumulative	Cumulative	Cumulative	Cumulative	Cumulative	Cumulative					
SUBTOTAL	47,509	119	438	697	1,986	8					
RT-PCR (Viral T	est)										
Conducted by PCG	47,509	119	438	697	1,986	8					

Sources: 1) OSS Report as of 31 January 2021, and 2) Be Note: Figures from previous reports may differ due to data

Agency	GRAND TOTAL OF TESTED ROFs			
	Cumulative			
SUBTOTAL	233,767			
RT-PCR (Viral 1	est)			
PCG	154,815			
BOQ	25,082			
DETOXICARE	19,795			
PADL	22,727			
PRIMECARE	11,348			

### Sources: I) CSS Report as of 13 May 2021 (Note Figures from previous reports may differ due to data werification 7TH DAY SWABBING OPERATIONS (May 14 - June 29, 2021)

		GRAND TOTAL OF				
Agency	NAIA	CLARK	CEBU	TESTED ROFs		
State State State	Now	Now	Now	Now	Cumulative	
SUBTOTAL	584	190	297	1.071	111.365	
RT-PCR (Viral Test)		Contraction of the second		Service model		
PCG/GOV'T LABS	TBC	0	0	TBC	73,237	
BOQ CLARK	0	190	0	190	11.113	
DETOXICARE	338	0	0	338	11.862	
PADL	246	TBC	0	246	11,551	
DOH-RESU 7	0	0	297	297	3,602	



#### Republic of the Philippines INTER-AGENCY TASK FORCE FOR THE MANAGEMENT OF EMERGING INFECTIOUS DISEASE NATIONAL TASK FORCE COVID19



### Task Group on Management of Returning Overseas Filipinos

#### TG-MROF Daily Report as of 01 July 2021

		ROFs in T	REATMENT	AND MONI	ITORING FAC	ILITIES			ROF	s in ACCOMMO	DATION ESTABLISHMENTS (AEs	
o. of QFs Co	onfirmed	Positive	Adm	itted	Recovered		Deaths No. of AE		o. of AEs	NON-OFWs		
10 No	Now Cumulat		Now	ow Total	Now	Cumulative	Now	Cumulative		0		
10	21	18,933	0	207	30	18,709	0	17		0	0	
es. 1) BOG report No. 406 a Figures from previous repo			ation process						1			
S-MROF Bali		a los de la companya	and the second second second	a Progra	m (May 25,	2020 - Jur	ne 29, 20	21)				
			Mo	de of Tra	ansportation							
<b>ROFs</b> Assisted		Air (NAIA	CONTRACTOR OF A DESCRIPTION OF A DESCRIP		(PITX)[2] Sea (N.HARBOR)[3]		RBOR)[3]	GRAND TOTAL				
thru their destination		Cumulative		Cum	Cumulative		tive	Cumulative				
			320,211		257,172		96,092					
e: 1) OSS Report as of 2 starting from June 2 inc.					) June 2021, and 3 m previous reports				ay 2021.'			
WA COVID-19	A CONTRACTOR OF THE OWNER	ACCORDED TO ACCORDED	000000000000000000000000000000000000000	and the second second second	Incomposition in contract							
	0.0000000000000000000000000000000000000		and the second second			and the second second	-)					
Ret		o Home Reg V Kalinga	gions		596, 612,							
OWWA Monitoring Repor					012,	200						
mains of DE	ECEAS											
mains of DE	EUEAS											
001101	TDV	COU	NTRY OF						C	AUSE OF		
COUNT			NO		CUN	ULATIV	E			CUMULATIVE		
TOT/ Saudi A	and the second second		0			<b>3,933</b> 798		001/10 10		3,933		
US/			0			287		COVID-19 NON-COVID-19		536		
037												
United Arah	Emirate	s						NOI		J-19	3,397	
United Arab		s	C	)		149		NOI		J-19	3,397	
Qata	ar	es	C	)		149 67		NOI		J-19	3,397	
	ar ait	2S	C	)		149		Red Flag			3,387	
Qata Kuwa Othe	ar ait ers		0 0 0 0	)		149 67 51			ged Cou		Period	
Qata Kuwa Othe BOQ Report No. 349 Deo Jaures from previous report	ar ait ers ceased OFs a ceased OFs a	as of 30 June 202 r due data verifica	C C C C C C C C C C	)		149 67 51		Red Flagg Country Australia	ged Cou	untries		
Qata Kuwa Othe	ar ait ers ceased OFs a ceased OFs a	as of 30 June 202 r due data verifica	C C C C C C C C C C	)		149 67 51		Red Flagg Country Australia Canada	ged Cou	Untries Country Pakistan Jamaica	Period	
Qata Kuwa Othe BOQ Report No. 349 Deo Joures from previous report	ar ait ers ceased OFs a strs may differ pinos	as of 30 June 202 r due data verifica from SA	C C C C C C C C C C C C C C C C C C C	) ) )	3,21	149 67 51 2,581		Red Flagg Country Australia Canada Denmark	ged Cou	<b>Country</b> Pakistan Jamaica Luxembourg	Period	
Qata Kuwa Othe BOG Report No. 349 Dec Joures from previous report turning Filip	ar ait ers ceased OFs a ts may differ pinos ETURNII	as of 30 June 202 r due data verifica from SA	C C C 21. Then process NBAH OS FROM S	) ) ) :ABAH:		149 67 51 2,581 <b>39</b>		Red Flagg Country Australia Canada Denmark France	ged Cou	Country Pakistan Jamaica Luxembourg Oman	Period Dec. 29, 2020 -	
Qata Kuwa Othe BOO Repert No. 349 Dec autor from previous record turning Filip	ar ait ers ceased OFs a dts may differ pinos ETURNII atch	as of 30 June 202 r due data verifica from SA	C C C C C C C C C C C C C C C C C C C	) ) ; ;ABAH: , 2020	3,21 39 39	149 67 51 2,581 <b>39</b>		Red Flagg Country Australia Canada Denmark France Germany	ged Cou	Country Pakistan Jamaica Luxembourg Oman China	Period Dec. 29, 2020 -	
Qata Kuwa Othe BCO Report No. 340 Doe inters from previous form turning Filip TOTAL NO. OF RE First Ba Second E Third Ba	ar ait ers ceased OFs de se mar differ pinos ETURNII atch Batch atch	as of 30 June 202 r due data verifica from SA	C C C C C C C C C C C C C C C C C C C	) ) ) (ABAH: , 2020 , 2020 3,2020	39 39 40	149 67 51 2,581 39 6 4 0		Red Flagg Country Australia Canada Denmark France	ed Cou Period	Country Pakistan Jamaica Luxembourg Oman	Period Dec. 29, 2020 -	
Qata Kuwa Othe Boo Report No. 349 Dec Boo Report No. 349 Dec turning Filip TOTAL NO. OF RE First Ba Second E Third Ba Fourth B.	ar ait ers ceased OFs c ers may differ pinos ETURNII atch Batch Batch Batch	as of 30 June 202 r due data verifica from SA	C C C C C C C C C C C C C C C C C C C	ABAH: , 2020 , 2020 3.2020 8, 2020	39 39 40 37	149 67 51 2,581 <b>39</b> 6 4 0 9		Red Flagg Country Australia Canada Denmark France Germany Hong Kong Icceland Irceland	Period Dec. 26.	Country Pakistan Jamaica Luxembourg Oman China Singapore Brazil Finland	Period Dec. 29, 2020 -	
Qata Kuwa Othe BOD Report No. 349 Dec more from memory serving turning Filip FOTAL NO. OF RE First Ba Second E Third Ba Fourth B. Fifth Ba	ar ait ers ceased OFs ceased OFs ceased pinos eturnul atch Batch Batch Batch Batch Batch	as of 30 June 202 r due data verifica from SA	C C C C C C C C C C C C C C C C C C C	ABAH: , 2020 , 2020 3.2020 8, 2020 7, 24,2020	39 39 40 37 40	149 67 51 2,581 <b>39</b> 6 4 0 9 0		Red Flagg Country Australia Canada Denmark France Germany Hong Kong Iceland Ireland Israel	ed Cou Period	Country Pakistan Jamaica Luxembourg Oman China Singapore Brazil Finland India	Period Dec. 29, 2020 -	
Qata Kuwa Othe BOD Report No. 349 Dec turning Filip TOTAL NO. OF RE First Ba Second E Third Ba Fourth B. Fifth Ba Sixth Ba	ar ait ers cossed OFs to cossed OFS to cosse	as of 30 June 202 clue data verifica from SA NG FILIPIN	C C C C C C C C C C C C C C C C C C C	ABAH: , 2020 , 2020 3,2020 3,2020 8,2020 24,2020 12,2020	39 39 40 37 40 15 Failed deports	149 67 51 2,581 89 6 4 4 0 9 9 0 1 1 1 1 1 1 1 1 1 1 1 1 1 1 1 1		Red Flagg Country Australia Canada Denmark France Germany Hong Kong Icceland Irceland	Period Dec. 26, 2020 -	Country Pakistan Jamaica Luxembourg Oman China Singapore Brazil Finland	Period Dec. 29, 2020 - Jan. 31, 2021	
Qata Kuwa Othe BOD Report No. 349 Doc for turning Filip TOTAL NO. OF RE First Ba Second E Third Ba Fourth B Fifth Ba Sixth Ba Seventh E	ar ait ers cossed OFs to cossed OFS to cosse	as of 30 June 202 clue data verifica from SA NG FILIPIN	C C C C C C C C C C C C C C C C C C C	ABAH: , 2020 , 2020 , 2020 3, 2020 3, 2020 7, 24, 2020 12, 2020 12, 2020 3, 2020 3, 2020 12, 2020 12, 2020	39 39 40 37 40 15 Failed deports force ma	149 67 51 2,581 89 6 6 4 0 9 0 0 1 1 ation due to ajeure		Red Flagg Country Australia Canada Denmark France Germany Hong Kong Iceland Iroland Israel Israel Italy Japan	<b>Period</b> Dec. 26, 2020 - Jan. 31,	Antries Country Pakistan Jamaica Luxembourg Oman China Singapore Brazil Finland India Jordan Norway	Period Dec. 29, 2020 - Jan. 31, 2021	
Qata Kuwa Othe BCD Report No. 349 Dec turning Filip TOTAL NO. OF RE First Ba Second E Third Ba Fourth B: Fifth Ba Seventh E Eighth Ba	ar ait FrS coased OFs of some differences pinos ETURNII atch Batch atch atch atch batch batch batch batch batch batch batch	as of 30 June 202 clue data verifica from SA NG FILIPIN	C C C C C C C C C C C C C C C C C C C	ABAH: , 2020 , 2020 , 2020 3, 2020 8, 2020 12, 2020 12, 2020 3-20, 2020 , 2021	39 39 40 37 40 15 Failed deporte force ma 310	149 67 51 2,581 89 6 4 0 9 0 0 1 1 tion due to ajeure 5		Red Flagg Country Australia Canada Denmark France Germany Hong Kong Iceland Ireland Israel Italy	<b>Period</b> Dec. 26, 2020 - Jan. 31,	Country Pakistan Jamaica Luxembourg Oman China Singapore Brazil Finland India Jordan Norway Portugal	Period Dec. 29, 2020 - Jan. 31, 2021 Jan. 8 - 31, 2021	
Qata Kuwa Othe BCD Report No. 349 Dec turning Filip FOTAL NO. OF RE FIRST BA Second E Third Ba Fourth B: Fifth Ba Sixth Ba Seventh E Eighth Ba Ninth Ba	ar ait FrS consed OFs of some differences pinos ETURNII atch Batch atch atch atch ba	as of 30 June 202 clue data verifica from SA NG FILIPIN	C C C C C C C C C C C C C C C C C C C	ABAH: 2020 2020 2020 2020 3.2020 8.2020 12.2020 12.2020 3-20,2020 3-20,2020 3-20,2020 2.021 .2021	39 39 40 37 40 15 Failed deports force ma 311 35	149 67 51 2,581 89 6 4 4 0 9 0 1 1 1 3 1 1 1 1 1 0 9 0 0 1 1 3 5 3 8		Red Flagg Country Australia Canada Denmark France Germany Hong Kong Iceland Ireland Israel Italy Japan Lebanon	<b>Period</b> Dec. 26, 2020 - Jan. 31,	Country Pakistan Jamaica Luxembourg Oman China Singapore Brazil Finland India Jordan Norway Portugal UAE	Period Dec. 29, 2020 - Jan. 31, 2021	
Qata Kuwa Othe BCD Report No. 349 Dec turning Filip TOTAL NO. OF RE First Ba Second E Third Ba Fourth B: Fifth Ba Seventh E Eighth Ba Ninth Be Tenth Ba	ar ait rrs ccused OFs. ccused	as of 30 June 2020 of the data voltage from SA NG FILIPIN	C C C C C C C C C C C C C C C C C C C	ABAH: ,2020 ,2020 ,2020 3,2020 8,2020 12,2020 12,2020 12,2020 3-20,2020 ,2021 ,2021 ,2021 ,2021 ,2021	39 39 40 37 40 15 Failed deporta force ma 31 35 49	149 67 51 2,581 39 6 4 0 9 9 0 1 1 1 1 1 0 4 0 5 5 5 6 6		Red Flagg Country Australia Canada Denmark France Germany Hong Kong Iceland Irroland Israel Italy Japan Lebanon South Korea South Africa Spain	<b>Period</b> Dec. 26, 2020 - Jan. 31,	Antries Country Pakistan Jamaica Luxembourg Oman China Singapore Brazil Finland India Jordan Norway Portugal UAE Hungary India	Period Dec. 29, 2020 - Jan. 31, 2021 Jan. 8 - 31, 2021	
Qata Kuwa Othe BCD Report No. 349 Dec turning Filip FOTAL NO. OF RE FIRST BA Second E Third Ba Fourth B: Fifth Ba Sixth Ba Seventh E Eighth Ba Ninth Ba	ar ait ers ccused OFs. ccused	as of 20 June 2020 the data well- from SA NG FILIPIN	C C C C C C C C C C C C C C C C C C C	ABAH: 2020 2020 3.2020 8.2020 8.2020 7.24.2020 12.2020 3.20,2020 3.20,2020 3.20,2020 3.2021 2.2021 2.0021 2.0021 2.0021 2.0021 2.0021 2.0021 2.0021 2.0021 2.0021 2.0021 2.0021 2.0021 2.0021 2.0021 2.0021 2.0021 2.0020 3.2021 3.2021 3	39 39 40 37 40 15 Failed deporta force ma 311 35 49 49	149 67 51 2,581 39 6 6 4 0 9 9 0 1 1 ation due to ajeure 5 6 6 6 6 6 6 6 6 7 7 7 8 9 9 9 9 9 9 9 9 9 9 9 9 7 7 7 8 1 7 8 9 8 9 8 9 8 9 8 9 8 9 8 9 8 9 8 9 8		Red Flagg Country Australia Canada Denmark France Germany Hong Kong Iceland Ireland Ireland Israel Italy Japan Lebanon South Korea South Africa South Africa South	<b>Period</b> Dec. 26, 2020 - Jan. 31,	Intries Country Pakistan Jamaica Luxembourg Oman China Singapore Brazil Finland India Jordan Norway Portugal UAE Hungary India Pakistan	Period Dec. 29, 2020 - Jan. 31, 2021 Jan. 8 - 31, 2021 Jan. 17 - 31, 2021	
Qata Kuwa Othe BCD Report No. 349 Dec internet internet internet internet TOTAL NO. OF RE First Ba Second E Third Ba Fourth B Fifth Ba Sixth Ba Seventh E Eighth Ba Ninth Ba Tenth Ba As of 21 June	ar ait ers ccused OFs. ccused	as of 20 June 2020 the data well- from SA NG FILIPIN	C C C C C C C C C C C C C C C C C C C	ABAH: 2020 2020 3.2020 8.2020 8.2020 7.24.2020 12.2020 3.20,2020 3.20,2020 3.20,2020 3.2021 2.2021 2.021 2.021 are still in Sa	39 39 40 37 40 15 Failed deporta force ma 31 35 49	149 67 51 2,581 39 6 6 4 0 9 9 0 1 1 ation due to ajeure 5 6 6 6 6 6 6 6 6 7 7 7 8 9 9 9 9 9 9 9 9 9 9 9 9 7 7 7 8 1 7 8 9 8 9 8 9 8 9 8 9 8 9 8 9 8 9 8 9 8		Red Flagg Country Australia Canada Denmark France Germany Hong Kong Iceland Irroland Israel Italy Japan Lebanon South Korea South Africa Spain	Dec. 26, 2020 - Jan. 31, 2021	Intries Country Pakistan Jamaica Luxembourg Oman China Singapore Brazil Finland India Jordan Norway Portugal UAE Hungary India Pakistan Nepal	Period Dec. 29, 2020 - Jan. 31, 2021 Jan. 8 - 31, 2021 Jan. 17 - 31, 2021	
Qata Kuwa Othe BCD Report No. 349 Dec internet internet internet internet TOTAL NO. OF RE First Ba Second E Third Ba Fourth B Fifth Ba Sixth Ba Seventh E Eighth Ba Ninth Ba Tenth Ba As of 21 June	ar ait ers ccused OFs. ccused	as of 20 June 2020 the data well- from SA NG FILIPIN	C C C C C C C C C C C C C C C C C C C	ABAH: 2020 2020 3.2020 8.2020 8.2020 7.24.2020 12.2020 3.20,2020 3.20,2020 3.20,2020 3.2021 2.2021 2.021 2.021 are still in Sa	39 39 40 37 40 15 Failed deporta force ma 311 35 49 49	149 67 51 2,581 39 6 6 4 0 9 9 0 1 1 ation due to ajeure 5 6 6 6 6 6 6 6 6 7 7 7 8 9 9 9 9 9 9 9 9 9 9 9 9 7 7 7 8 1 7 8 9 8 9 8 9 8 9 8 9 8 9 8 9 8 9 8 9 8		Red Flagg Country Australia Canada Denmark France Germany Hong Kong Iceland Ireland Israel Italy Japan Lebanon South Korea South Africa South Africa Sweden Sweden	2021 Jan. 2-31, 2021 Jan. 2-31, 2021	Intries Country Pakistan Jamaica Luxembourg Oman China Singapore Brazil Finland India Jordan Norway Portugal UAE Hungary India Pakistan Nepal Sri Lanka	Period Dec. 29, 2020 - Jan. 31, 2021 Jan. 8 - 31, 2021 Jan. 17 - 31, 2021 April 29 - July 15, 2021	
Qata Kuwa Othe BCD Report No. 349 Dec internet internet internet internet TOTAL NO. OF RE First Ba Second E Third Ba Fourth B Fifth Ba Sixth Ba Seventh E Eighth Ba Ninth Ba Tenth Ba As of 21 June	ar ait ers ccused OFs. ccused	as of 20 June 2020 the data well- from SA NG FILIPIN	C C C C C C C C C C C C C C C C C C C	ABAH: 2020 2020 3.2020 8.2020 8.2020 7.24.2020 12.2020 3.20,2020 3.20,2020 3.20,2020 3.2021 2.2021 2.021 2.021 are still in Sa	39 39 40 37 40 15 Failed deporta force ma 311 35 49 49	149 67 51 2,581 39 6 6 4 0 9 9 0 1 1 ation due to ajeure 5 6 6 6 6 6 6 6 6 7 7 7 8 9 9 9 9 9 9 9 9 9 9 9 9 7 7 7 8 1 7 8 9 8 9 8 9 8 9 8 9 8 9 8 9 8 9 8 9 8		Red Flagg Country Australia Canada Denmark France Germany Hong Kong Iceland Ireland Ireland Israel Italy Japan South Korea South Korea South Africa Soain Sweden Sweden USA	<b>Period</b> Dec. 26. 2020 - Jan. 31, 2021	Intries Country Pakistan Jamaica Luxembourg Oman China Singapore Brazil Finland India Jordan Norway Portugal UAE Hungary India Pakistan Nepal	Period Dec. 29, 2020 - Jan. 31, 2021 Jan. 8 - 31, 2021 Jan. 17 - 31, 2021 April 29 - July 15, 2021	
Qata Kuwa Othe BCD Report No. 349 Dec internet internet internet internet TOTAL NO. OF RE First Ba Second E Third Ba Fourth B Fifth Ba Sixth Ba Seventh E Eighth Ba Ninth Ba Tenth Ba As of 21 June	ar ait ers ccused OFs. ccused	as of 20 June 2020 the data well- from SA NG FILIPIN	C C C C C C C C C C C C C C C C C C C	ABAH: 2020 2020 3.2020 8.2020 8.2020 7.24.2020 12.2020 3.20,2020 3.20,2020 3.20,2020 3.2021 2.2021 2.021 2.021 are still in Sa	39 39 40 37 40 15 Failed deporta force ma 311 35 49 49	149 67 51 2,581 39 6 6 4 0 9 9 0 1 1 ation due to ajeure 5 6 6 6 6 6 6 6 6 7 7 7 8 9 9 9 9 9 9 9 9 9 9 9 9 7 7 7 8 1 7 8 9 8 9 8 9 8 9 8 9 8 9 8 9 8 9 8 9 8		Red Flagg Country Australia Canada Denmark France Germany Hong Kong Iceland Ireland Ireland Israel Italy Japan South Korea South Korea South Africa Soain Sweden Sweden USA	2021 Jan. 2-31, 2021 Jan. 2-31, 2021	Intries Country Pakistan Jamaica Luxembourg Oman China Singapore Brazil Finland India Jordan Norway Portugal UAE Hungary India Pakistan Nepal Sri Lanka	Period Dec. 29, 2020 - Jan. 31, 2021 Jan. 8 - 31, 2021 Jan. 17 - 31, 2021 April 29 - July 15, 2021	



#### Republic of the Philippines Inter-Agency Task Force FOR THE MANAGEMENT OF EMERGENCY INFECTIOUS DISEASE NATIONAL TASK FORCE COVID-19

#### Task Group on Management of Returning Overseas Filipinos

#### NARRATIVE REPORT 01 July 2021

ACTIONS TAKEN: Management of Returning Overseas Filipinos (MROF)

The Task Group on Management of Returning Overseas Filipinos (TG-MROF) was created by the National Incident Command-National Task Force COVID 19 to solely cater to the medical and social needs of Returning Overseas Filipinos (ROFs). The TG-MROF in coordination with various government agencies, private entities, and other task groups created to response with the prevailing crisis, regional task units, and local government agencies that are task to facilitate the safe return of the ROFs back to their home provinces.

**Members:** DND, DOTr, DOLE, DILG, DFA, DOT, DSWD, DOH, OCD, OWWA, BOQ, CAAP, MARINA, PCG, PNP and AFP

**ARRIVALS:** As of 29 June 2021, a total of <u>1,228,663</u> Returning Overseas Filipinos (ROFs)arrived at the NAIA Terminals 1, 2, and 3, Clark International Airport, Mactan-Cebu International Airport, Laoag International Airport, South Harbor, Subic, Bataan, and Zamboanga Port. Of which, a total of <u>991,416</u> are OFWs (<u>573,560</u> are land-based and <u>417,856</u> are sea-based) and <u>233,314</u> are non-OFWs.

A total of <u>3,933</u> deceased ROFs had arrived in the country from 01 July 2020 – 30 June 2021. Of which, <u>536</u> died due to COVID-19.

TESTING: From May 9, 2020 to 31 January 2021, a total of <u>810,134</u> ROFs were tested thru RT-PCR.

**6<sup>TH</sup> DAY OF SWABBING OPERATIONS:** From 01 February to 13 May 2021, a total of <u>233,767</u> Returning Overseas Filipinos (ROFs) were tested thru RT-PCR, on the 6<sup>th</sup> day of their quarantine period.

**7<sup>TH</sup> DAY OF SWABBING OPERATIONS:** As of 29 June 2021, a total of <u>111,365</u> Returning **Overseas Filipinos (ROFs)** were tested thru RT-PCR on the 7<sup>th</sup> day of their quarantine period. Of which, <u>73,237</u> were tested by PCG, <u>11,113</u> were tested by BOQ Clark, <u>11,862</u> were tested by Detoxicare, <u>11,551</u> were tested by PADL, and <u>3,602</u> were tested by DOH-RESU 7.

**QUARANTINE**: As of 30 June 2021, a total of <u>18,933</u> ROFs were confirmed positive with COVID-19. Of which, <u>207</u> are admitted at <u>10</u> quarantine facilities, <u>18,709</u> were able to recover and <u>17</u> died.

OSS-MROF BALIK PROBINSYA AND UWIAN NA PROGRAM: As of 29 June 2021, a total of 673,475 ROFs were assisted back to their home provinces. Of which, 257,172 were assisted by land, 320,211 by air, and 96,092 by sea.

**OWWA COVID-19 RELATED ASSISTANCE TO OFWs**: From March 2020 to June 27, 2021, a total of <u>596,341</u> OFWs were assisted by OWWA on their "Returned to Home Regions" program and <u>612,236</u> OFWs are also assisted through "OFW Kalinga" program.

**RETURNING FILIPINOS (REFs) from SABAH:** As of 22 May 2021, a total of <u>3,289</u> REFs from Sabah had arrived in the country. While as of 21 June 2021, a total of <u>4,683</u> remaining Filipinos are still in Sabah for transfer.

**TRAVEL BANNED COUNTRIES:** As of 01 June 2021, Travelers from <u>7</u> countries are prohibited to enter the Philippines until 15 July, 2021. A total of <u>42</u> countries were issued a travel restriction by the Philippines since 26 December 2020.

Prepared by: pl. MS. ARIANNE JEWEL G. PEROLA Duty Staff

Reviewed by: MR MARVIN T. MANZANO Officer, TG MROF Coordination Center

Approved by:

DIR. BERNARDO RAFAELITO R. ALEJANDRO IV, CESO IV Head, TG MROF Coordination Center