

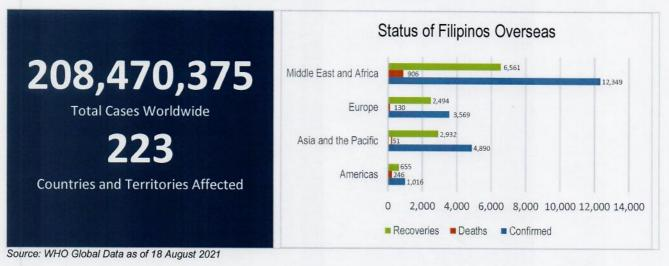
NATIONAL DISASTER RISK REDUCTION AND MANAGEMENT COUNCIL

National Disaster Risk Reduction and Management Center, Camp Aguinaldo, Quezon City, Philippines

NATIONAL TASK FORCE CORONAVIRUS DISEASE-2019 SITUATIONAL REPORT NO. 505

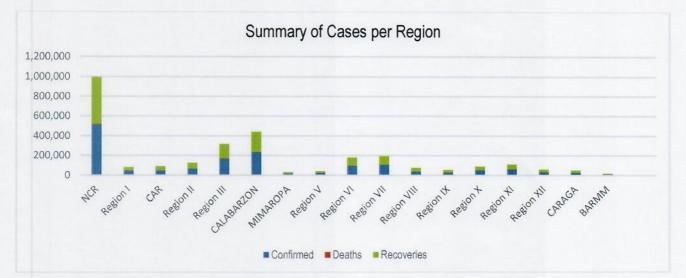
Issued on 1200H, 19 August 2021 Report Coverage: 18 August 2021

GLOBAL SITUATION



PHILIPPINE SITUATION

	TOTAL	NEW	REMARKS
TOTAL CASES	1,791,003	+ 14,895	
ACTIVE CASES	111,720		6.2% Positivity Rate
DEATHS	30,881	+ 258	1.72% Case Fatality Rate
RECOVERIES	1,648,402	+ 8,248	92.0% Case Recovery Rate

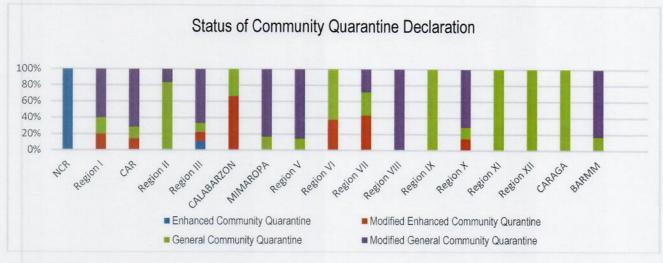


P-D-I-T-R STRATEGY

With reference to the National Action Plan (NAP) for COVID-19, the National Task Force is intensifying efforts to PREVENT the spread of the COVID-19, TEST individuals, and communities, ISOLATE those that are identified to be confirmed cases, TREAT and provide with appropriate health care, and REINTEGRATE them back to the community.

PREVENT

PREVENT enables to change mindsets and behaviors to advocate for shared responsibility in ensuring compliance to minimum public health standards and protocols and address stigma and division in the communities, workplaces, schools. To implement the PREVENT strategy, community quarantine declarations are made in various localities, enforcing stricter regulations and disease preventive measures particular for areas with high cases. The status of community quarantine declarations is summarized as follows:



DETECT

DETECT entails active screening of those presenting with signs and symptoms of COVID-19 in the community as well as other disease surveillance activities. For this purpose, contact tracing teams have been organized and provided with appropriate training. Summary is as follows:



The overall results of contact tracing are summarized as follows:



Also, part of DETECT strategy is the enhancement of the COVID-19 testing capacities of the country. For this purpose, testing laboratories are setup and provided with appropriate licensing. The summary is as follows:

278	39
Licensed RT-PCR and GeneXpert Laboratories	Laboratories with Ongoing Licensing Applications
overall testing results is summarized as follows:	

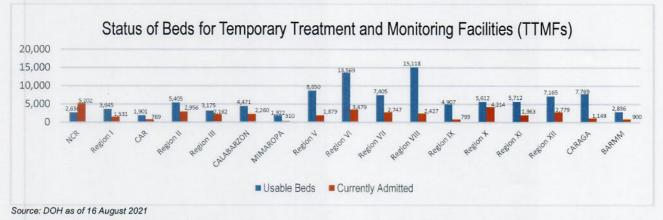
	TOTAL	NEW
TESTS CONDUCTED	17,883,623	+ 65,466
UNIQUE INDIVIDUALS TESTED	16,808,165	+ 62,197
POSITIVITY RATE	11.4	4%
BACKLOGS	2	

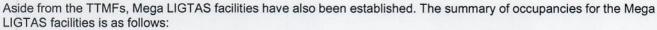
To aid in the testing efforts, Mega Swabbing Sites have been established. The outputs of the Mega Swabbing Sites are as follows:

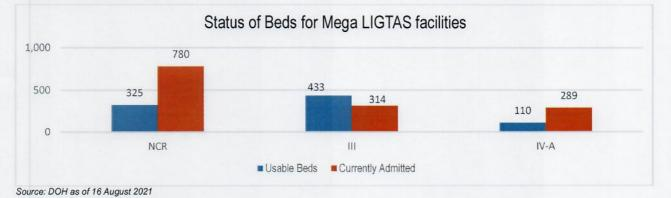
	TOTAL	NEW
ACT MOBILE TEAM	344,709	+ 908
MOA ARENA	348,798	+ 1,029
NINOY AQUINO STADIUM	354,784	+ 1,372
PHILIPPINE SPORTS ARENA	496,162	+ 1,587

ISOLATE

Isolate involves implementation of measures to separate those identified as exposed and confirmed cases and provide medical interventions to further prevent the spread of the disease. This strategy involves setting up of Temporary Treatment and Monitoring Facilities (TTMFs). The summary of TTMFs established is as follows:

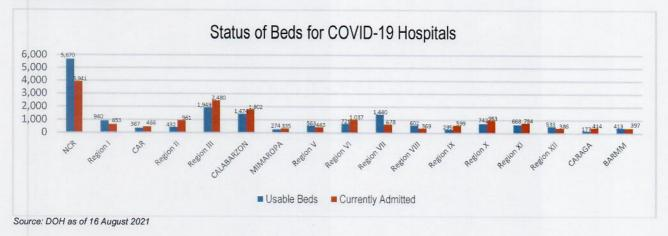






TREAT

For the TREAT strategy, One Hospital Command has been established to facilitate a centralized referral system. Further, wards, isolation, and intensive care units are in operation to provide treatment services for COVID-19 positives. The occupancy rate for all beds dedicated to COVID-19 (Ward, Isolation, Intensive Care) among reporting hospitals is summarized as follows.



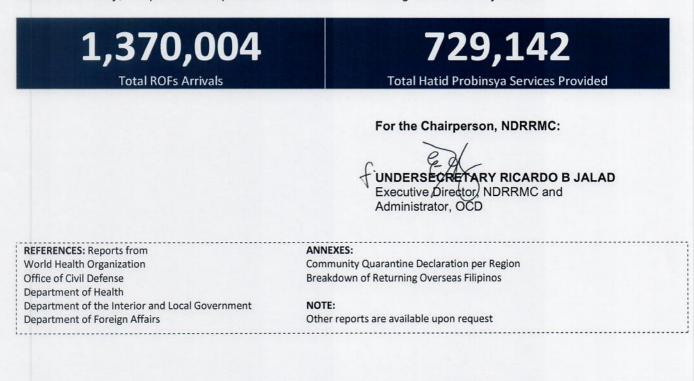
DONATIONS MONITORING

In terms of resources, the following is the summary of total domestic and international donations received by the Philippine government, particularly various medical supplies, monitored by OCD in compliance with the Administrative Order No. 27, s. 2020, signed by the President of the Philippines on 31 March 2020.



MANAGEMENT OF RETURNING OVERSEAS FILIPINOS

Returning Overseas Filipinos are provided with assistance by facilitating their arrival from different points of origin abroad until their return to their respective homes, and attend to their medical and social needs, in order to give them comfort, ensure their safety, and prevent the spread of COVID-19. The following is the summary of ROFs



Community Quarantine Declaration per LGU As of 18 August 2021

PROVINCE/ CHARTERED CITY / MUNICIPALITY	COMMUNITY QUARANTINE DECLARATION (ECQ, MECQ, GCQ, MGCQ)	EFFECTIVITY DATE
NCR		
Caloocan	ECQ	06-20 August 2021
Malabon	ECQ	06-20 August 2021
Navotas	ECQ	06-20 August 2021
Valenzuela	ECQ	06-20 August 2021
Pasig	ECQ	06-20 August 2021
Pateros	ECQ	06-20 August 2021
Marikina	ECQ	06-20 August 2021
Taguig	ECQ	06-20 August 2021
Quezon City	ECQ	06-20 August 2021
Manila	ECQ	06-20 August 2021
Makati	ECQ	06-20 August 2021
Mandaluyong	ECQ	06-20 August 2021
San Juan	ECQ	06-20 August 2021
Muntinlupa	ECQ	06-20 August 2021
Paranaque	ECQ	06-20 August 2021
Las Pinas	ECQ	06-20 August 2021
Pasay	ECQ	06-20 August 2021
CAR		
Abra	MGCQ	16-31 August 2021
Арауао	MECQ	16-31 August 2021
Benguet	MGCQ	16-31 August 2021
lfugao	MGCQ	16-31 August 2021
Kalinga	MGCQ	16-31 August 2021
Mt. Province	MGCQ	16-31 August 2021
Baguio City	GCQ	U
Region I	GCQ	16-31 August 2021
La Union	Meeo	10.21 August 2021
	MGCQ	16-31 August 2021
Pangasinan	MGCQ	16-31 August 2021
llocos Sur	GCQ	16-31 August 2021
Ilocos Norte	MECQ	16-31 August 2021
Dagupan City	MGCQ	16-31 August 2021
Region II		
Batanes	MGCQ	16-31 August 2021
Cagayan	GCQ	16-31 August 2021
Isabela	GCQ	16-31 August 2021
Santiago City	GCQ	16-31 August 2021
Quirino	GCQ	16-31 August 2021
Nueva Vizcaya	GCQ	16-31 August 2021
Region III		
Aurora	MGCQ	16-31 August 2021
Bataan	ECQ	08-22 August 2021
Bulacan	MECQ	16-31 August 2021
Nueva Ecija	MGCQ	16-31 August 2021
Pampanga	MGCQ	16-31 August 2021
Tarlac	GCQ	
Zambales		13-31 August 2021
	MGCQ	16-31 August 2021

PROVINCE/ CHARTERED CITY	COMMUNITY QUARANTINE DECLARATION	EFFECTIVITY DATE	
/ MUNICIPALITY	(ECQ, MECQ, GCQ, MGCQ)		
Angeles City	MGCQ	16-31 August 2021	
Olongapo City	MGCQ	16-31 August 2021	
CALABARZON		<u> </u>	
Cavite	MECQ	16-31 August 2021	
Laguna	MECQ	16-31 August 2021	
Batangas	GCQ	16-31 August 2021	
Rizal	MECQ	16-31 August 2021	
Quezon	GCQ	16-31 August 2021	
Lucena City	MECQ	16-31 August 2021	
MIMAROPA			
Oriental Mindoro	MGCQ	16-31 August 2021	
Occidental Mindoro	MGCQ	16-31 August 2021	
Marinduque	MGCQ	16-31 August 2021	
Romblon	MGCQ	16-31 August 2021	
Palawan	MGCQ	16-31 August 2021	
Puerto Princesa City	GCQ	16-31 August 2021	
Region V		Jan	
Albay	MGCQ	16-31 August 2021	
Camarines Norte	MGCQ	16-31 August 2021	
Camarines Sur	MGCQ	16-31 August 2021	
Naga City	GCQ	16-31 August 2021	
Catanduanes	MGCQ	16-31 August 2021	
Masbate	MGCQ	16-31 August 2021	
Sosorgon	MGCQ	16-31 August 2021	
Region VI		<u> </u>	
Aklan	MECQ	16-31 August 2021	
Antique	GCQ	16-31 August 2021	
Capiz	GCQ	16-31 August 2021	
Guimaras	GCQ	16-31 August 2021	
lloilo	MECQ	16-31 August 2021	
Iloilo City	MECQ	16-31 August 2021	
Negros Occidental	GCQ	16-31 August 2021	
Bacolod City	GCQ	16-31 August 2021	
Region VII			
Bohol	MGCQ	16-31 August 2021	
Cebu	GCQ	16-31 August 2021	
Cebu City	MECQ	16-31 August 2021	
Lapulapu City	MECQ	16-31 August 2021	
Mandaue City	MECQ	16-31 August 2021	
Negros Oriental	GCQ	16-31 August 2021	
Siquijor	MGCQ	16-31 August 2021	
Region VIII			
Leyte	MGCQ	16-31 August 2021	
Southern Leyte	MGCQ	16-31 August 2021	
Biliran	MGCQ	16-31 August 2021	
Samar (Western Samar)	MGCQ	16-31 August 2021	
Eastern Samar	MGCQ	16-31 August 2021	
Northern Samar	MGCQ	16-31 August 2021	
Ormoc City	MGCQ	16-31 August 2021	

PROVINCE/ CHARTERED CITY / MUNICIPALITY	COMMUNITY QUARANTINE DECLARATION (ECQ, MECQ, GCQ, MGCQ)	EFFECTIVITY DATE	
Region IX			
Zamboanga Del Norte	GCQ	16-31 August 2021	
Zamboanga Del Sur	GCQ	16-31 August 2021	
Zamboanga Sibugay	GCQ	16-31 August 2021	
Zamboanga City	GCQ	16-31 August 2021	
Region X			
Bukidnon	MGCQ	16-31 August 2021	
Camiguin	MGCQ	16-31 August 2021	
Lanao del Norte	MGCQ	16-31 August 2021	
lligan City	MGCQ	16-31 August 2021	
Misamis Occidental	MGCQ	16-31 August 2021	
Misamis Oriental	GCQ	16-31 August 2021	
Cagayan de Oro City	MECQ	16-31 August 2021	
Region XI			
Davao del Norte	GCQ	16-31 August 2021	
Davao del Sur	GCQ	16-31 August 2021	
Davao City	GCQ	16-31 August 2021	
Davao de Oro	GCQ	16-31 August 2021	
Davao Occidental	GCQ	16-31 August 2021	
Davao Oriental	GCQ	16-31 August 2021	
Region XII			
General Santos City	GCQ	16-31 August 2021	
North Cotabato	GCQ	16-31 August 2021	
Sarangani	GCQ	16-31 August 2021	
South Cotabato	GCQ	16-31 August 2021	
Sultan Kudarat	GCQ	16-31 August 2021	
CARAGA			
Agusan del Norte	GCQ	16-31 August 2021	
Butuan City	GCQ	16-31 August 2021	
Agusan del Sur	GCQ	16-31 August 2021	
Surigao del Norte	GCQ	16-31 August 2021	
Surigao del Sur	GCQ	16-31 August 2021	
Dinagat Islands	GCQ	16-31 August 2021	
BARMM			
Maguindanao	MGCQ	16-31 August 2021	
Cotabato City	GCQ	16-31 August 2021	
Basilan	MGCQ	16-31 August 2021	
Lanao del Sur	MGCQ	01-30 August 2021	
Sulu	MGCQ	16-31 August 2021	
Tawi-Tawi	MGCQ	16-31 August 2021	

Sources: IATF Resolution Nos. 133 - A and 133 - C dated 12 August 2021, and RTF BARMM dated 16 August 2021

TASK GROUP RESOURCE MANAGEMENT AND LOGISTICS

SITUATION UPDATE

As of 18 August 2021

I. DOH-OCD DISTRIBUTION OF SUPPLIES

PARTICULARS	DISPATCHED (PROCURED)	DISPATCHED (DONATED)	DISPATCHED (TOTAL)
Protective Gown	5,509,879	181,635	5,691,514
Protective Suit (Clothing)	5,969,794	213,305	6,183,099
Masks (Surgical)	23,027,079	8,382,576	31,409,655
Head Cover	5,952,274	35,250	5,987,524
Shoe Cover	6,321,149	82,620	6,403,769
Gloves (Surgical)	14,307,812	1,175,900	15,483,712
Goggles	1,050,811	273,498	1,324,309
Masks (N95)	6,224,329	432,025	6,656,354
Masks (KN95)	2,986,742	793,648	3,780,390
Face Shield	4,797,169	439,507	5,236,676
Non-Invasive Ventilator	0	30	30
Alcohol (500ml)	12,608	46,832	59,440

Most distributed medical supply (Procured)	Surgical Mask (23,027,079) pieces
Most distributed medical supply (Donated)	Surgical Mask (8,382,576) pieces
Average Dispatch Percentage (Combined)	96.45%


II. SUMMARY OF PROCURED AND DONATED ITEMS

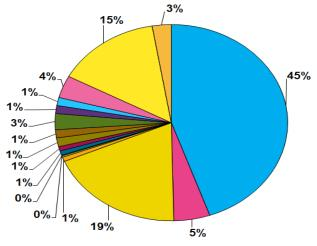
Total Items Dispatched	112,580,389 individual pieces	DONATED 13.9%
Total Procured Items Dispatched	96,926,384 individual pieces	
Total Donated Items Dispatched	15,654,005 individual pieces	
		PROCURED 86.1%

III. STATUS OF PROCURED COVID-19 ANTIGEN KITS

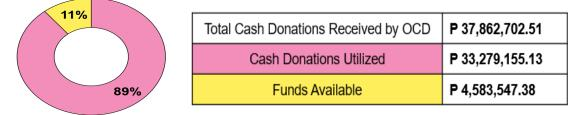
ВАТСН	TOTAL PROCURED	TOTAL DISPATCHED	BALANCE
BATCH 1 (ABBOTT)	500,000	493,325	6,675
	100.00%	98.67%	1.34%
BATCH 2 (SD BIOSENSOR)	50,000	29,275	20,725
	100.00%	58.55%	41.45%

IV. DONATIONS MONITORING (as of 20 April 2021)





B. Summary of Utilization for Cash Donations (as of 20 April 2021)



C. Donations Summary

PARTICULARS	DOMESTIC DONATION	INTERNATIONAL DONATION	GRAND TOTAL
MEDICAL SUPPLIES AND EQUIPMENT	8314	555	8869
WATER AND FOOD ITEMS	1753	2	1755
NON-FOOD ITEMS	1289	32	1321
SERVICES	164	4	168
CASH	163	-	163
VARIOUS DONATIONS	129	12	141
OTHERS	37	-	37
VACCINES	7	4	11
RENTALS	3	-	3
Total	11859	609	12468

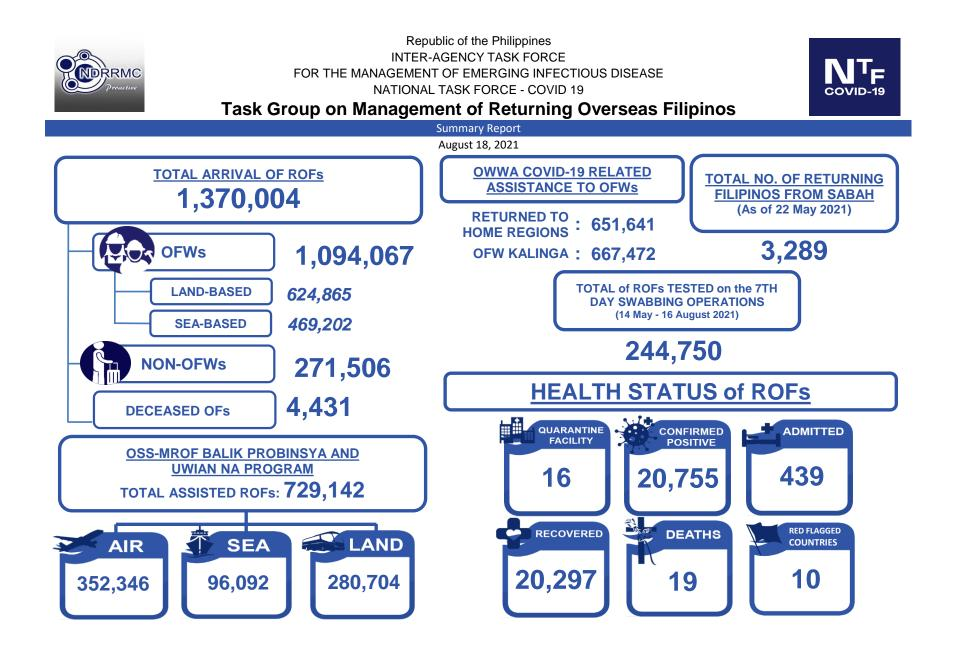
Prepared by:

Reviewed by:

(SGD) JOEL G EUGENIO Duty Staff (SGD) JOSE ANGELO A MANGAOANG Officer-on-duty

Approved by:

(SGD) DIRECTOR BERNARDO RAFAELITO R ALEJANDRO IV, CESO IV, MNSA Head, Task Group Resource Management and Logistics





Republic of the Philippines INTER-AGENCY TASK FORCE FOR THE MANAGEMENT OF EMERGING INFECTIOUS DISEASE NATIONAL TASK FORCE AGAINST COVID-19



Task Group on Management of Returning Overseas Filipinos TG-MROF Daily Operational Report as of 18 August 2021

ARRIVALS

		TOTAL ARRIVAL ON AIRPORT: 1,303,164														
		NINOY AQ	UINO INTE	RNATIONAL	AIRPORT		CLARK MACTAN-CE			LAOAG DAVAO		SUBIC	GRAN	TOTAL		
ROFs	Term	ninal 1	Tern	ninal 2	Tern	ninal 3		PORT		PORT	AIRPORT	AIRPORT	AIRPORT		ARRIVAL OF ROFs	
		ril 2020 - ust 2021)		ril 2020 - ust 2021)		ly 2020 - ust 2021)		ne 2020 - ust 2021)		ne 2020 - ust 2021)	(18 June - 09 August 2021)	(27 June - 09 August 2021)	(18 June - 09 August 2021)			
	Now	Cumulative	Now	Cumulative	Now	Cumulative	Now	Cumulative	Now	Cumulative	Cumulative	Cumulative	Cumulative	Now	Cumulative	
SUBTOTAL	982	316,127	588	431,578	334	309,502	366	140,998	414	99,068	266	2,052	3,573	2,688	1,370,004	
OFWs	890	266,070	245	308,988	273	243,987	328	129,239	290	77,810	251	1,808	3,505	2,030	1,094,067	
Land-based	494	183,911	43	208,931	80	133,447	169	64, 159	56	29,273	241	1,647	3,256	842	624,865	
Sea-based	396	82,159	202	100,057	193	110,540	159	65,080	234	48,537	10	161	249	1,188	469,202	
NON-OFWs	92	50,057	343	122,590	61	65,515	38	11,759	124	21,258	15	244	68	658	271,506	
Deceased OFs	7	4,431												7	4,431	
				тот	AL ARRIV	AL ON SE	APORT:	62,409								
ROFs	MA	NILA	CE	BU	SU	IBIC	BATAAN		BATAAN TAWI-TAWI/ ZAMBOANGA		DAVAO		BATANGAS			
	Now	Cumulative	Now	Cumulative	Now	Cumulative	Now	Cumulative	Now	Cumulative	Now	Cumulative	Now	Cumulative		
SUBTOTAL	0	56,460	0	525	0	815	4	955	0	3,289	0	48	0	317		
OFWs	0	56,460	0	525	0	815	4	955	0	3,289	0	48	0	317		
Sea-based	0	56,460	0	525	0	815	4	955	0	3,289	0	48	0	317		

Sources: 1) OSS Report dated 16 August 2021, 2) BOQ Report No. 454 dated 17 August 2021, 3) BOQ Human Remains Report No. 397 dated 17 August 2021, and 4) OCD BARMM Report dated 22 May 2021.

TESTING (09 May 2020 - 31 January 2021)

ROFs		NAIA		CLARK INTERNATIONAL		MACTAN-CEBU		GRAND TOTAL OF TESTED ROFs
NOT 3	Terminal 1	erminal 1 Terminal 2 Terminal 3			AIRPORT		ORT	
	Cumulative	Cumulative	Cumulative	Cumu	lative	Cumulative		Cumulative
SUBTOTAL	193,297	270,090	186,044	67,0	67,026		26 42,925	
RT-PCR (Viral Test)			-	-		-		
Conducted by PCG	170,310	210,044	161,860	67,0	67,026		925	702,922
Arranged by LMA	2,256	2,011	0	0		0		4,267
Arranged by MARIKINA LGU	20	27	44	0		0		91
Arranged by PAMPANGA LGU	907	1,747	592	0		0		3,246
Conducted by PAGSS/PADL	19,804	0	23,548	C)	0		43,352
Conducted by PAL/DETOXICARE	0	56,261	0	C)	0		56,261
	SEAPORTS							
ROFs	MANILA	CEBU	SUBIC	BATAAN		-TAWI/ OANGA	DAVAO	
	Cumulative	Cumulative	Cumulative	Cumulative	Cum	ulative	Cumulative	
SUBTOTAL	47,509	119	438	697 1,		1,986		
RT-PCR (Viral Test)								
Conducted by PCG	47,509	119	438	697	1,986		8	

Sources: 1) OSS Report dated 31 January 2021, and 2) BOQ Report No. 258 dated 02 February 2021.

6TH DAY SWABBING OPERATIONS

Agency	GRAND TOTAL OF TESTED ROFs
	Cumulative
SUBTOTAL	233,767
RT-PCR (Viral Test)	
PCG	154,815
BOQ	25,082
DETOXICARE	19,795
PADL	22,727
PRIMERCARE	11,348

Source: 1) OSS Report dated 15 May 2021. (Note: Figures from previous reports may differ due to data verification process.) 7TH DAY SWABBING OPERATIONS (May 14 - August 15, 2021)

		GRAND TOTAL OF					
Agency	NAIA	CLARK	CEBU	LAOAG	DAVAO	SUBIC	TESTED ROFs
	Cumulative	Cumulative	Cumulative	Cumulative	Cumulative	Cumulative	Cumulative
SUBTOTAL	193,826	26,130	20,230	266	1,545	2,753	244,750
RT-PCR (Viral Test)							
PCG/GOV'T LABS	144,463	0	0	0	0	0	144,463
BOQ CLARK	0	23,761	0	0	0	0	23,761
DETOXICARE	28,010		0	0	0	0	28,010
PADL	21,353	2,369	0	0	0	0	23,722
DOH-RESU 7	0	0	20,230	0	0	0	20,230
I. MARIANO MEM HOSPITAL	0	0	0	266	0	0	266
SOUTHERN PHIL MED CTR	0	0	0	0	1,545	0	1,545
BOQ SUBIC	0	0	0	0	0	2,753	2,753



Republic of the Philippines INTER-AGENCY TASK FORCE FOR THE MANAGEMENT OF EMERGING INFECTIOUS DISEASE NATIONAL TASK FORCE AGAINST COVID-19



Task Group on Management of Returning Overseas Filipinos

TG-MROF Daily Operational Report as of 18 August 2021

QUARAN	TINE									
	ROFs IN TREATMENT AND MONITORING FACILITIES ROFs IN ACCOMMODATION ESTABLISHMENTS (AEs)									
No. of QFs	Confirme	ed Positive	Adn	nitted	Reco	Recovered Deaths		No. of AEs	Non-OFWs	
16	Now	Cumulative	Now	Cumulative	Now	Cumulative	Now	Cumulative	0	
10	48	20,755	20	439	17	20,297	0	19	, ,	0
Source: 1) BOO Report	nurce: 1) BOQ Report No. 454 dated 17 August 2021. (Note: Figures from previous reports may differ due to data verification process.)									

OSS-MROF BALIK PROBINSYA & UWIAN NA PROGRAM (May 25, 2020 - August 16, 2021)

	MODI			
ROFs ASSISTED THRU THEIR	Air (NAIA T2)	Land (PITX)	Sea (N. Harbor)	GRAND TOTAL
DESTINATION	Cumulative	Cumulative	Cumulative	
	352,346	280,704	96,092	729,142

Sources: 1) OSS Report as of 16 August 2021, 2) PITX Report (Juvian Na Program) dated 15 August 2021, and "DOTr (Hatid Tulong Program) Report dated 14 May 2021.

Sources: 1) Oss report as or 10 August 2021, 2 FTA Report (ormain the region) values 15 August 2021 and 2020 a

		2				
Returned to Home Regions	651,641					
OFW Kalinga	667,472					
Source: 1) OWWA Monitoring Report dated 15 August 2021.						

REMAINS OF DECEASED OFs

COUN	TRY OF ORIGI	CAUSE OF DEATH		
COUNTRY	NOW	CUMULATIVE		CUMULATIVE
TOTAL	7	4,431		4,431
Saudi Arabia	0	798	COVID-19	614
USA	0	287	NON COVID-19	3,817
United Arab Emirates	0	149		
Qatar	0	67		
Kuwait	0	51	1	
Others	7	3,079		

Source: 1) BOQ Human Remains Report No. 397 dated 17 August 2021. (Note: Figures from previous reports may differ due to data verification process.)

RETURNING FILIPINOS FROM SABAH

TOTAL NO. OF RI FROM	3,289	
First Batch	July 5, 2020	395
Second Batch	July 29, 2020	394
Third Batch	August 13, 2020	400
Fourth Batch	August 28, 2020	379
Fifth Batch	September 24, 2020	400
Sixth Batch	November 12, 2020	151
Seventh Batch	December 13-20, 2020	Failed deportation due to force majeure
Eighth Batch	March 7, 2021	316
Ninth Batch	April 17, 2021	358
Tenth Batch	May 22, 2021	496

As of June 21, 2021, **4,683** remaining Filipinos are still in Sabah for transfer. Source: 1) OCD BARMM Report dated 22 May 2021. (Note: Figures from previous reports may differ due to data verification process.)

TRAVEL REST	RICTIONS	
COUNTRY	PERIOD	
India	April 29 - August 31, 2021	
Pakistan		
Nepal	May 7 - August 31,	
Sri Lanka	2021	
Bangladesh		
United Arab Emirates	May 15 - August 31, 2021	
Oman		
Indonesia	July 16 - August 31, 2021	
Thailand	July 25 - August 31, 2021	
Malaysia	July 25 - August 31, 2021	

Sources: 1) Memory and from the ES, OP dated January 5, 8, 12, 15, May 4, 15, June 1, July 14, and July 23, 2021, and 2) IATF Resolution No. 112, 123, and 126 dated July 15, 2021.

ſ	Prepared by:	Reviewed by:	Approved by:
	(SGD) SHARMAIN B. TUYAY	(SGF) MARVIN T MANZANO	(SGD) DIR. BERNARDO RAFAELITO R ALEJANDRO IV, CESO IV
	Duty Staff	Officer, TG MROF Coordination Center	Head, TG MROF Coordination Center

Republic of the Philippines Inter-Agency Task Force FOR THE MANAGEMENT OF EMERGENCY INFECTIOUS DISEASE NATIONAL TASK FORCE COVID-19 Task Group on Management of Returning Overseas Filipinos

NARRATIVE REPORT 18 August 2021

ACTIONS TAKEN: Management of Returning Overseas Filipinos (MROF)

The Task Group on Management of Returning Overseas Filipinos (TG-MROF) was created by the National Incident Command-National Task Force COVID 19 to solely cater to the medical and social needs of Returning Overseas Filipinos (ROFs). The TG-MROF in coordination with various government agencies, private entities, and other task groups created to response with the prevailing crisis, regional task units, and local government agencies that are task to facilitate the safe return of the ROFs back to their home provinces.

Members: DND, DOTr, DOLE, DILG, DFA, DOT, DSWD, DOH, OCD, OWWA, BOQ, CAAP, MARINA, PCG, PNP and AFP

ARRIVALS: As of 16 August 2021, a total of <u>1,370,004</u> Returning Overseas Filipinos (ROFs) arrived at the NAIA Terminals 1, 2, and 3, Clark International Airport, Mactan-Cebu International Airport, Laoag International Airport, South Harbor, Subic, Bataan, and Zamboanga Port. Of which, a total of <u>1,094,067</u> are **OFWs** (<u>624,865</u> are **Iand-based** and <u>469,202</u> are **sea-based**) and <u>271,506</u> are **non-OFWs**.

A total of <u>4,431</u> deceased ROFs had arrived in the country from 07 July 2020 – 17 August 2021. Of which, <u>614</u> died due to COVID-19.

TESTING: From May 9, 2020 to 31 January 2021, a total of <u>810,134</u> ROFs were tested thru RT-PCR.

6TH DAY OF SWABBING OPERATIONS: From 01 February to 13 May 2021, a total of <u>233,767</u> Returning Overseas Filipinos (ROFs) were tested thru RT-PCR, on the 6th day of their quarantine period.

7TH DAY OF SWABBING OPERATIONS: As of 16 August 2021, a total of <u>244,750</u> **Returning Overseas Filipinos (ROFs)** were tested thru RT-PCR on the 7th day of their quarantine period. Of which, <u>144,463</u> were tested by PCG, <u>23,761</u> were tested by BOQ Clark, <u>28,010</u> were tested by Detoxicare, <u>23,722</u> were tested by PADL, <u>20,230</u> were tested by DOH-RESU 7, <u>266</u> were tested by M. Mariano Memorial Hospital, <u>1,545</u> were tested by Southern Philippine Medical Center, and <u>2,753</u> were tested by BOQ Subic.

QUARANTINE: As of 17 August 2021, a total of <u>20,755</u> ROFs were confirmed positive with COVID-19. Of which, <u>439</u> are admitted at <u>13</u> quarantine facilities, <u>20,297</u> were able to recover and <u>19</u> died.

OSS-MROF BALIK PROBINSYA AND UWIAN NA PROGRAM: As of 17 August 2021, a total of <u>729,142</u> ROFs were assisted back to their home provinces. Of which, <u>280,704</u> were assisted by land, <u>352,346</u> by air, and <u>96,092</u> by sea.

OWWA COVID-19 RELATED ASSISTANCE TO OFWs: From March 2020 to 15 August 2021, a total of **<u>651,641</u>** OFWs were assisted by OWWA on their "Returned to Home Regions" program and <u>**667,472**</u> OFWs are also assisted through "OFW Kalinga" program.

RETURNING FILIPINOS (REFs) from SABAH: As of 22 May 2021, a total of <u>3,289</u> REFs from Sabah had arrived in the country. While as of 21 June 2021, a total of <u>4,683</u> remaining Filipinos are still in Sabah for transfer.

TRAVEL BANNED COUNTRIES: As of 15 August 2021, Travelers from <u>10</u> countries are prohibited to enter the Philippines until 31 August 2021. A total of <u>43</u> countries were issued a travel restriction by the Philippines since 26 December 2020.

Prepared by:

(SGD MS SHARMAIN B. TUYAY Duty Staff

Reviewed by: My 1

(SGD) MR MARVIN T. MANZANO Officer, TG MROF Coordination Center

Approved by:

(SGD DIR. BERNARDO RAFAELITO R. ALEJANDRO IV, CESO IV Head, TG MROF Coordination Center