

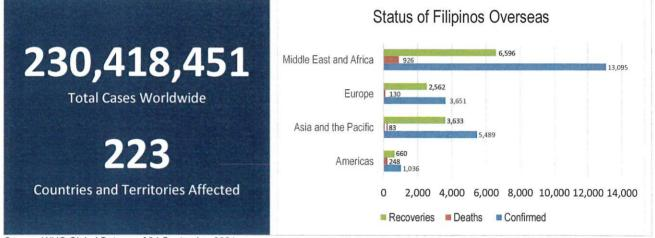
NATIONAL DISASTER RISK REDUCTION AND MANAGEMENT COUNCIL

National Disaster Risk Reduction and Management Center, Camp Aguinaldo, Quezon City, Philippines

NATIONAL TASK FORCE CORONAVIRUS DISEASE-2019 SITUATIONAL REPORT NO. 542

Issued on 1200H, 25 September 2021 Report Coverage: 24 September 2021

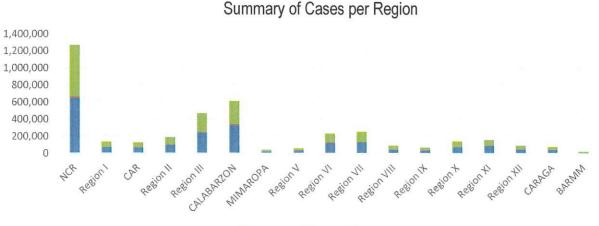
GLOBAL SITUATION



Source: WHO Global Data as of 24 September 2021

PHILIPPINE SITUATION

	TOTAL	NEW	REMARKS
TOTAL CASES	2,470,175	+16,907	
ACTIVE CASES	165,092		6.7% Positivity Rate
DEATHS	37,405	-	1.51% Case Fatality Rate
RECOVERIES	2,267,678	+27,120	91.8% Case Recovery Rate



Confirmed Deaths Recoveries

P-D-I-T-R STRATEGY

With reference to the National Action Plan (NAP) for COVID-19, the National Task Force is intensifying efforts to PREVENT the spread of the COVID-19, TEST individuals, and communities, ISOLATE those that are identified to be confirmed cases, TREAT and provide with appropriate health care, and REINTEGRATE them back to the community.

DETECT

DETECT entails active screening of those presenting with signs and symptoms of COVID-19 in the community as well as other disease surveillance activities. For this purpose, contact tracing teams have been organized and provided with appropriate training. Summary is as follows:



The overall results of contact tracing are summarized as follows:



Source: DILG data as of 23 September 2021

Also, part of DETECT strategy is the enhancement of the COVID-19 testing capacities of the country. For this purpose, testing laboratories are setup and provided with appropriate licensing. The summary is as follows:

280	39 Laboratories with Ongoing Licensing Applications		
Licensed RT-PCR and GeneXpert Laboratories			
The overall testing results is summarized as follows:			
	TOTAL	NEW	
TESTS CONDUCTED	20 704 005	1+60.005	

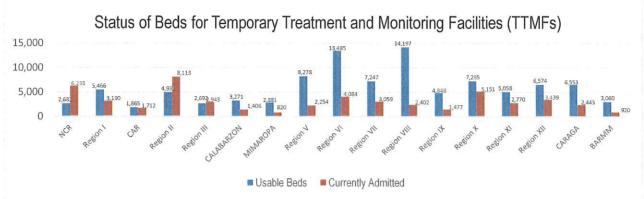
	TOTAL	NEW
TESTS CONDUCTED	20,784,985	+69,095
UNIQUE INDIVIDUALS TESTED	19,532,516	+65,825
POSITIVITY RATE	13.4	7%
BACKLOGS	2,6	85

To aid in the testing efforts, Mega Swabbing Sites have been established. The outputs of the Mega Swabbing Sites are as follows:

	TOTAL	NEW
ACT MOBILE TEAM	389,564	-
MOA ARENA	382,356	1 -
NINOY AQUINO STADIUM	401,454	-
PHILIPPINE SPORTS ARENA	569,402	-

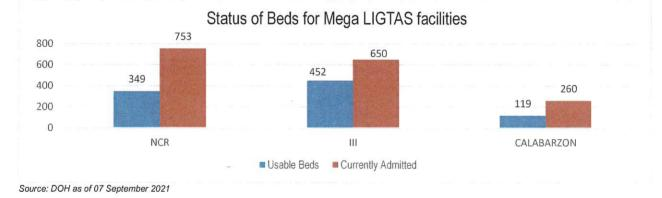
ISOLATE

Isolate involves implementation of measures to separate those identified as exposed and confirmed cases and provide medical interventions to further prevent the spread of the disease. This strategy involves setting up of Temporary Treatment and Monitoring Facilities (TTMFs). The summary of TTMFs established is as follows:



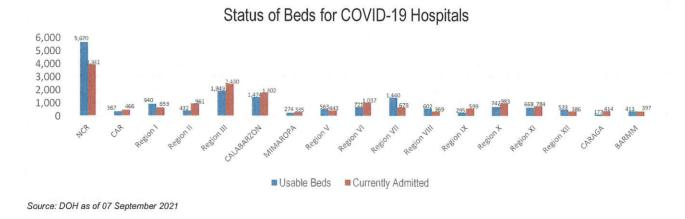
Source: DOH as of 07 September 2021

Aside from the TTMFs, Mega LIGTAS facilities have also been established. The summary of occupancies for the Mega LIGTAS facilities is as follows:



TREAT

For the TREAT strategy, One Hospital Command has been established to facilitate a centralized referral system. Further, wards, isolation, and intensive care units are in operation to provide treatment services for COVID-19 positives. The occupancy rate for all beds dedicated to COVID-19 (Ward, Isolation, Intensive Care) among reporting hospitals is summarized as follows.



DONATIONS MONITORING

In terms of resources, the following is the summary of total domestic and international donations received by the Philippine government, particularly various medical supplies, monitored by OCD in compliance with the Administrative Order No. 27, s. 2020, signed by the President of the Philippines on 31 March 2020.



MANAGEMENT OF RETURNING OVERSEAS FILIPINOS

Returning Overseas Filipinos are provided with assistance by facilitating their arrival from different points of origin abroad until their return to their respective homes, and attend to their medical and social needs, in order to give them comfort, ensure their safety, and prevent the spread of COVID-19. The following is the summary of ROFs

1,493,008 Total ROFs Arrivals	778,161 Total Hatid Probinsya Services Provided
	For the Chairperson, NDRRMC: UNDERSECRETARY RICARDO B JALAD Executive Director, NDRRMC and Administrator, OCD
REFERENCES: Reports from World Health Organization	ANNEXES: Community Quarantine Declaration per Region
Office of Civil Defense	Breakdown of Returning Overseas Filipinos
Department of Health Department of the Interior and Local Government	NOTE:
Department of Foreign Affairs	Other reports are available upon request



Republic of the Philippines INTER-AGENCY TASK FORCE FOR THE MANAGEMENT OF EMERGING INFECTIOUS DISEASE NATIONAL TASK FORCE - COVID-19 TASK GROUP RESOURCE MANAGEMENT AND LOGISTICS



Situation Report As of 24 September 2021

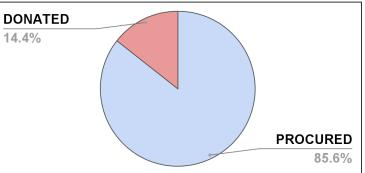
I. DOH-OCD DISTRIBUTION OF SUPPLIES

PARTICULARS	DISPATCHED (PROCURED)	DISPATCHED (DONATED)	DISPATCHED (TOTAL)
Protective Gown	5,509,879	181,635	5,691,514
Protective Suit (Clothing)	5,969,794	213,305	6,183,099
Masks (Surgical)	23,112,079	8,417,576	31,529,655
Head Cover	5,952,274	35,250	5,987,524
Shoe Cover	6,321,149	82,620	6,403,769
Gloves (Surgical)	14,307,812	1,175,900	15,483,712
Goggles	1,050,811	284,498	1,335,309
Masks (N95)	6,224,329	432,025	6,656,354
Masks (KN95)	2,986,742	793,648	3,780,390
Face Shield	4,797,169	439,507	5,236,676
Non-Invasive Ventilator	0	30	30
Alcohol (500ml)	12,608	46,832	59,440

Most distributed medical supply (Procured)	Surgical Mask (23,112,079) pieces
Most distributed medical supply (Donated)	Surgical Mask (8,417,576) pieces
Average Dispatch Percentage (Combined)	96.53%

II. SUMMARY OF PROCURED AND DONATED ITEMS

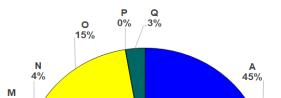
Total Items	113,587,965 individual	14
Dispatched	pieces	
Total Procured	97,222,814 individual	
Items Dispatched	pieces	
Total Donated	16,365,151 individual	
Items Dispatched	pieces	



III. STATUS OF PROCURED COVID-19 ANTIGEN KITS

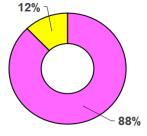
BATCH	TOTAL PROCURED	TOTAL DISPATCHED	BALANCE
	F00 000	493,325	6,675
BATCH 1 (ABBOTT)	500,000 98.67%		1.34%
	F0.000	29,275	20,725
BATCH 2 (SD BIOSENSOR)	50,000	58.55%	41.45%

IV. DONATIONS MONITORING (as of 20 April 2021)



A. Financial Donations Received by OCD				
			P 16,901,934.27	
	В	ANONYMOUS	P 1,903,100.00	
	С	BJMP	P 7,151,337.94	
	D	DBM	P 273,170.00	
	Е	DENR	P 88,500.00	
	F	DILG	P 45,000.00	
	G	DOE	P 273,165.10	
	н	DOJ	P 273,165.00	
	1	MALACAÑANG	P 546,330.20	
	J	MMDA	P 510,000.00	
	κ	NICA	P 1,000,000.00	
	L	NSC	P 500,000.00	
	М	OCD	P 499,700.00	
	N	PHILIPPINE MARINE	P 1,390,350.00	
	0	PHILIPPINE NAVY	P 5,506,950.00	
	Р	PRIVATE DONATIONS	P 15,000.00	
	Q	TRANSGLOBAL CONSOLIDATIONS	P 1,000,000.00	
DOMESTIC CASH DONATIONS RECEIVED BY OCD				
рнр 37,877,702.51				

B. Summary of Utilization for Cash Donations (as of 20 April 2021)



Total Cash Donations Received by OCD	Php 37,877.702.51
Cash Donations Utilized	Php 33,279,155.13
Funds Available	Php 4,583,547.38

C. Donations Summary

	DOMESTIC	INTERNATIONAL	GRAND
PARTICULARS	DONATION	DONATION	TOTAL
MEDICAL SUPPLIES AND EQUIPMENT	8314	555	8869
WATER AND FOOD ITEMS	1753	2	1755
NON-FOOD ITEMS	1289	32	1321
SERVICES	164	4	168
CASH	163	-	163
VARIOUS DONATIONS	129	12	141
OTHERS	37	-	37
VACCINES	7	4	11
RENTALS	3	-	3
TOTAL	11859	609	12468

Prepared by:

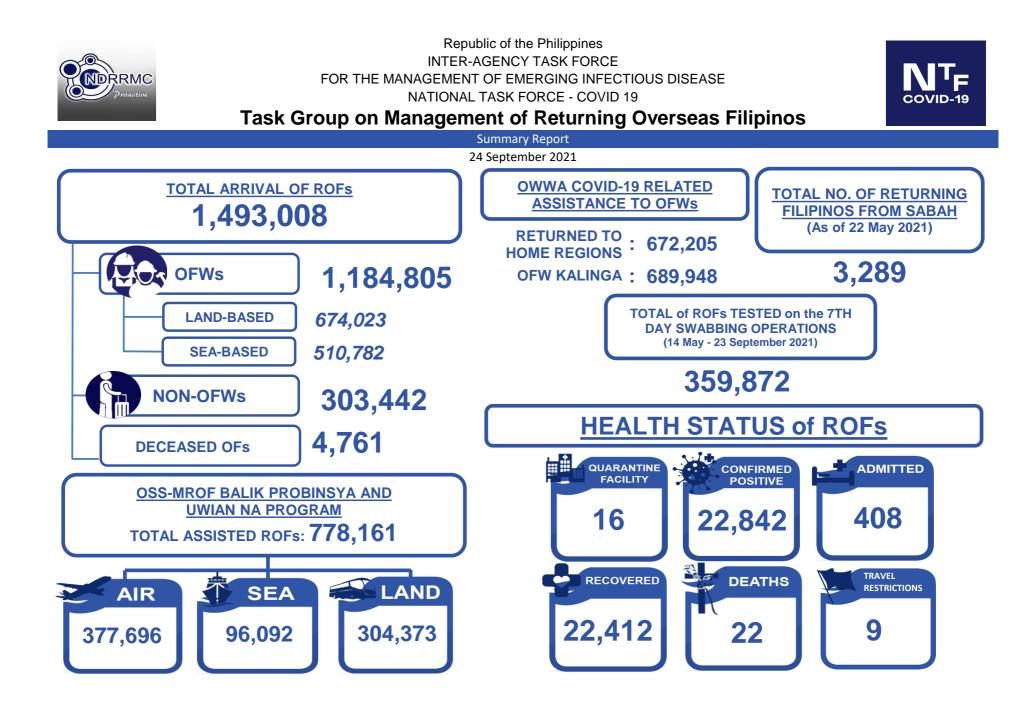
(SGD) JOEL G EUGENIO Duty Staff

(SGD) JOSE ANGELO A MANGAOANG Officer-on-duty

Approved by:

(SGD) DIRECTOR BERNARDO RAFAELITO R ALEJANDRO IV, CESO IV, MNSA Head, Task Group Resource Management and Logistics

Reviewed by:





Republic of the Philippines INTER-AGENCY TASK FORCE FOR THE MANAGEMENT OF EMERGING INFECTIOUS DISEASE NATIONAL TASK FORCE AGAINST COVID-19



317

317

Δ

0

52

Task Group on Management of Returning Overseas Filipinos

TG-MROF Daily Operational Report as of 24 September 2021

ARRIVALS

)FWs

	TOTAL ARRIVAL ON AIRPORT: 1,423,928													
	NINOY AQ	UINO INTE	RNATIONAL	AIRPORT				MACTAN-CEBU		LAOAG	DAVAO	SUBIC	GRAND TOTAL	
Tern	ninal 1	Tern	ninal 2	Tern	ninal 3		-			AIRPORT	AIRPORT	AIRPORT		OF ROFs
										(18 June - 23 Sep. 2021)	(27 June - 23 Sep. 2021)	(18 June - 23 Sep. 2021)		
Now	Cumulative	Now	Cumulative	Now	Cumulative	Now	Cumulative	Now	Cumulative	Cumulative	Cumulative	Cumulative	Now	Cumulative
694	351,764	433	461,856	605	331,393	319	152,820	502	116,209	266	3,121	6,499	2,682	1,493,008
527	297,064	285	325,131	427	257,439	277	139,858	437	91,636	251	2,720	6,387	2,082	1,184,805
470	209,724	70	212,126	94	140,018	194	69,590	134	33,739	241	2,550	6,035	962	674,023
57	87,340	215	113,005	333	117,421	83	70,268	303	57,897	10	170	352	1,120	510,782
167	54,700	148	136,725	178	73,954	42	12,962	65	24,573	15	401	112	600	303,442
0	4,761	4,761									0	4,761		
TOTAL ARRIVAL ON SEAPORT: 64,319														
MA	NILA	CE	BU	SU	BIC	BA	TAAN			DAV	/AO	BATAN	GAS	
Now	Cumulative	Now	Cumulative	Now	Cumulative	Now	Cumulative	Now	Cumulative	Now	Cumulative	Now	Cumulative	
56	58,004	10	607	20	989	39	1,061	0	3,289	4	52	0	317	
	(23 Apri 23 Septer Now 694 527 470 57 167 0 0 MAI Now	Terminal 1 (23 April 2020- 23 September 2021) Now Cumulative 694 351,764 527 297,064 470 209,724 57 87,340 167 54,700 0 4,761	Terminal 1 Term (23 April 2020 - 23 Septermber 2021) (23 April 23 Septermber 2021) 23 Septerm Now Cumulative Now 694 351,764 433 527 297,064 285 470 209,724 70 57 87,340 215 167 54,700 148 0 4,761 KANILA CEE Now Cumulative Now	NINOY AQUINO INTERNATIONAL Terminal 1 Terminal 2 (23 April 2020- 23 September 2021) (23 April 2020- 23 September 2021) Now Cumulative 694 351,764 433 461,856 527 297,064 285 325,131 470 209,724 70 212,126 57 87,340 215 113,005 167 54,700 148 136,725 0 4,761 TOT. MANILA CEBU Now Cumulative Now	NINOY AQUINO INTERNATIONAL AIRPORT Terminal 1 Terminal 2 Terminal 2 (23 April 2020- 23 September 2021) (23 April 2020- 23 September 2021) (08 Jul 23 September 2021) Now Cumulative Now Cumulative 694 351,764 433 461,856 527 297,064 285 325,131 427 470 209,724 70 212,126 94 57 87,340 215 113,005 333 167 54,700 148 136,725 178 0 4,761 TOTAL ARRIV SU MANILA CEBU SU Now	NINOY AQUINO INTERNATIONAL AIRPORT Terminal 1 Terminal 2 Terminal 3 (23 April 2020- 23 September 2021) (23 April 2020- 23 September 2021) (08 July 2020- 23 September 2021) Now Cumulative Now Cumulative 694 351,764 433 461,856 605 331,393 527 297,064 285 325,131 427 257,439 470 209,724 70 212,126 94 140,018 57 87,340 215 113,005 333 117,421 167 54,700 148 136,725 178 73,954 0 4,761 SUBIC TOTAL ARRIVAL ON SE MANILA CEBU SUBIC Now Cumulative Now Cumulative	NINOY AQUINO INTERNATIONAL AIRPORT CL INTERN INTERN (23 April 2020- 23 September 2021) CL INTERN (23 April 2020- 23 September 2021) INTERN (23 April 2020- 23 September 2021) CI INTERN (23 September 2021) III INTERN (23 April 2020- 23 September 2021) IIII INTERN (23 April 2020- 23 September 2021) IIII INTERN (23 September 2021) IIIIIIIIIIIIIIIIIIIIIIIIIIIIIIIIIIII	NINOY AQUINO INTERNATIONAL AIRPORT CLARK INTERNATIONAL AIRPORT Terminal 1 Terminal 2 Terminal 3 (23 April 2020- 23 September 2021) (23 April 2020- 23 September 2021) (08 July 2020- 23 September 2021) (05 June 2020- 23 September 2021) Now Cumulative Now Cumulative Now Cumulative 694 351,764 433 461,856 605 331,393 319 152,820 527 297,064 285 325,131 427 257,439 277 139,858 470 209,724 70 212,126 94 140,018 194 69,590 57 87,340 215 113,005 333 117,421 83 70,268 167 54,700 148 136,725 178 73,954 42 12,962 0 4,761 TOTAL ARRIVAL ON SEAPORT: 64,319 MANILA CEBU SUBIC BATAAN Now Cumulative Now Cumulative Now Cumulative	NINOY AQUINO INTERNATIONAL AIRPORT CLARK INTERNATIONAL AIRPORT MACTA INTERNATIONAL AIRPORT Terminal 1 Terminal 2 Terminal 3 MACTA INTERNATIONAL AIRPORT MACTA INTERNATIONAL AIRPORT (23 April 2020- 23 September 2021) (23 April 2020- 23 September 2021) (05 June 2020- 23 September 2021) (28 Jun 23 September 2021) Now Cumulative Now Cumulative Now Cumulative Now Cumulative Now Cumulative Now Cumulative Now 694 351,764 433 461,856 605 331,393 319 152,820 502 527 297,064 285 325,131 427 257,439 277 139,858 437 470 209,724 70 212,126 94 140,018 194 69,590 134 57 87,340 215 113,005 333 117,421 83 70,268 303 167 54,700 148 136,725 178 73,954 42 12,962 65	NINOY AQUINO INTERNATIONAL AIRPORT CLARK INTERNATIONAL AIRPORT MACTAN-CEBU INTERNATIONAL AIRPORT Terminal 1 Terminal 2 Terminal 3 MACTAN-CEBU INTERNATIONAL AIRPORT MACTAN-CEBU INTERNATIONAL AIRPORT (23 April 2020- 23 September 2021) (23 April 2020- 23 September 2021) (05 June 2020- 23 September 2021) (28 June 2020- 23 September 2021) Now Cumulative Now Cumulative Now Cumulative 694 351,764 433 461,856 605 331,393 319 152,820 502 116,209 527 297,064 285 325,131 427 257,439 277 139,858 437 91,636 470 209,724 70 212,126 94 140,018 194 69,590 134 33,739 57 87,340 215 113,005 333 117,421 83 70,268 303 57,897 167 54,700 148 136,725 178 73,954 42 12,962 65 24,573 0 4,761	NINOY AQUINO INTERNATIONAL AIRPORT CLARK INTERNATIONAL AIRPORT MACTAN-CEBU INTERNATIONAL AIRPORT LAOAG AIRPORT 1 Terminal 2 Terminal 3 Terminal 3 INTERNATIONAL AIRPORT INTERNATIONAL AIRPORT LAOAG AIRPORT (23 April 2020- 23 September 2021) (23 April 2020- 23 September 2021) (08 July 2020- 23 September 2021) (28 June 2020- 23 September 2021) (29 June 20	NINOY AQUINO INTERNATIONAL AIRPORT CLARK INTERNATIONAL AIRPORT MACTAN-CEBU INTERNATIONAL AIRPORT LAOAG AIRPORT DAVAO AIRPORT 1 Terminal 2 Terminal 3 Terminal 3 INTERNATIONAL AIRPORT LAOAG AIRPORT DAVAO AIRPORT (23 April 2020- 23 September 2021) (23 April 2020- 23 September 2021) (06 July 2020- 23 September 2021) (26 June 2020- 23 September 2021) (28 June 2020- 23 September 2021) (27 June - 23 Sep. 2021) (27 June - 2	NINOY AQUINO INTERNATIONAL AIRPORT CLARK INTERNATIONAL AIRPORT MACTAN-CEBU INTERNATIONAL AIRPORT LAOAG AIRPORT DAVAO AIRPORT SUBIC AIRPORT (23 April 2020- 23 September 2021) (23 April 2020- 23 September 2021) (08 July 2020- 23 September 2021) (28 June 2020- 23 September 2021) (28 June 2020- 23 September 2021) (27 June - 23 Sep. 2021) (27 June - 23 Sep. 2021) (27 June - 23 Sep. 2021) (28 June 2020- 23 September 2021) (28 June - 23 Sep. 2021) (27 June - 23 Sep. 2021) (28 June - 23 Sep. 2021) (29 June - 23 Sep. 2021) (28 June - 23 Sep. 2021) (28 June - 23 Sep. 2021) (29 June - 23 Sep. 2021) (28 June - 23 Sep. 2021) (29 June - 23 Sep. 2021) (29 June - 23 Sep. 2021) (28 June - 23 Sep. 2021) (29 June - 23 Sep. 2021) (28 June - 23 Sep. 2021) (29 June - 23 Sep. 2021)	NINOY AQUINO INTERNATIONAL AIRPORT CLARK INTERNATIONAL AIRPORT MACTAN-CEBU INTERNATIONAL AIRPORT LAOAG AIRPORT DAVAO AIRPORT SUBIC AIRPORT GRAND AIRPORT (23 April 2020- 23 September 2021) (23 April 2020- 23 September 2021) (08 July 2020- 23 September 2021) (08 July 2020- 23 September 2021) (28 June 2020- 23 September 2021)

989 56 58,004 10 607 989 39 1,061 3,289 52 20 Sea-based 0 4 Sources: 1) OSS Report dated 23 September 2021, 2) BOO Report No. 492 dated 24 September 2021, 3) BOO Human Remains Report No. 435 dated 24 September 2021, and 4) OCD BARMM Report dated 22 May 2021.

39

1,061

3,289

58,004

56

	AIRPORTS								
ROFs		NAIA			CLARK		N-CEBU	GRAND TOTAL OF TESTED ROFs	
ROFS	Terminal 1	Terminal 2	Terminal 3	AIRP		AIRP			
	Cumulative	Cumulative	Cumulative	Cumu	Cumulative		lative	Cumulative	
SUBTOTAL	193,297	270,090	186,044	67,	026	42,925		810,139	
RT-PCR (Viral Test)									
Conducted by PCG	170,310	210,044	161,860	67,026		42,9	925	702,922	
Arranged by LMA	2,256	2,011	0	0		0		4,267	
Arranged by MARIKINA LGU	20	27	44	0		0		91	
Arranged by PAMPANGA LGU	907	1,747	592	0		0		3,246	
Conducted by PAGSS/PADL	19,804	0	23,548	0		0		43,352	
Conducted by PAL/DETOXICARE	0	56,261	0	C	0 0)	56,261	
			5	SEAPORT	s				
ROFs	MANILA	CEBU	SUBIC	BATAAN		-TAWI/ OANGA	DAVAO		
	Cumulative	Cumulative	Cumulative	Cumulative	Cum	ulative	Cumulative		
SUBTOTAL	47,509	119	438	697	1,986		8		
RT-PCR (Viral Test)									
Conducted by PCG	47,509	119	438	697	1,:	986	8		

10

607

20

Sources: 1) OSS Report dated 31 January 2021, and 2) BOQ Report No. 258 dated 02 February 2021.

6TH DAY SWABBING OPERATIONS

UNDAT	OTTI DAT SWADDING OF LIKATIONS						
Agency	GRAND TOTAL OF TESTED ROFs						
	Cumulative						
SUBTOTAL	233,767						
RT-PCR (Viral Test)							
PCG	154,815						
BOQ	25,082						
DETOXICARE	19,795						
PADL	22,727						
PRIMERCARE	11,348						

Source: 1) OSS Report dated 15 May 2021. (Note: Figures from previous reports may differ due to data verification process.)

7TH DAY SWABBING OPERATIONS (May 14 - September 23, 2021)

			GRAND TOTAL OF				
Agency NAIA		CLARK	CEBU	LAOAG	DAVAO	SUBIC	TESTED ROFs
	Cumulative	Cumulative	Cumulative	Cumulative	Cumulative	Cumulative	Cumulative
SUBTOTAL	277,430	37,268	37,019	266	3,121	5,543	359,872
RT-PCR (Viral Test)							
PCG/GOV'T LABS	209,969	0	0	0	0	0	209,969
BOQ CLARK	0	33,850	0	0	0	0	33,850
DETOXICARE	36,528	0	0	0	0	0	36,528
PADL	30,933	3,418	0	0	0	0	33,576
DOH-RESU 7	0	0	37,019	0	0	0	37,019
M. MARIANO MEM HOSPITAL	0	0	0	266	0	0	266
SOUTHERN PHIL MED CTR	0	0	0	0	3,121	0	3, 121
BOQ SUBIC	0	0	0	0	0	5,543	5,543



Republic of the Philippines INTER-AGENCY TASK FORCE FOR THE MANAGEMENT OF EMERGING INFECTIOUS DISEASE NATIONAL TASK FORCE AGAINST COVID-19



Task Group on Management of Returning Overseas Filipinos

TG-MROF Daily Operational Report as of 24 September 2021

QUARAN	TINE									
ROFs IN TREATMENT AND MONITORING FACILITIES								ROFs IN ACCOMMODATIO	ON ESTABLISHMENTS (AEs)	
No. of QFs	Confirme	d Positive	Adn	nitted	Reco	overed	Deaths		No. of AEs	Non-OFWs
16	Now	Cumulative	Now	Cumulative	Now	Cumulative	Now	Cumulative	0	0
10	43	22,842	0	408	167	22,412	0	22	0	0

OSS-MROF BALIK PROBINSYA & UWIAN NA PROGRAM (May 25, 2020 - September 24, 2021)

	MOD			
ROFs ASSISTED THRU THEIR	Air (NAIA T2)	Land (PITX)	Sea (N. Harbor)	GRAND TOTAL
DESTINATION	Cumulative	Cumulative	Cumulative	
	377,696	304,373	96,092	778,161

Sources: 1) OSS Report as of 23 September 2021, 2) PITX Report (Uwian Na Program) dated 24 Septer ber 2021, and *DOTr (Hatid Tulong Program) Report dated 14 May 2021. *Data starting from June 2 includes LSI and APOR. (Note: Figures from previous reports may differ due to data verification process.)

OWWA COVID-19 RELATED ASSISTANCE TO OFWs	(March 2020 Contomber 1E 2021)
OWWA COVID-19 KELATED ASSISTANCE TO OFWS	(March 2020 - September 15, 2021)

Returned to Home Regions 693,395 OFW Kalinga 716,400

Source: 1) OWWA Monitoring Report dated 15 September 2021.

REMAINS OF DECEASED OFs

COU	NTRY OF ORIGIN	CAUSE OF DEATH		
COUNTRY	NOW	CUMULATIVE		CUMULATIVE
TOTAL	0	4,761		4,761
Saudi Arabia	0	798	COVID-19	626
USA	0	287	NON COVID-19	4,135
United Arab Emirates	0	149		
Qatar	0	67		
Kuwait	0	51		
Others	0	3,409		

Source: 1) BOQ Human Remains Report No. 434 dated 23 September 2021. (Note: Figures from previous reports may differ due to data verification process.)

RETURNING FILIPINOS FROM SABAH

TOTAL NO. OF F FRO	3,289	
First Batch	July 5, 2020	395
Second Batch	July 29, 2020	394
Third Batch	August 13, 2020	400
Fourth Batch	August 28, 2020	379
Fifth Batch	September 24, 2020	400
Sixth Batch	November 12, 2020	151
Seventh Batch	December 13-20, 2020	Failed deportation due to force majeure
Eighth Batch	March 7, 2021	316
Ninth Batch	April 17, 2021	358
Tenth Batch	May 22, 2021	496
As of June 21, 201	1 4 692 romaining Filinings are	atill in Sabah far transfor

As of June 21, 2021, 4,683 remaining Filipinos are still in Sabah for transfer. 1) OCD BARMM Report dated 22 May 2021. (Note: Figures from previous reports may differ due to data verification pre

TRAVEL RESTRICTIONS COUNTRY PERIOD Azerbaijar Guadeluope Guam Israel Kosovo September 12 - 18, 202 Montenegro North Macedonia Saint Lucia

Switzerland Sources: 1) Memo from the ES, OP dated January 5, 8, 12, 15, May 4, 15, June 1, July 14, and July 23, 2021, and 2) IATF Resolution No. 112, 123, 126, 130, 133, 135-C dated August 30, 2021.

Prepared by: Reviewed by: Approved by: (SGD) SHARMAIN B. TUYAY (SGD) MARVIN T MANZANO (SGD) DIR. BERNARDO RAFAELITO R ALEJANDRO IV, CESO IV Officer, TG MROF Coordination Center Duty Staff Head, TG MROF Coordination Center

Republic of the Philippines Inter-Agency Task Force FOR THE MANAGEMENT OF EMERGENCY INFECTIOUS DISEASE NATIONAL TASK FORCE COVID-19 Task Group on Management of Returning Overseas Filipinos

NARRATIVE REPORT 24 September 2021

ACTIONS TAKEN: Management of Returning Overseas Filipinos (MROF)

The Task Group on Management of Returning Overseas Filipinos (TG-MROF) was created by the National Incident Command-National Task Force COVID 19 to solely cater to the medical and social needs of Returning Overseas Filipinos (ROFs). The TG-MROF in coordination with various government agencies, private entities, and other task groups created to response with the prevailing crisis, regional task units, and local government agencies that are task to facilitate the safe return of the ROFs back to their home provinces.

Members: DND, DOTr, DOLE, DILG, DFA, DOT, DSWD, DOH, OCD, OWWA, BOQ, CAAP, MARINA, PCG, PNP and AFP

ARRIVALS: As of 23 September 2021, a total of <u>1,493,008</u> **Returning Overseas Filipinos (ROFs)** arrived at the NAIA Terminals 1, 2, and 3, Clark International Airport, Mactan-Cebu International Airport, Laoag International Airport, South Harbor, Subic, Bataan, Zamboanga, and Batangas Port. Of which, a total of <u>1,184,805</u> are **OFWs** (<u>674,023</u> are **land-based** and <u>510,782</u> are **sea-based**) and <u>303,442</u> are **non-OFWs**.

A total of <u>4,761</u> deceased ROFs had arrived in the country from 07 July 2020 – 23 September 2021. Of which, <u>626</u> died due to COVID-19.

TESTING: From May 9, 2020 to 31 January 2021, a total of <u>810,134</u> ROFs were tested thru RT-PCR.

6TH DAY OF SWABBING OPERATIONS: From 01 February to 13 May 2021, a total of <u>233,767</u> Returning Overseas Filipinos (ROFs) were tested thru RT-PCR, on the 6th day of their quarantine period.

7TH DAY OF SWABBING OPERATIONS: As of 23 September, a total of <u>359,872</u> Returning Overseas Filipinos (ROFs) were tested thru RT-PCR on the 7th day of their quarantine period. Of which, <u>209,969</u> were tested by PCG, <u>33,850</u> were tested by BOQ Clark, <u>36,528</u> were tested by Detoxicare, <u>33,576</u> were tested by PADL, <u>37,019</u> were tested by DOH-RESU 7, <u>266</u> were tested by M. Mariano Memorial Hospital, <u>23,121</u> were tested by Southern Philippine Medical Center, and <u>5,543</u> were tested by BOQ Subic.

QUARANTINE: As of 24 September 2021, a total of <u>22,842</u> ROFs were confirmed positive with COVID-19. Of which, <u>408</u> are admitted at <u>16</u> quarantine facilities, <u>22,412</u> were able to recover and <u>22</u> died.

OSS-MROF BALIK PROBINSYA AND UWIAN NA PROGRAM: As of 24 September 2021, a total of <u>778,161</u> ROFs were assisted back to their home provinces. Of which, <u>304,373</u> were assisted by land, <u>377,696</u> by air, and <u>96,092</u> by sea.

OWWA COVID-19 RELATED ASSISTANCE TO OFWs: From March 2020 to 15 September, 2021, a total of <u>**716,400**</u> OFWs were assisted by OWWA on their "Returned to Home Regions" program and <u>**693,395**</u> OFWs are also assisted through "OFW Kalinga" program.

RETURNING FILIPINOS (REFs) from SABAH: As of 22 May 2021, a total of <u>3,289</u> REFs from Sabah had arrived in the country. While as of 21 June 2021, a total of <u>4,683</u> remaining Filipinos are still in Sabah for transfer.

TRAVEL BANNED COUNTRIES: As of 10 September 2021, the President approved the imposition of travel restrictions on 9 countries under Red List. These includes Azerbaijan, Guadeloupe, Guam, Israel, Kosovo, Montenegro, North Macedonia, Saint Lucia, and Switzerland shall prohibited from entering the country effective 12 September 2021.

Prepared by:

Reviewed by:

(SGD) MS SHARMAIN B. TUYAY Duty Staff (SGD) MR MARVIN T. MANZANO Officer, TG MROF Coordination Center

Approved by:

(SGD) DIR. BERNARDO RAFAELITO R. ALEJANDRO IV, CESO IV Head, TG MROF Coordination Center