

REPUBLIC OF THE PHILIPPINES

NATIONAL DISASTER RISK REDUCTION AND MANAGEMENT COUNCIL

National Disaster Risk Reduction and Management Center, Camp Aguinaldo, Quezon City, Philippines

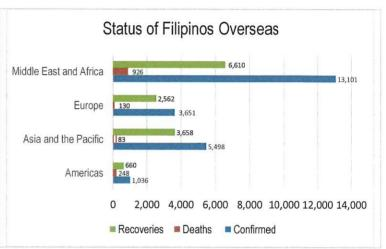
NATIONAL TASK FORCE **CORONAVIRUS DISEASE-2019**

SITUATIONAL REPORT NO. 546

Issued on 1200H, 29 September 2021 Report Coverage: 28 September 2021

GLOBAL SITUATION



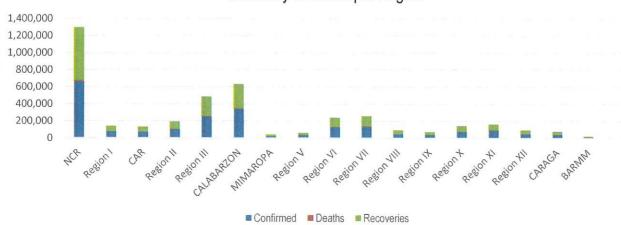


Source: WHO Global Data as of 28 September 2021

PHILIPPINE SITUATION

	TOTAL	NEW	REMARKS
TOTAL CASES	2,535,732	+12,805	
ACTIVE CASES	132,339		5.2% Positivity Rate
DEATHS	38,164	+186	1.51% Case Fatality Rate
RECOVERIES	2,365,229	+12,236	93.3% Case Recovery Rate

Summary of Cases per Region



P-D-I-T-R STRATEGY

With reference to the National Action Plan (NAP) for COVID-19, the National Task Force is intensifying efforts to PREVENT the spread of the COVID-19, TEST individuals, and communities, ISOLATE those that are identified to be confirmed cases, TREAT and provide with appropriate health care, and REINTEGRATE them back to the community.

DETECT

DETECT entails active screening of those presenting with signs and symptoms of COVID-19 in the community as well as other disease surveillance activities. For this purpose, contact tracing teams have been organized and provided with appropriate training. Summary is as follows:



The overall results of contact tracing are summarized as follows:



Source: DILG data as of 28 September 2021

Also, part of DETECT strategy is the enhancement of the COVID-19 testing capacities of the country. For this purpose, testing laboratories are setup and provided with appropriate licensing. The summary is as follows:

280	39
Licensed RT-PCR and GeneXpert Laboratories	Laboratories with Ongoing Licensing Applications

The overall testing results is summarized as follows:

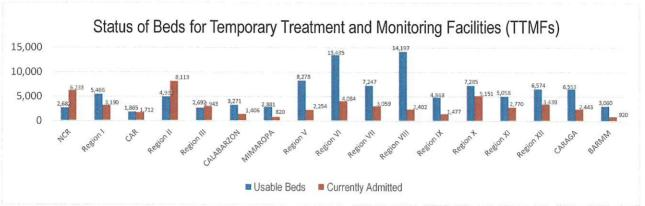
	TOTAL	NEW
TESTS CONDUCTED	21,053,459	+61,970
UNIQUE INDIVIDUALS TESTED	19,784,216	+58,541
POSITIVITY RATE	13.5	9%
BACKLOGS	1,3:	17

To aid in the testing efforts, Mega Swabbing Sites have been established. The outputs of the Mega Swabbing Sites are as follows:

	TOTAL	NEW
ACT MOBILE TEAM	389,564	1-
MOA ARENA	382,356	[-
NINOY AQUINO STADIUM	401,454	1 -
PHILIPPINE SPORTS ARENA	569,402	1-

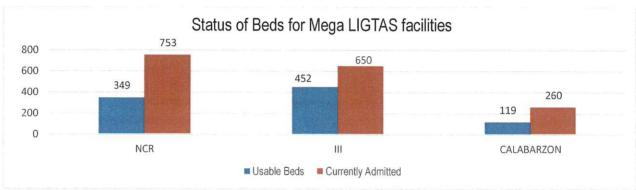
ISOLATE

Isolate involves implementation of measures to separate those identified as exposed and confirmed cases and provide medical interventions to further prevent the spread of the disease. This strategy involves setting up of Temporary Treatment and Monitoring Facilities (TTMFs). The summary of TTMFs established is as follows:



Source: DOH as of 07 September 2021

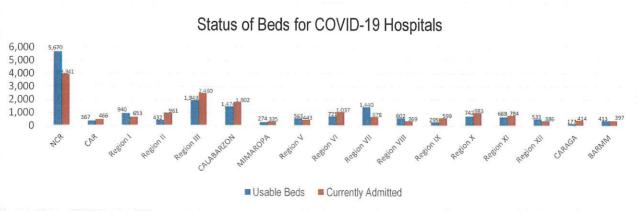
Aside from the TTMFs, Mega LIGTAS facilities have also been established. The summary of occupancies for the Mega LIGTAS facilities is as follows:



Source: DOH as of 07 September 2021

TREAT

For the TREAT strategy, One Hospital Command has been established to facilitate a centralized referral system. Further, wards, isolation, and intensive care units are in operation to provide treatment services for COVID-19 positives. The occupancy rate for all beds dedicated to COVID-19 (Ward, Isolation, Intensive Care) among reporting hospitals is summarized as follows.



Source: DOH as of 07 September 2021

DONATIONS MONITORING

In terms of resources, the following is the summary of total domestic and international donations received by the Philippine government, particularly various medical supplies, monitored by OCD in compliance with the Administrative Order No. 27, s. 2020, signed by the President of the Philippines on 31 March 2020.

11,859 609
Total Domestic Donations Total International Donations

MANAGEMENT OF RETURNING OVERSEAS FILIPINOS

Returning Overseas Filipinos are provided with assistance by facilitating their arrival from different points of origin abroad until their return to their respective homes, and attend to their medical and social needs, in order to give them comfort, ensure their safety, and prevent the spread of COVID-19. The following is the summary of ROFs

1,506,878

Total ROFs Arrivals

780,523

Total Hatid Probinsya Services Provided

For the Chairperson, NDRRMC:

UNDERSECRETARY RICARDO B JALAD

Executive Director, NDRRMC and Administrator, OCD

REFERENCES: Reports from

World Health Organization Office of Civil Defense

Department of Health

Department of the Interior and Local Government

Department of Foreign Affairs

ANNEXES:

Community Quarantine Declaration per Region Breakdown of Returning Overseas Filipinos

NOTE:

Other reports are available upon request



Republic of the Philippines INTER-AGENCY TASK FORCE FOR THE MANAGEMENT OF EMERGING INFECTIOUS DISEASE NATIONAL TASK FORCE - COVID-19 TASK GROUP RESOURCE MANAGEMENT AND LOGISTICS



Situation Report As of 28 September 2021

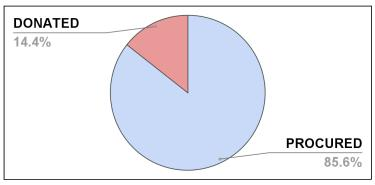
I. DOH-OCD DISTRIBUTION OF SUPPLIES

PARTICULARS	DISPATCHED (PROCURED)	DISPATCHED (DONATED)	DISPATCHED (TOTAL)
Protective Gown	5,509,879	181,635	5,691,514
Protective Suit (Clothing)	5,969,794	213,305	6,183,099
Masks (Surgical)	23,112,079	8,417,576	31,529,655
Head Cover	5,952,274	35,250	5,987,524
Shoe Cover	6,321,149	82,620	6,403,769
Gloves (Surgical)	14,307,812	1,175,900	15,483,712
Goggles	1,050,811	284,498	1,335,309
Masks (N95)	6,224,329	432,025	6,656,354
Masks (KN95)	2,986,742	793,648	3,780,390
Face Shield	4,797,169	439,507	5,236,676
Non-Invasive Ventilator	0	30	30
Alcohol (500ml)	12,608	46,832	59,440

Most distributed medical supply (Procured)	Surgical Mask (23,112,079) pieces
Most distributed medical supply (Donated)	Surgical Mask (8,417,576) pieces
Average Dispatch Percentage (Combined)	96.53%

II. SUMMARY OF PROCURED AND DONATED ITEMS

Total Items	113,587,965 individual
Dispatched	pieces
Total Procured	97,222,814 individual
Items Dispatched	pieces
Total Donated	16,365,151 individual
Items Dispatched	pieces



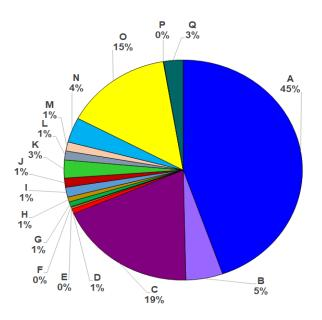
III. STATUS OF PROCURED COVID-19 ANTIGEN KITS

BATCH	TOTAL PROCURED	TOTAL DISPATCHED	BALANCE
DATCH 1 (ADDOTT)	E00 000	493,325	6,675
BATCH 1 (ABBOTT)	500,000	98.67%	1.34%
DATCH 2 (SD BIOSENSOR)	ΓΟ ΟΟΟ	29,275	20,725
BATCH 2 (SD BIOSENSOR)	50,000	58.55%	41.45%

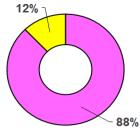
A. Financial Donations Received by OCD

			P 16,901,934.27			
	В	ANONYMOUS	P 1,903,100.00			
	С	ВЈМР	P 7,151,337.94			
	D	DBM	P 273,170.00			
	E	DENR	P 88,500.00			
	F	DILG	P 45,000.00			
	G	DOE	P 273,165.10			
	Н	DOJ	P 273,165.00			
	1	MALACAÑANG	P 546,330.20			
	J	MMDA	P 510,000.00			
	K	NICA	P 1,000,000.00			
	L	NSC	P 500,000.00			
	М	OCD	P 499,700.00			
	Ν	PHILIPPINE MARINE	P 1,390,350.00			
	0	PHILIPPINE NAVY	P 5,506,950.00			
	Р	PRIVATE DONATIONS	P 15,000.00			
	Q	TRANSGLOBAL CONSOLIDATIONS	P 1,000,000.00			
DOME	STI	C CASH DONATIONS RECEIV	/ED BY OCD			

РНР 37,877,702.51



B. Summary of Utilization for Cash Donations (as of 20 April 2021)



Total Cash Donations Received by OCD	Php 37,877.702.51
Cash Donations Utilized	Php 33,279,155.13
Funds Available	Php 4,583,547.38

C. Donations Summary

PARTICULARS	DOMESTIC DONATION	INTERNATIONAL DONATION	GRAND TOTAL
MEDICAL SUPPLIES AND EQUIPMENT	8314	555	8869
WATER AND FOOD ITEMS	1753	2	1755
NON-FOOD ITEMS	1289	32	1321
SERVICES	164	4	168
CASH	163	-	163
VARIOUS DONATIONS	129	12	141
OTHERS	37	-	37
VACCINES	7	4	11
RENTALS	3	-	3
TOTAL	11859	609	12468

Prepared by: Reviewed by:

(SGD) JOEL G EUGENIO Duty Staff (SGD) JOSE ANGELO A MANGAOANG Officer-on-duty

Approved by:

(SGD) DIRECTOR BERNARDO RAFAELITO R ALEJANDRO IV, CESO IV, MNSA

Head, Task Group Resource Management and Logistics



Republic of the Philippines INTER-AGENCY TASK FORCE FOR THE MANAGEMENT OF EMERGING INFECTIOUS DISEASE NATIONAL TASK FORCE - COVID 19



Task Group on Management of Returning Overseas Filipinos

Summary Report

28 September 2021

1,506,878

OFWs

1,194,414

LAND-BASED

679,148

SEA-BASED

515,266



NON-OFWs

307,664

DECEASED OFs

4,800

OSS-MROF BALIK PROBINSYA AND UWIAN NA PROGRAM

TOTAL ASSISTED ROFs: 780,523

AIR

377,696

SEA

96,092

306,735

LAND

OWWA COVID-19 RELATED
ASSISTANCE TO OFWs

RETURNED TO : 672,205 HOME REGIONS

OFW KALINGA: 689,948

TOTAL NO. OF RETURNING FILIPINOS FROM SABAH (As of 22 May 2021)

3,289

TOTAL of ROFs TESTED on the 7TH DAY SWABBING OPERATIONS (14 May - 27 September 2021)

369,992

HEALTH STATUS of ROFs



312





Republic of the Philippines INTER-AGENCY TASK FORCE FOR THE MANAGEMENT OF EMERGING INFECTIOUS DISEASE NATIONAL TASK FORCE AGAINST COVID-19



Task Group on Management of Returning Overseas Filipinos

TG-MROF Daily Operational Report as of 28 September 2021

	TOTAL ARRIVAL ON AIRPORT: 1,437,759														
ROFs	NINOY AQUINO INTERNATIONAL AIRPORT						CLARK MACTAN-CEBU		LAOAG	DAVAO	SUBIC	GRAND TOTAL			
	Terminal 1 (23 April 2020 - 27 September 2021)		(23 April 2020 - (23 April 2020 -		Terminal 3 A (08 July 2020 - (05 .		AIRPORT // (05 June 2020 - (28		AIRPORT (28 June 2020 - (18		AIRPORT	AIRPORT (27 June - 27 Sep. 2021)	AIRPORT (18 June - 27 Sep. 2021)	ARRIVAL OF ROFs	
											(18 June - 27 Sep. 2021)				
	Now	Cumulative	Now	Cumulative	Now	Cumulative	Now	Cumulative	Now	Cumulative	Cumulative	Cumulative	Cumulative	Now	Cumulative
SUBTOTAL	1,263	355,557	730	465,412	495	333,906	425	154,261	397	118,188	266	3,347	6,822	3,439	1,506,878
OFWs	1,095	300,263	382	326,901	303	258,797	357	141,058	287	93,202	251	2,930	6,693	2,553	1,194,414
Land-based	944	212,363	39	212,479	214	140,852	162	70,187	57	34,042	241	2,707	6,277	1,416	679,148
Sea-based	151	87,900	343	114,422	89	117,945	195	70,871	230	59,160	10	223	416	1,137	515,266
NON-OFWs	168	55,294	348	138,511	192	75,109	68	13,203	110	24,986	15	417	129	886	307,664
Deceased OFs	0	4,800												0	4,800

1				TOTA	AL ARRIV	AL ON SE	APORT:	64,319						
ROFs	MA	NILA	CE	BU	su	BIC	BA	TAAN		-TAWI/ OANGA	DAV	/AO	BATAN	IGAS
	Now	Cumulative	Now	Cumulative	Now	Cumulative	Now	Cumulative	Now	Cumulative	Now	Cumulative	Now	Cumulative
SUBTOTAL	56	58,004	10	607	20	989	39	1,061	0	3,289	4	52	0	317
OFWs	56	58,004	10	607	20	989	39	1,061	0	3,289	4	52	0	317
Sea-based	56	58,004	10	607	20	989	39	1,061	0	3,289	4	52	0	317

Sources: 1) OSS Report dated 27 September 2021, 2) BOQ Report No. 496 dated 28 September 2021, 3) BOQ Human Remains Report No. 439 dated 28 September 2021, and 4) OCD BARMM Report dated 22 May 2021.

TESTING (09 May 2020 - 31 January 2021)

				AIRPORTS				
ROFs		NAIA		CLAR	AND THE PERSON AND INCIDENTAL PROPERTY.	AN-CEBU ATIONAL	GRAND TOTAL C	
RUFS	Terminal 1 Terminal 2 Terminal 3		AIRPO	NAME OF TAXABLE PARTY OF TAXABLE PARTY OF TAXABLE PARTY.	PORT	720125 KGI G		
	Cumulative	Cumulativa	Cumulative	Cumula	tive Cun	nulative	Cumulative	
SUBTOTAL	193,297	270,090	186,044	67,02	6 42	2,925	810,139	
RT-PCR (Viral Test)								
Conducted by PCG	170,310	210,044	161,860	67,02	6 42	2,925	702,922	
Arranged by LMA	2,256	2,011	0	0	0		4,267	
Arranged by MARIKINA LGU	20	27	44	0		0		
Arranged by PAMPANGA LGU	907	1,747	592	0	0		3,246	
Conducted by PAGSS/PADL	19,804	0	23,548	0		0		
Conducted by PAL/DETOXICARE	0	. 56,261	0	0		0	56,261	
			\$	SEAPORTS				
ROFs	MANILA	CEBU	SUBIC	BATAAN	TAWI-TAWI/ ZAMBOANGA	DAVAO		
	Cumulative	Cumulative	Cumulative	Cumulative	Cumulative	Cumulative		
SUBTOTAL	47,509	119	438	697	1,986	8		
RT-PCR (Viral Test)								
Conducted by PCG	47,509	119	438	697	1,986	8		

Sources: 1) OSS Report dated 31 January 2021, and 2) BOQ Report No. 258 dated 02 February 2021.

6TH DAY SWABBING OPERATIONS

Agency	GRAND TOTAL OF TESTED ROFs
	Cumulative
SUBTOTAL	233,767
RT-PCR (Viral Test)	
PCG	154,815
BOQ	25,082
DETOXICARE	19,795
PADL	22,727
PRIMERCARE	11,348

Source: 1) OSS Report dated 15 May 2021. (Note: Figures from previous reports may differ due to data verification process.)

7TH DAY SWABBING OPERATIONS (May 14 - September 27, 2021)

		GRAND TOTAL OF					
Agency	NAIA	CLARK	CEBU	LAOAG	DAVAO	SUBIC	TESTED ROFs
120	Cumulative	Cumulative	Cumulative	Cumulative	Cumulative	Cumulative	Cumulative
SUBTOTAL	283,597	38,351	38,987	266	3,121	5,670	369,992
RT-PCR (Viral Test)							
PCG/GOVT LABS	215,201	0	0	0	0	0	215,201
BOQ CLARK	0	34,801	0	0	0	0	34,801
DETOXICARE	36,528	0	0	0	0	0	36,528
PADL	31,868	3,550	0	0	0	0	35,418
DOH-RESU 7	0	0	38,987	0	0	0	38,987
M. MARIANO MEM HOSPITAL	0	0	0	266	0	0	266
SOUTHERN PHIL MED CTR	0	0	0	0	3,121	0	3,121
BOQ SUBIC	0	0	0	0	0	5,670	5,670



Republic of the Philippines INTER-AGENCY TASK FORCE FOR THE MANAGEMENT OF EMERGING INFECTIOUS DISEASE NATIONAL TASK FORCE AGAINST COVID-19



Task Group on Management of Returning Overseas Filipinos

TG-MROF Daily Operational Report as of 28 September 2021

ROFS IN TREATMENT AND MONITORING FACILITIES								ROFs IN ACCOMMODATIO	N ESTABLISHMENTS (AEs)	
No. of QFs	Confirm	ed Positive	Ad	mitted	Red	overed	C	eaths	No. of AEs	Non-OFWs
40	Now	Cumulative	Now	Cumulative	Now	Cumulative	Now	Cumulative		•
16	86	23,035	15	312	241	22,701	0	22	0	U

Source: 1) BOQ Report No. 496 dated 28 September 2021. (Note: Figures from previous reports may differ due to data verification process.)

ROFs ASSISTED THRU THEIR DESTINATION	MODE				
	Air (NAIA T2)	Land (PITX)	Sea (N. Harbor)	GRAND TOTAL	
	Cumulative	Cumulative	Cumulative		
Ī	377,696	306,735	96,092	780,523	

Sources: 1) OSS Report as of 27 September 2021, 2) PITX Report (Uwian Na Program) dated 28 September 2021, and "DOTr (Halid Tulong Program) Report dated 14 May 2021.

*Data starting from June 2 includes LSI and APOR. (Note: Figures from previous reports may differ due to data verification process.) OWWA COVID-19 RELATED ASSISTANCE TO OFWS (March 2020 - September 15, 2021)

Returned to Home Regions	693,395
OFW Kalinga	716,400

Source: 1) OWWA Monitoring Report dated 15 September 2021.

COUN	COUNTRY OF ORIGIN		CAUSE C	F DEATH
COUNTRY	NOW	CUMULATIVE		CUMULATIVE
TOTAL	0	4,800		4,800
Saudi Arabia	0	798	COVID-19	628
USA	0	287	NON COVID-19	4,172
United Arab Emirates	0	149		
Qatar	0	67	1	
Kuwait	0	51		
Others	0	3,448	1	

Source: 1) BOQ Human Remains Report No. 438 dated 27 September 2021. (Note: Figures from previous reports may differ due to data verification process.)

	ETURNING FILIPINOS M SABAH:	3,289
First Batch	July 5, 2020	395
Second Batch	July 29, 2020	394
Third Batch	August 13, 2020	400
Fourth Batch	August 28, 2020	379
Fifth Batch	September 24, 2020	400
Sixth Batch	November 12, 2020	151
Seventh Batch	December 13-20, 2020	Failed deportation due to force majeure
Eighth Batch	March 7, 2021	316
Ninth Batch	April 17, 2021	358
Tenth Batch	May 22, 2021	496

Source: 1) OCD BARMM Report dated 22 May 2021. (Note: Figures from previous reports may differ due to data verification process.)

TRAVEL RESTRICTIONS

COUNTRY	PERIOD		
Azerbaijan			
Guadeluope			
Guam			
Israel			
Kosovo	September 12 - 18, 202		
Montenegro			
North Macedonia			
Saint Lucia			
Switzerland			

Sources: 1) Memo from the ES, OP dated January 5, 8, 12, 15, May 4, 15, June 1, July 14, and July 23, 2021, and 2) IATF Resolution No. 112, 123, 126, 130, 133, 135-C dated August 30, 2021.

Prepared by:

Reviewed by:

Approved by:

(SGD) SH

(SGD) MARVIN T MANZANO
Officer, TG MROF Coordination Center

(SGD) DIR. BERNARDO RAFAELITO RALEJANDRO IV, CESO IV Head, TO MROF Coordination Center

Republic of the Philippines Inter-Agency Task Force FOR THE MANAGEMENT OF EMERGENCY INFECTIOUS DISEASE NATIONAL TASK FORCE COVID-19

Task Group on Management of Returning Overseas Filipinos

NARRATIVE REPORT 28 September 2021

ACTIONS TAKEN: Management of Returning Overseas Filipinos (MROF)

The Task Group on Management of Returning Overseas Filipinos (TG-MROF) was created by the National Incident Command-National Task Force COVID 19 to solely cater to the medical and social needs of Returning Overseas Filipinos (ROFs). The TG-MROF in coordination with various government agencies, private entities, and other task groups created to response with the prevailing crisis, regional task units, and local government agencies that are task to facilitate the safe return of the ROFs back to their home provinces.

Members: DND, DOTr, DOLE, DILG, DFA, DOT, DSWD, DOH, OCD, OWWA, BOQ, CAAP, MARINA, PCG, PNP and AFP

ARRIVALS: As of 27 September 2021, a total of <u>1,506,878</u> Returning Overseas Filipinos (ROFs) arrived at the NAIA Terminals 1, 2, and 3, Clark International Airport, Mactan-Cebu International Airport, Laoag International Airport, South Harbor, Subic, Bataan, Zamboanga, and Batangas Port. Of which, a total of <u>1,194,414</u> are OFWs (<u>679,148</u> are land-based and <u>515,266</u> are sea-based) and <u>307,664</u> are non-OFWs.

A total of <u>4,800</u> deceased ROFs had arrived in the country from 07 July 2020 – 28 September 2021. Of which, <u>628</u> died due to COVID-19.

TESTING: From May 9, 2020 to 31 January 2021, a total of **810,134** ROFs were tested thru RT-PCR.

6TH DAY OF SWABBING OPERATIONS: From 01 February to 13 May 2021, a total of **233,767** Returning Overseas Filipinos (ROFs) were tested thru RT-PCR, on the 6th day of their quarantine period.

7TH DAY OF SWABBING OPERATIONS: As of 27 September, a total of <u>369,992</u> **Returning Overseas Filipinos (ROFs)** were tested thru RT-PCR on the 7th day of their quarantine period. Of which, <u>215,201</u> were tested by PCG, <u>34,801</u> were tested by BOQ Clark, <u>36,528</u> were tested by Detoxicare, <u>35,418</u> were tested by PADL, <u>38,987</u> were tested by DOH-RESU 7, <u>266</u> were tested by M. Mariano Memorial Hospital, <u>3,121</u> were tested by Southern Philippine Medical Center, and <u>5,670</u> were tested by BOQ Subic.

QUARANTINE: As of 28 September 2021, a total of <u>23,035</u> ROFs were confirmed positive with COVID-19. Of which, <u>312</u> are admitted at <u>16</u> quarantine facilities, <u>22,701</u> were able to recover and <u>22</u> died.

OSS-MROF BALIK PROBINSYA AND UWIAN NA PROGRAM: As of 27 September 2021, a total of <u>780,523</u> ROFs were assisted back to their home provinces. Of which, <u>306,735</u> were assisted by land, <u>377,696</u> by air, and <u>96,092</u> by sea.

OWWA COVID-19 RELATED ASSISTANCE TO OFWs: From March 2020 to 15 September, 2021, a total of <u>716,400</u> OFWs were assisted by OWWA on their "Returned to Home Regions" program and <u>693,395</u> OFWs are also assisted through "OFW Kalinga" program.

RETURNING FILIPINOS (REFs) from SABAH: As of 22 May 2021, a total of <u>3,289</u> REFs from Sabah had arrived in the country. While as of 21 June 2021, a total of <u>4,683</u> remaining Filipinos are still in Sabah for transfer.

TRAVEL BANNED COUNTRIES: As of 10 September 2021, the President approved the imposition of travel restrictions on 9 countries under Red List. These includes Azerbaijan, Guadeloupe, Guam, Israel, Kosovo, Montenegro, North Macedonia, Saint Lucia, and Switzerland shall prohibited from entering the country effective 12 September 2021.

Prepared by:

(SGD) MS SHARMAIN B. TUYAY

Reviewed by:

(light amba)

(SGD) MR MARVIN T. MANZANO

Officer, TG MROF Coordination Center

Approved by:

(SGD) DIR. BERNARDO RAFAELITO R. ALEJANDRO IV, CESO IV

Head, TG MROF Coordination Center