

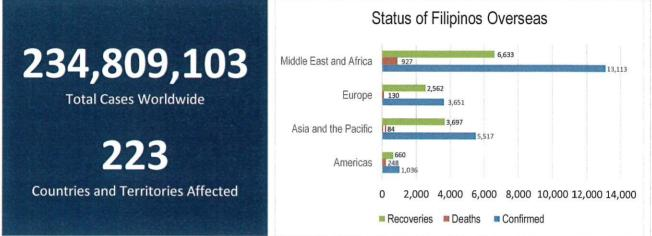
NATIONAL DISASTER RISK REDUCTION AND MANAGEMENT COUNCIL

National Disaster Risk Reduction and Management Center, Camp Aguinaldo, Quezon City, Philippines

NATIONAL TASK FORCE CORONAVIRUS DISEASE-2019 SITUATIONAL REPORT NO. 552

Issued on 1200H, 05 October 2021 Report Coverage: 04 October 2021

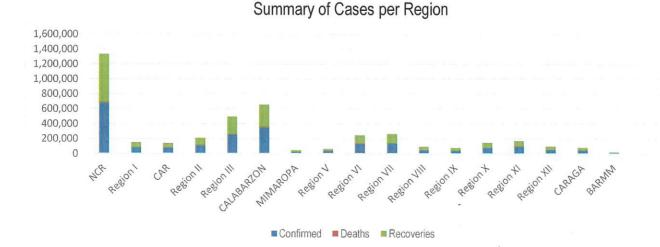
GLOBAL SITUATION



Source: WHO Global Data as of 04 October 2021

PHILIPPINE SITUATION

	TOTAL	NEW	REMARKS
TOTAL CASES	2,613,070	+9,055	
ACTIVE CASES	103,077		3.9% Positivity Rate
DEATHS	38,828	-	1.49% Case Fatality Rate
RECOVERIES	2,471,165	+12,134	94.6% Case Recovery Rate



P-D-I-T-R STRATEGY

With reference to the National Action Plan (NAP) for COVID-19, the National Task Force is intensifying efforts to PREVENT the spread of the COVID-19, TEST individuals, and communities, ISOLATE those that are identified to be confirmed cases, TREAT and provide with appropriate health care, and REINTEGRATE them back to the community.

DETECT

DETECT entails active screening of those presenting with signs and symptoms of COVID-19 in the community as well as other disease surveillance activities. For this purpose, contact tracing teams have been organized and provided with appropriate training. Summary is as follows:



The overall results of contact tracing are summarized as follows:



Source: DILG data as of 01 October 2021

Also, part of DETECT strategy is the enhancement of the COVID-19 testing capacities of the country. For this purpose, testing laboratories are setup and provided with appropriate licensing. The summary is as follows:

39
ries with Ongoing Licensing Applications
01

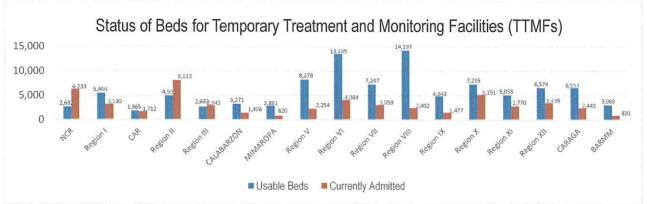
	TOTAL	NEW
TESTS CONDUCTED	21,462,557	+42,607
UNIQUE INDIVIDUALS TESTED	20,167,143	+ 40,159
POSITIVITY RATE	13.71%	
BACKLOGS	1,601	

To aid in the testing efforts, Mega Swabbing Sites have been established. The outputs of the Mega Swabbing Sites are as follows:

	TOTAL	NEW
ACT MOBILE TEAM	410,696	-
MOA ARENA	390,216	-
NINOY AQUINO STADIUM	412,273	1-
PHILIPPINE SPORTS ARENA	582,162	-

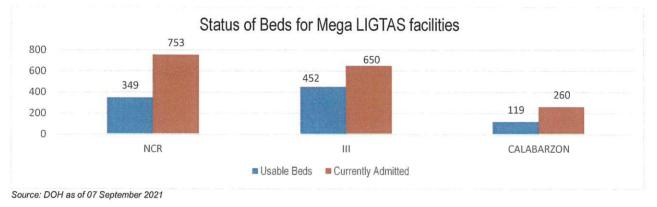
ISOLATE

Isolate involves implementation of measures to separate those identified as exposed and confirmed cases and provide medical interventions to further prevent the spread of the disease. This strategy involves setting up of Temporary Treatment and Monitoring Facilities (TTMFs). The summary of TTMFs established is as follows:



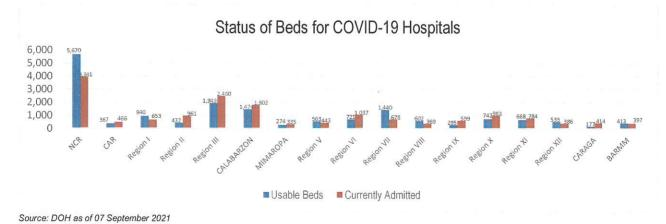
Source: DOH as of 07 September 2021

Aside from the TTMFs, Mega LIGTAS facilities have also been established. The summary of occupancies for the Mega LIGTAS facilities is as follows:



TREAT

For the TREAT strategy, One Hospital Command has been established to facilitate a centralized referral system. Further, wards, isolation, and intensive care units are in operation to provide treatment services for COVID-19 positives. The occupancy rate for all beds dedicated to COVID-19 (Ward, Isolation, Intensive Care) among reporting hospitals is summarized as follows.



DONATIONS MONITORING

In terms of resources, the following is the summary of total domestic and international donations received by the Philippine government, particularly various medical supplies, monitored by OCD in compliance with the Administrative Order No. 27, s. 2020, signed by the President of the Philippines on 31 March 2020.



MANAGEMENT OF RETURNING OVERSEAS FILIPINOS

Returning Overseas Filipinos are provided with assistance by facilitating their arrival from different points of origin abroad until their return to their respective homes, and attend to their medical and social needs, in order to give them comfort, ensure their safety, and prevent the spread of COVID-19. The following is the summary of ROFs

1,528,796	795,155
Total ROFs Arrivals	Total Hatid Probinsya Services Provided
	For the Chairperson, NDRRMC: UNDERSECRETARY RICARDO B JALAD Executive Director, NDRRMC and Administrator, OCD
REFERENCES: Reports from World Health Organization	ANNEXES:
Office of Civil Defense Department of Health	Community Quarantine Declaration per Region Breakdown of Returning Overseas Filipinos
Department of the Interior and Local Government	NOTE:
Department of Foreign Affairs	Other reports are available upon request



Republic of the Philippines INTER-AGENCY TASK FORCE FOR THE MANAGEMENT OF EMERGING INFECTIOUS DISEASE NATIONAL TASK FORCE - COVID-19 TASK GROUP RESOURCE MANAGEMENT AND LOGISTICS



Situation Report As of 04 October 2021

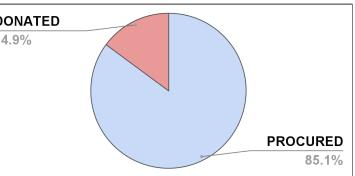
I. DOH-OCD DISTRIBUTION OF SUPPLIES

PARTICULARS	DISPATCHED (PROCURED)	DISPATCHED (DONATED)	DISPATCHED (TOTAL)
Protective Gown	5,509,879	181,635	5,691,514
Protective Suit (Clothing)	5,969,794	213,305	6,183,099
Masks (Surgical)	23,212,079	8,417,576	31,629,655
Head Cover	5,952,274	35,250	5,987,524
Shoe Cover	6,321,149	82,620	6,403,769
Gloves (Surgical)	14,307,812	1,175,900	15,483,712
Goggles	1,050,811	284,498	1,335,309
Masks (N95)	6,224,329	432,025	6,656,354
Masks (KN95)	2,986,742	793,648	3,780,390
Face Shield	4,797,169	439,507	5,236,676
Non-Invasive Ventilator	0	30	30
Alcohol (500ml)	12,608	46,832	59,440

Most distributed medical supply (Procured)	Surgical Mask (23,212,079) pieces
Most distributed medical supply (Donated)	Surgical Mask (8,417,576) pieces
Average Dispatch Percentage (Combined)	96.56%

II. SUMMARY OF PROCURED AND DONATED ITEMS

		D
Total Items	114,301,595 individual	14
Dispatched	pieces	II -
Total Procured	97,322,814 individual	1
Items Dispatched	pieces	
Total Donated	16,978,781 individual	1
Items Dispatched	pieces	



III. STATUS OF PROCURED COVID-19 ANTIGEN KITS

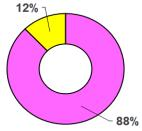
BATCH	TOTAL PROCURED	TOTAL DISPATCHED	BALANCE
	F00.000	493,325	6,675
BATCH 1 (ABBOTT)	500,000	98.67%	1.34%
BATCH 2 (SD BIOSENSOR)	E0.000	29,275	20,725
BAICH 2 (SD BIOSENSOR)	50,000	58.55%	41.45%

IV. DONATIONS MONITORING (as of 20 April 2021)

Q	TRANSGLOBAL CONSOLIDATIONS	P 1,000,000.00	G1%
O P	PHILIPPINE NAVY PRIVATE DONATIONS	P 5,506,950.00 P 15,000.00	H 1%
Ν	PHILIPPINE MARINE	P 1,390,350.00	1%
М	OCD	P 499,700.00	
L	NSC	P 500,000.00	1%
К	NICA	P 1,000,000.00	J ^{3%}
J	MMDA	P 510,000.00	ĸ
1	MALACAÑANG	P 546,330.20	
н	DOJ	P 273,165.00	
G	DOE	P 273,165.10	м
F	DILG	P 45,000.00	4%
E	DENR	P 88,500.00	
D	DBM	P 273,170.00	
B	ANONYMOUS BJMP	P 1,903,100.00 P 7,151,337.94	0 0% 3% 15% /
	AFP	P 16,901,934.27	PQ 00%_3%

A. Financial Donations Received by OCD

B. Summary of Utilization for Cash Donations (as of 20 April 2021)



Total Cash Donations Received by OCD	Php 37,877.702.51
Cash Donations Utilized	Php 33,279,155.13
Funds Available	Php 4,583,547.38

C. Donations Summary

PARTICULARS	DOMESTIC DONATION	INTERNATIONAL DONATION	GRAND TOTAL
MEDICAL SUPPLIES AND EQUIPMENT	8314	555	8869
WATER AND FOOD ITEMS	1753	2	1755
NON-FOOD ITEMS	1289	32	1321
SERVICES	164	4	168
CASH	163	-	163
VARIOUS DONATIONS	129	12	141
OTHERS	37	-	37
VACCINES	7	4	11
RENTALS	3	-	3
TOTAL	11859	609	12468

Prepared by:

(SGD) JOEL G. EUGENIO Duty Staff

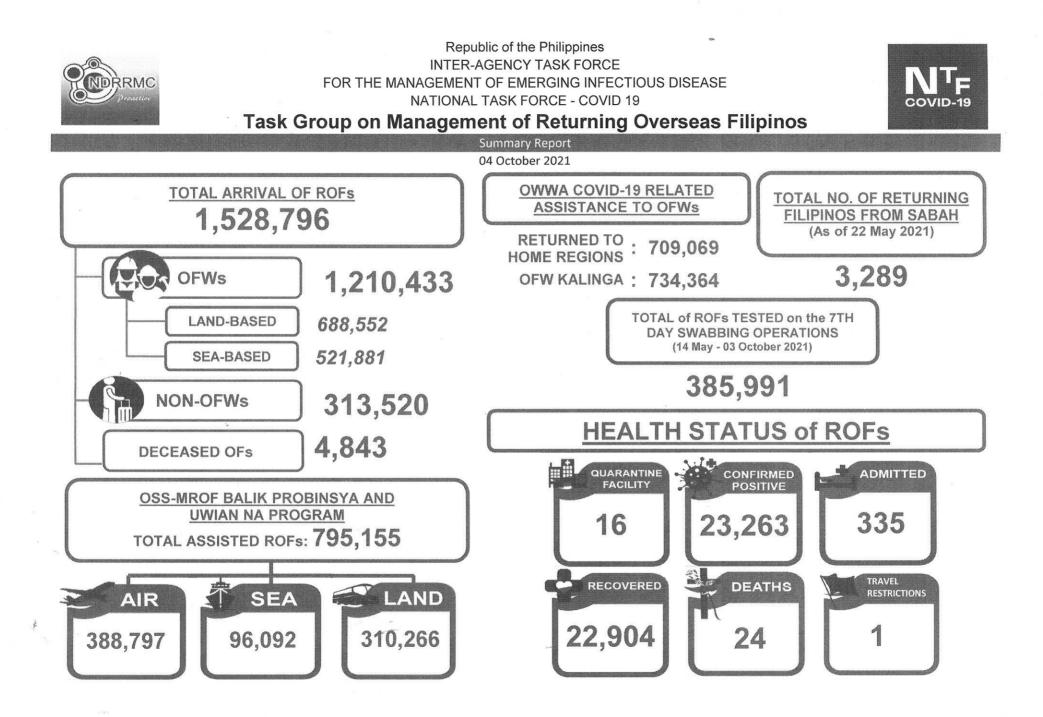
Reviewed by

1. ,

(SGD) JOSE ANGELO A MANGAOANG Officer-on-duty

Approved by:

(SGD) DIRECTOR BERNARDO RAFAELITO R ALEJANDRO IV, CESO IV, MNSA Head, Task Group Resource Management and Logistics





Republic of the Philippines INTER-AGENCY TASK FORCE FOR THE MANAGEMENT OF EMERGING INFECTIOUS DISEASE NATIONAL TASK FORCE AGAINST COVID-19 Task Group on Management of Returning Overseas Filipinos



TG-MROF Daily Operational Report as of 04 October 2021

SUBTOTAL

SUBTOTAL

OFWs

ROFs				TOT	AL ARRI	VAL ON AI	RPORT:	1,459,289							
	NINOY AQUINO INTERNATIONAL AIRPORT						CLARK		MACTAN-CEBU INTERNATIONAL		LAOAG	DAVAO	SUBIC	GRAND TOTAL	
	Terminal 1 (23 April 2020 - 04 October 2021)		Terminal 2 (23 April 2020 - 04 October 2021)		Terminal 3 (08 July 2020 - 04 October 2021)		AIRPORT (05 June 2020 - 04 October 2021)		AIRPORT (28 June 2020 - 04 October 2021)		AIRPORT (18 June - 04 October 2021)	AIRPORT (27 June - 04 October 2021)	AIRPORT (18 June - 04 Oct. 2021)	ARRIVAL OF ROFS	
	SUBTOTAL	341	361,269	1,141	470,568	522	338,050	476	156,155	394	121,351	266	3,945	7,685	3,179
OFWs	242	305,110	531	329,687	311	261,250	411	142,741	329	95,713	251	3,490	7,527	2,129	1,210,433
Land-based	176	216,599	51	213,033	186	142,328	266	71,228	146	34,941	241	3,112	7,070	825	688,552
Sea-based	66	88,511	480	116,654	125	118,922	145	71,513	183	60,772	10	378	457	1,304	521,881
NON-OFWs	99	56,159	610	140,881	211	76,800	65	13,414	65	25,638	15	455	158	1,050	313,520
Deceased OFs	7	4,843	- in the second s	and the second										7	4,843
ROFs	TOTAL ARRIVAL ON SEAPORT: 64,664														
	MA	NILÁ	CE	BU	SUBIC		BATAAN		TAWI-TAWI/ ZAMBOANGA		DAVAO		BATANGAS		
H		0	Maria	Ormulation	Marin	Oumulating	Mour	Cumulativa	Mour	Cumulatina	Manu	Cumulativa	Now	Cumulative	

1,085

1,085

3,289

3,289

0

0

52

52

0

0

0

0

0

317

317

317

1,020 612 1,020 20 1,085 0 3,289 0 52 285 58,289 0 0 Sea-based es: 1) OSS Report dated 03 October 2021, 2) BOQ Report No. 502 dated 04 October 2021, 3) BOQ Human Re out No. 445 dated 04 October 2021, and 4) OCD BARMM Re ort dated 22 May 2021

1,020

20

20

0

0

1,986

8

8

TESTING (09 May 2020 - 31 January 2021)

285

285

58,289

58,289

				AIRPORTS					
ROFs		NAIA		CLARK INTERNATIONAL AIRPORT Cumulative		MACTAN-CEBU INTERNATIONAL AIRPORT Cumulative		GRAND TOTAL OF TESTED ROFs	
Rors	Terminal 1	Terminal 2	Terminal 3						
-	Cumulative	Cumulative	Cumulative					Cumulative	
SUBTOTAL	193,297	270,090	186,044	67,02	26	4:	2,925	810,139	
RT-PCR (Viral Test)									
Conducted by PCG	170,310	210,044	161,860	67,02	6	4:	2,925	702,922	
Arranged by LMA	2,256	2,011	0	0			0	4,267	
Arranged by MARIKINA LGU	20	27	44	0			0	91	
Arranged by PAMPANGA LGU	907	1,747	592	0			0	3,246	
Conducted by PAGSS/PADL	19,804	0	23,548	0			0	43,352	
Conducted by PAL/DETOXICARE	0	56,261	0	0			0	56,261	
ROFs	MANILA	CEBU	SUBIC	BATAAN	TAWI-TAWI/ ZAMBOANGA		DAVAO		
	Cumulative	Cumulative	Cumulative	Cumulative	Cumul	etive	Cumulative		

697

612

612

0

0

RT-PCR (Viral Test) Conducted by PCG 47,509 119 438 697 1,986

438

119

Sources: 1) OSS Report dated 31 January 2021, and 2) BOQ Report No. 258 dated 02 February 2021

47,509

GRAND TOTAL OF TESTED ROFs
Cumulative
233,767
154,815
25,082
19,795
22,727
11,348

Source: 1) OSS Report dated 15 May 2021. (Note: Figures from previous reports may differ due to data verification process.)

			A	IRPORTS			GRAND TOTAL OF
Agency	NAIA	CLARK	CEBU	LAOAG Cumulative	DAVAO	SUBIC	TESTED ROFs
	Cumulative	Cumulative	Cumulative		Cumulative	Cumulative	Cumulative
SUBTOTAL	293,498	40,293	42,177	266	3,347	6,772	385,991
RT-PCR (Viral Test)		1			1		
PCG/GOV'T LABS	222,446	0	0	0	0	0	222,446
BOQ CLARK	0	36,536	0	0	0	0	36,174
DETOXICARE	36,528		0	0	0	0	36,528
PADL	34,524	3,757	0	0	0	0	38,281
DOH-RESU 7	0	0	42,177	0	0	0	42,177
M. MARIANO MEM HOSPITAL	0	0	0	266	0	0	266
SOUTHERN PHIL MED CTR	0	0	0	0	3,347	0	3,347
BOQ SUBIC	0	0	0	0	0	6,772	6,772

Source: 1) OSS Report dated 03 October 2021. (Note: Figures from previous reports may differ due to data verification process.)



Republic of the Philippines INTER-AGENCY TASK FORCE FOR THE MANAGEMENT OF EMERGING INFECTIOUS DISEASE NATIONAL TASK FORCE AGAINST COVID-19



Task Group on Management of Returning Overseas Filipinos

TG-MROF Daily Operational Report as of 04 October 2021

	ROF	IN TREAT	MENTA	ND MONIT	ORING	ACILITIES			ROFs IN ACCOMMODAT	ION ESTABLISHMENTS (AEs)
No, of QFs		d Positive		nitted		overed		aths	No. of AEs	Non-OFWs
	Now	Cumulative	Now	Cumulative	Now	Cumulative	Now Cumulative			
16	26	23,263	0	335	28	22,904	0	24	0	0
urce: 1) BOQ Report N	lo. 502 dated		(Note: Figure	es from previous r	eports may a	liffer due to data v	erification pro	cess.)		
OSS-MRC	F BAL	IK PRO	BINSY	A & UW	AN N/		RAM (May 25, 2020	- October 3, 2021)	
		MODE		NSPORTA	TION	T				
ROFs ASSISTED THRU THEIR DESTINATION			Land (PITX) Cumulative 310,266		Sea (N. Harbor) Cumulative 96,092		GRAND TOTAL			
DEGINATION										
ources: 1) OSS Report				Accession of the second se			OTr (Hatid Tul	ong Program) Report	dated 14 May 2021.	
ata starting from June	2 includes LSI	and APOR. (No	te: Figures fro	om previous repor	ts may differ	due to data verific	cation process	.)		
OWWA C	OVID-	19 REL/	ATED /	ASSISTA	NCE 1	ro ofw	S (March		ther 15, 2021)	
Return	ed to Hon	e Regions			709,290					
	OFW Kali	nga			734,364					
urce: 1) OWWA Monite	oring Report d	ated 26 Septemb	er 2021.							
REMAINS										
REMAINS						1	0.00000	NE DEATH		
		NTRY OF					CAUSE	OF DEATH	n err	
COUNTR	Y	NO		CUMUL				CUMULAT	IVE	
TOTAL	1	7		4,84	and the second	0.01/1		4,843		
Saudi Aral	bia	0		798		COVIL	1.1 50/10	628		
USA	-	0		28		NON CO	VID-19	4,215		
United Arab Er	nirates	0		149	-					
		0		67						
Qatar		14				1				
Kuwait		0		51		1				
Kuwait Others		7		3,49	91					
Kuwait		7		3,49	91	bus reports may d	iffer due to da	ta verification process	s.)	
Kuwait Others	Remains Repo	7 rt No. 445 dated	04 October 2	3,49 021. (Note: Figure)1 s from previo	bus reports may d	iffer due to da	ta verification process	.)	
Kuwait Others ource: 1) BOQ Humen H RETURNI	Remains Repo	7 rt No. 445 dated	04 October 2 FROM	3,49 021. (Note: Figure ISABAH)1 s from previo		iffer due to da	ta verification process)	
Kuwait Others Durce: 1) BOQ Human H RETURNI TOTAL N	Remains Repo NG FIL IO. OF RI FROM	7 ht No. 445 dated IPINOS ETURNING 1 SABAH:	04 October 2 FROM FILIPIN	3,49 021. (Note: Figure I SABAH OS)1 s from previo	3,289	iffer due to da	ta verification process	-)	
Kuwait Others wree: 1) BOQ Human H RETURNI TOTAL N First Bate	Remains Repo NG FIL IO. OF R FROM	7 nt No. 445 deted IPINOS ETURNING 1 SABAH: J	04 October 2 FROM FILIPIN uly 5, 202	3,49 021. (Note: Figure ISABAH OS 0)1 s from previo	3,289 395	iffer due to de	ta verification process	÷J	
Kuwait Others Durce: 1) BOQ Human H RETURNI TOTAL N	Remains Repo NG FIL IO. OF R FROM	7 nt No. 445 deted IPINOS ETURNING 1 SABAH: J	04 October 2 FROM FILIPIN	3,49 021. (Note: Figure ISABAH OS 0)1 s from previo	3,289 395 394	iffer due to de	ta verification process	-) 	
Kuwait Others Durce: 1) BOQ Human H RETURNI TOTAL N First Batc	Remains Repo NG FIL IO. OF RI FROM h	7 rt No. 445 dated IPINOS ETURNING I SABAH: JU	04 October 2 FROM FILIPIN uly 5, 202	3,49 021. (Note: Figure I SABAH OS 0 20)1 s from previo	3,289 395	iffer due to de	ta verification process	-) 	
Kuwait Others Durce: 1) BOQ Human H RETURNI TOTAL N First Batc Second Ba	Remains Repo NG FIL IO. OF R FROM h tch	7 rt No. 445 dated IPINOS ETURNING 1 SABAH: Ju Ju	04 October 2 FROM FILIPIN uly 5, 202 Ily 29, 202	3,45 021. (Note: Figure I SABAH OS 0 20 020)1 s from previo	3,289 395 394	iffer due to da	ta verification process	-) 	

Sixth Batch November 12, 2020 151 Failed deportation due to force Seventh Batch December 13-20, 2020 majeure Eighth Batch March 7, 2021 316 Ninth Batch April 17, 2021 358 Tenth Batch May 22, 2021 496 As of June 21, 2021, 4,683 remaining Filipinos are still in Sabah for transfer.

Source: 1) OCD BARMM Report dated 22 May 2021. (Note: Figures from previous reports may differ due to data verification process

COUNTRIES TRAVEL CLASSIFICATION

	GREEN L	IST		YELLOW LIST	RED LIST
American Samoa	Syria	Eritrea	Saba		
Cayman Islands	Tokelau	Nauru	Sint Eustatius]]	
Comoros	Tuvalu	North Korea	Bhutan	7 1	
Falkland Islands (Malvinas)	Yemen	Solomon Islands	Kiribati	7 1	
Mali	Burkina Faso	Tajikistan	Nicaragua	1	
New Zealand	Chad	Tonga	Saint Helena		
Palau	Republic of Congo	Uzbekistan	Sudan	All other countries/territories/	
Saint Pierre and Miquelon	Hungary	Cameroon	Tanzania	jurisdictions not	Bermuda
Taiwan	Federated States of Micronesia	China (Mainland)	Turkmenistan	otherwise listed.	
Cook Islands	Niger	Djibouti		1 1	
Marshall Islands	Poland	Madagascar		1 1	
Niue	Sierra Leone	Montserrat		1	
Samoa	Algeria	Northern Mariana Islands		1	

Sources: 1) IATF Resolution 141-B s. 2021 dated 30 September 2021.

Prepared by:

Reviewed by:

Approved by:

pl. ARIANNE JEWEL G PEROLA Duty Staff



DIR. BERNARDO RAFAEL TO R ALPJANDRO IV, CESO IV, MNSA Head, TG MROF Coordination Center

Republic of the Philippines Inter-Agency Task Force FOR THE MANAGEMENT OF EMERGENCY INFECTIOUS DISEASE NATIONAL TASK FORCE COVID-19 **Task Group on Management of Returning Overseas Filipinos**

NARRATIVE REPORT 04 October 2021

ACTIONS TAKEN: Management of Returning Overseas Filipinos (MROF)

The Task Group on Management of Returning Overseas Filipinos (TG-MROF) was created by the National Incident Command-National Task Force COVID 19 to solely cater to the medical and social needs of Returning Overseas Filipinos (ROFs). The TG-MROF in coordination with various government agencies, private entities, and other task groups created to response with the prevailing crisis, regional task units, and local government agencies that are task to facilitate the safe return of the ROFs back to their home provinces.

Members: DND, DOTr, DOLE, DILG, DFA, DOT, DSWD, DOH, OCD, OWWA, BOQ, CAAP, MARINA, PCG, PNP and AFP

ARRIVALS: As of 03 October 2021, a total of <u>1,528,796</u> Returning Overseas Filipinos (ROFs) arrived at the NAIA Terminals 1, 2, and 3, Clark International Airport, Mactan-Cebu International Airport, Laoag International Airport, South Harbor, Subic, Bataan, Zamboanga, and Batangas Port. Of which, a total of <u>1,210,433</u> are OFWs (<u>688,552</u> are land-based and <u>521,881</u> are sea-based) and <u>313,520</u> are non-OFWs.

A total of <u>4,843</u> deceased ROFs had arrived in the country from 07 July 2020 – 04 October 2021. Of which, <u>628</u> died due to COVID-19.

TESTING: From May 9, 2020 to 31 January 2021, a total of <u>810,134</u> ROFs were tested thru RT-PCR.

6TH DAY OF SWABBING OPERATIONS: From 01 February to 13 May 2021, a total of <u>233,767</u> Returning Overseas Filipinos (ROFs) were tested thru RT-PCR, on the 6th day of their quarantine period.

7TH DAY OF SWABBING OPERATIONS: As of 03 October, a total of <u>385,991</u> Returning Overseas **Filipinos (ROFs)** were tested thru RT-PCR on the 7th day of their quarantine period. Of which, <u>222,446</u> were tested by PCG, <u>36,174</u> were tested by BOQ Clark, <u>36,528</u> were tested by Detoxicare, <u>38,281</u> were tested by PADL, <u>42,177</u> were tested by DOH-RESU 7, <u>266</u> were tested by M. Mariano Memorial Hospital, <u>3,347</u> were tested by Southern Philippine Medical Center, and <u>6,772</u> were tested by BOQ Subic.

QUARANTINE: As of 04 October 2021, a total of <u>23,263</u> ROFs were confirmed positive with COVID-19. Of which, <u>335</u> are admitted at <u>16</u> quarantine facilities, <u>22,904</u> were able to recover and <u>24</u> died.

OSS-MROF BALIK PROBINSYA AND UWIAN NA PROGRAM: As of 02 October 2021, a total of <u>795,155</u> ROFs were assisted back to their home provinces. Of which, <u>310,266</u> were assisted by land, <u>388,797</u> by air, and <u>96,092</u> by sea.

OWWA COVID-19 RELATED ASSISTANCE TO OFWs: From March 2020 to 26 September, 2021, a total of **709,290** OFWs were assisted by OWWA on their "Returned to Home Regions" program and **734,364** OFWs are also assisted through "OFW Kalinga" program.

RETURNING FILIPINOS (REFs) from SABAH: As of 22 May 2021, a total of <u>3,289</u> REFs from Sabah had arrived in the country. While as of 21 June 2021, a total of <u>4,683</u> remaining Filipinos are still in Sabah for transfer.

TRAVEL BANNED COUNTRIES: As of 30 September 2021, the IATF approved the imposition of travel restriction on Bermuda by placing it under the Red List while 48 countries was listed under Green List effective from October 1, 2021 until October 15, 2021.

Prepared by:	\ h	0	
ARIANNEJ	EWEL	へ。 G. PERC	LA
[Duty Sta	aff	

Reviewed by: (SGD) MR MARVIN T. MANZANO Officer, TG MROF Coordination Center

Approved by:

DIR. BERNARDO RAFAELITO R. ALEJANDRO IV, CESO IV, MNSA Head, TG MROF Coordination Center