

NATIONAL DISASTER RISK REDUCTION AND MANAGEMENT COUNCIL

National Disaster Risk Reduction and Management Center, Camp Aguinaldo, Quezon City, Philippines

NATIONAL TASK FORCE CORONAVIRUS DISEASE-2019 SITUATIONAL REPORT NO. 557

Issued on 1200H, 10 October 2021 Report Coverage: 09 October 2021

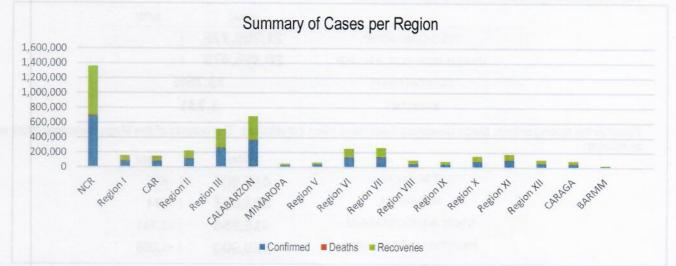
GLOBAL SITUATION



Source: WHO Global Data as of 08 October 2021

PHILIPPINE SITUATION

	TOTAL	NEW	REMARKS
TOTAL CASES	2,666,562	+12,159	
ACTIVE CASES	90,927		3.4% Positivity Rate
DEATHS	39,624	+119	1.49% Case Fatality Rate
RECOVERIES	2,536,011	+27,727	95.1% Case Recovery Rate



P-D-I-T-R STRATEGY

With reference to the National Action Plan (NAP) for COVID-19, the National Task Force is intensifying efforts to PREVENT the spread of the COVID-19, TEST individuals, and communities, ISOLATE those that are identified to be confirmed cases, TREAT and provide with appropriate health care, and REINTEGRATE them back to the community.

DETECT

DETECT entails active screening of those presenting with signs and symptoms of COVID-19 in the community as well as other disease surveillance activities. For this purpose, contact tracing teams have been organized and provided with appropriate training. Summary is as follows:



The overall results of contact tracing are summarized as follows:



Also, part of DETECT strategy is the enhancement of the COVID-19 testing capacities of the country. For this purpose, testing laboratories are setup and provided with appropriate licensing. The summary is as follows:

284	39
Licensed RT-PCR and GeneXpert Laboratories	Laboratories with Ongoing Licensing Applications

The overall testing results is summarized as follows:

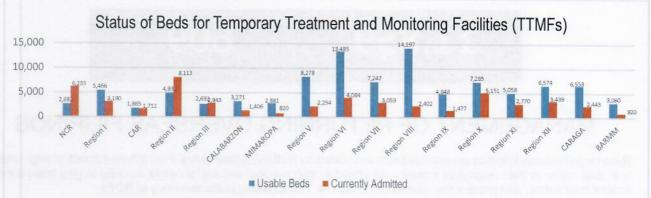
	TOTAL	NEW			
TESTS CONDUCTED	21,783,413	+51,410			
UNIQUE INDIVIDUALS TESTED	20,465,999	+47,993			
POSITIVITY RATE	13.76%				
BACKLOGS	1,020				

To aid in the testing efforts, Mega Swabbing Sites have been established. The outputs of the Mega Swabbing Sites are as follows:

	TOTAL	NEW
ACT MOBILE TEAM	415,906	+891
MOA ARENA	393,053	+584
NINOY AQUINO STADIUM	416,856	+1,741
PHILIPPINE SPORTS ARENA	589,900	+1,008

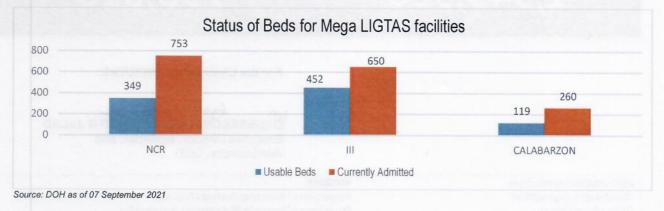
ISOLATE

Isolate involves implementation of measures to separate those identified as exposed and confirmed cases and provide medical interventions to further prevent the spread of the disease. This strategy involves setting up of Temporary Treatment and Monitoring Facilities (TTMFs). The summary of TTMFs established is as follows:



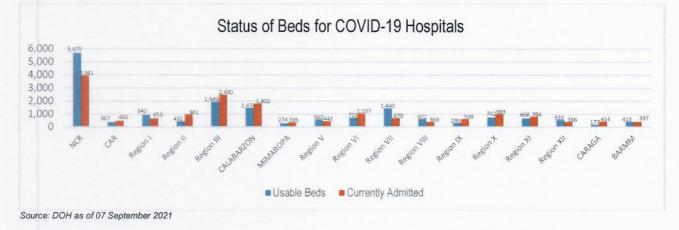
Source: DOH as of 07 September 2021

Aside from the TTMFs, Mega LIGTAS facilities have also been established. The summary of occupancies for the Mega LIGTAS facilities is as follows:



TREAT

For the TREAT strategy, One Hospital Command has been established to facilitate a centralized referral system. Further, wards, isolation, and intensive care units are in operation to provide treatment services for COVID-19 positives. The occupancy rate for all beds dedicated to COVID-19 (Ward, Isolation, Intensive Care) among reporting hospitals is summarized as follows.



DONATIONS MONITORING

In terms of resources, the following is the summary of total domestic and international donations received by the Philippine government, particularly various medical supplies, monitored by OCD in compliance with the Administrative Order No. 27, s. 2020, signed by the President of the Philippines on 31 March 2020.



MANAGEMENT OF RETURNING OVERSEAS FILIPINOS

Returning Overseas Filipinos are provided with assistance by facilitating their arrival from different points of origin abroad until their return to their respective homes, and attend to their medical and social needs, in order to give them comfort, ensure their safety, and prevent the spread of COVID-19. The following is the summary of ROFs

1,545,920

Total ROFs Arrivals

798,016

Total Hatid Probinsya Services Provided

For the Chairperson, NDRRMC:

Synalabu UNDERSECRETARY RICARDO B JALAD

Executive Director, NDRRMC and Administrator, OCD

REFERENCES: Reports from World Health Organization Office of Civil Defense Department of Health Department of the Interior and Local Government Department of Foreign Affairs

Department of Foreign Analis

ANNEXES:

Breakdown of Returning Overseas Filipinos Breakdown of Resource Management and Logistics

NOTE:

Other reports are available upon request



Republic of the Philippines INTER-AGENCY TASK FORCE FOR THE MANAGEMENT OF EMERGING INFECTIOUS DISEASE NATIONAL TASK FORCE - COVID-19 TASK GROUP RESOURCE MANAGEMENT AND LOGISTICS



Situation Report As of 09 October 2021

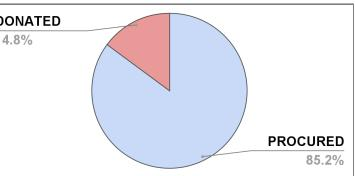
I. DOH-OCD DISTRIBUTION OF SUPPLIES

PARTICULARS	DISPATCHED (PROCURED)	DISPATCHED (DONATED)	DISPATCHED (TOTAL)
Protective Gown	5,509,879	181,635	5,691,514
Protective Suit (Clothing)	5,969,794	213,305	6,183,099
Masks (Surgical)	23,282,079	8,417,576	31,699,655
Head Cover	5,952,274	35,250	5,987,524
Shoe Cover	6,321,149	82,620	6,403,769
Gloves (Surgical)	14,307,812	1,175,900	15,483,712
Goggles	1,050,811	284,498	1,335,309
Masks (N95)	6,224,329	432,025	6,656,354
Masks (KN95)	2,986,742	793,648	3,780,390
Face Shield	4,797,169	439,507	5,236,676
Non-Invasive Ventilator	0	30	30
Alcohol (500ml)	12,608	46,832	59,440

Most distributed medical supply (Procured)	Surgical Mask (23,282,079) pieces
Most distributed medical supply (Donated)	Surgical Mask (8,417,576) pieces
Average Dispatch Percentage (Combined)	96.57%

II. SUMMARY OF PROCURED AND DONATED ITEMS

		D
Total Items	114,375,865 individual	1
Dispatched	pieces	
Total Procured	97,392,814 individual	
Items Dispatched	pieces	
Total Donated	16,983,051 individual	
Items Dispatched	pieces	



III. STATUS OF PROCURED COVID-19 ANTIGEN KITS

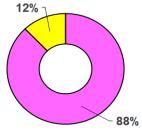
BATCH	TOTAL PROCURED	TOTAL DISPATCHED	BALANCE
	F00.000	493,325	6,675
BATCH 1 (ABBOTT)	500,000	98.67%	1.34%
BATCH 2 (SD BIOSENSOR)	E0.000	29,275	20,725
BAICH 2 (SD BIOSENSOR)	50,000	58.55%	41.45%

IV. DONATIONS MONITORING (as of 20 April 2021)

А	AFP	P 16,901,934.27	P Q
В	ANONYMOUS	P 1,903,100.00	o 0% _3%
С	BJMP	P 7,151,337.94	15%
D	DBM	P 273,170.00	
Е	DENR	P 88,500.00	N .
F	DILG	P 45,000.00	4%
G	DOE	P 273,165.10	M
н	DOJ	P 273,165.00	
1	MALACAÑANG	P 546,330.20	
J	MMDA	P 510,000.00	K
к	NICA	P 1,000,000.00	J 3%
L	NSC	P 500,000.00	1%
М	OCD	P 499,700.00	
N	PHILIPPINE MARINE	P 1,390,350.00	1%
0	PHILIPPINE NAVY	P 5,506,950.00] н_//
Р	PRIVATE DONATIONS	P 15,000.00	1%
Q	TRANSGLOBAL CONSOLIDATIONS	P 1,000,000.00	G_/ 1%
STI	C CASH DONATIONS REC	EIVED BY OCD	
	рнр 37,877,702.	51	0% EI D B 0% 1% C 5% 19%

A. Financial Donations Received by OCD

B. Summary of Utilization for Cash Donations (as of 20 April 2021)



Total Cash Donations Received by OCD	Php 37,877.702.51
Cash Donations Utilized	Php 33,279,155.13
Funds Available	Php 4,583,547.38

C. Donations Summary

PARTICULARS	DOMESTIC DONATION	INTERNATIONAL DONATION	GRAND TOTAL
MEDICAL SUPPLIES AND EQUIPMENT	8314	555	8869
WATER AND FOOD ITEMS	1753	2	1755
NON-FOOD ITEMS	1289	32	1321
SERVICES	164	4	168
CASH	163	-	163
VARIOUS DONATIONS	129	12	141
OTHERS	37	-	37
VACCINES	7	4	11
RENTALS	3	-	3
TOTAL	11859	609	12468

Prepared by:

(SGD) JOEL G. EUGENIO Duty Staff

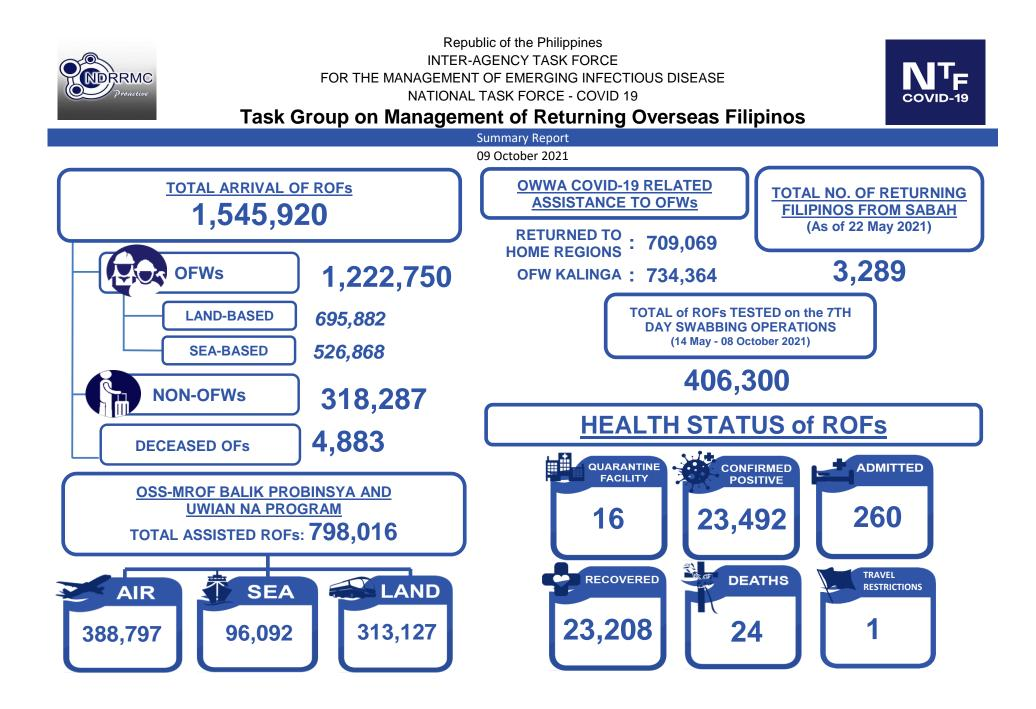
Reviewed by

1. ,

(SGD) JOSE ANGELO A MANGAOANG Officer-on-duty

Approved by:

(SGD) DIRECTOR BERNARDO RAFAELITO R ALEJANDRO IV, CESO IV, MNSA Head, Task Group Resource Management and Logistics





Republic of the Philippines INTER-AGENCY TASK FORCE FOR THE MANAGEMENT OF EMERGING INFECTIOUS DISEASE NATIONAL TASK FORCE AGAINST COVID-19



Task Group on Management of Returning Overseas Filipinos

TG-MROF Daily Operational Report as of 09 October 2021

ARRIVAL	.S														
				тот	AL ARRI	VAL ON A	IRPORT:	1,476,330)						
		NINOY AQUINO INTERNATIONAL AIRPORT					-			MACTAN-CEBU LAOAG		DAVAO	SUBIC		
ROFs	Tern	ninal 1	Terr	ninal 2	Tern	ninal 3		PORT		PORT	AIRPORT	AIRPORT	AIRPORT		
	(23 April 2020 - 08 October 2021)			(23 April 2020 - (08 July 2020 - 08 October 2021) 08 October 2021)			(05 June 2020 - 08 October 2021)		(28 June 2020 - 08 October 2021)		(18 June - 08 October 2021)		(18 June - 08 Oct. 2021)		
	Now	Cumulative	Now	Cumulative	Now	Cumulative	Now	Cumulative	Now	Cumulative	Cumulative	Cumulative	Cumulative	Now	Cumulative
SUBTOTAL	1,137	366,654	1,226	475,554	518	341,012	579	158,048	0	123,165	266	3,945	7,686	3,460	1,545,920
OFWs	1,014	309,789	512	332,396	329	263,181	506	144,335	0	97,073	251	3,490	7,528	2,361	1,222,750
Land-based	874	220,614	80	213,451	185	143,516	395	72,332	0	35,545	241	3,112	7,071	1,534	695,882
Sea-based	140	89,175	432	118,945	144	119,665	111	72,003	0	61,528	10	378	457	827	526,868
NON-OFWs	123	56,865	714	143,158	189	77,831	73	13,713	0	26,092	15	455	158	1,099	318,287
Deceased OFs	13	4,883												13	4,883
				тот	AL ARRI\	AL ON SE	EAPORT:	64,707							
ROFs	MANILA CEBU SUBIC BATAAN TAWI-TAWI/ DAVAO BATANO								GAS						

	ROFs	MA	NILA	CI	EBU	SU	BIC	BA	TAAN		OANGA	DA	VAO	BATAN	GAS
		Now	Cumulative	Now	Cumulative										
	SUBTOTAL	0	58,322	0	622	0	1,020	0	1,085	0	3,289	0	52	0	317
o	₩s	0	58,322	0	622	0	1,020	0	1,085	0	3,289	0	52	0	317
	Sea-based	0	58,322	0	622	0	1,020	0	1,085	0	3,289	0	52	0	317

Sources: 1) OSS Report dated 08 October 2021, 2) BOQ Report No. 507 dated 09 October 2021, 3) BOQ Human Remains Report No. 450 dated 09 October 2021, and 4) OCD BARMM Report dated 22 May 2021.

TESTING	G (09 May	/ 2020 - 31	January	2021)	,,,,		,		
ROFs		NAIA					N-CEBU	GRAND TOTAL O TESTED ROFs	
ROFS	Terminal 1	Terminal 2	Terminal 3	AIRP		INTERNATIONAL AIRPORT Cumulative		LOTED ROPS	
	Cumulative	Cumulative	Cumulative	Cumu	lative			Cumulative	
SUBTOTAL	193,297	270,090	186,044	67,)26	42,	925	810,139	
RT-PCR (Viral Test)									
Conducted by PCG	170,310	210,044	161,860	67,0	026	42,5	925	702,922	
Arranged by LMA	2,256	2,011	0	()	()	4,267	
Arranged by MARIKINA LGU	20	27	44	C.)	C)	91	
Arranged by PAMPANGA LGU	907	1,747	592	C.)	C)	3,246	
Conducted by PAGSS/PADL	19,804	0	23,548	0)	C)	43,352	
Conducted by PAL/DETOXICARE	0	56,261	0	0)	C)	56,261	
			5	SEAPORT	s				
ROFs	MANILA	CEBU	SUBIC	BATAAN		-TAWI/ DANGA	DAVAO		
	Cumulative	Cumulative	Cumulative	Cumulative	Cum	ulative	Cumulative		
SUBTOTAL	47,509	119	438	697	1,9	986	8		
RT-PCR (Viral Test)									
Conducted by PCG	47,509	119	438	697	1,	986	8		

Sources: 1) OSS Report dated 31 January 2021, and 2) BOQ Report No. 258 dated 02 February 2021.

ATH DAY SWARBING OPERATIONS

61H DAY	SWABBING OPERATIONS					
Agency	GRAND TOTAL OF TESTED ROFs					
	Cumulative					
SUBTOTAL	233,767					
RT-PCR (Viral Test)						
PCG	154,815					
BOQ	25,082					
DETOXICARE	19,795					
PADL	22,727					
PRIMERCARE	11,348					

Source: 1) OSS Report dated 15 May 2021. (Note: Figures from previous reports may differ due to data verification process.)

7TH DAY SWABBING OPERATIONS (May 14 - October 8, 2021)

		GRAND TOTAL OF						
Agency	NAIA	CLARK	CEBU	LAOAG	DAVAO	SUBIC	TESTED ROFs	
	Cumulative	Cumulative	Cumulative	Cumulative	Cumulative	Cumulative	Cumulative	
SUBTOTAL	308,369	41,727	44,946	266	3,595	7,397	406,300	
RT-PCR (Viral Test)						•	•	
PCG/GOV'T LABS	235,618	0	0	0	0	0	235,618	
BOQ CLARK	0	37,827	0	0	0	0	37,827	
DETOXICARE	36,528		0	0	0	0	36,528	
PADL	36,223	3,900	0	0	0	0	40,123	
DOH-RESU 7	0	0	44,946	0	0	0	44,946	
M. MARIANO MEM HOSPITAL	0	0	0	266	0	0	266	
SOUTHERN PHIL MED CTR	0	0	0	0	3,595	0	3,595	
BOQ SUBIC	0	0	0	0	0	7,397	7,397	

Source: 1) OSS Report dated 08 October 2021. (Note: Figures from previous reports may differ due to data verification process.)



Republic of the Philippines INTER-AGENCY TASK FORCE FOR THE MANAGEMENT OF EMERGING INFECTIOUS DISEASE NATIONAL TASK FORCE AGAINST COVID-19



Task Group on Management of Returning Overseas Filipinos

TG-MROF Daily Operational Report as of 09 October 2021

QUARAN	TINE										
ROFS IN TREATMENT AND MONITORING FACILITIES ROFS IN ACCOMMODAT										ON ESTABLISHMENTS (AEs)	
No. of QFs Confirm		ed Positive	Adr	nitted	Reco	overed	De	Deaths No. of AEs		Non-OFWs	
16	Now	Cumulative	Now	Cumulative	Now	Cumulative	Now	Cumulative	0	0	
10	11	23,492	0	260	35	23,208	0	24	0		
Source: 1) BOQ Report	purce: 1) BOQ Report No. 507 dated 09 October 2021. (Note: Figures from previous reports may differ due to data verification process.)										
OSS-MRC	OSS-MROF BALIK PROBINSYA & UWIAN NA PROGRAM (May 25, 2020 - October 8, 2021)										

	MOD	E OF TRANSPORT	TION		
ROFs ASSISTED THRU THEIR	Air (NAIA T2)	Land (PITX)	Sea (N. Harbor)	GRAND TOTAL	
DESTINATION	Cumulative	Cumulative	Cumulative		
	388,797	313,127	96,092	798,016	
Sources: 1) OSS Report	as of 08 October 2021, 2) PIT.	X Report (Uwian Na Program)	dated 09 October 2021, and *D	OTr (Hatid Tulong Program) Rep	oort dated 14 May 2021.

*Data starting from June 2 includes LSI and APOR. (Note: Figures from previous reports may differ due to data verification process.)

OWWA COVID-19 RELATED A	ASSISTANCE TO OFW	S (March 2020 - September 15, 2021)
Returned to Home Regions	709,290	
OFW Kalinga	734,364	

OFW Kalinga

Source: 1) OWWA Monitoring Report dated 26 September 2021.

REMAINS OF DECEASED OFs

COU	NTRY OF ORIGIN	CAUSE OF DEATH					
COUNTRY	NOW	CUMULATIVE		CUMULATIVE			
TOTAL	13	4,883		4,883			
Saudi Arabia	0	798	COVID-19	629			
USA	0	287	NON COVID-19	4,254			
United Arab Emirates	0	149					
Qatar	0	67					
Kuwait 0 51							
Others 13 3,531							
Source: 1) BOQ Human Remains Repor	t No. 450 dated 09 October 2	021. (Note: Figures from previo	ous reports may differ due to da	ta verification process.)			

RETURNING FILIPINOS FROM SABAH

	TOTAL NO. OF RETURNING FILIPINOS FROM SABAH:						
First Batch	July 5, 2020	395					
Second Batch	July 29, 2020	394					
Third Batch	August 13, 2020	400					
Fourth Batch	August 28, 2020	379					
Fifth Batch	September 24, 2020	400					
Sixth Batch	November 12, 2020	151					
Seventh Batch	December 13-20, 2020	Failed deportation due to force majeure					
Eighth Batch	March 7, 2021	316					
Ninth Batch	April 17, 2021	358					
Tenth Batch	May 22, 2021	496					
As of June 21, 20	1 4 692 remaining Filipipes are	atill in Sabah for transfor					

As of June 21, 2021, 4,683 remaining Filipinos are still in Sabah for transfer. ation process.) ırce: 1) OCD BA M Report dated 22 May 2021. (Note: Figures from previous reports may differ due to data ve

COUNTRIES TRAVEL CLASSIFICATION

	GREEN L	IST		YELLOW LIST	RED LIST
American Samoa	Syria	Eritrea	Saba		
Cayman Islands	Tokelau	Nauru	Sint Eustatius		
Comoros	Tuvalu	North Korea	Bhutan		
Falkland Islands (Malvinas)	Yemen	Solomon Islands	Kiribati		Bermuda
Mali	Burkina Faso	Tajikistan	Nicaragua		
New Zealand	Chad	Tonga	Saint Helena	A.1	
Palau	Republic of Congo	Uzbekistan	Sudan	All other countries/territories/	
Saint Pierre and Miquelon	Hungary	Cameroon	Tanzania	jurisdictions not	
Taiwan	Federated States of Micronesia	China (Mainland)	Turkmenistan	otherwise listed.	
Cook Islands	Niger	Djibouti			
Marshall Islands	Poland	Madagascar			
Niue	Sierra Leone	Montserrat			
Samoa	Algeria	Northern Mariana Islands			
Class	ification of "Green," "Yell	ow," and "Red" shall be e	effective from 01 Octobe	r 2021 until 15 October 2021	

1) IATE R on 141-B s. 2021 dated 30 Sept mher 202

Prepared by:

Reviewed by:

Approved by:

(SGD) ARIANNE JEWEL G PEROLA Duty Staff

(SGD) MARVIN T MANZANO Officer, TG MROF Coordination Center (SGD) DIR. BERNARDO RAFAELITO R ALEJANDRO IV, CESO IV, MNSA Head, TG MROF Coordination Center

Republic of the Philippines Inter-Agency Task Force FOR THE MANAGEMENT OF EMERGENCY INFECTIOUS DISEASE NATIONAL TASK FORCE COVID-19 Task Group on Management of Returning Overseas Filipinos

NARRATIVE REPORT 09 October 2021

ACTIONS TAKEN: Management of Returning Overseas Filipinos (MROF)

The Task Group on Management of Returning Overseas Filipinos (TG-MROF) was created by the National Incident Command-National Task Force COVID 19 to solely cater to the medical and social needs of Returning Overseas Filipinos (ROFs). The TG-MROF in coordination with various government agencies, private entities, and other task groups created to response with the prevailing crisis, regional task units, and local government agencies that are task to facilitate the safe return of the ROFs back to their home provinces.

Members: DND, DOTr, DOLE, DILG, DFA, DOT, DSWD, DOH, OCD, OWWA, BOQ, CAAP, MARINA, PCG, PNP and AFP

ARRIVALS: As of 08 October 2021, a total of <u>1,545,920</u> **Returning Overseas Filipinos (ROFs)** arrived at the NAIA Terminals 1, 2, and 3, Clark International Airport, Mactan-Cebu International Airport, Laoag International Airport, South Harbor, Subic, Bataan, Zamboanga, and Batangas Port. Of which, a total of <u>1,222,750</u> are **OFWs** (<u>695,882</u> are **land-based** and <u>526,868</u> are **sea-based**) and <u>318,287</u> are **non-OFWs**.

A total of <u>4,883</u> deceased ROFs had arrived in the country from 07 July 2020 – 09 October 2021. Of which, <u>629</u> died due to COVID-19.

TESTING: From May 9, 2020 to 31 January 2021, a total of <u>810,134</u> ROFs were tested thru RT-PCR.

6TH DAY OF SWABBING OPERATIONS: From 01 February to 13 May 2021, a total of <u>233,767</u> Returning Overseas Filipinos (ROFs) were tested thru RT-PCR, on the 6th day of their quarantine period.

7TH DAY OF SWABBING OPERATIONS: As of 08 October, a total of <u>406,300</u> Returning Overseas **Filipinos (ROFs)** were tested thru RT-PCR on the 7th day of their quarantine period. Of which, <u>235,618</u> were tested by PCG, <u>37,827</u> were tested by BOQ Clark, <u>36,528</u> were tested by Detoxicare, <u>40,123</u> were tested by PADL, <u>44,946</u> were tested by DOH-RESU 7, <u>266</u> were tested by M. Mariano Memorial Hospital, <u>3,595</u> were tested by Southern Philippine Medical Center, and <u>7,397</u> were tested by BOQ Subic.

QUARANTINE: As of 09 October 2021, a total of <u>23,492</u> ROFs were confirmed positive with COVID-19. Of which, <u>260</u> are admitted at <u>16</u> quarantine facilities, <u>23,208</u> were able to recover and <u>24</u> died.

OSS-MROF BALIK PROBINSYA AND UWIAN NA PROGRAM: As of 08 October 2021, a total of <u>798,016</u> ROFs were assisted back to their home provinces. Of which, <u>313,127</u> were assisted by land, <u>388,797</u> by air, and <u>96,092</u> by sea.

OWWA COVID-19 RELATED ASSISTANCE TO OFWs: From March 2020 to 26 September, 2021, a total of <u>**709,290**</u> OFWs were assisted by OWWA on their "Returned to Home Regions" program and <u>**734,364**</u> OFWs are also assisted through "OFW Kalinga" program.

RETURNING FILIPINOS (REFs) from SABAH: As of 22 May 2021, a total of <u>3,289</u> REFs from Sabah had arrived in the country. While as of 21 June 2021, a total of <u>4,683</u> remaining Filipinos are still in Sabah for transfer.

TRAVEL BANNED COUNTRIES: As of 30 September 2021, the IATF approved the imposition of travel restriction on Bermuda by placing it under the Red List while 48 countries was listed under Green List effective from October 1, 2021 until October 15, 2021.

Prepared by:

Reviewed by:

(SGD) ARIANNE JEWEL G. PEROLA Duty Staff (SGD) MR MARVIN T. MANZANO Officer, TG MROF Coordination Center

Approved by:

(SGD) DIR. BERNARDO RAFAELITO R. ALEJANDRO IV, CESO IV, MNSA Head, TG MROF Coordination Center