

REPUBLIC OF THE PHILIPPINES

NATIONAL DISASTER RISK REDUCTION AND MANAGEMENT COUNCIL

National Disaster Risk Reduction and Management Center, Camp Aguinaldo, Quezon City, Philippines

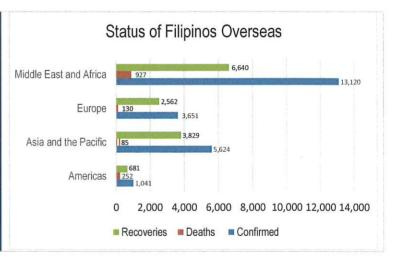
NATIONAL TASK FORCE CORONAVIRUS DISEASE-2019

SITUATIONAL REPORT NO. 562

Issued on 1200H, 15 October 2021 Report Coverage: 14 October 2021

GLOBAL SITUATION



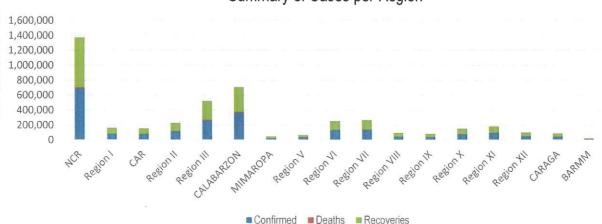


Source: WHO Global Data as of 14 October 2021

PHILIPPINE SITUATION

	TOTAL	NEW	REMARKS
TOTAL CASES	2,705,792	+7,625	
ACTIVE CASES	78,999		2.9% Positivity Rate
DEATHS	40,424	+203	1.49% Case Fatality Rate
RECOVERIES	2,586,369	+13,363	95.6% Case Recovery Rate

Summary of Cases per Region



P-D-I-T-R STRATEGY

With reference to the National Action Plan (NAP) for COVID-19, the National Task Force is intensifying efforts to PREVENT the spread of the COVID-19, TEST individuals, and communities, ISOLATE those that are identified to be confirmed cases, TREAT and provide with appropriate health care, and REINTEGRATE them back to the community.

DETECT

DETECT entails active screening of those presenting with signs and symptoms of COVID-19 in the community as well as other disease surveillance activities. For this purpose, contact tracing teams have been organized and provided with appropriate training. Summary is as follows:



The overall results of contact tracing are summarized as follows:



Source: DILG data as of 14 October 2021

Also, part of DETECT strategy is the enhancement of the COVID-19 testing capacities of the country. For this purpose, testing laboratories are setup and provided with appropriate licensing. The summary is as follows:

284	39
Licensed RT-PCR and GeneXpert Laboratories	Laboratories with Ongoing Licensing Applications

The overall testing results is summarized as follows:

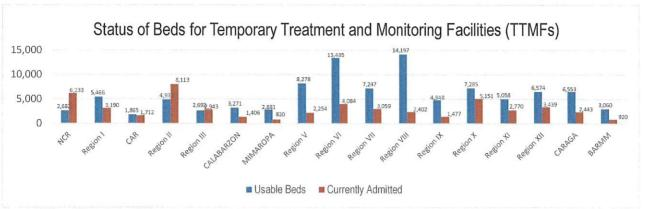
	TOTAL	NEW
TESTS CONDUCTED	22,062,431	+52,968
UNIQUE INDIVIDUALS TESTED	20,729,864	+49,138
POSITIVITY RATE	13.7	77
BACKLOGS	86	3

To aid in the testing efforts, Mega Swabbing Sites have been established. The outputs of the Mega Swabbing Sites are as follows:

	TOTAL	NEW
ACT MOBILE TEAM	417,611	+482
MOA ARENA	395,247	+599
NINOY AQUINO STADIUM	422,560	+904
PHILIPPINE SPORTS ARENA	593,582	+1,018

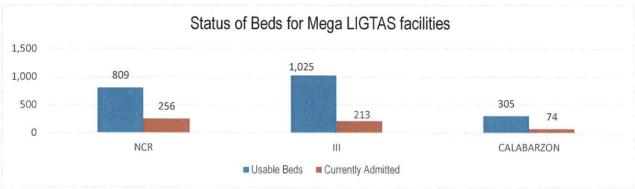
ISOLATE

Isolate involves implementation of measures to separate those identified as exposed and confirmed cases and provide medical interventions to further prevent the spread of the disease. This strategy involves setting up of Temporary Treatment and Monitoring Facilities (TTMFs). The summary of TTMFs established is as follows:



Source: DOH as of 07 September 2021

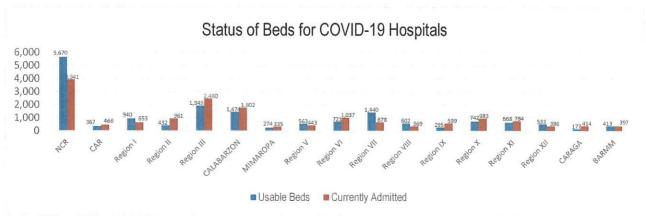
Aside from the TTMFs, Mega LIGTAS facilities have also been established. The summary of occupancies for the Mega LIGTAS facilities is as follows:



Source: DOH as of 15 October 2021

TREAT

For the TREAT strategy, One Hospital Command has been established to facilitate a centralized referral system. Further, wards, isolation, and intensive care units are in operation to provide treatment services for COVID-19 positives. The occupancy rate for all beds dedicated to COVID-19 (Ward, Isolation, Intensive Care) among reporting hospitals is summarized as follows.



Source: DOH as of 07 September 2021

DONATIONS MONITORING

In terms of resources, the following is the summary of total domestic and international donations received by the Philippine government, particularly various medical supplies, monitored by OCD in compliance with the Administrative Order No. 27, s. 2020, signed by the President of the Philippines on 31 March 2020.

12,255

627

Total Domestic Donations

Total International Donations

MANAGEMENT OF RETURNING OVERSEAS FILIPINOS

Returning Overseas Filipinos are provided with assistance by facilitating their arrival from different points of origin abroad until their return to their respective homes, and attend to their medical and social needs, in order to give them comfort, ensure their safety, and prevent the spread of COVID-19. The following is the summary of ROFs

1,565,286

Total ROFs Arrivals

808,705

Total Hatid Probinsya Services Provided

For the Chairperson, NDRRMC:

UNDERSECRETARY RICARDO B JALAD

Executive Director, NDRRMC and

Administrator, OCD

REFERENCES: Reports from

World Health Organization

Office of Civil Defense

Department of Health

Department of the Interior and Local Government

Department of Foreign Affairs

ANNEXES:

Breakdown of Returning Overseas Filipinos

Breakdown of Resource Management and Logistics

NOTE:

Other reports are available upon request



Republic of the Philippines INTER-AGENCY TASK FORCE FOR THE MANAGEMENT OF EMERGING INFECTIOUS DISEASE NATIONAL TASK FORCE - COVID-19 TASK GROUP RESOURCE MANAGEMENT AND LOGISTICS



Situation Report As of 14 October 2021

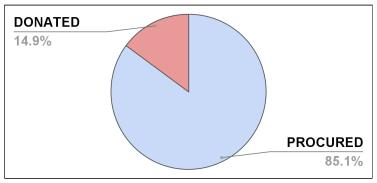
I. DOH-OCD DISTRIBUTION OF SUPPLIES

PARTICULARS	DISPATCHED (PROCURED)	DISPATCHED (DONATED)	DISPATCHED (TOTAL)
Protective Gown	5,509,879	181,635	5,691,514
Protective Suit (Clothing)	5,969,794	213,305	6,183,099
Masks (Surgical)	23,319,579	8,417,576	31,737,155
Head Cover	5,952,274	35,250	5,987,524
Shoe Cover	6,321,149	82,620	6,403,769
Gloves (Surgical)	14,307,812	1,175,900	15,483,712
Goggles	1,050,811	284,498	1,335,309
Masks (N95)	6,224,329	432,025	6,656,354
Masks (KN95)	2,986,742	793,648	3,780,390
Face Shield	4,797,169	439,507	5,236,676
Non-Invasive Ventilator	0	30	30
Alcohol (500ml)	12,608	46,832	59,440

Most distributed medical supply (Procured)	Surgical Mask (23,319,579) pieces
Most distributed medical supply (Donated)	Surgical Mask (8,417,576) pieces
Average Dispatch Percentage (Combined)	96.58%

II. SUMMARY OF PROCURED AND DONATED ITEMS

Total Items Dispatched	114,444,671 individual pieces
Total Procured	97,430,314 individual
Items Dispatched	pieces
Total Donated	17,014,357 individual
Items Dispatched	pieces



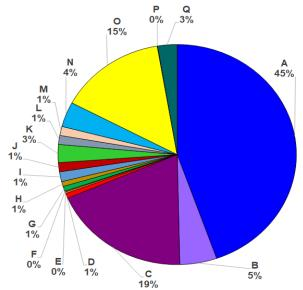
III. STATUS OF PROCURED COVID-19 ANTIGEN KITS

BATCH	TOTAL PROCURED	TOTAL DISPATCHED	BALANCE
DATCH 1 (ADDOTT)	E00 000	493,325	6,675
BATCH 1 (ABBOTT)	500,000 98.67%		1.34%
BATCH 2 (SD BIOSENSOR)	E0 000	29,275	20,725
- BAICH 2 (3D BIOSENSOK)	50,000	58.55%	41.45%

IV. **DONATIONS MONITORING (as of 20 April 2021)**

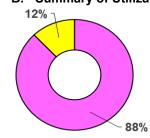
Financial Donations Received by OCD

Α.		illaliciai Dollatiolis Neceive	a by COD
	Α		P 16,901,934.27
	В	ANONYMOUS	P 1,903,100.00
	С	ВЈМР	P 7,151,337.94
	D	DBM	P 273,170.00
	E	DENR	P 88,500.00
	F	DILG	P 45,000.00
	G	DOE	P 273,165.10
	Н	DOJ	P 273,165.00
	1	MALACAÑANG	P 546,330.20
	J	MMDA	P 510,000.00
	K	NICA	P 1,000,000.00
	L	NSC	P 500,000.00
	М	OCD	P 499,700.00
	Ν	PHILIPPINE MARINE	P 1,390,350.00
	0	PHILIPPINE NAVY	P 5,506,950.00
	Р	PRIVATE DONATIONS	P 15,000.00
	Q	TRANSGLOBAL	P 1,000,000.00
		CONSOLIDATIONS	
DOME	ESTI	C CASH DONATIONS RECEI	/ED BY OCD
,			



B. Summary of Utilization for Cash Donations (as of 20 April 2021)

РНР 37,877,702.51



Total Cash Donations Received by OCD	Php 37,877.702.51
Cash Donations Utilized	Php 33,279,155.13
Funds Available	Php 4,583,547.38

Donations Summary

	DOMESTIC DONATION	INTERNATIONAL DONATION	GRAND TOTAL
MEDICAL SUPPLIES AND EQUIPMENT	8434	556	8990
WATER AND FOOD ITEMS	1960	4	1964
NON-FOOD ITEMS	1356	32	1388
SERVICES	164	6	170
CASH	163	-	163
VARIOUS DONATIONS	131	24	155
OTHERS	37	-	37
VACCINES	7	5	12
RENTALS	3	-	3
Total	12255	627	12882

Prepared by: Reviewed by

(SGD) JOEL G. EUGENIO

Duty Staff

(SGD) JOSE ANGELO A MANGAOANG Officer-on-duty

Approved by:

(SGD) DIRECTOR BERNARDO RAFAELITO R ALEJANDRO IV, CESO IV, MNSA Head, Task Group Resource Management and Logistics



Republic of the Philippines INTER-AGENCY TASK FORCE FOR THE MANAGEMENT OF EMERGING INFECTIOUS DISEASE NATIONAL TASK FORCE - COVID 19



Task Group on Management of Returning Overseas Filipinos

Summary Report

14 October 2021

TOTAL ARRIVAL OF ROFs

1,565,286



1,237,125

LAND-BASED

704,066

SEA-BASED

533,059



NON-OFWs

323,237

DECEASED OFs

4,924

OSS-MROF BALIK PROBINSYA AND UWIAN NA PROGRAM

TOTAL ASSISTED ROFs: 808,705

AIR 396,307

96,092

316,306

OWWA COVID-19 RELATED
ASSISTANCE TO OFWS

RETURNED TO : 709,069 HOME REGIONS

OFW KALINGA: 734,364


TOTAL NO. OF RETURNING
FILIPINOS FROM SABAH
(As of 22 May 2021)

3,289

TOTAL of ROFs TESTED on the 7TH DAY SWABBING OPERATIONS (14 May - 13 October 2021)

415,851

HEALTH STATUS of ROFs





Republic of the Philippines INTER-AGENCY TASK FORCE FOR THE MANAGEMENT OF EMERGING INFECTIOUS DISEASE NATIONAL TASK FORCE AGAINST COVID-19



Task Group on Management of Returning Overseas Filipinos

TG-MROF Daily Operational Report as of 14 October 2021

	TOTAL ARRIVAL ON AIRPORT: 1,495,571															
ROFs	NINOY AQUINO INTERNATIONAL AIRPORT						CLARK MACTAN-CEBU		LAOAG	DAVAO	SUBIC	GRAND TOTAL				
	Terminal 1 (23 April 2020 - 13 October 2021)		Terminal 1		Tern	ninal 2	Tern	ninal 3		PORT		PORT	AIRPORT	AIRPORT	AIRPORT	
					(08 July 2020 - 13 October 2021)		(05 June 2020 - 13 October 2021)		(28 June 2020 - 13 October 2021)		(18 June - 13 October 2021)	(27 June - 13 October 2021)	(18 June - 13 Oct. 2021)			
	Now	Cumulative	Now	Cumulative	Now	Cumulative	Now	Cumulative	Now	Cumulative	Cumulative Cu	Cumulative	Cumulative	Now	Cumulative	
SUBTOTAL	619	371,973	889	479,354	757	345,263	563	159,961	411	126,432	266	3,945	8,377	3,268	1,565,286	
OFWs	509	314,381	500	334,319	503	265,945	527	146,019	337	99,714	251	3,490	8,215	2,405	1,237,125	
Land-based	401	224,313	132	213,735	303	144,965	423	73,450	130	36,492	241	3,112	7,758	1,389	704,066	
Sea-based	108	90,068	368	120,584	200	120,980	104	72,569	207	63,222	10	378	457	1,016	533,059	
NON-OFWs	110	57,592	389	145,035	254	79,318	36	13,942	74	26,718	15	455	162	863	323,237	
Deceased OFs	4	4,924												4	4,924	

				TOTA	AL ARRIV	VAL ON SE	APORT:	64,791				2000		
ROFs	MA	NILA	CE	BU	su	JBIC	BA	TAAN		I-TAWI/ IOANGA	DAV	/A0	BATA	NGAS
	Now	Cumulative	Now	Cumulative	Now	Cumulative	Now	Cumulative	Now	Cumulative	Now	Cumulative	Now	Cumulative
SUBTOTAL	29	58,406	0	622	0	1,020	0	1,085	0	3,289	0	52	- 0	317
OFWs	29	58,406	0	622	0	1,020	0	1,085	0	3,289	0	52	C	317
Sea-based	29	58,406	0	622	0	1,020	0	1,085	0	3,289	0	52	0	317

irces: 1) OSS Report dated 13 October 2021, 2) BOQ Report No. 512 dated 14 October 2021, 3) BOQ Human Remains Report No. 455 dated 14 October 2021, and 4) OCD BARMM Report dated 22 May 2021.

TESTING (09 May 2020 - 31 January 2021)

		AIRPORTS									
ROFs		NAIA		CLARK INTERNATIONAL		MACTAN-CEBU INTERNATIONAL		GRAND TOTAL O			
NOI 3	Terminal 1	Terminal 1 Terminal 2 Terminal 3			AIRPORT		PORT				
	Cumulative	Cumulative	Cumulative	Cumulative		Cumulative		Cumulative			
SUBTOTAL	193,297	270,090	186,044	67,026		42,925		810,139			
RT-PCR (Viral Test)											
Conducted by PCG	170,310	210,044	161,860	67,026		42,925		702,922			
Arranged by LMA	2,256	2,011	0	0		0		4,267			
Arranged by MARIKINA LGU	20	27	44	0		0		91			
Arranged by PAMPANGA LGU	907	1,747	592	0		0		3,246			
Conducted by PAGSS/PADL	19,804	0	23,548	0		0		43,352			
Conducted by PAL/DETOXICARE	0	56,261	0	0		0		56,261			
			5	SEAPORTS							
ROFs	MANILA	CEBU	SUBIC	BATAAN	TAWI- ZAMBO		DAVAO				
31	Cumulative	Cumulative	Cumulative	Cumulative	Gumu	ilative	Cumulative				
SUBTOTAL	47,509	119	438	697	1,9	86	8				
RT-PCR (Viral Test)											
Conducted by PCG	47,509	119	438	697	1,9	86	8				

Sources: 1) OSS Report dated 31 January 2021, and 2) BOQ Report No. 258 dated 02 February 2021.

6TH DAY SWABBING OPERATIONS

Agency	GRAND TOTAL OF TESTED ROFS
	Cumulative
SUBTOTAL.	233,767
RT-PCR (Viral Test)	
PCG	154,815
BOQ	25,082
DETOXICARE	19,795
PADL	22,727
PRIMERCARE	11,348

7TH DAY SWABBING OPERATIONS (May 14 - October 13, 2021)

			GRAND TOTAL OF				
Agency	NAIA	CLARK	CEBU	LAOAG	DAVAO	SUBIC	TESTED ROFs
	Cumulative	Cumulative	Cumulative	Cumulative	Cumulative	Cumulative	Cumulative
SUBTOTAL	313,284	43,516	47,154	266	3,945	7,686	415,851
RT-PCR (Viral Test)							
PCG/GOV'T LABS	239,271	0	0	0	0 1	0	239,271
BOQ CLARK	0	39,406	0	0	0	0	39,406
DETOXICARE	36,528		0	0	0	0	36,528
PADL	37,485	4,110	0	0	0	0	41,595
DOH-RESU 7	0	0	47,154	0	0	0	47,154
M. MARIANO MEM HOSPITAL	0	0	0	266	0	0	266
SOUTHERN PHIL MED CTR	0	0	0	0	3,945	0	3,945
BOQ SUBIC	0	0	0	0	0	7,686	7,686



Republic of the Philippines INTER-AGENCY TASK FORCE FOR THE MANAGEMENT OF EMERGING INFECTIOUS DISEASE NATIONAL TASK FORCE AGAINST COVID-19



Task Group on Management of Returning Overseas Filipinos

TG-MROF Daily Operational Report as of 14 October 2021

ROFS IN TREATMENT AND MONITORING FACILITIES								ROFs IN ACCOMMODATION ESTABLISHMENTS (AEs)			
No. of QFs	Confirm	ed Positive	Adı	nitted	Red	overed	D	eaths	No. of AEs	Non-OFWs	
40	Now	Cumulative	Now	Cumulative	Now	Cumulative	Now	Cumulative	0	0	
16	17	23,599	0	166	32	23,409	0	24	0	0	

rce: 1) BOQ Report No. 512 dated 14 October 2021. (Note: Figures from previous reports may differ due to data verification process.)

OSS-MROF BALIK PROBINSYA & UWIAN NA PROGRAM (May 25, 2020 - October 13, 2021)

	MODE			
ROFs ASSISTED	Air (NAIA T2)	Land (PITX)	Sea (N. Harbor)	GRAND TOTAL
THRU THEIR DESTINATION	Cumulative	Cumulative	Cumulative	
	396,307	316,306	96,092	808,705

Sources: 1) OSS Report as of 13 October 2021, 2) PITX Report (Uwian Na Program) dated 14 October 2021, and *DOTr (Hatid Tulong Program) Report dated 14 May 2021.

**Date starting from June 2 includes LSI and APOR. (Note: Figures from previous reports may differ due to date verification process.) OWWA COVID-19 RELATED ASSISTANCE TO OFWS (March 2020 - September 15, 2021)

Returned to Home Regions	709,290
OFW Kalinga	734,364

Source: 1) OWWA Monitoring Report dated 26 September 2021.

REMAINS OF DECEASED OFs

COUN	CAUSE C	F DEATH		
COUNTRY	NOW	CUMULATIVE		CUMULATIVE
TOTAL	4	4,924	11 11 11 11 11 11 11 11	4,924
Saudi Arabia	0	798	COVID-19	629
USA	0	287	NON COVID-19	4,295
United Arab Emirates	0	149		
Qatar	0	67	1	35
Kuwait	0	51	1	
Others	4	3,572	1	

Source: 1) BOQ Human Remains Report No. 455 dated 14 October 2021, (Note: Figures from previous reports may differ due to data verification process.)

RETURNING FILIPINOS FROM SABAH

	RETURNING FILIPINOS M SABAH:	3,289
First Batch	July 5, 2020	395
Second Batch	July 29, 2020	394
Third Batch	August 13, 2020	400
Fourth Batch	August 28, 2020	379
Fifth Batch	September 24, 2020	400
Sixth Batch	November 12, 2020	151
Seventh Batch	December 13-20, 2020	Failed deportation due to force majeure
Eighth Batch	March 7, 2021	316
Ninth Batch	April 17, 2021	358
Tenth Batch	May 22, 2021	496

Source: 1) OCD BARMM Report dated 22 May 2021. (Note: Figures from previous reports may differ due to data verification proce

COUNTRIES TRAVEL CLASSIFICATION

	GREEN L	ST		YELLOW LIST	RED LIST	
American Samoa	Syria	Eritrea	Saba			
Cayman Islands	Tokelau	Nauru	Sint Eustatius	7 1		
Comoros	Tuvalu	North Korea	Bhutan			
Falkland Islands (Malvinas)	Yemen	Solomon Islands	Kiribati	7 1		
Mali	Burkina Faso	Tajikistan	Nicaragua	1 1	Bermuda	
New Zealand	Chad	Tonga	Saint Helena	7		
Palau	Republic of Congo	Uzbekistan	Sudan	All other countries/territories/		
Saint Pierre and Miquelon	Hungary	Cameroon	Tanzania	jurisdictions not otherwise listed.		
Taiwan	Federated States of Micronesia	China (Mainland)	Turkmenistan			
Cook Islands	Niger	Djibouti				
Marshall Islands	Poland	Madagascar		7 1		
Niue	Sierra Leone	Montserrat		7 1		
Samoa	Algeria	Northern Mariana Islands		1		

Sources: 1) IATF Resolution 141-B s. 2021 dated 30 September 2021.

Prepared by:

Reviewed by:

Approved by:

ARIANNE JEWEL G PEROLA Duty Staff

(SGD) MARVIN T MANZANO
Officer, TG MROF Coordination Center

DIR. BERNARDO RAFAELITO RALEJANDRO IV, CESO IV, MNSA Head, TG MROD Coordination Center

Republic of the Philippines Inter-Agency Task Force FOR THE MANAGEMENT OF EMERGENCY INFECTIOUS DISEASE NATIONAL TASK FORCE COVID-19

Task Group on Management of Returning Overseas Filipinos

NARRATIVE REPORT 14 October 2021

ACTIONS TAKEN: Management of Returning Overseas Filipinos (MROF)

The Task Group on Management of Returning Overseas Filipinos (TG-MROF) was created by the National Incident Command-National Task Force COVID 19 to solely cater to the medical and social needs of Returning Overseas Filipinos (ROFs). The TG-MROF in coordination with various government agencies, private entities, and other task groups created to response with the prevailing crisis, regional task units, and local government agencies that are task to facilitate the safe return of the ROFs back to their home provinces.

Members: DND, DOTr, DOLE, DILG, DFA, DOT, DSWD, DOH, OCD, OWWA, BOQ, CAAP, MARINA, PCG, PNP and AFP

ARRIVALS: As of 13 October 2021, a total of <u>1,565,286</u> Returning Overseas Filipinos (ROFs) arrived at the NAIA Terminals 1, 2, and 3, Clark International Airport, Mactan-Cebu International Airport, Laoag International Airport, South Harbor, Subic, Bataan, Zamboanga, and Batangas Port. Of which, a total of <u>1,237,125</u> are OFWs (<u>704,066</u> are land-based and <u>533,059</u> are sea-based) and <u>323,237</u> are non-OFWs.

A total of <u>4,924</u> deceased ROFs had arrived in the country from 07 July 2020 – 14 October 2021. Of which, <u>629</u> died due to COVID-19.

TESTING: From May 9, 2020 to 31 January 2021, a total of 810,134 ROFs were tested thru RT-PCR.

6TH DAY OF SWABBING OPERATIONS: From 01 February to 13 May 2021, a total of <u>233,767</u> Returning Overseas Filipinos (ROFs) were tested thru RT-PCR, on the 6th day of their quarantine period.

7TH DAY OF SWABBING OPERATIONS: As of 13 October, a total of <u>415,851</u> **Returning Overseas Filipinos (ROFs)** were tested thru RT-PCR on the 7th day of their quarantine period. Of which, <u>239,271</u> were tested by PCG, <u>39,406</u> were tested by BOQ Clark, <u>36,528</u> were tested by Detoxicare, <u>41,595</u> were tested by PADL, <u>47,154</u> were tested by DOH-RESU 7, <u>266</u> were tested by M. Mariano Memorial Hospital, <u>3,945</u> were tested by Southern Philippine Medical Center, and <u>7,686</u> were tested by BOQ Subic.

QUARANTINE: As of 14 October 2021, a total of <u>23,599</u> ROFs were confirmed positive with COVID-19. Of which, <u>166</u> are admitted at <u>16</u> quarantine facilities, <u>23,409</u> were able to recover and <u>24</u> died.

OSS-MROF BALIK PROBINSYA AND UWIAN NA PROGRAM: As of 13 October 2021, a total of $\underline{808,705}$ ROFs were assisted back to their home provinces. Of which, $\underline{316,306}$ were assisted by land, $\underline{396,307}$ by air, and $\underline{96,092}$ by sea.

OWWA COVID-19 RELATED ASSISTANCE TO OFWs: From March 2020 to 26 September, 2021, a total * of <u>709,290</u> OFWs were assisted by OWWA on their "Returned to Home Regions" program and <u>734,364</u> OFWs are also assisted through "OFW Kalinga" program.

RETURNING FILIPINOS (REFs) from SABAH: As of 22 May 2021, a total of <u>3,289</u> REFs from Sabah had arrived in the country. While as of 21 June 2021, a total of <u>4,683</u> remaining Filipinos are still in Sabah for transfer.

TRAVEL BANNED COUNTRIES: As of 30 September 2021, the IATF approved the imposition of travel restriction on Bermuda by placing it under the Red List while 48 countries was listed under Green List effective from October 1, 2021 until October 15, 2021.

Prepared by:

ARIANNE JEWEL G. PEROLA

Duty Staff

Reviewed by:

(SGD) MR MARVIN T. MANZANO
Officer, TG MROF Coordination Center

Approved by:

DIR. BERNARDO RAFAELITO R. ALEJANDRO IV, CESO IV, MNSA

Head, TG MROF Coordination Center