

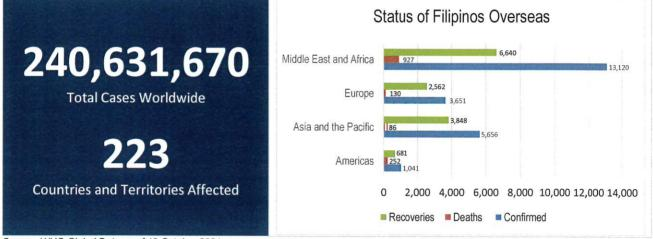
NATIONAL DISASTER RISK REDUCTION AND MANAGEMENT COUNCIL

National Disaster Risk Reduction and Management Center, Camp Aguinaldo, Quezon City, Philippines

NATIONAL TASK FORCE CORONAVIRUS DISEASE-2019 SITUATIONAL REPORT NO. 566

Issued on 1200H, 19 October 2021 Report Coverage: 18 October 2021

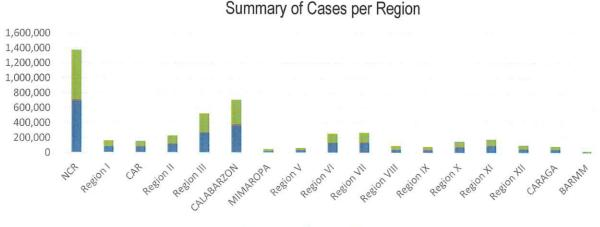
GLOBAL SITUATION



Source: WHO Global Data as of 19 October 2021

PHILIPPINE SITUATION

	TOTAL	NEW	REMARKS
TOTAL CASES	2,731,735	+4,496	
ACTIVE CASES	63,637		2.3% Positivity Rate
DEATHS	40,972	+211	1.50% Case Fatality Rate
RECOVERIES	2,627,126	+9,609	96.2% Case Recovery Rate



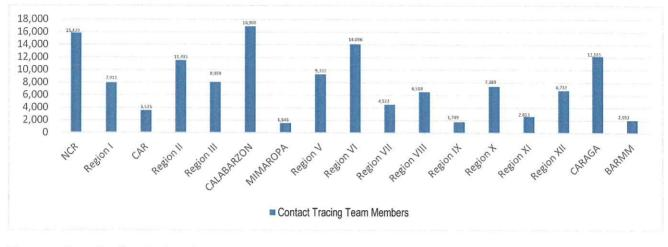
Confirmed Deaths Recoveries

P-D-I-T-R STRATEGY

With reference to the National Action Plan (NAP) for COVID-19, the National Task Force is intensifying efforts to PREVENT the spread of the COVID-19, TEST individuals, and communities, ISOLATE those that are identified to be confirmed cases, TREAT and provide with appropriate health care, and REINTEGRATE them back to the community.

DETECT

DETECT entails active screening of those presenting with signs and symptoms of COVID-19 in the community as well as other disease surveillance activities. For this purpose, contact tracing teams have been organized and provided with appropriate training. Summary is as follows:



The overall results of contact tracing are summarized as follows:



Source: DILG data as of 18 October 2021

Also, part of DETECT strategy is the enhancement of the COVID-19 testing capacities of the country. For this purpose, testing laboratories are setup and provided with appropriate licensing. The summary is as follows:

284		39				
Licensed RT-PCR and GeneXpert Laboratories	Laboratories with Ongoing Licensing Applications					
he overall testing results is summarized as follows:						
	TOTAL	NEW				
TESTS CONDUCTED	22 296 827	+43,108				

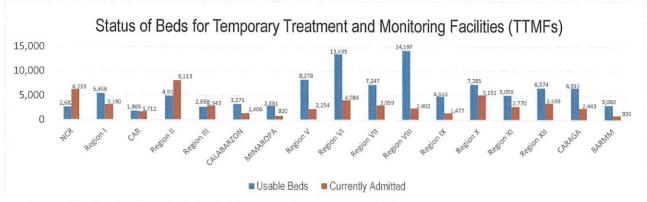
	TOTAL	NEW	
TESTS CONDUCTED	22,296,827	+43,108	
UNIQUE INDIVIDUALS TESTED	20,953,873	+40,709	
POSITIVITY RATE	13.	75	
BACKLOGS	1,0	29	

To aid in the testing efforts, Mega Swabbing Sites have been established. The outputs of the Mega Swabbing Sites are as follows:

	TOTAL	NEW
ACT MOBILE TEAM	417,611	-
MOA ARENA	395,247	-
NINOY AQUINO STADIUM	422,560	-
PHILIPPINE SPORTS ARENA	593,582	-

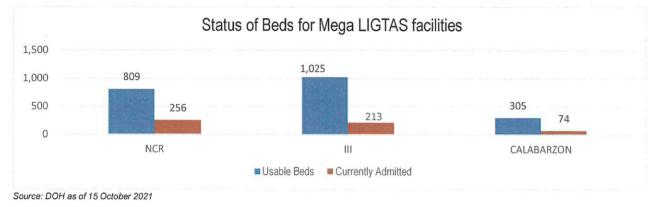
ISOLATE

Isolate involves implementation of measures to separate those identified as exposed and confirmed cases and provide medical interventions to further prevent the spread of the disease. This strategy involves setting up of Temporary Treatment and Monitoring Facilities (TTMFs). The summary of TTMFs established is as follows:



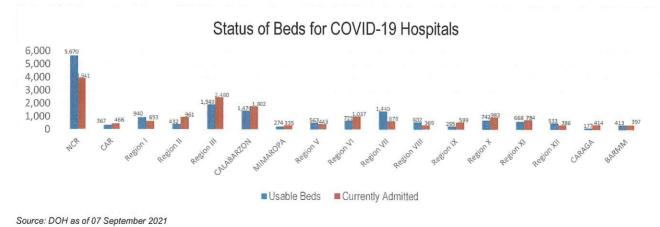
Source: DOH as of 07 September 2021

Aside from the TTMFs, Mega LIGTAS facilities have also been established. The summary of occupancies for the Mega LIGTAS facilities is as follows:



TREAT

For the TREAT strategy, One Hospital Command has been established to facilitate a centralized referral system. Further, wards, isolation, and intensive care units are in operation to provide treatment services for COVID-19 positives. The occupancy rate for all beds dedicated to COVID-19 (Ward, Isolation, Intensive Care) among reporting hospitals is summarized as follows.



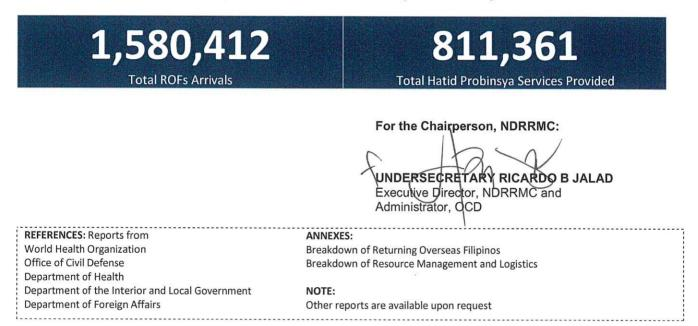
DONATIONS MONITORING

In terms of resources, the following is the summary of total domestic and international donations received by the Philippine government, particularly various medical supplies, monitored by OCD in compliance with the Administrative Order No. 27, s. 2020, signed by the President of the Philippines on 31 March 2020.



MANAGEMENT OF RETURNING OVERSEAS FILIPINOS

Returning Overseas Filipinos are provided with assistance by facilitating their arrival from different points of origin abroad until their return to their respective homes, and attend to their medical and social needs, in order to give them comfort, ensure their safety, and prevent the spread of COVID-19. The following is the summary of ROFs





Republic of the Philippines INTER-AGENCY TASK FORCE FOR THE MANAGEMENT OF EMERGING INFECTIOUS DISEASE NATIONAL TASK FORCE - COVID-19 TASK GROUP RESOURCE MANAGEMENT AND LOGISTICS



Situation Report As of 18 October 2021

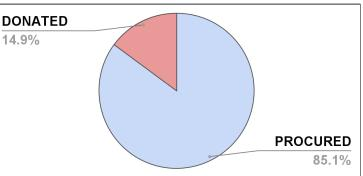
I. DOH-OCD DISTRIBUTION OF SUPPLIES

PARTICULARS	DISPATCHED (PROCURED)	DISPATCHED (DONATED)	DISPATCHED (TOTAL)
Protective Gown	5,509,879	181,635	5,691,514
Protective Suit (Clothing)	5,969,794	213,305	6,183,099
Masks (Surgical)	23,319,579	8,417,576	31,737,155
Head Cover	5,952,274	35,250	5,987,524
Shoe Cover	6,321,149	82,620	6,403,769
Gloves (Surgical)	14,307,812	1,175,900	15,483,712
Goggles	1,050,811	284,498	1,335,309
Masks (N95)	6,224,329	432,025	6,656,354
Masks (KN95)	2,986,742	793,648	3,780,390
Face Shield	4,797,169	439,507	5,236,676
Non-Invasive Ventilator	0	30	30
Alcohol (500ml)	12,608	46,832	59,440

Most distributed medical supply (Procured)	Surgical Mask (23,319,579) pieces
Most distributed medical supply (Donated)	Surgical Mask (8,417,576) pieces
Average Dispatch Percentage (Combined)	96.58%

II. SUMMARY OF PROCURED AND DONATED ITEMS

Total Items	114,444,671 individual	
Dispatched	pieces	
Total Procured	97,430,314 individual	
Items Dispatched	pieces	
Total Donated	17,014,357 individual	
Items Dispatched	pieces	
		- I



III. STATUS OF PROCURED COVID-19 ANTIGEN KITS

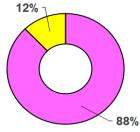
BATCH	TOTAL PROCURED	TOTAL DISPATCHED	BALANCE
BATCH 1 (ABBOTT)	F00 000	493,325	6,675
	500,000	98.67%	1.34%
BATCH 2 (SD BIOSENSOR)	E0.000	29,275	20,725
	50,000	58.55%	41.45%

IV. DONATIONS MONITORING (as of 20 April 2021)

A	AFP	P 16,901,934.27	PQ
В	ANONYMOUS	P 1,903,100.00	O 0% _3%
С	BJMP	P 7,151,337.94	15%
D	DBM	P 273,170.00	
Е	DENR	P 88,500.00	
F	DILG	P 45,000.00	4%
G	DOE	P 273,165.10	M
н	DOJ	P 273,165.00	
1	MALACAÑANG	P 546,330.20	
J	MMDA	P 510,000.00	ĸ
к	NICA	P 1,000,000.00	J ^{3%}
L	NSC	P 500,000.00	1%
М	OCD	P 499,700.00	
Ν	PHILIPPINE MARINE	P 1,390,350.00	1%
0	PHILIPPINE NAVY	P 5,506,950.00	H
Р	PRIVATE DONATIONS	P 15,000.00	1%
Q	TRANSGLOBAL CONSOLIDATIONS	P 1,000,000.00	G_/ 1%
EST	IC CASH DONATIONS REC	EIVED BY OCD	
	рнр 37,877,702.5	51	0% E D B 0% 1% C 5% 19%

Financial Donations Received by OCD Δ





Total Cash Donations Received by OCD	Php 37,877.702.51
Cash Donations Utilized	Php 33,279,155.13
Funds Available	Php 4,583,547.38

C. Donations Summary

	DOMESTIC DONATION	INTERNATIONAL DONATION	GRAND TOTAL
MEDICAL SUPPLIES AND EQUIPMENT	8434	556	8990
WATER AND FOOD ITEMS	1960	4	1964
NON-FOOD ITEMS	1356	32	1388
SERVICES	164	6	170
CASH	163	-	163
VARIOUS DONATIONS	131	24	155
OTHERS	37	-	37
VACCINES	7	5	12
RENTALS	3	-	3
Total	12255	627	12882

Prepared by:

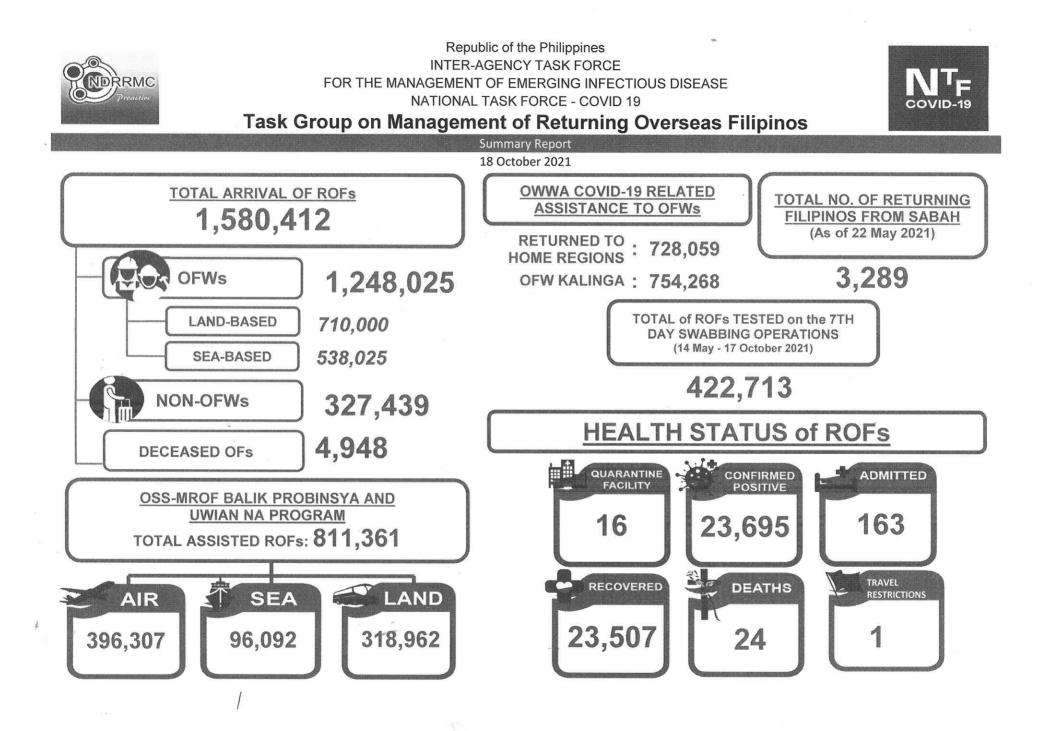
(SGD) GERRY JONES M BASILIO Duty Staff

Reviewed by

1. (SGD) JOSE ANGELO A MANGAOANG Officer-on-duty

Approved by:

(SGD) DIRECTOR BERNARDO RAFAELITO R ALEJANDRO IV, CESO IV, MNSA Head, Task Group Resource Management and Logistics





SUBTOTAL

SUBTOTAL

RT-PCR (Viral Test)

OFWs

Republic of the Philippines INTER-AGENCY TASK FORCE FOR THE MANAGEMENT OF EMERGING INFECTIOUS DISEASE NATIONAL TASK FORCE AGAINST COVID-19 Task Group on Management of Returning Overseas Filipinos TG-MROF Daily Operational Report as of 18 October 2021



317

317

317

0

0

0

52

52

52

0

0

				TOT	AL ARRI	VAL ON AI	RPORT:	1,510,673																	
		NINOY AQ	UINO INTE	RNATIONAL	AIRPORT		CLARK INTERNATIONAL AIRPORT		INTERNATIONAL		INTERNATIONAL				LAOAG	DAVAO	SUBIC	GRANI	TOTAL						
ROFs	Tern	ninal 1	Terr	ninal 2	Tern	ninal 3																			
		ril 2020 - ber 2021)		ril 2020 - ber 2021)		ly 2020 - ber 2021)		ne 2020 - ber 2021)		ne 2020 - ber 2021)	(18 June - 17 October 2021)	(27 June - 17 October 2021)	(18 June - 17 Oct. 2021)												
	Now	Cumulative	Now	Cumulative	Now	Cumulative	Now	Cumulative	Now	Cumulative	Cumulative	Cumulative	Cumulative	Now	Cumulative										
SUBTOTAL	1,246	376,540	883	483,083	741	348,069	775	161,758	399	128,635	265	3,945	8,377	4,073	1,580,412										
OFWs	1,096	318,223	434	336,187	453	267,826	712	147,593	343	101,449	251	3,490	8,215	3,067	1,248,025										
Land-based	925	227,389	22	214,037	194	145,806	548	74,564	113	37,093	241	3,112	7,758	1,802	710,000										
Sea-based	171	90,834	412	122,150	259	122,020	164	73,029	230	64,356	10	378	457	1,265	538,025										
NON-OFWs	150	58,317	449	146,896	288	80,243	63	14,165	56	27,186	15	455	162	1,006	327,439										
Deceased OFs	4	4,948								and the second				4	4,948										
				TOTA	AL ARRIV	AL ON SE	APORT:	64,791																	
ROFs	MANILA CEBU SUBIC					SUBIC BATAAN TAWI-TAWI/ ZAMBOANGA		MANILA CEBU SUBIC BATAAN		MANILA CEBU SUBIC BATAAN		MANILA CEBIL I SUBIC I BATAAN		SUBIC BATAAN		BATAAN			DA	/A0	BATAN	GAS			
	Now	Cumulative	Now	Cumulative	Now	Cumulative	Now	Cumulative	Now	Cumulative	Now	Cumulative	Now	Cumulative											

0

0

1,085

1,085

0

0

3,289

3,289

29 0 622 1.020 0 1.085 0 3.289 0 0 Sea-based es: 1) OSS Report dated 17 October 2021, 2) BOQ Re ort No. 516 dated 18 Octob - 2021, 3) BOQ Human Re ort No 9 dated 18 Oc 2021, and 4) OCD BARMM Report dated 22 May 2021

1,020

1,020

0

0

TESTING (09 May 2020 - 31 January 2021)

29

29

58,406

58,406

58 406

ROFs		NAIA		CLARK INTERNATIONAL AIRPORT Cumulative		MACTAN-CEBU INTERNATIONAL AIRPORT Cumulative		GRAND TOTAL O TESTED ROFs	
KOT3	Terminal 1	Terminal 2	Terminal 3						
	Cumulative	Cumulative	Cumulative					Cumulative	
SUBTOTAL	193,297	270,090	186,044	67,0	67,026 4		2,925	810,139	
RT-PCR (Viral Test)	L			L	·······				
Conducted by PCG	170,310	210,044	161,860	67,026		42,925		702,922	
Arranged by LMA	2,256	2,011	0	0		0		4,267	
Arranged by MARIKINA LGU	20	27	44	0		0		91	
Arranged by PAMPANGA LGU	907	1,747	592	0		0		3,246	
Conducted by PAGSS/PADL	19,804	0	23,548	0		0		43,352	
Conducted by PAL/DETOXICARE	0	56,261	0	0	0 0		0	56,261	
ROFs	MANILA	CEBU	SUBIC	BATAAN		WI-TAWI/ IBOANGA DAVAO			
	Cumulative	Cumulative	Cumulative	Cumulative	Cumulative		Cumulative		

697

1,986

8

8

622

622

0

0

Conducted by PCG 47,509 119 438 697 1.986 Sources: 1) OSS Report dated 31 January 2021, and 2) BOQ Report No. 258 dated 02 February 2021.

438

119

47,509

Agency	GRAND TOTAL OF TESTED ROFs					
	Cumulative					
SUBTOTAL	233,767					
RT-PCR (Viral Test)						
PCG	154,815					
BOQ	25,082					
DETOXICARE	19,795					
PADL	22,727					
PRIMERCARE	11,348					

port dated 15 May 2021. (Note: Figures from previous reports may o liffer due to data verification p

		GRAND TOTAL OF					
Agency	NAIA	CLARK	CEBU	LAOAG	DAVAO	SUBIC	TESTED ROFs
	Cumulative	Cumulative	Cumulative	Cumulative	Cumulative	Cumulative	Cumulative
SUBTOTAL	316,393	44,784	49,310	266	3,945	8,015	422,713
RT-PCR (Viral Test)		k	L		4		
PCG/GOVT LABS	242,366	0	0	0	0	0	242,366
BOQ CLARK	0	40,670	0	0	0	0	40,670
DETOXICARE	36,528		0	0	0	0	36,528
PADL	37,499	4,114	0	0	0	0	41,613
DOH-RESU 7	0	0	49,310	0	0	0	49,310
M. MARIANO MEM HOSPITAL	0	0	0	266	0	0	266
SOUTHERN PHIL MED CTR	0	0	0	0	3,945	0	3,945
BOQ SUBIC	0	0	0	0	0	8,015	8,015

Source: 1) OSS Report dated 17 October 2021. (Note: Figures from previous reports may differ due to data verification process.)



Republic of the Philippines INTER-AGENCY TASK FORCE FOR THE MANAGEMENT OF EMERGING INFECTIOUS DISEASE NATIONAL TASK FORCE AGAINST COVID-19



Task Group on Management of Returning Overseas Filipinos

TG-MROF Daily Operational Report as of 18 October 2021

	FINE													-	
		s IN TREAT	MENTA	ND MONI	TORING	ACILITIES			ROFs IN	ACCOMMO	DATION	ESTAE	BLISHME	ENTS (A	AEs)
No. of QFs Confirme				nitted	1	overed	De	aths		of AEs			Non-O		
Now		Cumulative Now		Cumulative	Now	Cumulative	Now	Cumulative							
16 21	23,695	0	163	32	23,507	0	24		0			0			
ource: 1) BOQ Report No			(Note: Figure	es from previous	s reports may o	liffer due to data veri	fication pro	cess.)							
OSS-MRO	E BAI		BINSY	A & UM	/IAN N	A PROGR	AM (May 25, 2020 -	October	18. 2021)					
Г															
ROFs ASSISTED	OFS ASSISTED			NSPORT				TOTAL							
THRU THEIR DESTINATION				Cumulative		GRAND TOTAL									
	6,307 318,9					044	1,361								
urces: 1) OSS Report as of 17 Octobe								ed 14 May 2021	0						
Data starting from June 2															
OWWA (COVID)-19 REL	ATED	ASSIST	FANCE	TO OFW:	S (Marc	h 2020 - Octobe	10, 2021)						
Returne	ed to Hor	ne Regions		1	728,059										
	OFW Kal				754,268										
ource: 1) OWWA Monitor		-	2021.												
REMAINS															
Prinsten All result		UNTRY OF					ALISE	OF DEATH							
COUNTER				C110411	LATIVE	C/	-USE (CUMULATIV	E						
COUNTRY	T	NOI	nt						-						
TOTAL	1.	4			948	001/0	10	4,948							
Saudi Arab	DIA	0			98	COVID-		629							
USA		0			87	NON COVI	ID-19	4,319							
United Arab Em	nirates	0		14	49										
						1									
Qatar		0		0.0	57										
Kuwait		0		5	51	-									
Kuwait Others		0		5	596			- F							
Kuwait Others ource: 1) BOQ Human Re	Remains Rep	0 4 ort No. 459 dated		5 3,5 021. (Note: Figu	596 irres from previ	ous reports may diffe	er due to de	ta verification process.)							
Kuwait Others ource: 1) BOQ Human Re RETURNIN	Remains Rep NG F11	0 4 ort No. 459 dated _IPINOS	FROM	5 3,5 021. (Note: Figu SABAI	596 irres from previ	ous reports may diffe	r due to da	ta verification process.)							
Kuwait Others ource: 1) BOQ Human Re RETURNIN	Remains Rep NG F [] IO. OF R	0 4 ort No. 459 dated LIPINOS ETURNING	FROM	5 3,5 021. (Note: Figu SABAI	596 irres from previ	ous reports may diffe	r due to da	ta verification process.)							
Kuwait Others Durce: 1) BOQ Human Ro RETURNIN TOTAL NO	Remains Rep NG FII IO. OF R FRO	0 ort No. 459 dated IPINOS ETURNING M SABAH:	FROM	5 3,5 021. (Note: Figu SABAI OS	596 irres from previ	3,289	er due to dai	a verification process.)							
Kuwait Others Durce: 1) BOQ Human R RETURNIN TOTAL NO First Batch	Remains Rep NG FII IO. OF R FRO h	0 ort No. 459 dated IPINOS EETURNING M SABAH: Ju	FROM FILIPIN Jy 5, 202	5 3,5 021. (Note: Figu SABAI OS 0	596 irres from previ	3,289 395	r due to dei	ta verification process.)							
Kuwait Others ource: 1) BOQ Human Ric RETURNIN TOTAL NO First Batch Second Bate	Remains Rep NG FII IO. OF R FRO h tch	0 4 ort No. 459 dated LIPINOS ETURNING M SABAH: Ju Ju	FROM FILIPIN Jy 5, 202 Jy 29, 202	5 3,5 021. (Note: Figu SABAI OS 0 20	596 irres from previ	3,289 395 394	r due to da	a verification process.)							
Kuwait Others ource: 1) BOQ Human Ri RETURNIN TOTAL NO First Batch Second Batc Third Batch	Remains Rep NG FII IO. OF R FRO h tch	0 4 ort No. 459 dated LIPINOS ETURNING M SABAH: Ju Ju Aug	FROM FILIPIN Ily 5, 202 Ily 29, 202 Iust 13, 2	5 3,5 021 (Note: Figu I SABAI OS 0 20 020	596 irres from previ	3,289 395 394 400	r due to da	a verification process.)							
Kuwait Others Durce: 1) BOQ Human Ri RETURNIN TOTAL NO First Batch Second Batch Third Batch Fourth Batch	Remains Rep NG FII IO. OF R FRO h tch tch tch	0 4 ort No. 459 dated LIPINOS ETURNING M SABAH: Ju Ju Aug Aug	FROM FILIPIN Jly 5, 202 Jy 29, 202 Just 13, 2 Just 28, 2	5 3,5 021. (Note: Figu SABAI OS 0 20 020 020	596 irres from previ	3,289 395 394 400 379	r due to dei	a verification process.)							
Kuwait Others ource: 1) BOQ Human Ri RETURNIN TOTAL NO First Batch Second Batch Third Batch Fourth Batch Fifth Batch	Remains Rep NG FII IO. OF R FRO h tch tch tch tch h	0 4 ort No. 459 dated IPINOS ETURNING M SABAH: Ju Aug Aug Septe	FILIPIN FILIPIN uly 5, 202 ly 29, 202 uust 13, 2 uust 28, 2 mber 24,	5 3,5 021 (Note: Figu SABAI OS 0 20 0 20 0 20 0 20 0 20 0 20 0 20 0	596 irres from previ	3,289 395 394 400 379 400	r due to da	a verification process.)							
Kuwait Others ource: 1) BOQ Human Ri RETURNIN TOTAL NO First Batch Second Batch Third Batch Fourth Batch Fifth Batch Sixth Batch	Remains Rep NG FII IO. OF R FRO h tch tch tch tch tch tch	0 4 4 ort No. 459 dated LIPINOS ETURNING M SABAH: Ju Ju Aug Aug Septe Nove	FROM FILIPIN uly 5, 202 ly 29, 202 ust 13, 2 ust 28, 2 mber 24, mber 12,	5 3,5 2021 (Note Figu 1 SABAI OS 0 20 0 20 20 20 20 20 20 20 20 20 20 20	596 Trees from previa H	3,289 395 394 400 379		a verification process.)							
Kuwait Others ource: 1) BOQ Human Ri RETURNIN TOTAL NO First Batch Second Batch Third Batch Fourth Batch Fifth Batch	Remains Rep NG FII IO. OF R FRO h tch tch tch tch tch tch	0 4 ort No. 459 deted LIPINOS ETURNING M SABAH: Ju Ju Aug Aug Septe Nove Decem	FROM FILIPIN Jly 5, 202 Jly 29, 202 Just 13, 2 Just 28, 2 mber 24, mber 12, ber 13-20	5 3,5 221. (Note: Figure I SABAI OS 0 20 0 20 20 20 20 20 20 20 20 20 20 20	596 Trees from previa H	3,289 395 394 400 379 400 151 portation due to majeure		ta verification process.)							
Kuwait Others ource: 1) BOQ Human Ri RETURNIN TOTAL NO First Batch Second Batch Third Batch Fourth Batch Sixth Batch Seventh Bat Eighth Batch	Remains Rep NG FII IO. OF R FRO h tch ch ch ch ch tch ch	0 4 ort No. 459 deted LIPINOS ETURNING M SABAH: Ju Ju Aug Aug Septe Nove Decem Ma	FROM FILIPIN IJy 5, 202 IJy 29, 202 Ust 13, 2 Ust 28, 2 mber 24, mber 12, ber 13-20 rch 7, 20	5 3,5 221. (Note: Figure SABAI OS 0 20 0 20 20 20 20 20 20 20 20 20 20 20	596 Trees from previa H	3,289 395 394 400 379 400 151 portation due tr majeure 316		ta verification process.)							
Kuwait Others ource: 1) BOQ Human Ri RETURNIN First Batch Second Batch Third Batch Fourth Batch Sixth Batch Seventh Bat Eighth Batch Ninth Batch	Remains Rep NG FII O. OF R FRO h tch tch tch tch tch tch	0 4 ort No. 459 deted LIPINOS ETURNING M SABAH: Ju Ju Aug Aug Septe Nove Decem Ma Ap	FROM FILIPIN Jly 5, 202 Jly 29, 202 Just 13, 2 Just 28, 2 mber 24, mber 12, ber 13-20 irch 7, 20 irch 7, 20	5 3,5 221. (Note: Figure SABAI OS 0 200 2020 2020 2020 2020 2020 2020	596 Trees from previa H	3,289 395 394 400 379 400 151 portation due tr majeure 316 358		ta verification process.)							
Kuwait Others ource: 1) BOQ Human R RETURNIN First Batch Second Batch Fourth Batch Fourth Batch Sixth Batch Seventh Bat Eighth Batch Ninth Batch Tenth Batch	Remains Rep NG FII O. OF R FRO h tch ch ch ch ch ch ch ch ch ch ch ch ch	0 4 ort No. 459 deted LIPINOS ETURNING M SABAH: Ju Ju Aug Aug Septe Nove Decem Ma Ap	FROM FILIPIN Jly 5, 202 Jly 29, 202 Jly 202 Jly 29, 20	5 3,5 221. (Note: Figure SABAI OS 0 200 2020 2020 2020 2020 2020 2020	51 596 Frees from previo	3,289 395 394 400 379 400 151 portation due tr majeure 316 358 496		ta verification process.)							
Kuwait Others ource: 1) BOQ Human Ri RETURNIN First Batch Second Batch Fourth Batch Fourth Batch Sixth Batch Seventh Batch Seventh Batch Ninth Batch Tenth Batch Tenth Batch	Remains Rep NG F11 IO. OF R FRO h tch ch ch ch ch ch ch ch ch ch ch ch ch c	0 4 4 ort No. 459 dated ETURNING M SABAH: Ju Aug Aug Septe Nove Decem Ma Ap Ma 1, 4,683 rem	FROM FILIPIN Jy 5, 202 Jy 29, 202 Jy 20, 202 Jy 202	5 3,5 221. (Note: Figure SABAI OS 0 200 200 2020 2020 2020 2020 2020 2	51 596 res from previ H Failed de titll in Saba	3,289 395 394 400 379 400 151 portation due tr majeure 316 358 496 h for transfer.	o force								
Kuwait Others ource: 1) BOQ Human Ri RETURNIN TOTAL NO First Batch Second Batch Third Batch Fourth Batch Sixth Batch Sixth Batch Seventh Batch Seventh Batch Ninth Batch Tenth Batch As of June ource: 1) OCD BARMM F	Remains Rep NG F11 IO. OF R FRO h tch ch ch tch ch ch ch ch ch ch ch ch ch ch ch ch c	0 4 4 ort No. 459 dated LIPINOS ETURNING M SABAH: Ju Ju Aug Aug Septe Nove Decem Ma Ap Ma 1, 4,683 rem 122 May 2021. (No	FROM FILIPIN Juy 5, 202 Juy 29, 202 Just 13, 2 Just 28, 2 mber 24, mber 12, ber 13-20 mch 7, 20 mch 7, 20 mil 17, 20 ay 22, 202 Juaining Fill te: Figures fi	5 3,5,021. (Note: Figu 1 SABAI 00 00 00 00 00 00 00 00 00 00 00 00 00	51 596 res from previo 4 Failed de till in Saba	3,289 395 394 400 379 400 151 portation due t majeure 316 358 496 h for transfer. due to data verificat	o force								
Kuwait Others ource: 1) BOQ Human Ri RETURNIN TOTAL NO First Batch Second Batch Third Batch Fourth Batch Sixth Batch Sixth Batch Seventh Batch Seventh Batch Ninth Batch Tenth Batch As of June ource: 1) OCD BARMM F	Remains Rep NG F11 IO. OF R FRO h tch ch ch tch ch ch ch ch ch ch ch ch ch ch ch ch c	0 4 4 ort No. 459 dated ETURNING M SABAH: Ju Aug Aug Septe Nove Decem Ma Ap Ma 1, 4,683 rem	FROM FILIPIN Juy 5, 202 Juy 29, 202 Just 13, 2 Just 28, 2 mber 24, mber 12, ber 13-20 mch 7, 20 mch 7, 20 mil 17, 20 ay 22, 202 Juaining Fill te: Figures fi	5 3,5,021. (Note: Figu 1 SABAI 00 00 00 00 00 00 00 00 00 00 00 00 00	51 596 res from previo 4 Failed de till in Saba	3,289 395 394 400 379 400 151 portation due t majeure 316 358 496 h for transfer. due to data verificat	o force	s.)							
Kuwait Others ource: 1) BOQ Human Ri RETURNIN TOTAL NG First Batch Second Batch Fourth Batch Fourth Batch Sixth Batch Seventh Batch Seventh Batch Ninth Batch Tenth Batch Cource: 1) OCD BARMM R	Remains Rep NG F11 IO. OF R FRO h tch ch ch ch ch ch ch ch ch ch ch ch ch c	0 4 4 ort No. 459 dated IPINOS ETURNING MSABAH: Ju Aug Aug Septe Nove Decem Ma Ap Ma 1, 4,683 rem 122 May 2021. (No S TRAVI	FROM FILIPIN Juy 5, 202 Jy 29, 202 Just 13, 2 Just 28, 2 mber 24, mber 12, ber 13-20 rch 7, 20 rch 7, 20 r	5 3,5 021. (Note: Figu I SABAI OS 0 200 200 2020 2020 2020 2020 2020 2	51 596 res from previt H Failed de titll in Saba	3,289 395 394 400 379 400 151 portation due to majeure 316 358 496 th for transfer. r due to date verificat	o force		T	RED LIST					
Kuwait Others ource: 1) BOQ Human Re RETURNIN First Batch Second Batch Fourth Batch Fourth Batch Sixth Batch Sixth Batch Seventh Batch Ninth Batch Tenth Batch As of June ource: 1) OCD BARMM F	Remains Rep NG FII IO. OF R FRO h tch ch ch tch ch tch ch ch ch ch ch ch ch ch ch ch ch ch c	0 4 4 ort No. 459 deted IPINOS ETURNING M SABAH: Ju Aug Aug Septe Nove Decem Ma Ap Ma 1, 4,683 rem 22 May 2021. (No S TRAVI	FROM FILIPIN aly 5, 202 ly 29, 202 ust 13, 2 ust 28, 2 mber 24, mber 12, ber 13-20 urch 7, 20 urch	5 3,5 3,5 221. (Note: Figure 1 SABAI OS 0 0 20 0 20 0 20 0 20 20 20 20 20 21 21 21 21 21 21 21 21 21 21 21 21 21	Failed de till in Sabaoorts may diffe	3,289 395 394 400 379 400 151 portation due to majeure 316 358 496 h for transfer. due to data verificat	o force	s.)	T	REDILIST					
Kuwait Others ource: 1) BOQ Human Ri RETURNIN TOTAL NO First Batch Second Batch Third Batch Fourth Batch Sixth Batch Sixth Batch Seventh Batch Seventh Batch Leighth Batch Tenth Batch Tenth Batch COUR	Remains Rep NG FII IO. OF R FRO h tch ch ch ch ch ch ch ch ch ch ch ch ch c	0 4 4 ort No. 459 dated IPINOS ETURNING MSABAH: Ju Aug Aug Septe Nove Decem Ma Ap Ma 1, 4,683 rem 122 May 2021. (No S TRAVI	FROM FILIPIN July 5, 202 Jy 29, 202 Just 13, 2 Just 28, 2 mber 24, mber 12, ber 13-20 mrch 7, 20 mrch 7, 20 mr	5 3,5 3,5 221. (Note: Figure I SABAI OS 0 20 20 0 20 20 20 20 20 20 20 20 20 20	51 596 res from previt H Failed de titll in Saba	3,289 395 394 400 379 400 151 portation due to majeure 316 358 496 th for transfer. r due to date verificat	o force	s.)	T	REDLIST					
Kuwait Others ource: 1) BOQ Human Ri RETURNIN TOTAL NG First Batch Second Batch Fourth Batch Fourth Batch Sixth Batch Sixth Batch Seventh Batch Ninth Batch Tenth Batch Court American Sam Cayman Islan Comoros Falkland Islands (M	Remains Rep NG FII O. OF R FRO h tch ch ch tch ch ch ch ch ch ch ch ch ch ch ch ch c	0 4 4 ort No. 459 dated ETURNING MSABAH: Ju Aug Aug Septe Nove Decem Ma Ap 12 May 2021. (No S TRAVI C S TRAVI	FROM FILIPIN aly 5, 202 by 29, 202 ust 13, 2 ust 28, 2 mber 24, mber 12, ber 13-20 rrch 7, 20 rril 17, 20 ay 22, 202 rril 17, 20 rril 17, 20 r	5 3,5 3,5 221. (Note: Figure I SABAI OS 0 20 20 20 20 20 20 20 20 21 21 21 21 21 21 21 21 21 21 21 21 21	Failed de control de c	3,289 395 394 400 379 400 151 portation due to majeure 316 358 496 h for transfer. r due to data verificat sint Eusta Sint Eusta Bhutan Kiribati	o force	s.)	T	RED LIST					
Kuwait Others ource: 1) BOQ Human Ru RETURNIN First Batch Second Batch Fourth Batch Fourth Batch Fourth Batch Sixth Batch Seventh Batch Ninth Batch Ninth Batch Court American Sam Cayman Islan Comoros Falkland Islands (M	Remains Rep NG FII IO. OF R FRO h tch ch ch tch ch ch ch ch ch ch ch ch ch ch ch ch c	0 4 4 ort No. 459 deted IPINOS ETURNING MSABAH: Ju Aug Aug Septe Nove Decem Ma Ap 22 May 2021. (No S TRAVI C S TRAVI	FROM FILIPIN aly 5, 202 ly 29, 202 ust 13, 2 ust 28, 2 mber 24, mber 12, ber 13-202 rich 7, 202 rich 7, 202 ric	5 3,5 3,5 3,5 221. (Note: Figure 1 SABAI OOS 0 0 20 0 20 0 20 0 20 20 20 20 20 20 21 21 21 21 21 21 21 21 21 21 21 21 21	Failed de Failed de till in Saba	3,289 395 394 400 379 400 151 portation due to majeure 316 358 496 h for transfer. due to data verificat Sint Eustat Bhutan Kinbati Nicaragu	o force	s.)	T	RED LIST					
Kuwait Others ource: 1) BOQ Human Ri RETURNIN TOTAL NG First Batch Second Batch Fourth Batch Fourth Batch Sixth Batch Sixth Batch Seventh Batch Ninth Batch Tenth Batch Court American Sam Cayman Islan Comoros Falkland Islands (M	Remains Rep NG FII IO. OF R FRO h tch ch ch tch ch ch ch ch ch ch ch ch ch ch ch ch c	0 4 4 ort No. 459 dated ETURNING MSABAH: Ju Aug Aug Septe Nove Decem Ma Ap 12 May 2021. (No S TRAVI C S TRAVI	FROM FILIPIN July 5, 202 July 29, 202 July 29, 202 July 29, 202 July 29, 202 July 29, 202 July 29, 202 July 28, 20 There 13, 202 July 29, 202 July 20, 202 Ju	5 3,5 3,5 3,5 221. (Note: Figure I SABAI OS 0 20 20 20 20 20 20 20 20 20 20 20 20 2	Failed de control de c	3,289 395 394 400 379 400 151 portation due to majeure 316 358 496 h for transfer. r due to data verificat sint Eusta Sint Eusta Bhutan Kiribati	o force	a) YELLOW LIS		RED LIST					
Kuwait Others ource: 1) BOQ Human Ri RETURNIN First Batch Second Batch Fourth Batch Fourth Batch Fifth Batch Sixth Batch Seventh Batch Ninth Batch Tenth Batch Anerican Sam Cayman Islan Comoros Falkland Islands (M Mali New Zealan	Remains Rep NG FII IO. OF R FRO h tch ch ch ch ch ch ch ch ch ch ch ch ch c	0 4 ort No. 459 dated ETURNING M SABAH: Ju Aug Aug Septe Nove Decem Ma 22 May 2021. (No S TRAVI C S S TRAVI C S S TRAVI C S S S S S S S S S S S S S S S S S S S	FROM FILIPIN aly 5, 202 by 29, 202 ust 13, 2 ust 28, 2 mber 24, mber 12, ber 13-20 rrch 7, 20 rril 17,	5 3,5 3,5 3,5 221. (Note Figu I SABAI OS 0 20 20 20 20 20 20 20 20 20 20 21 21 21 21 21 21 21 21 21 21 21 21 21	Failed de Failed de CATION trea uru Korea n Islands istan nga	3,289 395 394 400 379 400 151 portation due to majeure 316 358 496 h for transfer. r due to data verificat Saba Sint Eustal Bhutan Kiribati Nicaragu Saint Hele	o force	») YELLOW LIS All other countries/territori	es/	RED LIST					
Kuwait Others ource: 1) BOQ Human Ri RETURNIN First Batch Second Batch Fourth Batch Fourth Batch Sixth Batch Sixth Batch Seventh Batch Seventh Batch Ninth Batch Tenth Batch As of June Ource: 1) OCD BARMM F COUR American Sam Cayman Islam Comoros Falkland Islands (M Mali New Zealan Palau	Remains Rep NG FII IO. OF R FRO h tch ch ch ch ch ch ch ch ch ch ch ch ch c	0 4 4 ort No. 459 dated IPINOS EETURNING M SABAH: Ju Aug Aug Septe Nove Decem Ma 200 Ma 11, 4,683 rem 122 May 2027. (No S TRAVI Cha Syri Tokel Tuva Yem Burkina Republic o Hung Federated S	FROM FILIPIN Juy 5, 202 Jy 29, 202 Just 13, 2 Just 28, 2 mber 24, mber 12, ber 13-20 Just 28, 2 mber 14, mber 12, ber 13-20 Just 28, 2 Just 28, 2 J	5 3,5 3,5 3,5 221. (Note Figu I SABAI OS 0 20 20 20 20 20 20 20 20 20 20 21 21 21 21 21 21 21 21 21 21 21 21 21	Tea Failed de till in Saba SATION trea uru Korea n Islands istan nga	3,289 395 394 400 379 400 151 portation due tr majeure 316 358 496 h for transfer. r due to data verificat Saba Sint Eustat Bhutan Kiribati Nicaragu Saint Hele Sudan	o force	a) YELLOW LIS	es/						
Kuwait Others ource: 1) BOQ Human Ri RETURNIN First Batch Second Batch Fourth Batch Fourth Batch Sixth Batch Sixth Batch Seventh Batch Seventh Batch Ninth Batch Tenth Batch Cource: 1) OCD BARMM F COUR American Sam Cayman Islan Comoros Falkland Islands (M Mali New Zealan Palau Saint Pierre and M	Remains Rep NG FII O. OF R FRO h tch ch ch tch ch tch ch ch ch ch ch ch ch ch ch ch ch ch c	0 4 4 ort No. 459 dated ETURNING M SABAH: Ju Aug Aug Septe Nove Decem Ma Ap Ma 11, 4,683 rem 22 May 2021. (No S TRAVI S TRAVI S TRAVI S TRAVI Cha Republic o Hung Federated S Micron	FROM FILIPIN Juy 5, 202 Jy 29, 202 Just 13, 2 Just 28, 2 mber 24, mber 12, ber 13-20 min 17, 202 arch 7, 20 min 17, 202 ay 22, 202 anong Fil Hor: Figures In EL CL. GREEN L a au Ju Ben Fasso d f Congo ary States of esia	5 3,5 3,5 221. (Note: Figure I SABAI OS 0 20 20 0 20 0 20 20 20 20 20 20 20 20	51 596 res from previ H Failed de Failed de still in Sabe costs may diffe CATION trea uru Korea n Islands istan nga kistan eroon Mainland)	3,289 395 394 400 379 400 151 portation due tr majeure 316 358 496 h for transfer. r due to data ventical Saba Sint Eustal Bhutan Kiribati Nicaragu Saint Hele Sudan Tanzani	o force	s.) YELLOW LIS All other countries/territori jurisdictions no	es/						
Kuwait Others ource: 1) BOQ Human Ri RETURNIN First Batch Second Batch Fourth Batch Fourth Batch Sixth Batch Sixth Batch Seventh Batch Seventh Batch Cource: 1) OCD BARMM F COUR American Sam Cayman Islan Comoros Falkland Islands (M Mali New Zealan Palau Saint Pierre and M Taiwan	Remains Rep NG F11 IO. OF R FRO h tch ch ch ch ch ch ch ch ch ch ch ch ch c	0 4 4 ort No. 459 dated IPINOS EETURNING M SABAH: Ju Aug Aug Septe Nove Decem Ma 200 Ma 11, 4,683 rem 122 May 2027. (No S TRAVI Cha Syri Tokel Tuva Yem Burkina Republic o Hung Federated S	FROM FILIPIN July 5, 202 Jy 29, 202 Jy 29, 202 July 29, 202 July 29, 202 July 29, 202 July 28, 20 mber 13, 20 mer 12, ber 13-20 mil 17, 202 July 22, 202 Jul	5 3,5 221. (Note: Figu SABAI OS 0 200 200 2020 2020 2020 2020 2020 2	Tea Failed de till in Saba SATION trea uru Korea n Islands istan nga	3,289 395 394 400 379 400 151 portation due tr majeure 316 358 496 h for transfer. r due to data ventical Saba Sint Eustal Bhutan Kiribati Nicaragu Saint Hele Sudan Tanzani	o force	s.) YELLOW LIS All other countries/territori jurisdictions no	es/						
Kuwait Others ource: 1) BOQ Human Ri RETURNIN First Batch Second Batch First Batch Second Batch Fourth Batch Sixth Batch Sixth Batch Seventh Batch Seventh Batch Courth Batch Tenth Batch As of June Courte: 1) OCD BARMM F COURT American Sam Cayman Islan Comoros Falkland Islands (M Mali New Zealan Palau Saint Pierre and M Taiwan Cook Island:	Remains Rep NG F11 IO. OF R FRO h tch ch ch ch ch ch ch ch ch ch ch ch ch c	0 4 4 ort No. 459 dated IPINOS ETURNING MSABAH: Ju Aug Aug Septe Nove Decem Ma Aug Septe Nove Decem Ma 1, 4,683 rem 22 May 2021. (No S TRAVI Cha Syri Tokel Tuva Yem Burkina Republic o Hung Federated S Micron	FROM FILIPIN aly 5, 202 by 29, 202 ust 13, 2 ust 28, 2 mber 24, mber 12, ber 13-20 rrch 7, 20 rrch	5 3,5 3,5 3,5 3,5 3,5 3,5 3,5 3,5 3,5 3,	Failed de Failed de Failed de CATION Korea In Islands istan nga kistan eroon Aainland) bouti gascar serrat	3,289 395 394 400 379 400 151 portation due tr majeure 316 358 496 h for transfer. r due to data ventical Saba Sint Eustal Bhutan Kiribati Nicaragu Saint Hele Sudan Tanzani	o force	s.) YELLOW LIS All other countries/territori jurisdictions no	es/						

Sources: 1) IATF Resolution 141-B s. 2021 dated 30 September 2021.

Prepared by:

Reviewed by:

Approved by:

ARMAINS. TUYAY (SGD) SH Duty Staff

(SGD) MARVIN T MANZANO Officer, TG MROF Coordination Center DIR. BERNARDO RAFAELITO R ALEJANDRO IV, CESO IV, MNSA Head, TG MROF Coordination Center

Republic of the Philippines Inter-Agency Task Force FOR THE MANAGEMENT OF EMERGENCY INFECTIOUS DISEASE NATIONAL TASK FORCE COVID-19 **Task Group on Management of Returning Overseas Filipinos**

NARRATIVE REPORT 18 October 2021

ACTIONS TAKEN: Management of Returning Overseas Filipinos (MROF)

The Task Group on Management of Returning Overseas Filipinos (TG-MROF) was created by the National Incident Command-National Task Force COVID 19 to solely cater to the medical and social needs of Returning Overseas Filipinos (ROFs). The TG-MROF in coordination with various government agencies, private entities, and other task groups created to response with the prevailing crisis, regional task units, and local government agencies that are task to facilitate the safe return of the ROFs back to their home provinces.

Members: DND, DOTr, DOLE, DILG, DFA, DOT, DSWD, DOH, OCD, OWWA, BOQ, CAAP, MARINA, PCG, PNP and AFP

ARRIVALS: As of 17 October 2021, a total of <u>1,580,412</u> Returning Overseas Filipinos (ROFs) arrived at the NAIA Terminals 1, 2, and 3, Clark International Airport, Mactan-Cebu International Airport, Laoag International Airport, South Harbor, Subic, Bataan, Zamboanga, and Batangas Port. Of which, a total of <u>1,248,025</u> are OFWs (<u>710,000</u> are land-based and <u>538,025</u> are sea-based) and <u>327,439</u> are non-OFWs.

A total of <u>4,948</u> deceased ROFs had arrived in the country from 07 July 2020 – 18 October 2021. Of which, <u>629</u> died due to COVID-19.

TESTING: From May 9, 2020 to 31 January 2021, a total of 810,134 ROFs were tested thru RT-PCR.

6TH DAY OF SWABBING OPERATIONS: From 01 February to 13 May 2021, a total of <u>233,767</u> Returning Overseas Filipinos (ROFs) were tested thru RT-PCR, on the 6th day of their quarantine period.

7TH DAY OF SWABBING OPERATIONS: As of 17 October, a total of <u>422,713</u> Returning Overseas Filipinos (ROFs) were tested thru RT-PCR on the 7th day of their quarantine period. Of which, <u>242,366</u> were tested by PCG, <u>40,670</u> were tested by BOQ Clark, <u>36,528</u> were tested by Detoxicare, <u>41,613</u> were tested by PADL, <u>49,310</u> were tested by DOH-RESU 7, <u>266</u> were tested by M. Mariano Memorial Hospital, <u>3,945</u> were tested by Southern Philippine Medical Center, and <u>8,015</u> were tested by BOQ Subic.

QUARANTINE: As of 18 October 2021, a total of <u>23,695</u> ROFs were confirmed positive with COVID-19. Of which, <u>163</u> are admitted at <u>16</u> quarantine facilities, <u>23,507</u> were able to recover and <u>24</u> died.

OSS-MROF BALIK PROBINSYA AND UWIAN NA PROGRAM: As of 17 October 2021, a total of <u>811,361</u> ROFs were assisted back to their home provinces. Of which, <u>318,962</u> were assisted by land, <u>396,307</u> by air, and <u>96,092</u> by sea.

OWWA COVID-19 RELATED ASSISTANCE TO OFWs: From March 2020 to 10 October, 2021, a total of **<u>728,059</u>** OFWs were assisted by OWWA on their "Returned to Home Regions" program and **<u>754,268</u>** OFWs are also assisted through "OFW Kalinga" program.

RETURNING FILIPINOS (REFs) from SABAH: As of 22 May 2021, a total of <u>3,289</u> REFs from Sabah had arrived in the country. While as of 21 June 2021, a total of <u>4,683</u> remaining Filipinos are still in Sabah for transfer.

TRAVEL BANNED COUNTRIES: As of 30 September 2021, the IATF approved the imposition of travel restriction on Bermuda by placing it under the Red List while 48 countries was listed under Green List effective from October 1, 2021 until October 15, 2021.

Prepared by: 1 ho
(SGD) SHARMAIN B. TUYAY
(SGD) SHARMAIN B. IUYAY
Duty Staff

Reviewed by:

(SGD) MR MARVIN T. MANZANO Officer, TG MROF Coordination Center

Approved by:

DIR. BERNARDO RAFAELITO R. ALEJANDRO IV, CESO IV, MNSA Head, TG MROF Coordination Center