

REPUBLIC OF THE PHILIPPINES

NATIONAL DISASTER RISK REDUCTION AND MANAGEMENT COUNCIL

National Disaster Risk Reduction and Management Center, Camp Aguinaldo, Quezon City, Philippines

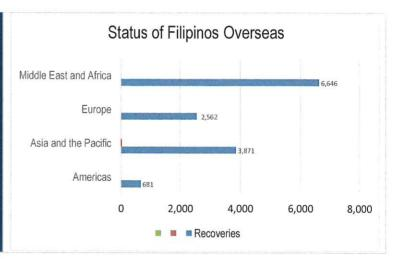
NATIONAL TASK FORCE CORONAVIRUS DISEASE-2019

SITUATIONAL REPORT NO. 567

Issued on 1200H, 20 October 2021 Report Coverage: 19 October 2021

GLOBAL SITUATION



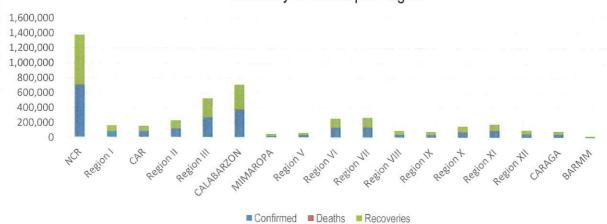


Source: WHO Global Data as of 19 October 2021

PHILIPPINE SITUATION

	TOTAL	NEW	REMARKS
TOTAL CASES	2,735,369	+3,656	
ACTIVE CASES	67,061		2.5% Positivity Rate
DEATHS	40,977	+5	1.50% Case Fatality Rate
RECOVERIES	2,627,331	+228	96.1% Case Recovery Rate

Summary of Cases per Region



P-D-I-T-R STRATEGY

With reference to the National Action Plan (NAP) for COVID-19, the National Task Force is intensifying efforts to PREVENT the spread of the COVID-19, TEST individuals, and communities, ISOLATE those that are identified to be confirmed cases, TREAT and provide with appropriate health care, and REINTEGRATE them back to the community.

DETECT

DETECT entails active screening of those presenting with signs and symptoms of COVID-19 in the community as well as other disease surveillance activities. For this purpose, contact tracing teams have been organized and provided with appropriate training. Summary is as follows:



The overall results of contact tracing are summarized as follows:



Source: DILG data as of 19 October 2021

Also, part of DETECT strategy is the enhancement of the COVID-19 testing capacities of the country. For this purpose, testing laboratories are setup and provided with appropriate licensing. The summary is as follows:

284	39
Licensed RT-PCR and GeneXpert Laboratories	Laboratories with Ongoing Licensing Applications

The overall testing results is summarized as follows:

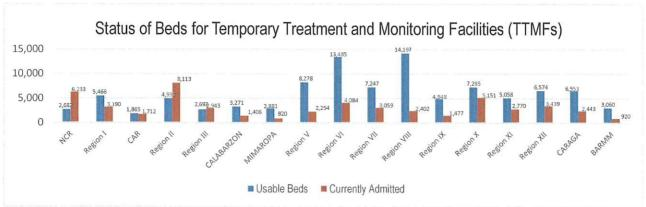
	TOTAL	NEW
TESTS CONDUCTED	22,362,079	+50,556
UNIQUE INDIVIDUALS TESTED	21,015,496	+47,279
POSITIVITY RATE	13.7	5%
BACKLOGS	33	7

To aid in the testing efforts, Mega Swabbing Sites have been established. The outputs of the Mega Swabbing Sites are as follows:

	TOTAL	NEW
ACT MOBILE TEAM	417,611	1 -
MOA ARENA	395,247	1 =2
NINOY AQUINO STADIUM	422,560	1 -
PHILIPPINE SPORTS ARENA	593,582	1-

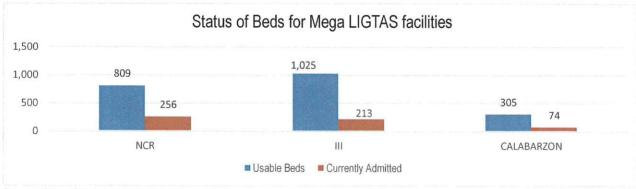
ISOLATE

Isolate involves implementation of measures to separate those identified as exposed and confirmed cases and provide medical interventions to further prevent the spread of the disease. This strategy involves setting up of Temporary Treatment and Monitoring Facilities (TTMFs). The summary of TTMFs established is as follows:



Source: DOH as of 07 September 2021

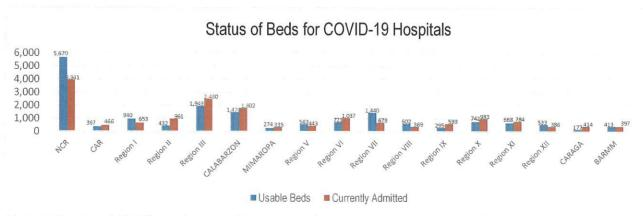
Aside from the TTMFs, Mega LIGTAS facilities have also been established. The summary of occupancies for the Mega LIGTAS facilities is as follows:



Source: DOH as of 15 October 2021

TREAT

For the TREAT strategy, One Hospital Command has been established to facilitate a centralized referral system. Further, wards, isolation, and intensive care units are in operation to provide treatment services for COVID-19 positives. The occupancy rate for all beds dedicated to COVID-19 (Ward, Isolation, Intensive Care) among reporting hospitals is summarized as follows.



Source: DOH as of 07 September 2021

DONATIONS MONITORING

In terms of resources, the following is the summary of total domestic and international donations received by the Philippine government, particularly various medical supplies, monitored by OCD in compliance with the Administrative Order No. 27, s. 2020, signed by the President of the Philippines on 31 March 2020.

12,255 627
Total Domestic Donations Total International Donations

MANAGEMENT OF RETURNING OVERSEAS FILIPINOS

Returning Overseas Filipinos are provided with assistance by facilitating their arrival from different points of origin abroad until their return to their respective homes, and attend to their medical and social needs, in order to give them comfort, ensure their safety, and prevent the spread of COVID-19. The following is the summary of ROFs

1,585,070

Total ROFs Arrivals

818,238

Total Hatid Probinsya Services Provided

For the Chairperson, NDRRMC:

UNDERSECRETARY RICARDO B JALAD

Executive Director, NDRRMC and

Administrator, OCD

REFERENCES: Reports from

World Health Organization

Office of Civil Defense

Department of Health

Department of the Interior and Local Government

Department of Foreign Affairs

ANNEXES:

Breakdown of Returning Overseas Filipinos Breakdown of Resource Management and Logistics

NOTE:

Other reports are available upon request



Republic of the Philippines INTER-AGENCY TASK FORCE FOR THE MANAGEMENT OF EMERGING INFECTIOUS DISEASE NATIONAL TASK FORCE - COVID-19 TASK GROUP RESOURCE MANAGEMENT AND LOGISTICS



Situation Report As of 19 October 2021

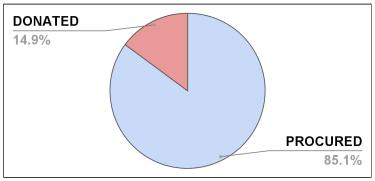
I. DOH-OCD DISTRIBUTION OF SUPPLIES

PARTICULARS	DISPATCHED (PROCURED)	DISPATCHED (DONATED)	DISPATCHED (TOTAL)
Protective Gown	5,509,879	181,635	5,691,514
Protective Suit (Clothing)	5,969,794	213,305	6,183,099
Masks (Surgical)	23,319,579	8,417,576	31,737,155
Head Cover	5,952,274	35,250	5,987,524
Shoe Cover	6,321,149	82,620	6,403,769
Gloves (Surgical)	14,307,812	1,175,900	15,483,712
Goggles	1,050,811	284,498	1,335,309
Masks (N95)	6,224,329	432,025	6,656,354
Masks (KN95)	2,986,742	793,648	3,780,390
Face Shield	4,797,169	439,507	5,236,676
Non-Invasive Ventilator	0	30	30
Alcohol (500ml)	12,608	46,832	59,440

Most distributed medical supply (Procured)	Surgical Mask (23,319,579) pieces
Most distributed medical supply (Donated)	Surgical Mask (8,417,576) pieces
Average Dispatch Percentage (Combined)	96.58%

II. SUMMARY OF PROCURED AND DONATED ITEMS

Total Items Dispatched	114,445,194 individual pieces
Total Procured	97,430,314 individual
Items Dispatched	pieces
Total Donated	17,014,880 individual
Items Dispatched	pieces



III. STATUS OF PROCURED COVID-19 ANTIGEN KITS

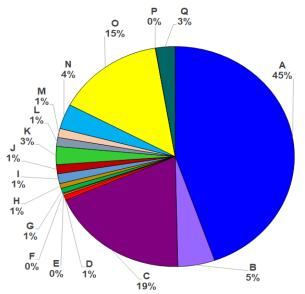
ВАТСН	TOTAL PROCURED	TOTAL DISPATCHED	BALANCE
DATCH 4 (ADDOTT)	E00 000	493,325	6,675
BATCH 1 (ABBOTT)	500,000	98.67%	1.34%
BATCH 2 (SD BIOSENSOR)	E0 000	29,275	20,725
· BATCH 2 (SD BIOSENSOR)	50,000	58.55%	41.45%

IV. **DONATIONS MONITORING (as of 20 April 2021)**

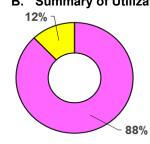
Financial Donations Received by OCD

Α.		ilialiciai Dollatiolis Neceive	u by OCD
	Α		P 16,901,934.27
	В	ANONYMOUS	P 1,903,100.00
	С	ВЈМР	P 7,151,337.94
	D	DBM	P 273,170.00
	E	DENR	P 88,500.00
	F	DILG	P 45,000.00
	G	DOE	P 273,165.10
	Н	DOJ	P 273,165.00
	1	MALACAÑANG	P 546,330.20
	J	MMDA	P 510,000.00
	K	NICA	P 1,000,000.00
	L	NSC	P 500,000.00
	М	OCD	P 499,700.00
	Ν	PHILIPPINE MARINE	P 1,390,350.00
	0	PHILIPPINE NAVY	P 5,506,950.00
	Р	PRIVATE DONATIONS	P 15,000.00
	Q	TRANSGLOBAL	P 1,000,000.00
		CONSOLIDATIONS	
DOME	ESTI	C CASH DONATIONS RECEIV	/ED BY OCD
,			

РНР 37,877,702.51



B. Summary of Utilization for Cash Donations (as of 20 April 2021)



Total Cash Donations Received by OCD	Php 37,877.702.51
Cash Donations Utilized	Php 33,279,155.13
Funds Available	Php 4,583,547.38

Donations Summary

	DOMESTIC DONATION	INTERNATIONAL DONATION	GRAND TOTAL
MEDICAL SUPPLIES AND EQUIPMENT	8434	556	8990
WATER AND FOOD ITEMS	1960	4	1964
NON-FOOD ITEMS	1356	32	1388
SERVICES	164	6	170
CASH	163	-	163
VARIOUS DONATIONS	131	24	155
OTHERS	37	-	37
VACCINES	7	5	12
RENTALS	3	-	3
Total	12255	627	12882

Prepared by:

Reviewed by

(SGD) GERRY JONES M BASILIO

Duty Staff

(SGD) JOSE ANGELO A MANGAOANG

Officer-on-duty

Approved by:

(SGD) DIRECTOR BERNARDO RAFAELITO R ALEJANDRO IV, CESO IV, MNSA Head, Task Group Resource Management and Logistics



Republic of the Philippines INTER-AGENCY TASK FORCE FOR THE MANAGEMENT OF EMERGING INFECTIOUS DISEASE NATIONAL TASK FORCE - COVID 19



Task Group on Management of Returning Overseas Filipinos

Summary Report

19 October 2021

TOTAL ARRIVAL OF ROFs

1,585,070

OFWs

1,251,606

LAND-BASED

712,403

SEA-BASED

539,203



NON-OFWs

328,516

DECEASED OFs

4,948

OSS-MROF BALIK PROBINSYA AND
UWIAN NA PROGRAM

TOTAL ASSISTED ROFS: 818,238

402,510

96,092

319,636

OWWA COVID-19 RELATED
ASSISTANCE TO OFWs

RETURNED TO : 728,059 HOME REGIONS

OFW KALINGA: 754,268

TOTAL NO. OF RETURNING FILIPINOS FROM SABAH (As of 22 May 2021)

3,289

TOTAL of ROFs TESTED on the 7TH DAY SWABBING OPERATIONS (14 May - 18 October 2021)

424,382

HEALTH STATUS of ROFs





Republic of the Philippines INTER-AGENCY TASK FORCE FOR THE MANAGEMENT OF EMERGING INFECTIOUS DISEASE NATIONAL TASK FORCE AGAINST COVID-19



Task Group on Management of Returning Overseas Filipinos

TG-MROF Daily Operational Report as of 19 October 2021

	TOTAL ARRIVAL ON AIRPORT: 1,515,331														
ROFs	NINOY AQUINO INTERNATIONAL AIRPORT								MACTAN-CEBU INTERNATIONAL		LAOAG	DAVAO AIRPORT	SUBIC AIRPORT	GRAND TOTAL ARRIVAL OF ROFs	
	Terminal 1 Terminal 2		ninal 2	Terminal 3 AIRPORT		AIRPORT AIRPORT									
		il 2020 - ber 2021)	(23 April 2020 - 18 October 2021)			y 2020 - ber 2021)		ne 2020 - ber 2021)		une 2020 - (18 June - 1 tober 2021) October 202		(27 June - 18 October 2021)	(18 June - 18 Oct. 2021)		
	Now	Cumulative	Now	Cumulative	Now	Cumulative	Now	Cumulative	Now	Cumulative	Cumulative	Cumulative	Cumulative	Now	Cumulative
SUBTOTAL	1,258	377,798	851	483,934	1,109	349,182	448	162,206	583	129,318	266	3,945	8,682	4,378	1,585,070
OFWs	1,104	319.327	448	336,635	768	-	381	147,974	571	102.020	251	3,490	8,520	3,301	1,251,606
Land-based	926	228,315	39	214.076	594	146,404	222	74,786	313	37,406	241	3,112	8,063	2,094	712,403
Sea-based	178	91.012	409	122,559	174	122,194	159	73,188	258	64,614	10	378	457	1,207	539,203
NON-OFWs	154	58,471	403		341	80,584	67	14,232	112		15	455	162	1,077	328,516
Deceased OFs	154		403	147,299	341	60,564	07	14,202	112	27,200	1			4	4,948

				TOTA	AL ARRIV	AL ON SE	APORT:	64,791						
ROFs	MAI	NILA	CI	EBU	SU	BIC	BA	TAAN		-TAWI/ DANGA	DAV	AO	BATAN	GAS
	Now	Cumulative	Now	Cumulative	Now	Cumulative	Now	Cumulative	Now	Cumulative	Now	Cumulative	Now	Cumulative
SUBTOTAL	29	58,406	0	622	0	1,020	0	1,085	0	3,289	0	52	0	317
OFWs	29	58,406	0	622	0	1,020	0	1,085	0	3,289	0	52	0	317
C bd	29	58 406	0	622	0	1.020	0	1.085	0	3,289	0	52	0	317

Sources: 1) OSS Report deted 18 October 2021, 2) BOQ Report No. 517 deted 19 October 2021, 3) BOQ Human Remains Report No. 460 deted 19 October 2021, and 4) OCD BARMM Report deted 22 May 2021.

		AIRPORTS										
DOE-		NAIA		CLARK		MACTAN-CEBU INTERNATIONAL		GRAND TOTAL OF TESTED ROFS				
ROFs	Terminal 1	Terminal 2	Terminal 3	INTERNATIONAL AIRPORT			PORT					
	Cumulative	Cumulative	Cumulative	Cumulat	ive	Cum	ulative	Cumulative				
SUBTOTAL	193,297	270,090	186,044	67,026		42,925		810,139				
RT-PCR (Viral Test)					I							
Conducted by PCG	170,310	210,044	161,860	67,026		42,925		702,922				
Arranged by LMA	2,256	2,011	0	0		0		4,267				
Arranged by MARIKINA LGU	20	27	44	0		0		91				
Arranged by PAMPANGA LGU	907	1,747	592	0		0		3,246				
Conducted by PAGSS/PADL	19,804	0	23,548	0		0		43,352				
Conducted by PAL/DETOXICARE	0	56,261	0	0		0		56,261				
			8	EAPORTS								
ROFs	MANILA	CEBU	SUBIC	BATAAN	TAWI-		DAVAO					
	Cumulative	Cumulative	Cumuletive	Cumulative	Cumui	lative	Cumulative					
	47,509	119	438	697	1,9	96	8					

697

1.986

8

119 Sources: 1) OSS Report dated 31 January 2021, and 2) BOQ Report No. 258 dated 02 February 2021.

438

6TH DAY SWABBING OPERATIONS

Conducted by PCG 47,509

Agency	GRAND TOTAL OF TESTED ROFs
	Cumulative
SUBTOTAL	233,767
RT-PCR (Viral Test)	
PCG	154,815
BOQ	25,082
DETOXICARE	19,795
PADL	22,727
PRIMERCARE	11,348

Source: 1) OSS Report dated 15 May 2021. (Note: Figures from previous reports may differ due to data verification process.)

7TH DAY SWARRING OPERATIONS (May 14 October 18, 2021)

		GRAND TOTAL OF					
Agency	NAIA	CLARK	CEBU	LAOAG	DAVAO	SUBIC	TESTED ROFs
	Cumulative	Cumulative	Cumulative	Cumulative	Cumulative	Cumulative	Cumulative
SUBTOTAL	317,185	44,961	50,010	266	3,945	8,015	424,382
RT-PCR (Viral Test)					A		
PCG/GOVT LABS	243,158	0	0	0	0	0	243,158
BOQ CLARK	0	40.847	0	0	0	0	40,847
DETOXICARE	36,528		0	0	0	0	36,528
PADL	37,499	4,114	0	0	0	0	41,613
DOH-RESU 7	0	0	50,010	0	0	0	50,010
M. MARIANO MEM HOSPITAL	0	0	0	266	0	0	266
SOUTHERN PHIL MED CTR	0	0	0	0	3,945	0	3,945
BOQ SUBIC	0	0	0	0	0	8,015	8,015

Source: 1) OSS Report dated 18 October 2021. (Note: Figures from previous reports may differ due to date verification process.)



Republic of the Philippines INTER-AGENCY TASK FORCE FOR THE MANAGEMENT OF EMERGING INFECTIOUS DISEASE NATIONAL TASK FORCE AGAINST COVID-19



Task Group on Management of Returning Overseas Filipinos

TG-MROF Daily Operational Report as of 19 October 2021

ROFs IN TREATMENT AND MONITORING FACILITIES							ROFs IN ACCOMMODATION ESTABLISHMENTS (AEs)			
No. of QFs	Confirm	ed Positive	Adı	mitted	Rec	overed	D	eaths	No. of AEs	Non-OFWs
40	Now	Cumulative	Now	Cumulative	Now	Cumulative	Now	Cumulative	0	0
16 20 2	23.715	0	159	24	23.531	0	24	v		

Source: 1) BOQ Report No. 517 dated 19 October 2021. (Note: Figures from previous reports may differ due to date verification process.)

	MODE				
ROFs ASSISTED	Air (NAIA T2)	Land (PITX)	Sea (N. Harbor)	GRAND TOTAL	
THRU THEIR DESTINATION	Cumulative	Cumulative	Cumulative		
	402,510	319,636	96,092	818,238	

Sources: 1) OSS Report as of 18 October 2021, 2) PITX Report (Uwian Na Program) dated 19 October 2021, and "DOTr (Hatid Tulong Program) Report dated 14 May 2021.

*Data starting from June 2 includes LSI and APOR. (Note: Figures from previous reports may differ due to data verifications)

OWWA COVID-19 RELATED ASSISTANCE TO OFWs (March 2020 - October 10, 2021)

Returned to Home Regions	728,059
OFW Kalinga	754,268

Source: 1) OWWA Monitoring Report dated 10 October 2021

COUN	CAUSE OF DEATH			
COUNTRY	NOW	CUMULATIVE		CUMULATIVE
TOTAL	4	4,948		4,948
Saudi Arabia	0	798	COVID-19	629
USA	0	287	NON COVID-19	4,319
United Arab Emirates	0	149		
Qatar	0	67	1	
Kuwait	0	51	1	
Others	4	3,596	1	

	ETURNING FILIPINOS M SABAH;	3,289
First Batch	July 5, 2020	395
Second Batch	July 29, 2020	394
Third Batch	August 13, 2020	400
Fourth Batch	August 28, 2020	379
Fifth Batch	September 24, 2020	400
Sixth Batch	November 12, 2020	151
Seventh Batch	December 13-20, 2020	Failed deportation due to force majeure
Eighth Batch	March 7, 2021	316
Ninth Batch	April 17, 2021	358
Tenth Batch	May 22, 2021	496

Source: 1) OCD BARMM Report dated 22 May 2021. (Note: Figures from previous reports may differ due to data verification process.)

COUNTRIES TRAVEL CLASSIFICATION

	GREEN LIST							
American Samoa	Syria	Eritrea	Saba					
Cayman Islands	Tokelau	Nauru	Sint Eustatius					
Comoros	Tuvalu	North Korea	Bhutan					
Falkland Islands (Malvinas)	Yemen	Solomon Islands	Kiribati	7	Bermuda			
Mali	Burkina Faso	Tajikistan	Nicaragua					
New Zealand	Chad	Tonga	Saint Helena	All other				
Palau	Republic of Congo	Uzbekistan	Sudan	countries/territories/				
Saint Pierre and Miquelon	Hungary	Cameroon	Tanzania	iurisdictions not				
Taiwan	Federated States of Micronesia	China (Mainland)	Turkmenistan	otherwise listed.				
Cook Islands	Niger	Djibouti						
Marshall Islands	Poland	Madagascar						
Niue	Sierra Leone	Montserrat						
Samoa	Algeria	Northern Mariana Islands						

Sources: 1) IATF Resolution 141-B s. 2021 dated 30 September 2021

Prepared by:

Reviewed by:

Approved by:

(SGD) SHARMAIN B. TUYAY Duty Staff

(SGD) MARVIN T MANZANO Officer, TG MROF Coordination Center (SGD)DIR. BERNARDO RAFAELITO R ALEJANDRO IV, CESO IV, MNSA

Head, TG MROF Coordination Center

Republic of the Philippines Inter-Agency Task Force FOR THE MANAGEMENT OF EMERGENCY INFECTIOUS DISEASE NATIONAL TASK FORCE COVID-19

Task Group on Management of Returning Overseas Filipinos

NARRATIVE REPORT 19 October 2021

ACTIONS TAKEN: Management of Returning Overseas Filipinos (MROF)

The Task Group on Management of Returning Overseas Filipinos (TG-MROF) was created by the National Incident Command-National Task Force COVID 19 to solely cater to the medical and social needs of Returning Overseas Filipinos (ROFs). The TG-MROF in coordination with various government agencies, private entities, and other task groups created to response with the prevailing crisis, regional task units, and local government agencies that are task to facilitate the safe return of the ROFs back to their home provinces.

Members: DND, DOTr, DOLE, DILG, DFA, DOT, DSWD, DOH, OCD, OWWA, BOQ, CAAP, MARINA, PCG, PNP and AFP

ARRIVALS: As of 18 October 2021, a total of <u>1,585,070</u> Returning Overseas Filipinos (ROFs) arrived at the NAIA Terminals 1, 2, and 3, Clark International Airport, Mactan-Cebu International Airport, Laoag International Airport, South Harbor, Subic, Bataan, Zamboanga, and Batangas Port. Of which, a total of <u>1,251,606</u> are OFWs (<u>712,403</u> are land-based and <u>539,203</u> are sea-based) and <u>328,516</u> are non-OFWs.

A total of <u>4,948</u> deceased ROFs had arrived in the country from 07 July 2020 – 18 October 2021. Of which, <u>629</u> died due to COVID-19.

TESTING: From May 9, 2020 to 31 January 2021, a total of 810,134 ROFs were tested thru RT-PCR.

6TH **DAY OF SWABBING OPERATIONS:** From 01 February to 13 May 2021, a total of **233,767** Returning Overseas Filipinos (ROFs) were tested thru RT-PCR, on the 6th day of their quarantine period.

7TH **DAY OF SWABBING OPERATIONS:** As of 18 October, a total of <u>424,382</u> **Returning Overseas Filipinos (ROFs)** were tested thru RT-PCR on the 7th day of their quarantine period. Of which, <u>243,158</u> were tested by PCG, <u>40,847</u> were tested by BOQ Clark, <u>36,528</u> were tested by Detoxicare, <u>41,613</u> were tested by PADL, <u>50,010</u> were tested by DOH-RESU 7, <u>266</u> were tested by M. Mariano Memorial Hospital, <u>3,945</u> were tested by Southern Philippine Medical Center, and <u>8,015</u> were tested by BOQ Subic.

QUARANTINE: As of 19 October 2021, a total of <u>23,715</u> ROFs were confirmed positive with COVID-19. Of which, <u>159</u> are admitted at <u>16</u> quarantine facilities, <u>23,531</u> were able to recover and <u>24</u> died.

OSS-MROF BALIK PROBINSYA AND UWIAN NA PROGRAM: As of 18 October 2021, a total of $\underline{818,238}$ ROFs were assisted back to their home provinces. Of which, $\underline{319,636}$ were assisted by land, $\underline{402,510}$ by air, and $\underline{96,092}$ by sea.

OWWA COVID-19 RELATED ASSISTANCE TO OFWs: From March 2020 to 10 October, 2021, a total of <u>728,059</u> OFWs were assisted by OWWA on their "Returned to Home Regions" program and <u>754,268</u> OFWs are also assisted through "OFW Kalinga" program.

RETURNING FILIPINOS (REFs) from SABAH: As of 22 May 2021, a total of <u>3,289</u> REFs from Sabah had arrived in the country. While as of 21 June 2021, a total of <u>4,683</u> remaining Filipinos are still in Sabah for transfer.

TRAVEL BANNED COUNTRIES: As of 30 September 2021, the IATF approved the imposition of travel restriction on Bermuda by placing it under the Red List while 48 countries was listed under Green List effective from October 1, 2021 until October 15, 2021.

Prepared by:

Reviewed by:

SHARMAIN B. TUYAY

Duty Staff

(SGD) MR MARVIN T. MANZANO
Officer, TG MROF Coordination Center

Approved by:

(SGD) DIR. BERNARDO RAFAELITO R. ALEJANDRO IV, CESO IV, MNSA

Head, TG MROF Coordination Center