

REPUBLIC OF THE PHILIPPINES

NATIONAL DISASTER RISK REDUCTION AND MANAGEMENT COUNCIL

National Disaster Risk Reduction and Management Center, Camp Aguinaldo, Quezon City, Philippines

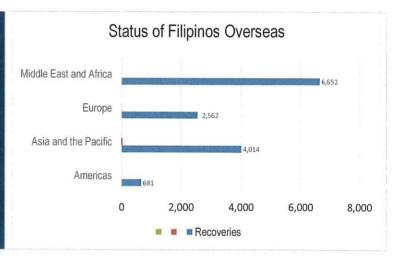
NATIONAL TASK FORCE CORONAVIRUS DISEASE-2019

SITUATIONAL REPORT NO. 576

Issued on 1200H, 29 October 2021 Report Coverage: 28 October 2021

GLOBAL SITUATION



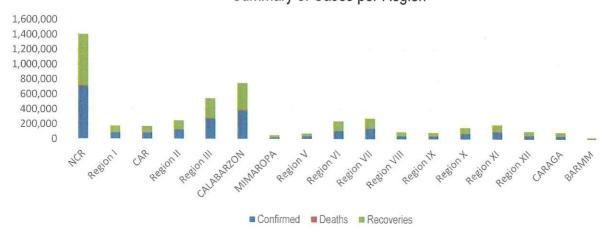


Source: WHO Global Data as of 28 October 2021

PHILIPPINE SITUATION

	TOTAL	NEW	REMARKS
TOTAL CASES	2,779,943	+4,043	
ACTIVE CASES	50,630		1.8% Positivity Rate
DEATHS	42,621	+44	1.53% Case Fatality Rate
RECOVERIES	2,686,692	+3,224	96.6% Case Recovery Rate

Summary of Cases per Region



P-D-I-T-R STRATEGY

With reference to the National Action Plan (NAP) for COVID-19, the National Task Force is intensifying efforts to PREVENT the spread of the COVID-19, TEST individuals, and communities, ISOLATE those that are identified to be confirmed cases, TREAT and provide with appropriate health care, and REINTEGRATE them back to the community.

DETECT

DETECT entails active screening of those presenting with signs and symptoms of COVID-19 in the community as well as other disease surveillance activities. For this purpose, contact tracing teams have been organized and provided with appropriate training. Summary is as follows:



The overall results of contact tracing are summarized as follows:



Also, part of DETECT strategy is the enhancement of the COVID-19 testing capacities of the country. For this purpose, testing laboratories are setup and provided with appropriate licensing. The summary is as follows:

287	27
Licensed RT-PCR and GeneXpert Laboratories	Laboratories with Ongoing Licensing Applications

The overall testing results is summarized as follows:

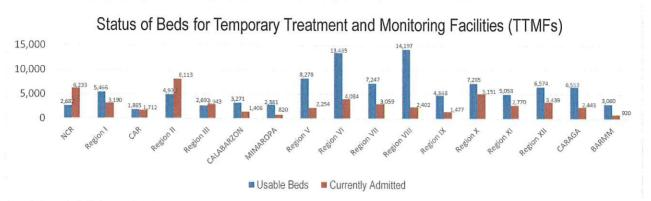
	TOTAL	NEW
TESTS CONDUCTED	22,903,939	+49,465
UNIQUE INDIVIDUALS TESTED	21,526,823	+46,211
POSITIVITY RATE	13.6	6%
BACKLOGS	1	

To aid in the testing efforts, Mega Swabbing Sites have been established. The outputs of the Mega Swabbing Sites are as follows:

	TOTAL	NEW
ACT MOBILE TEAM	421,864	-
MOA ARENA	401,263	-
NINOY AQUINO STADIUM	430,009] -
PHILIPPINE SPORTS ARENA	601,009	-
	45 CT (MAIL STACKS)	

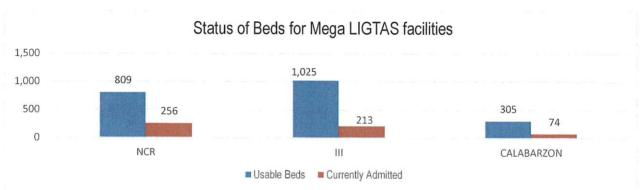
ISOLATE

Isolate involves implementation of measures to separate those identified as exposed and confirmed cases and provide medical interventions to further prevent the spread of the disease. This strategy involves setting up of Temporary Treatment and Monitoring Facilities (TTMFs). The summary of TTMFs established is as follows:



Source: DOH as of 07 September 2021

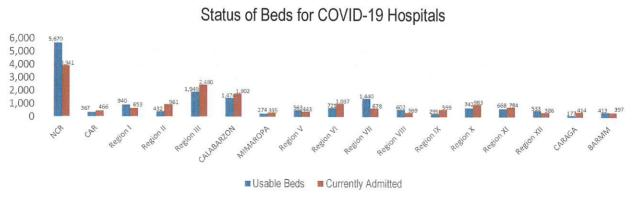
Aside from the TTMFs, Mega LIGTAS facilities have also been established. The summary of occupancies for the Mega LIGTAS facilities is as follows:



Source: DOH as of 15 October 2021

TREAT

For the TREAT strategy, One Hospital Command has been established to facilitate a centralized referral system. Further, wards, isolation, and intensive care units are in operation to provide treatment services for COVID-19 positives. The occupancy rate for all beds dedicated to COVID-19 (Ward, Isolation, Intensive Care) among reporting hospitals is summarized as follows.



Source: DOH as of 07 September 2021

DONATIONS MONITORING

In terms of resources, the following is the summary of total domestic and international donations received by the Philippine government, particularly various medical supplies, monitored by OCD in compliance with the Administrative Order No. 27, s. 2020, signed by the President of the Philippines on 31 March 2020.

12,255 627
Total Domestic Donations Total International Donations

MANAGEMENT OF RETURNING OVERSEAS FILIPINOS

Returning Overseas Filipinos are provided with assistance by facilitating their arrival from different points of origin abroad until their return to their respective homes, and attend to their medical and social needs, in order to give them comfort, ensure their safety, and prevent the spread of COVID-19. The following is the summary of ROFs

1,620,968

Total ROFs Arrivals

824,856

Total Hatid Probinsya Services Provided

For the Chairperson, NDRRMC:

UNDERSECRETARY RICARDO B JALAD

Executive Director, NDRRMC and

Administrator/OPD

REFERENCES: Reports from

World Health Organization

Office of Civil Defense

Department of Health

Department of the Interior and Local Government

Department of Foreign Affairs

ANNEXES:

Breakdown of Returning Overseas Filipinos Breakdown of Resource Management and Logistics

NOTE

Other reports are available upon request



Republic of the Philippines INTER-AGENCY TASK FORCE FOR THE MANAGEMENT OF EMERGING INFECTIOUS DISEASE NATIONAL TASK FORCE - COVID-19 TASK GROUP RESOURCE MANAGEMENT AND LOGISTICS



Situation Report As of 28 October 2021

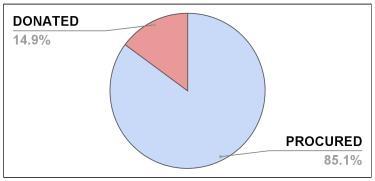
I. DOH-OCD DISTRIBUTION OF SUPPLIES

PARTICULARS	DISPATCHED (PROCURED)	DISPATCHED (DONATED)	DISPATCHED (TOTAL)
Protective Gown	5,509,879	181,635	5,691,514
Protective Suit (Clothing)	5,969,794	213,305	6,183,099
Masks (Surgical)	23,319,579	8,417,576	31,737,155
Head Cover	5,952,274	35,250	5,987,524
Shoe Cover	6,321,149	82,620	6,403,769
Gloves (Surgical)	14,307,812	1,175,900	15,483,712
Goggles	1,050,811	284,498	1,335,309
Masks (N95)	6,224,329	432,025	6,656,354
Masks (KN95)	2,986,742	793,648	3,780,390
Face Shield	4,797,169	439,507	5,236,676
Non-Invasive Ventilator	0	30	30
Alcohol (500ml)	12,608	46,832	59,440

Most distributed medical supply (Procured)	Surgical Mask (23,319,579) pieces
Most distributed medical supply (Donated)	Surgical Mask (8,417,576) pieces
Average Dispatch Percentage (Combined)	96.58%

II. SUMMARY OF PROCURED AND DONATED ITEMS

Total Items Dispatched	114,447,531 individual pieces
Total Procured	97,430,314 individual
Items Dispatched	pieces
Total Donated	17,017,217 individual
Items Dispatched	pieces



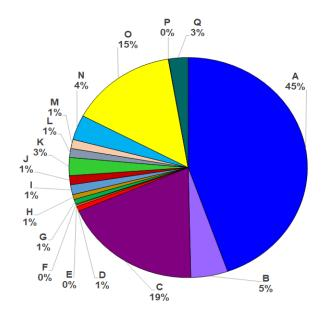
III. STATUS OF PROCURED COVID-19 ANTIGEN KITS

ВАТСН	TOTAL PROCURED	TOTAL DISPATCHED	BALANCE
DATCH 1 (ADDOTT)	E00 000	493,325	6,675
BATCH 1 (ABBOTT)	500,000	98.67%	1.34%
BATCH 2 (SD BIOSENSOR)	E0 000	29,275	20,725
· BATCH 2 (SD BIOSENSOR)	50,000	58.55%	41.45%

IV. **DONATIONS MONITORING (as of 20 April 2021)**

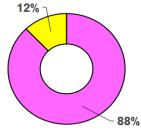
Financial Donations Received by OCD

Α.		ilialiciai Dollatiolis Neceive	u by OOD
			P 16,901,934.27
	В	ANONYMOUS	P 1,903,100.00
	С	ВЈМР	P 7,151,337.94
	D	DBM	P 273,170.00
	Е	DENR	P 88,500.00
	F	DILG	P 45,000.00
	G	DOE	P 273,165.10
	Н	DOJ	P 273,165.00
	1	MALACAÑANG	P 546,330.20
	J	MMDA	P 510,000.00
	K	NICA	P 1,000,000.00
	L	NSC	P 500,000.00
	М	OCD	P 499,700.00
	Ν	PHILIPPINE MARINE	P 1,390,350.00
	0	PHILIPPINE NAVY	P 5,506,950.00
	Р	PRIVATE DONATIONS	P 15,000.00
	Q	TRANSGLOBAL CONSOLIDATIONS	P 1,000,000.00
DOME	STI	C CASH DONATIONS RECEIV	/ED BY OCD



РНР 37,877,702.51

B. Summary of Utilization for Cash Donations (as of 20 April 2021)



Total Cash Donations Received by OCD	Php 37,877.702.51
Cash Donations Utilized	Php 33,279,155.13
Funds Available	Php 4,583,547.38

Donations Summary

	DOMESTIC DONATION	INTERNATIONAL DONATION	GRAND TOTAL
MEDICAL SUPPLIES AND EQUIPMENT	8434	556	8990
WATER AND FOOD ITEMS	1960	4	1964
NON-FOOD ITEMS	1356	32	1388
SERVICES	164	6	170
CASH	163	-	163
VARIOUS DONATIONS	131	24	155
OTHERS	37	-	37
VACCINES	7	5	12
RENTALS	3	-	3
Total	12255	627	12882

Prepared by:

Reviewed by

(SGD) GERRY JONES M BASILIO

Duty Staff

(SGD) JOSE ANGELO A MANGAOANG

Officer-on-duty

Approved by:

(SGD) DIRECTOR BERNARDO RAFAELITO R ALEJANDRO IV, CESO IV, MNSA Head, Task Group Resource Management and Logistics



Republic of the Philippines INTER-AGENCY TASK FORCE FOR THE MANAGEMENT OF EMERGING INFECTIOUS DISEASE NATIONAL TASK FORCE - COVID 19



Task Group on Management of Returning Overseas Filipinos

Summary Report

28 October 2021

TOTAL ARRIVAL OF ROFS

1,620,968

OFWs

1,277,351

LAND-BASED

727,991

SEA-BASED

549,360



NON-OFWs

338,603

DECEASED OFs

5,014

OSS-MROF BALIK PROBINSYA AND UWIAN NA PROGRAM

TOTAL ASSISTED ROFs: 824,856

AIR 402,510

SEA 96,092 326,254

OWWA COVID-19 RELATED
ASSISTANCE TO OFWS

RETURNED TO : 728,059 HOME REGIONS

OFW KALINGA: 754,268

TOTAL NO. OF RETURNING FILIPINOS FROM SABAH (As of 22 May 2021)

3,289

TOTAL of ROFs TESTED on the 7TH DAY SWABBING OPERATIONS (14 May - 23 October 2021)

432,951

HEALTH STATUS of ROFs





Republic of the Philippines INTER-AGENCY TASK FORCE FOR THE MANAGEMENT OF EMERGING INFECTIOUS DISEASE NATIONAL TASK FORCE AGAINST COVID-19



Task Group on Management of Returning Overseas Filipinos

TG-MROF Daily Operational Report as of 28 October 2021

ARRIVALS

ROFs	TOTAL ARRIVAL ON AIRPORT: 1,550,828																		
	NINOY AQUINO INTERNATIONAL AIRPORT						CLARK INTERNATIONAL		MACTAN-CEBU INTERNATIONAL		LAOAG	DAVAO	SUBIC	GRAND TOTAL					
	Terminal 1 (23 April 2020 - 27 October 2021)		Terminal 1		POFe Termina		Tern	ninal 2	Tern	ninal 3		PORT		PORT	AIRPORT	AIRPORT	AIRPORT		OF ROFs
					(08 July 2020 - 27 October 2021)		(05 June 2020 - 26 October 2021)		(28 June 2020 - 26 October 2021)		(18 June - 26 October 2021)	(27 June - 26 October 2021)	(18 June - 26 Oct. 2021)						
	Now	Cumulative	Now	Cumulative	Now	Cumulative	Now	Cumulative	Now	Cumulative	Cumulative	Cumulative	Cumulative	Now	Cumulative				
SUBTOTAL	759	388,725	1,180	491,705	975	356,907	258	164,943	705	134,160	266	4,970	9,152	4,004	1,620,968				
OFWs	606	328,471	671	340,475	629	273,239	225	150,351	594	105,998	251	4,457	8,983	2,852	1,277,351				
Land-based	519	235,770	187	214,797	435	149,268	119	76,324	240	38,989	241	4,077	8,525	1,500	727,991				
Sea-based	87	92,701	484	125,678	194	123,971	106	74,027	354	67,009	10	380	458	1,352	549,360				
NON-OFWs	153	60,254	509	151,230	346	83,668	33	14,592	111	28,162	15	513	169	1,152	338,603				
Deceased OFs	4	5,014												4	5,014				

				TOTA	L ARRIV	/AL ON SE	APORT:	65,126						
ROFs	MA	NILA	CE	BU	su	BIC	BA	TAAN		-TAWI/ OANGA	DAV	/AO	BATAN	GAS
	Now	Cumulative	Now	Cumulative	Now	Cumulative	Now	Cumulative	Now	Cumulative	Now	Cumulative	Now	Cumulative
SUBTOTAL	32	58,562	50	698	11	1,089	34	1,119	0	3,289	0	52	0	317
OFWs	32	58,562	50	698	11	1,089	34	1,119	0	3,289	0	52	0	317
Sanhasad	32	58,562	50	698	11	1,089	34	1,119	0	3,289	0	52	0	317

Sources: 1) OSS Report dated 27 October 2021, 2) BOQ Report No. 526 dated 28 October 2021, 3) BOQ Human Remains Report No. 469 dated 28 October 2021, and 4) OCD BARMM Report dated 22 May 2021.

TESTING (09 May 2020 - 31 January 2021)

		PASSES SECTIONS					
DOE-		NAIA		CLARK INTERNATIONAL	MACTAN-CEBU INTERNATIONAL	GRAND TOTAL OF TESTED ROFs	
ROFs	Terminal 1	Terminal 2	Terminal 3	AIRPORT	AIRPORT		
	Cumulative	Cumulative	Cumulative	Cumulative	Cumulative	Cumulative	
SUBTOTAL	193,297	270,090	186,044	67,026	42,925	810,139	
RT-PCR (Viral Test)							
Conducted by PCG	170,310	210,044	161,860	67,026	42,925	702,922	
Arranged by LMA	2,256	2,011	0	0	0	4,267	
Arranged by MARIKINA LGU	20	27	44	0	0	91	
Arranged by PAMPANGA LGU	907	1,747	592	0	0	3,246	
Conducted by PAGSS/PADL	19,804	0	23,548	0	0	43,352	
Conducted by PAL/DETOXICARE	0	56,261	0	0	0	56,261	
			S	EAPORTS			

PAL/DETOXICARE	SEAPORTS									
ROFs	MANILA	CEBU	SUBIC	BATAAN	TAWI-TAWI/ ZAMBOANGA	DAVAO				
	Cumulative	Cumulative	Cumulative	Cumulative	Cumulativa	Cumulative				
SUBTOTAL	47,509	119	438	697	1,986	8				
RT-PCR (Viral Test)										
Conducted by PCG	47,509	119	438	697	1,986	8				

Sources: 1) OSS Report dated 31 January 2021, and 2) BOQ Report No. 258 dated 02 February 2021.

6TH DAY SWABBING OPERATIONS

Agency	GRAND TOTAL OF TESTED ROFs					
	Cumulative					
SUBTOTAL	233,767					
RT-PCR (Viral Test)						
PCG	154,815					
BOQ	25,082					
DETOXICARE	19,795					
PADL	22,727					
PRIMERCARE	11,348					

Source: 1) OSS Report dated 15 May 2021. (Note: Figures from previous reports may differ due to data verification process.

7TH DAY SWABBING OPERATIONS (May 14 - October 23, 2021)

		GRAND TOTAL OF					
Agency	NAIA	CLARK	CEBU	LAOAG	DAVAO	SUBIC	TESTED ROFs
NTX 1574	Cumulative	Cumulative	Cumulative	Cumulative	Cumulative	Cumulative	Cumulative
SUBTOTAL	321,248	46,491	52,624	266	3,945	8,377	432,951
RT-PCR (Viral Test)							
PCG/GOVT LABS	247,206	0	0	0	0	0	247,206
BOQ CLARK		42,376	0	0	0	0	42,376
DETOXICARE	36,528		0	0	0	0	36,528
PADL	37,514	4,115	0	0	0	0	41,629
DOH-RESU 7	0	0	52,624	0	0	0	52,624
M. MARIANO MEM HOSPITAL	0	0	0	266	0	0	266
SOUTHERN PHIL MED CTR	0	0	0	0	3,945	0	3,945
BOQ SUBIC	0	0	0	0	0	8,377	8,377

Source: 1) OSS Report dated 23 October 2021. (Note: Figures from previous reports may differ due to data verification process.)



Republic of the Philippines INTER-AGENCY TASK FORCE FOR THE MANAGEMENT OF EMERGING INFECTIOUS DISEASE NATIONAL TASK FORCE AGAINST COVID-19



Task Group on Management of Returning Overseas Filipinos

TG-MROF Daily Operational Report as of 28 October 2021

ROFs IN TREATMENT AND MONITORING FACILITIES									ROFs IN ACCOMMODATION ESTABLISHMENTS (AEs)		
No. of QFs	Confirm	ned Positive	Adı	mitted	Rec	overed	D	eaths	No. of AEs	Non-OFWs	
	Cumulative	Now	Cumulative	Now	Cumulative	Now	Cumulative	n	0		
16	9	23,885	0	178	14	23,682	0	25	Ü		

Source: 1) BOQ Report No. 526 dated 28 October 2021. (Note: Figures from previous reports may differ due to data verification process.)

OSS-MROF BALIK PROBINSYA & UWIAN NA PROGRAM (May 25, 2020 - October 23, 2021)

ROFs ASSISTED	MODE			
	Air (NAIA T2)	Land (PITX)	Sea (N. Harbor)	GRAND TOTAL
THRU THEIR DESTINATION	Cumulative	Cumulative	Cumulative	
DEC. MATION	402,510	326,254	96,092	824,856

Sources: 1) OSS Report as of 27 October 2021, 2) PITX Report (Uwian Na Program) dated 28 October 2021, and *DOTr (Hatid Tulong Program) Report dated 14 May 2021.

OWWA COVID-19 RELATED ASSISTANCE TO OFWs (March 2020 - October 10, 2021)

Returned to Home Regions	728,059	
OFW Kalinga	754,268	

Source: 1) OWWA Monitoring Report dated 10 October 2021.

REMAINS OF DECEASED OFs

COUN	TRY OF ORIGI	CAUSE OF DEATH		
COUNTRY	NOW	CUMULATIVE		CUMULATIVE
TOTAL	4	5,014		5,014
Saudi Arabia	0	798	COVID-19	629
USA	0	287	NON COVID-19	4,385
United Arab Emirates	0	149		
Qatar	0	67		
Kuwait	0	51	1	
Others	4	3,662	1	

Source: 1) BOQ Human Remains Report No. 468 dated 27 October 2021. (Note: Figures from previous reports may differ due to data verification process.)

RETURNING FILIPINOS FROM SABAH

	ETURNING FILIPINOS M SABAH:	3,289
First Batch	July 5, 2020	395
Second Batch	July 29, 2020	394
Third Batch	August 13, 2020	400
Fourth Batch	August 28, 2020	379
Fifth Batch	September 24, 2020	400
Sixth Batch	November 12, 2020	151
Seventh Batch	December 13-20, 2020	Failed deportation due to force majeure
Eighth Batch	March 7, 2021	316
Ninth Batch	April 17, 2021	358
Tenth Batch	May 22, 2021	496

Source: 1) OCD BARMM Report dated 22 May 2021. (Note: Figures from previous reports may differ due to data verification process.)

COUNTRIES TRAVEL CLASSIFICATION

	GREEN LI	YELLOW LIST	RED LIST		
American Samoa	Syria	Eritrea	Saba		
Cayman Islands	Tokelau	Nauru	Sint Eustatius		
Comoros	Tuvalu	North Korea	Bhutan	7	
Falkland Islands (Malvinas)	Yemen	Solomon Islands	Kiribati	1	
Mali	Burkina Faso	Tajikistan	Nicaragua	1	
New Zealand	Chad	Tonga	Saint Helena	1	
Palau	Republic of Congo	Uzbekistan	Sudan	All other countries/territories/	Bermuda
Saint Pierre and Miquelon	Hungary	Cameroon	Tanzania	jurisdictions not	
Taiwan	Federated States of Micronesia	China (Mainland)	Turkmenistan	otherwise listed.	
Cook Islands	Niger	Djibouti			
Marshall Islands	Poland	Madagascar		7 1	
Niue	Sierra Leone	Montserrat			
Samoa	Algeria	Northern Mariana Islands			
Class	ification of "Green," "Yello	ow," and "Red" shall be e	ffective from 01 Octobe	er 2021 until 15 October 2021.	

Sources: 1) IATF Resolution 141-B s. 2021 dated 30 September 2021.

Prepared by:

Reviewed by:

Approved by:

(SGD) SHARMAIN B. TUYAY Duty Staff

(SGD) MARVIN T MANZANO officer, TG MROF Coordination Center

(SGD)DIR. BERNARDO RAFAELITO PALEJANDRO IV, CESO IV, MNSA

Head, TG MROF Coordination Center

Republic of the Philippines Inter-Agency Task Force FOR THE MANAGEMENT OF EMERGENCY INFECTIOUS DISEASE NATIONAL TASK FORCE COVID-19

Task Group on Management of Returning Overseas Filipinos

NARRATIVE REPORT 28 October 2021

ACTIONS TAKEN: Management of Returning Overseas Filipinos (MROF)

The Task Group on Management of Returning Overseas Filipinos (TG-MROF) was created by the National Incident Command-National Task Force COVID 19 to solely cater to the medical and social needs of Returning Overseas Filipinos (ROFs). The TG-MROF in coordination with various government agencies, private entities, and other task groups created to response with the prevailing crisis, regional task units, and local government agencies that are task to facilitate the safe return of the ROFs back to their home provinces.

Members: DND, DOTr, DOLE, DILG, DFA, DOT, DSWD, DOH, OCD, OWWA, BOQ, CAAP, MARINA, PCG, PNP and AFP

ARRIVALS: As of 27 October 2021, a total of <u>1,620,968</u> Returning Overseas Filipinos (ROFs) arrived at the NAIA Terminals 1, 2, and 3, Clark International Airport, Mactan-Cebu International Airport, Laoag International Airport, South Harbor, Subic, Bataan, Zamboanga, and Batangas Port. Of which, a total of <u>1,277,351</u> are OFWs (<u>727,991</u> are land-based and <u>549,360</u> are sea-based) and <u>338,603</u> are non-OFWs.

A total of <u>5,014</u> deceased ROFs had arrived in the country from 07 July 2020 – 27 October 2021. Of which, <u>629</u> died due to COVID-19.

TESTING: From May 9, 2020 to 31 January 2021, a total of 810,134 ROFs were tested thru RT-PCR.

6TH **DAY OF SWABBING OPERATIONS:** From 01 February to 13 May 2021, a total of <u>233,767</u> Returning Overseas Filipinos (ROFs) were tested thru RT-PCR, on the 6th day of their quarantine period.

7TH **DAY OF SWABBING OPERATIONS:** As of 23 October, a total of <u>432,951</u> **Returning Overseas Filipinos (ROFs)** were tested thru RT-PCR on the 7th day of their quarantine period. Of which, <u>247,206</u> were tested by PCG, <u>42,376</u> were tested by BOQ Clark, <u>36,528</u> were tested by Detoxicare, <u>41,629</u> were tested by PADL, <u>52,624</u> were tested by DOH-RESU 7, <u>266</u> were tested by M. Mariano Memorial Hospital, <u>3,945</u> were tested by Southern Philippine Medical Center, and <u>8,377</u> were tested by BOQ Subic.

QUARANTINE: As of 28 October 2021, a total of <u>23,885</u> ROFs were confirmed positive with COVID-19. Of which, <u>178</u> are admitted at <u>16</u> quarantine facilities, <u>23,682</u> were able to recover and <u>25</u> died.

OSS-MROF BALIK PROBINSYA AND UWIAN NA PROGRAM: As of 27 October 2021, a total of <u>824,856</u> ROFs were assisted back to their home provinces. Of which, <u>326,254</u> were assisted by land, <u>402,510</u> by air, and <u>96,092</u> by sea.

OWWA COVID-19 RELATED ASSISTANCE TO OFWs: From March 2020 to 10 October, 2021, a total of <u>728,059</u> OFWs were assisted by OWWA on their "Returned to Home Regions" program and <u>754,268</u> OFWs are also assisted through "OFW Kalinga" program.

RETURNING FILIPINOS (REFs) from SABAH: As of 22 May 2021, a total of <u>3,289</u> REFs from Sabah had arrived in the country. While as of 21 June 2021, a total of <u>4,683</u> remaining Filipinos are still in Sabah for transfer.

TRAVEL BANNED COUNTRIES: As of 30 September 2021, the IATF approved the imposition of travel restriction on Bermuda by placing it under the Red List while 48 countries was listed under Green List effective from October 1, 2021 until October 15, 2021.

Prepared by:

(SGD) SHARMAIN B. TUYAY

Duty Staff

Reviewed by:

(SGD) MR MARVIN T. MANZANO

Officer, TG MROF Coordination Center

Approved by:

(SGD) DIR. BERNARDO RAFAELITO R. ALEJANDRO IV, CESO IV, MNSA Head, TG MROF Coordination Center