

REPUBLIC OF THE PHILIPPINES

NATIONAL DISASTER RISK REDUCTION AND MANAGEMENT COUNCIL

National Disaster Risk Reduction and Management Center, Camp Aguinaldo, Quezon City, Philippines

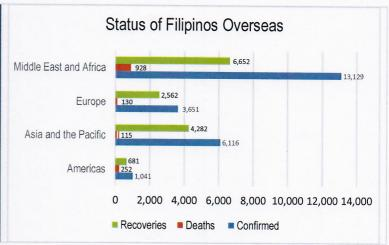
NATIONAL TASK FORCE CORONAVIRUS DISEASE-2019

SITUATIONAL REPORT NO. 590

Issued on 1200H, 12 November 2021 Report Coverage: 11 November 2021

GLOBAL SITUATION

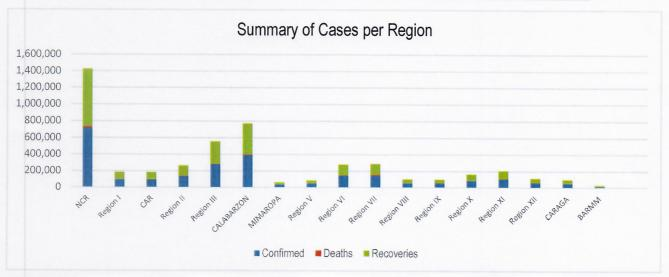




Source: WHO Global Data as of 11 November 2021

PHILIPPINE SITUATION

	TOTAL	NEW	REMARKS
TOTAL CASES	2,813,115	+1,894	
ACTIVE CASES	29,105		1.0% Positivity Rate
DEATHS	45,035	+170	1.60% Case Fatality Rate
RECOVERIES	2,738,975	+1,421	97.4% Case Recovery Rate



P-D-I-T-R STRATEGY

With reference to the National Action Plan (NAP) for COVID-19, the National Task Force is intensifying efforts to PREVENT the spread of the COVID-19, TEST individuals, and communities, ISOLATE those that are identified to be confirmed cases, TREAT and provide with appropriate health care, and REINTEGRATE them back to the community.

DETECT

DETECT entails active screening of those presenting with signs and symptoms of COVID-19 in the community as well as other disease surveillance activities. For this purpose, contact tracing teams have been organized and provided with appropriate training. Summary is as follows:



The overall results of contact tracing are summarized as follows:



Also, part of DETECT strategy is the enhancement of the COVID-19 testing capacities of the country. For this purpose, testing laboratories are setup and provided with appropriate licensing. The summary is as follows:

290	26
Licensed RT-PCR and GeneXpert Laboratories	Laboratories with Ongoing Licensing Applications

The overall testing results is summarized as follows:

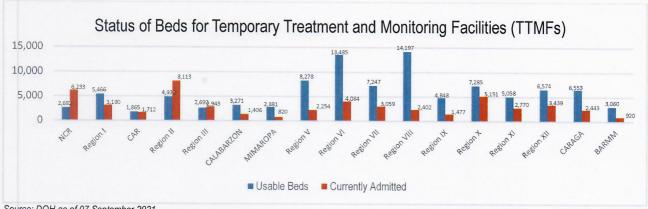
	TOTAL	NEW
TESTS CONDUCTED	23,520,338	+ 47,802
UNIQUE INDIVIDUALS TESTED	22,110,158	+ 45,222
POSITIVITY RATE	13.4	45%
BACKLOGS	1	4

To aid in the testing efforts, Mega Swabbing Sites have been established. The outputs of the Mega Swabbing Sites are as follows:

	TOTAL	NEW
ACT MOBILE TEAM	429,308	-
MOA ARENA	407,811	1-
NINOY AQUINO STADIUM	443,227	-
PHILIPPINE SPORTS ARENA	613,224	1-

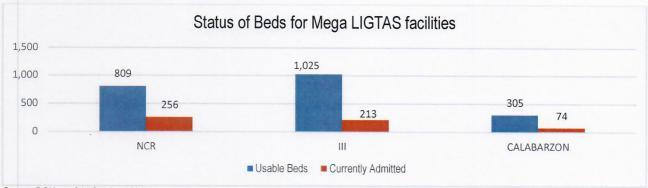
ISOLATE

Isolate involves implementation of measures to separate those identified as exposed and confirmed cases and provide medical interventions to further prevent the spread of the disease. This strategy involves setting up of Temporary Treatment and Monitoring Facilities (TTMFs). The summary of TTMFs established is as follows:



Source: DOH as of 07 September 2021

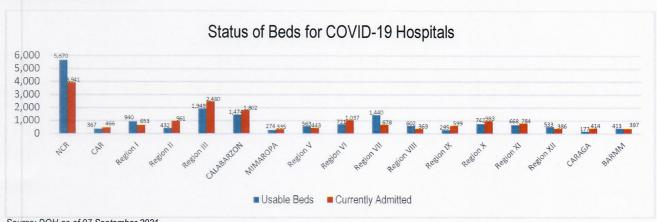
Aside from the TTMFs, Mega LIGTAS facilities have also been established. The summary of occupancies for the Mega LIGTAS facilities is as follows:



Source: DOH as of 15 October 2021

TREAT

For the TREAT strategy, One Hospital Command has been established to facilitate a centralized referral system. Further, wards, isolation, and intensive care units are in operation to provide treatment services for COVID-19 positives. The occupancy rate for all beds dedicated to COVID-19 (Ward, Isolation, Intensive Care) among reporting hospitals is summarized as follows.



Source: DOH as of 07 September 2021

DONATIONS MONITORING

In terms of resources, the following is the summary of total domestic and international donations received by the Philippine government, particularly various medical supplies, monitored by OCD in compliance with the Administrative Order No. 27, s. 2020, signed by the President of the Philippines on 31 March 2020.

12,255 627
Total Domestic Donations Total International Donations

MANAGEMENT OF RETURNING OVERSEAS FILIPINOS

Returning Overseas Filipinos are provided with assistance by facilitating their arrival from different points of origin abroad until their return to their respective homes, and attend to their medical and social needs, in order to give them comfort, ensure their safety, and prevent the spread of COVID-19. The following is the summary of ROFs

1,682,487

Total ROFs Arrivals

849,798

Total Hatid Probinsya Services Provided

For the Chairperson, NDRRMC:

UNDERSECRETARY RICARDO B JALAD

Executive Director, NDRRMC and Administrator, OCD

REFERENCES: Reports from World Health Organization Office of Civil Defense

Department of Health

Department of the Interior and Local Government

Department of Foreign Affairs

ANNEXES:

Breakdown of Returning Overseas Filipinos Breakdown of Resource Management and Logistics

NOTE:

Other reports are available upon request



Republic of the Philippines INTER-AGENCY TASK FORCE FOR THE MANAGEMENT OF EMERGING INFECTIOUS DISEASE NATIONAL TASK FORCE - COVID-19 TASK GROUP RESOURCE MANAGEMENT AND LOGISTICS



Situation Report As of 11 November 2021

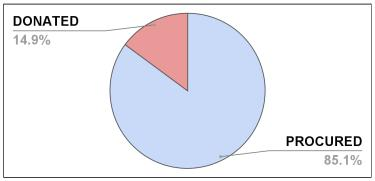
I. DOH-OCD DISTRIBUTION OF SUPPLIES

PARTICULARS	DISPATCHED (PROCURED)	DISPATCHED (DONATED)	DISPATCHED (TOTAL)
Protective Gown	5,509,879	181,635	5,691,514
Protective Suit (Clothing)	5,969,794	213,305	6,183,099
Masks (Surgical)	23,319,579	8,417,576	31,737,155
Head Cover	5,952,274	35,250	5,987,524
Shoe Cover	6,321,149	82,620	6,403,769
Gloves (Surgical)	14,307,812	1,175,900	15,483,712
Goggles	1,050,811	284,498	1,335,309
Masks (N95)	6,224,329	432,025	6,656,354
Masks (KN95)	2,986,742	793,648	3,780,390
Face Shield	4,797,169	439,507	5,236,676
Non-Invasive Ventilator	0	30	30
Alcohol (500ml)	12,608	46,832	59,440

Most distributed medical supply (Procured)	Surgical Mask (23,319,579) pieces
Most distributed medical supply (Donated)	Surgical Mask (8,417,576) pieces
Average Dispatch Percentage (Combined)	96.58%

II. SUMMARY OF PROCURED AND DONATED ITEMS

Total Items Dispatched	114,455,506 individual pieces
Total Procured	97,430,314 individual
Items Dispatched	pieces
Total Donated	17,025,192 individual
Items Dispatched	pieces



III. STATUS OF PROCURED COVID-19 ANTIGEN KITS

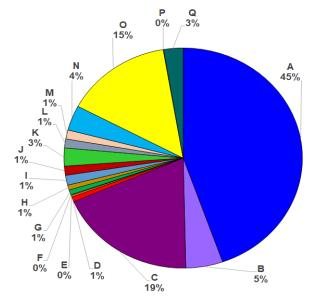
ВАТСН	TOTAL PROCURED	TOTAL DISPATCHED	BALANCE
BATCH 1 (ABBOTT)	E00 000	500,000	0
	500,000	100.00%	0.00%
DATCH 2 (CD DIOCENCOD)	E0 000	50,000	0
BATCH 2 (SD BIOSENSOR)	50,000	100.00%	0.00%
DATCH 2 (DADICENI)	15 500	15,500	0
BATCH 3 (RAPIGEN)	15,500	100.00%	0.00%

IV. DONATIONS MONITORING (as of 20 April 2021)

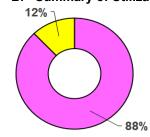
A. Financial Donations Received by OCD

A.		manciai Donations Receive	u by OCD
			P 16,901,934.27
	В	ANONYMOUS	P 1,903,100.00
	С	ВЈМР	P 7,151,337.94
	D	DBM	P 273,170.00
	E	DENR	P 88,500.00
	F	DILG	P 45,000.00
	G	DOE	P 273,165.10
	Н	DOJ	P 273,165.00
	1	MALACAÑANG	P 546,330.20
	J	MMDA	P 510,000.00
	K	NICA	P 1,000,000.00
	L	NSC	P 500,000.00
	М	OCD	P 499,700.00
	Ν	PHILIPPINE MARINE	P 1,390,350.00
	0	PHILIPPINE NAVY	P 5,506,950.00
	Р	PRIVATE DONATIONS	P 15,000.00
	Q	TRANSGLOBAL CONSOLIDATIONS	P 1,000,000.00
DOME	<u>STI</u>	<u>C CASH DONATIONS RECEIN</u>	/ED BY OCD

рнр 37,877,702.51



B. Summary of Utilization for Cash Donations (as of 20 April 2021)



Total Cash Donations Received by OCD	Php 37,877.702.51
Cash Donations Utilized	Php 33,279,155.13
Funds Available	Php 4,583,547.38

C. Donations Summary

	DOMESTIC DONATION	INTERNATIONAL DONATION	GRAND TOTAL
MEDICAL SUPPLIES AND EQUIPMENT	8434	556	8990
WATER AND FOOD ITEMS	1960	4	1964
NON-FOOD ITEMS	1356	32	1388
SERVICES	164	6	170
CASH	163	-	163
VARIOUS DONATIONS	131	24	155
OTHERS	37	-	37
VACCINES	7	5	12
RENTALS	3	-	3
Total	12255	627	12882

Prepared by:

Reviewed by

GERRY JONES BASILIO

Duty Staff

JOSE ANGELO A MANGAOANG Officer-on-duty

Approved by:

DIRECTOR BERNARDO RAFAELITO R ALEJANDRO IV, CESO IV, MNSA Head, Task Group Resource Management and Logistics



Republic of the Philippines INTER-AGENCY TASK FORCE FOR THE MANAGEMENT OF EMERGING INFECTIOUS DISEASE NATIONAL TASK FORCE - COVID 19



Task Group on Management of Returning Overseas Filipinos

Summary Report

11 November 2021

1,682,487

OFWs

1,320,201

LAND-BASED

755,049

SEA-BASED

565,152



NON-OFWs

357,199

DECEASED OFs

5,087

OSS-MROF BALIK PROBINSYA AND UWIAN NA PROGRAM

TOTAL ASSISTED ROFs: 849,798

AIR

418,108

SEA 96,092

335,598

OWWA COVID-19 RELATED
ASSISTANCE TO OFWs

RETURNED TO : 773,587 HOME REGIONS : 773,587

OFW KALINGA: 801,037

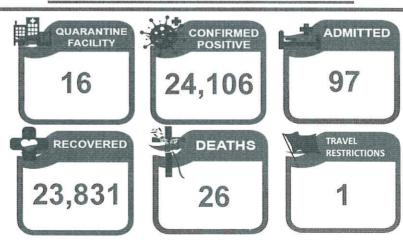
TOTAL NO. OF RETURNING FILIPINOS FROM SABAH (As of 22 May 2021)

3,289

TOTAL of ROFs TESTED on the 7TH DAY SWABBING OPERATIONS (14 May - 23 October 2021)

432,951

HEALTH STATUS of ROFs





Republic of the Philippines INTER-AGENCY TASK FORCE FOR THE MANAGEMENT OF EMERGING INFECTIOUS DISEASE

NATIONAL TASK FORCE AGAINST COVID-19



Task Group on Management of Returning Overseas Filipinos

TG-MROF Daily Operational Report as of 11 November 2021

ROFs	TOTAL ARRIVAL ON AIRPORT: 1,611,973																
	NINOY AQUINO INTERNATIONAL AIRPORT						CLARK MACTAN-CEBU		LAOAG	DAVAO	SUBIC	GRAND TOTAL					
	Terminal 1 (23 April 2020 - 10 November 2021)		Terminal 1		Tern	ninal 2	Term	ninal 3		ATIONAL PORT		PORT	AIRPORT	AIRPORT	AIRPORT		OF ROFs
					(08 July 2020 - (05 June 202 10 November 2021) 10 November 2			(28 June 2020 - 10 November 2021)		(18 June - 10 Nov. 2021)	(27 June - 10 Nov. 2021)	(18 June - 10 Nov. 2021)					
	Now	Cumulative	Now	Cumulative	Now	Cumulative	Now	Cumulative	Now	Cumulative	Cumulative	Cumulative	Cumulative	Now	Cumulative		
SUBTOTAL	783	406,178	1,323	505,687	662	367,798	335	170,980	504	144,336	266	6,673	10,055	3,644	1,682,487		
OFWs	627	342,974	600	346,777	326	279,412	308	155,486	434	114,022	251	5,987	9,865	2,332	1,320,201		
Land-based	517	247,833	259	216,193	211	152,976	130	79,654	270	43,216	241	5,556	9,380	1,387	755,049		
Sea-based	110	95,141	341	130,584	115	126,436	178	75,832	164	70,806	10	431	485	945	565,152		
NON-OFWs	156	63,204	723	158,910	336	88,386	27	15,494	70	30,314	15	686	190	1,312	357,199		
Deceased OFs	4	5,087												4	5,087		

				TOTA	L ARRIV	AL ON SE	APORT:	65,427						
ROFs	MA	NILA	CE	BU	su	BIC	ВА	TAAN		-TAWI/ OANGA	DA	VAO	BATA	NGAS
	Now	Cumulative	Now	Cumulative	Now	Cumulative	Now	Cumulative	Now	Cumulative	Now	Cumulative	Now	Cumulative
SUBTOTAL	0	58,761	10	708	19	1,170	8	1,130	0	3,289	0	52		0 317
OFWs	0	58,761	10	708	19	1,170	8	1,130	0	3,289	0	52		0 317
Saa-hasad	0	58,761	10	708	19	1,170	8	1,130	0	3,289	0	52	-	0 317

Sources: 1) OSS Report dated 10 November 2021, 2) BOO Report No. 540 dated 11 November 2021, 3) BOO Human Remains Report No. 483 dated 11 November 2021, and 4) OCD BARMM Report dated 22 May 2021.

TESTING (09 May 2020 - 31 January 2021)

ROFs		NAIA	I	CLARK INTERNATIONAL	MACTAN-CEBU INTERNATIONAL	GRAND TOTAL OF TESTED ROFs	
KOFS	Terminal 1	Terminal 2	Terminal 3	AIRPORT	AIRPORT		
	Cumulative	Cumulative	Cumulative	Cumuletive	Cumulative	Cumulative	
SUBTOTAL	193,297	270,090	186,044	67,026	42,925	810,139	
RT-PCR (Viral Test)							
Conducted by PCG	170,310	210,044	161,860	67,026	42,925	702,922	
Arranged by LMA	2,256	2,011	0	0	0	4,267	
Arranged by MARIKINA LGU	20	27	44	0 -	0	91	
Arranged by PAMPANGA LGU	907	1,747	592	0	0	3,246	
Conducted by PAGSS/PADL	19,804	0	23,548	0	0	43,352	
Conducted by PAL/DETOXICARE	0	56,261	0	0	0	56,261	
			S	EAPORTS			
				TAW	I-TAWI/		

PALIDETOXICARE		S		S						
	SEAPORTS									
ROFs	MANILA	CEBU	SUBIC	BATAAN	TAWI-TAWI/ ZAMBOANGA	DAVAO				
	Cumulative	Cumulative	Cumulative	Cumulative	Cumulative	Cumulative				
SUBTOTAL	47,509	119	438	697	1,986	8				
RT-PCR (Viral Test)										
Conducted by PCG	47,509	119	438	697	1,986	8				

Sources: 1) OSS Report dated 31 January 2021, and 2) BOQ Report No. 258 dated 02 February 2021.

6TH DAY SWARBING OPERATIONS

Agency	GRAND TOTAL OF TESTED ROFs					
	Cumulative					
SUBTOTAL	233,767					
RT-PCR (Viral Test)						
PCG	154,815					
BOQ	25,082					
DETOXICARE	19,795					
PADL	22,727					
PRIMERCARE	11,348					

Source: 1) OSS Report dated 15 May 2021. (Note: Figures from previous reports may differ due to data verification process.)

7TH DAY SWABBING OPERATIONS (May 14 - October 23, 2021)

		GRAND TOTAL OF					
Agency	NAIA	CLARK	CEBU	LAOAG	DAVAO	SUBIC	TESTED ROFs
	Cumulative	Cumulative	Cumulative	Cumulative	Cumulative	Cumulative	Cumulative
SUBTOTAL	321,248	46,491	52,624	266	3,945	8,377	432,951
RT-PCR (Viral Test)							
PCG/GOVT LABS	247,206	0	0	0	0	0	247,206
BOQ CLARK		42,376	0	0	0	0	42,376
DETOXICARE	36,528		0	0	0	0	36,528
PADL	37,514	4,115	0	0	0	0	41,629
DOH-RESU 7	0	0	52,624	0	0	0	52,624
M. MARIANO MEM HOSPITAL	0	0	0	266	0	0	266
SOUTHERN PHIL MED CTR	0	0	0	0	3,945	0	3,945
BOQ SUBIC	0	0	0	0	0	8,377	8,377



Republic of the Philippines INTER-AGENCY TASK FORCE FOR THE MANAGEMENT OF EMERGING INFECTIOUS DISEASE

NATIONAL TASK FORCE AGAINST COVID-19



Task Group on Management of Returning Overseas Filipinos

TG-MROF Daily Operational Report as of 10 November 2021

ROFs IN TREATMENT AND MONITORING FACILITIES									ROFs IN ACCOMMODATION ESTABLISHMENTS (AEs		
No. of QFs	Confirm	ed Positive	Adı	mitted	Rec	overed	D	eaths	No. of AEs	Non-OFWs	
40	Now	Cumulative	Now	Cumulative	Now	Cumulative	Now	Cumulative		•	
16	24,106	0	97	22	239,831	0	26		Ü		

Source: 1) BOQ Report No. 540 dated 11 November 2021. (Note: Figures from previous reports may differ due to data verification process.)

	MODE				
ROFs ASSISTED	Air (NAIA T2)	Land (PITX)	Sea (N. Harbor)	GRAND TOTAL	
THRU THEIR DESTINATION	Cumulative	Cumulative	Cumulative		
	418,108	335,598	96,092	849,798	

Sources: 1) OSS Report as of 9 November 2021, 2) PITX Report (Uwian Na Program) dated 10 November 2021, and "DOTr (Hatid Tulong Program) Report dated 14 May 2021. "Data starting from June 2 includes LSI and APOR (Note Figures from previous reports may differ due to data verification process.) OWWA COVID-19 RELATED ASSISTANCE TO OFWS (March 2020 - October 10, 2021)

Returned to Home Regions	773,587
OFW Kalinga	801,037

Source: 1) OWWA Monitoring Report dated 10 October 2021.

COUN	TRY OF ORIGIN	CAUSE OF DEATH		
COUNTRY	NOW	CUMULATIVE		CUMULATIVE
TOTAL	4	5,087		5,087
Saudi Arabia	0	798	COVID-19	631
USA	0	287	NON COVID-19	4,456
United Arab Emirates	0	149		
Qatar	0	67		
Kuwait	0	51	İ	
Others	4	3,735		

Source: 1) BOQ Human Remains Report No. 480 dated 8 November 2021. (Note: Figures from previous reports may differ due to data verification process.)

RETURNING FILIPINOS FROM SABAH

	ETURNING FILIPINOS M SABAH:	3,289
First Batch	July 5, 2020	395
Second Batch	July 29, 2020	394
Third Batch	August 13, 2020	400
Fourth Batch	August 28, 2020	379
Fifth Batch	September 24, 2020	400
Sixth Batch	November 12, 2020	151
Seventh Batch	December 13-20, 2020	Failed deportation due to force majeure
Eighth Batch	March 7, 2021	316
Ninth Batch	April 17, 2021	358
Tenth Batch	May 22, 2021	496

Source: 1) OCD BARMM Report dated 22 May 2021. (Note: Figures from previous reports may differ due to data verification process.)

COUNTRIES TRAVEL CLASSIFICATION

	YELLOW LIST	RED LIST			
Algeria	Madagascar	Poland	Tokelau		
American Samoa	Samoa Mali Saba (Special Municipality of the Kingdom of Netherlands)				
Bhutan	Marshall Islands	Saint Helena	Turkmenistan	1	
Burkina Faso	Federated States of Micronesia	Saint Pierre and Miquelon	Tuvalu	1	
Cameroon	Montserrat	Samoa	Uzbekistan	1	
Chad	Nauru	Sierra Leone	Vanuatu	All other	
China (Mainland)	New Zealand	Sint Eustatius	Yemen	countries/territories/ jurisdictions not	Latvia
Comoros	Nicaragua	Solomon Islands		otherwise listed.	
Cook Islands	Niger	Sudan			
Eritrea	Niue	Syria		1	
Falkland Islands (Malvinas)	North Korea	Taiwan		1	
Hong Kong SAR	Northern Mariana Islands	Tajikistan			
Kiribati	Palau	Tanzania			

Sources: 1) IATF Resolution 146-B s. 2021 dated 28 October 2021

Prepared by:

Reviewed by:

Approved by:

MARVINI MANZANO
Officer, TG MROF Coordination Center

DIR. BERNARDO RAFAELITO R ALEJANDRO IV, CESO IV, MNSA Head, TG MROF Coordination Center

Republic of the Philippines Inter-Agency Task Force FOR THE MANAGEMENT OF EMERGENCY INFECTIOUS DISEASE NATIONAL TASK FORCE COVID-19

Task Group on Management of Returning Overseas Filipinos

NARRATIVE REPORT 11 November 2021

ACTIONS TAKEN: Management of Returning Overseas Filipinos (MROF)

The Task Group on Management of Returning Overseas Filipinos (TG-MROF) was created by the National Incident Command-National Task Force COVID 19 to solely cater to the medical and social needs of Returning Overseas Filipinos (ROFs). The TG-MROF in coordination with various government agencies, private entities, and other task groups created to response with the prevailing crisis, regional task units, and local government agencies that are task to facilitate the safe return of the ROFs back to their home provinces.

Members: DND, DOTr, DOLE, DILG, DFA, DOT, DSWD, DOH, OCD, OWWA, BOQ, CAAP, MARINA, PCG, PNP and AFP

ARRIVALS: As of 10 November 2021, a total of <u>1,682,487</u> Returning Overseas Filipinos (ROFs) arrived at the NAIA Terminals 1, 2, and 3, Clark International Airport, Mactan-Cebu International Airport, Laoag International Airport, South Harbor, Subic, Bataan, Zamboanga, and Batangas Port. Of which, a total of <u>1,320,201</u> are OFWs (<u>755,049</u> are land-based and <u>565,152</u> are sea-based) and <u>357,199</u> are non-OFWs.

A total of <u>5,087</u> deceased ROFs had arrived in the country from 07 July 2020 – 8 November 2021. Of which, <u>631</u> died due to COVID-19.

TESTING: From May 9, 2020 to 31 January 2021, a total of 810,134 ROFs were tested thru RT-PCR.

6TH **DAY OF SWABBING OPERATIONS:** From 01 February to 13 May 2021, a total of <u>233,767</u> Returning Overseas Filipinos (ROFs) were tested thru RT-PCR, on the 6th day of their quarantine period.

7TH **DAY OF SWABBING OPERATIONS:** As of 23 October, a total of <u>432,951</u> **Returning Overseas Filipinos (ROFs)** were tested thru RT-PCR on the 7th day of their quarantine period. Of which, <u>247,206</u> were tested by PCG, <u>42,376</u> were tested by BOQ Clark, <u>36,528</u> were tested by Detoxicare, <u>41,629</u> were tested by PADL, <u>52,624</u> were tested by DOH-RESU 7, <u>266</u> were tested by M. Mariano Memorial Hospital, <u>3,945</u> were tested by Southern Philippine Medical Center, and <u>8,377</u> were tested by BOQ Subic.

QUARANTINE: As of 10 November 2021, a total of <u>24,106</u> ROFs were confirmed positive with COVID-19. Of which, <u>97</u> are admitted at <u>16</u> quarantine facilities, <u>23,831</u> were able to recover and <u>26</u> died.

OSS-MROF BALIK PROBINSYA AND UWIAN NA PROGRAM: As of 7 November 2021, a total of $\underline{849,798}$ ROFs were assisted back to their home provinces. Of which, $\underline{335,598}$ were assisted by land, $\underline{418,108}$ by air, and $\underline{96,092}$ by sea.

OWWA COVID-19 RELATED ASSISTANCE TO OFWs: From March 2020 to 10 October, 2021, a total of <u>773,587</u> OFWs were assisted by OWWA on their "Returned to Home Regions" program and <u>801,037</u> OFWs are also assisted through "OFW Kalinga" program.

RETURNING FILIPINOS (REFs) from SABAH: As of 22 May 2021, a total of <u>3,289</u> REFs from Sabah had arrived in the country. While as of 21 June 2021, a total of <u>4,683</u> remaining Filipinos are still in Sabah for transfer.

TRAVEL BANNED COUNTRIES: As of 28 October 2021, the IATF approved the imposition of travel restriction on Latvia by placing it under the Red List while 45 countries was listed under Green List effective from November 1, 2021 until November 15, 2021.

Prepared by:

SHARMAIN B. TUYAY

Reviewed by:

MR MARVIN T. MANZANO
Officer, TG MROF Coordination Center

Approved by:

DIR. BERNARDO RAFAELITO R. ALEJANDRO IV, CESO IV, MNSA

Head, TG MROF Coordination Center