

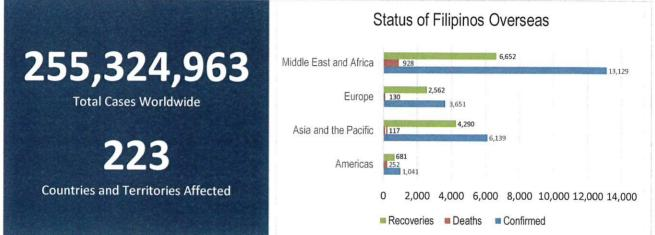
# NATIONAL DISASTER RISK REDUCTION AND MANAGEMENT COUNCIL

National Disaster Risk Reduction and Management Center, Camp Aguinaldo, Quezon City, Philippines

# NATIONAL TASK FORCE CORONAVIRUS DISEASE-2019 SITUATIONAL REPORT NO. 599

Issued on 1200H, 21 November 2021 Report Coverage: 20 November 2021

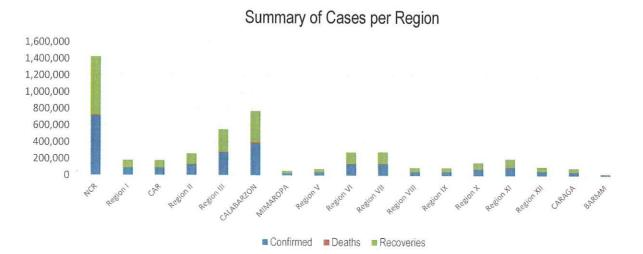
# **GLOBAL SITUATION**



Source: WHO Global Data as of 19 November 2021

# PHILIPPINE SITUATION

|                 | TOTAL     | NEW    | REMARKS                     |
|-----------------|-----------|--------|-----------------------------|
| TOTAL CASES     | 2,826,410 | +2,227 |                             |
| ACTIVE<br>CASES | 21,101    |        | <b>0.7%</b> Positivity Rate |
| DEATHS          | 47,074    | +175   | 1.67% Case Fatality Rate    |
| RECOVERIES      | 2,758,235 | +3,152 | 97.6% Case Recovery Rate    |

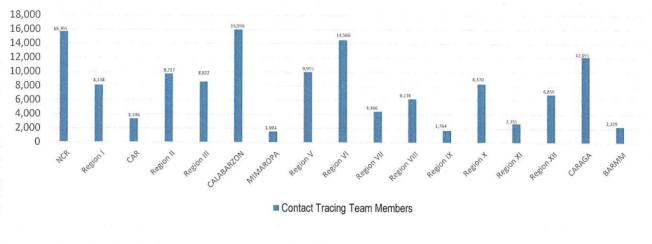


# P-D-I-T-R STRATEGY

With reference to the National Action Plan (NAP) for COVID-19, the National Task Force is intensifying efforts to PREVENT the spread of the COVID-19, TEST individuals, and communities, ISOLATE those that are identified to be confirmed cases, TREAT and provide with appropriate health care, and REINTEGRATE them back to the community.

# DETECT

DETECT entails active screening of those presenting with signs and symptoms of COVID-19 in the community as well as other disease surveillance activities. For this purpose, contact tracing teams have been organized and provided with appropriate training. Summary is as follows:



The overall results of contact tracing are summarized as follows:



Also, part of DETECT strategy is the enhancement of the COVID-19 testing capacities of the country. For this purpose, testing laboratories are setup and provided with appropriate licensing. The summary is as follows:

| <b>297</b><br>Licensed RT-PCR and GeneXpert Laboratories | <b>29</b><br>Laboratories with Ongoing Licensing Applications |         | unsing Applications |
|--|---|---------|---------------------|
| The overall testing results is summarized as follows:    |   |         |                     |
|  | TOTAL   | NEW     |                     |
| TESTS CONDUCTED  | 23 924 429  | +37 252 |                     |

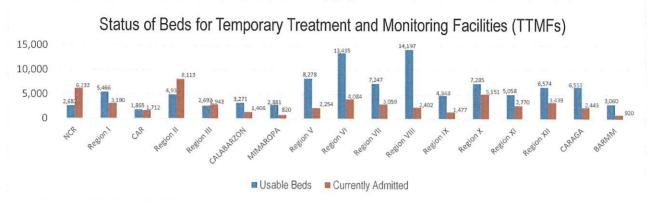
|                           | TOTAL      | NEW     |
|---------------------------|------------|---------|
| TESTS CONDUCTED           | 23,924,429 | +37,252 |
| UNIQUE INDIVIDUALS TESTED | 22,490,742 | +35,037 |
| POSITIVITY RATE           | 13.2       | 28%     |
| BACKLOGS                  | (          | 0       |

To aid in the testing efforts, Mega Swabbing Sites have been established. The outputs of the Mega Swabbing Sites are as follows:

|                         | TOTAL   | NEW |
|-------------------------|---------|-----|
| ACT MOBILE TEAM         | 429,308 | -   |
| MOA ARENA               | 407,811 |     |
| NINOY AQUINO STADIUM    | 443,227 | -   |
| PHILIPPINE SPORTS ARENA | 613,224 | -   |

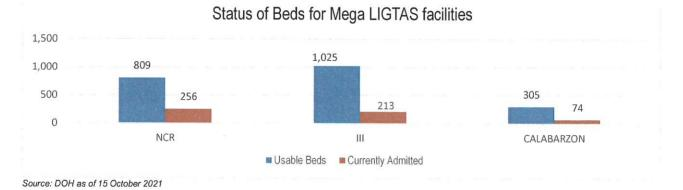
# ISOLATE

Isolate involves implementation of measures to separate those identified as exposed and confirmed cases and provide medical interventions to further prevent the spread of the disease. This strategy involves setting up of Temporary Treatment and Monitoring Facilities (TTMFs). The summary of TTMFs established is as follows:



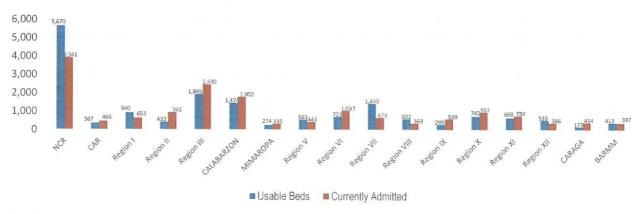
#### Source: DOH as of 07 September 2021

Aside from the TTMFs, Mega LIGTAS facilities have also been established. The summary of occupancies for the Mega LIGTAS facilities is as follows:



# TREAT

For the TREAT strategy, One Hospital Command has been established to facilitate a centralized referral system. Further, wards, isolation, and intensive care units are in operation to provide treatment services for COVID-19 positives. The occupancy rate for all beds dedicated to COVID-19 (Ward, Isolation, Intensive Care) among reporting hospitals is summarized as follows.



Source: DOH as of 07 September 2021

# DONATIONS MONITORING

In terms of resources, the following is the summary of total domestic and international donations received by the Philippine government, particularly various medical supplies, monitored by OCD in compliance with the Administrative Order No. 27, s. 2020, signed by the President of the Philippines on 31 March 2020.



# MANAGEMENT OF RETURNING OVERSEAS FILIPINOS

Returning Overseas Filipinos are provided with assistance by facilitating their arrival from different points of origin abroad until their return to their respective homes, and attend to their medical and social needs, in order to give them comfort, ensure their safety, and prevent the spread of COVID-19. The following is the summary of ROFs

| <b>1,725,208</b>  | <b>857,162</b>   |
|---|--|
| Total ROFs Arrivals   | Total Hatid Probinsya Services Provided  |
|   | For the Chairperson, NDRRMC:<br>UNDERSECRETARY RICARDO B JALAD<br>Executive Director, NDRRMC and<br>Administrator, OCD |
| <b>REFERENCES:</b> Reports from<br>World Health Organization<br>Office of Civil Defense<br>Department of Health | ANNEXES:<br>Breakdown of Returning Overseas Filipinos<br>Breakdown of Resource Management and Logistics                |
| Department of the Interior and Local Government   | NOTE:  |
| Department of Foreign Affairs   | Other reports are available upon request   |



## Republic of the Philippines INTER-AGENCY TASK FORCE FOR THE MANAGEMENT OF EMERGING INFECTIOUS DISEASE NATIONAL TASK FORCE - COVID-19 TASK GROUP RESOURCE MANAGEMENT AND LOGISTICS



## Situation Report As of 20 November 2021

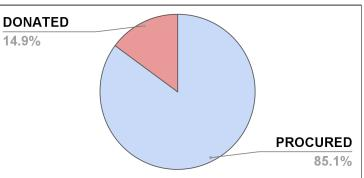
## I. DOH-OCD DISTRIBUTION OF SUPPLIES

| PARTICULARS                | DISPATCHED<br>(PROCURED) | DISPATCHED<br>(DONATED) | DISPATCHED (TOTAL) |
|----------------------------|--------------------------|-------------------------|--------------------|
| Protective Gown            | 5,509,879                | 181,635                 | 5,691,514          |
| Protective Suit (Clothing) | 5,969,794                | 213,305                 | 6,183,099          |
| Masks (Surgical)           | 23,319,579               | 8,417,576               | 31,737,155         |
| Head Cover                 | 5,952,274                | 35,250                  | 5,987,524          |
| Shoe Cover                 | 6,321,149                | 82,620                  | 6,403,769          |
| Gloves (Surgical)          | 14,307,812               | 1,175,900               | 15,483,712         |
| Goggles                    | 1,050,811                | 284,498                 | 1,335,309          |
| Masks (N95)                | 6,224,329                | 432,025                 | 6,656,354          |
| Masks (KN95)               | 2,986,742                | 793,648                 | 3,780,390          |
| Face Shield                | 4,797,169                | 439,507                 | 5,236,676          |
| Non-Invasive Ventilator    | 0                        | 30                      | 30                 |
| Alcohol (500ml)            | 12,608                   | 46,832                  | 59,440             |

| Most distributed medical supply (Procured) | Surgical Mask (23,319,579) pieces |
|--|-----------------------------------|
| Most distributed medical supply (Donated)  | Surgical Mask (8,417,576) pieces  |
| Average Dispatch Percentage (Combined)     | 96.58%                            |

## II. SUMMARY OF PROCURED AND DONATED ITEMS

| Total Items      | 114,465,693 individual |
|------------------|------------------------|
| Dispatched       | pieces                 |
| Total Procured   | 97,430,314 individual  |
| Items Dispatched | pieces                 |
| Total Donated    | 17,035,379 individual  |
| Items Dispatched | pieces                 |

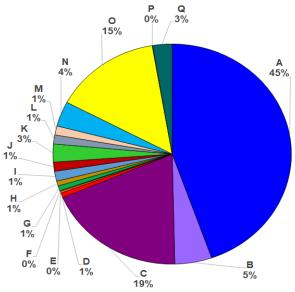


## III. STATUS OF PROCURED COVID-19 ANTIGEN KITS

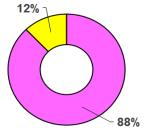
| BATCH                  | TOTAL PROCURED | TOTAL DISPATCHED | BALANCE |
|------------------------|----------------|------------------|---------|
|                        | E00.000        | 500,000          | 0       |
| BATCH 1 (ABBOTT)       | 500,000        | 100.00%          | 0.00%   |
|                        | F0 000         | 50,000           | 0       |
| BATCH 2 (SD BIOSENSOR) | 50,000         | 100.00%          | 0.00%   |
|                        | 15 500         | 15,500           | 0       |
| BATCH 3 (RAPIGEN)      | 15,500         | 100.00%          | 0.00%   |

## IV. DONATIONS MONITORING (as of 20 April 2021)

| Α                 | AFP                                   | P 16,901,934.27 |  |
|-------------------|---------------------------------------|-----------------|--|
| в                 | ANONYMOUS                             | P 1,903,100.00  |  |
| С                 | BJMP                                  | P 7,151,337.94  |  |
| D                 | DBM                                   | P 273,170.00    |  |
| Е                 | DENR                                  | P 88,500.00     |  |
| F                 | DILG                                  | P 45,000.00     |  |
| G                 | DOE                                   | P 273,165.10    |  |
| н                 | DOJ                                   | P 273,165.00    |  |
| 1                 | MALACAÑANG                            | P 546,330.20    |  |
| J                 | MMDA                                  | P 510,000.00    |  |
| к                 | NICA                                  | P 1,000,000.00  |  |
| L                 | NSC                                   | P 500,000.00    |  |
| м                 | OCD                                   | P 499,700.00    |  |
| N                 | PHILIPPINE MARINE                     | P 1,390,350.00  |  |
| 0                 | PHILIPPINE NAVY                       | P 5,506,950.00  |  |
| Р                 | PRIVATE DONATIONS                     | P 15,000.00     |  |
| Q                 | TRANSGLOBAL<br>CONSOLIDATIONS         | P 1,000,000.00  |  |
| MEST              | IESTIC CASH DONATIONS RECEIVED BY OCD |                 |  |
| рнр 37,877,702.51 |                                       |                 |  |



B. Summary of Utilization for Cash Donations (as of 20 April 2021)



| Total Cash Donations Received by OCD | Php 37,877.702.51 |
|--------------------------------------|-------------------|
| Cash Donations Utilized              | Php 33,279,155.13 |
| Funds Available                      | Php 4,583,547.38  |

C. Donations Summary

|                                | DOMESTIC<br>DONATION | INTERNATIONAL<br>DONATION | GRAND<br>TOTAL |
|--------------------------------|----------------------|---------------------------|----------------|
| MEDICAL SUPPLIES AND EQUIPMENT | 8434                 | 556                       | 8990           |
| WATER AND FOOD ITEMS           | 1960                 | 4                         | 1964           |
| NON-FOOD ITEMS                 | 1356                 | 32                        | 1388           |
| SERVICES                       | 164                  | 6                         | 170            |
| CASH                           | 163                  | -                         | 163            |
| VARIOUS DONATIONS              | 131                  | 24                        | 155            |
| OTHERS                         | 37                   | -                         | 37             |
| VACCINES                       | 7                    | 5                         | 12             |
| RENTALS                        | 3                    | -                         | 3              |
| Total                          | 12255                | 627                       | 12882          |

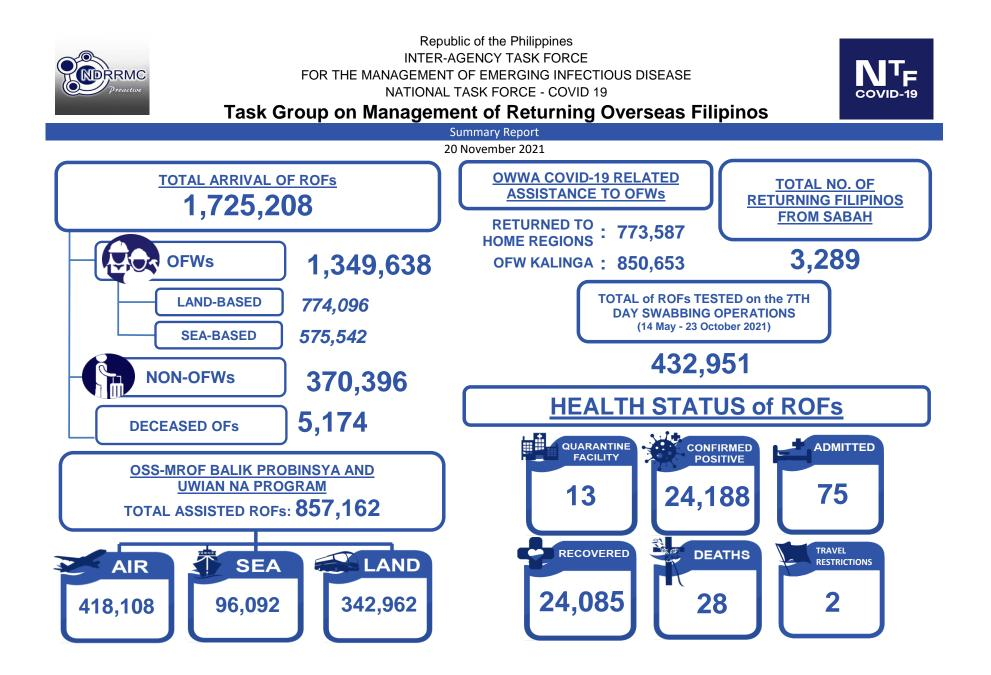
Prepared by:

GERRY JONES M BASILIO Duty Staff Reviewed by

1. , JOSE ANGELO A MANGAOANG Officer-on-duty

DIRECTOR BERNARDO RAFAELITO R ALEJANDRO IV, CESO IV, MNSA Head, Task Group Resource Management and Logistics

Approved by:





#### Republic of the Philippines INTER-AGENCY TASK FORCE FOR THE MANAGEMENT OF EMERGING INFECTIOUS DISEASE NATIONAL TASK FORCE AGAINST COVID-19



317

317

317

0

0

Task Group on Management of Returning Overseas Filipinos

TG-MROF Daily Operational Report as of 20 November 2021

|  | 1.5 |
|--|-----|
|  |     |

SUBTOTAL

OFWs

|              | TOTAL ARRIVAL ON AIRPORT: 1,654,511 |                          |   |                         |         |                        |       |                         |     |                         |                             |                             |                             |             |            |
|--------------|-------------------------------------|--------------------------|---|-------------------------|---------|------------------------|-------|-------------------------|-----|-------------------------|-----------------------------|-----------------------------|-----------------------------|-------------|------------|
|              |                                     | NINOY AQ                 | UINO INTE                                 | RNATIONAL               | AIRPORT |                        | -     | ARK                     |     |                         | LAOAG                       | DAVAO                       | SUBIC                       | GRAND TOTAL |            |
| ROFs         | Tern                                | ninal 1                  | Tern                                      | ninal 2                 | Term    | ninal 3                |       | ATIONAL<br>PORT         |     | ATIONAL<br>PORT         | AIRPORT                     | AIRPORT                     | AIRPORT                     |             | OF ROFs    |
|              |                                     | ril 2020 -<br>nber 2021) |   | il 2020 -<br>1ber 2021) |         | y 2020 -<br>nber 2021) |       | ne 2020 -<br>mber 2021) |     | ne 2020 -<br>mber 2021) | (18 June - 19<br>Nov. 2021) | (27 June - 19<br>Nov. 2021) | (18 June - 19<br>Nov. 2021) |             |            |
|              | Now                                 | Cumulative               | Now                                       | Cumulative              | Now     | Cumulative             | Now   | Cumulative              | Now | Cumulative              | Cumulative                  | Cumulative                  | Cumulative                  | Now         | Cumulative |
| SUBTOTAL     | 1,976                               | 417,566                  | 1,489                                     | 515,338                 | 728     | 375,492                | 440   | 175,236                 | 530 | 151,256                 | 266                         | 8,016                       | 11,341                      | 5,163       | 1,725,208  |
| OFWs         | 1,674                               | 352,121                  | 528                                       | 350,862                 | 387     | 283,769                | 372   | 159,294                 | 380 | 119,519                 | 251                         | 7,237                       | 11,062                      | 3,341       | 1,349,638  |
| Land-based   | 1,425                               | 255,459                  | 124                                       | 217,024                 | 248     | 155,747                | 309   | 82,284                  | 172 | 46,118                  | 241                         | 6,755                       | 10,468                      | 2,278       | 774,096    |
| Sea-based    | 249                                 | 96,662                   | 404                                       | 133,838                 | 139     | 128,022                | 63    | 77,010                  | 208 | 73,401                  | 10                          | 482                         | 594                         | 1,063       | 575,542    |
| NON-OFWs     | 302                                 | 65,445                   | 961                                       | 164,476                 | 341     | 91,723                 | 68    | 15,942                  | 150 | 31,737                  | 15                          | 779                         | 279                         | 1,822       | 370,396    |
| Deceased OFs | 12                                  | 5,174                    |   |                         |         |                        |       |                         |     |                         |                             |                             |                             | 12          | 5,174      |
|              | TOTAL ARRIVAL ON SEAPORT: 65,523    |                          |   |                         |         |                        |       |                         |     |                         |                             |                             |                             |             |            |
| ROFs         | MA                                  | NILA                     | CEBU SUBIC BATAAN TAWI-TAWI/<br>ZAMBOANGA |                         | DA      | VAO                    | BATAN | GAS                     |     |                         |                             |                             |                             |             |            |
|              | Now                                 | Cumulative               | Now                                       | Cumulative              | Now     | Cumulative             | Now   | Cumulative              | Now | Cumulative              | Now                         | Cumulative                  | Now                         | Cumulative  |            |

1,159

1,159

0

0

3,289

3,289

0

0

52

52

0

1,222 58,761 0 723 0 1,222 0 1,159 0 3,289 52 0 0 Sea-based

1,222

Sources: 1) OSS Report dated 19 November 2021, 2) BOQ Report No. 549 dated 20 November 2021, 3) BOQ Human Remains Report No. 492 dated 20 November 2021, and 4) OCD BARMM Report dated 22 May 2021. TESTING ( 

0

0

| TESTING                        | <b>G</b> (09 May | / 2020 - 31 | January    | 2021)          |                        |                 |            |                               |
|--------------------------------|------------------|-------------|------------|----------------|------------------------|-----------------|------------|-------------------------------|
|                                |                  |             |            | AIRPORT        | 3                      |                 |            |                               |
| ROFs                           |                  | NAIA        |            |                | CLARK<br>INTERNATIONAL |                 | N-CEBU     | GRAND TOTAL OF<br>TESTED ROFs |
| KOFS                           | Terminal 1       | Terminal 2  | Terminal 3 | AIRP           |                        | AIRP            |            |                               |
|                                | Cumulative       | Cumulative  | Cumulative | Cumu           | lative                 | Cumu            | lative     | Cumulative                    |
| SUBTOTAL                       | 193,297          | 270,090     | 186,044    | 67,            | 026                    | 42,925          |            | 810,139                       |
| RT-PCR (Viral Test)            |                  |             |            |                |                        |                 |            |                               |
| Conducted by PCG               | 170,310          | 210,044     | 161,860    | 67,026         |                        | 42,925          |            | 702,922                       |
| Arranged by<br>LMA             | 2,256            | 2,011       | 0          | 0              |                        | 0               |            | 4,267                         |
| Arranged by<br>MARIKINA LGU    | 20               | 27          | 44         | 0              |                        | 0               |            | 91                            |
| Arranged by<br>PAMPANGA LGU    | 907              | 1,747       | 592        | 0              |                        | 0               |            | 3,246                         |
| Conducted by<br>PAGSS/PADL     | 19,804           | 0           | 23,548     | C              | )                      | 0               |            | 43,352                        |
| Conducted by<br>PAL/DETOXICARE | 0                | 56,261      | 0          | C              | )                      | 0               |            | 56,261                        |
|                                |                  |             | 9          | SEAPORT        | s                      |                 |            |                               |
| ROFs                           | MANILA           | CEBU        | SUBIC      | BATAAN         |                        | -TAWI/<br>OANGA | DAVAO      |                               |
|                                | Cumulative       | Cumulative  | Cumulative | Cumulative Cum |                        | ulative         | Cumulative |                               |
| SUBTOTAL                       | 47,509           | 119         | 438        | 697 1,         |                        | 1,986           |            |                               |
| RT-PCR (Viral Test)            |                  |             |            |                |                        |                 |            |                               |
| Conducted by PCG               | 47,509           | 119         | 438        | 697            | 1,:                    | 1,986 8         |            |                               |

723

723

0

0

Sources: 1) OSS Report dated 31 January 2021, and 2) BOQ Report No. 258 dated 02 February 2021.

58,761

58,761

0

0

| 61H DAY             | 6TH DAY SWABBING OPERATIONS   |  |  |  |  |  |
|---------------------|-------------------------------|--|--|--|--|--|
| Agency              | GRAND TOTAL<br>OF TESTED ROFs |  |  |  |  |  |
|                     | Cumulative                    |  |  |  |  |  |
| SUBTOTAL            | 233,767                       |  |  |  |  |  |
| RT-PCR (Viral Test) |                               |  |  |  |  |  |
| PCG                 | 154,815                       |  |  |  |  |  |
| BOQ                 | 25,082                        |  |  |  |  |  |
| DETOXICARE          | 19,795                        |  |  |  |  |  |
| PADL                | 22,727                        |  |  |  |  |  |
| PRIMERCARE          | 11,348                        |  |  |  |  |  |

Source: 1) OSS Report dated 15 May 2021. (Note: Figures from previous reports may differ due to data verification process.)

### 7TH DAY SWABBING OPERATIONS (May 14 - October 23, 2021)

|                            |                     |            | GRAND TOTAL OF |            |            |            |             |  |
|----------------------------|---------------------|------------|----------------|------------|------------|------------|-------------|--|
| Agency                     | NAIA                | CLARK      | CEBU           | LAOAG      | DAVAO      | SUBIC      | TESTED ROFs |  |
|                            | Cumulative          | Cumulative | Cumulative     | Cumulative | Cumulative | Cumulative | Cumulative  |  |
| SUBTOTAL                   | 321,248             | 46,491     | 52,624         | 266        | 3,945      | 8,377      | 432,951     |  |
| RT-PCR (Viral Test)        | RT-PCR (Viral Test) |            |                |            |            |            |             |  |
| PCG/GOV'T LABS             | 247,206             | 0          | 0              | 0          | 0          | 0          | 247,206     |  |
| BOQ CLARK                  |                     | 42,376     | 0              | 0          | 0          | 0          | 42,376      |  |
| DETOXICARE                 | 36,528              |            | 0              | 0          | 0          | 0          | 36,528      |  |
| PADL                       | 37,514              | 4,115      | 0              | 0          | 0          | 0          | 41,629      |  |
| DOH-RESU 7                 | 0                   | 0          | 52,624         | 0          | 0          | 0          | 52,624      |  |
| M. MARIANO MEM<br>HOSPITAL | 0                   | 0          | 0              | 266        | 0          | 0          | 266         |  |
| SOUTHERN PHIL<br>MED CTR   | 0                   | 0          | 0              | 0          | 3,945      | 0          | 3,945       |  |
| BOQ SUBIC                  | 0                   | 0          | 0              | 0          | 0          | 8,377      | 8,377       |  |

Source: 1) OSS Report dated 23 October 2021. (Note: Figures from previous reports may differ due to data verification process.)



#### Republic of the Philippines INTER-AGENCY TASK FORCE FOR THE MANAGEMENT OF EMERGING INFECTIOUS DISEASE NATIONAL TASK FORCE AGAINST COVID-19



#### Task Group on Management of Returning Overseas Filipinos

TG-MROF Daily Operational Report as of 20 November 2021

| QUARAN  | TINE   |             |     |            |      |                  |     |                     |   |   |
|---|--|-------------|-----|------------|------|------------------|-----|---------------------|---|---|
|   | ROFs IN TREATMENT AND MONITORING FACILITIES ROFs IN ACCOMMODATION ESTABLISHMENTS (AEs) |             |     |            |      |                  |     |                     |   |   |
| No. of QFs  | Confirme   | ed Positive | Adn | nitted     | Reco | Recovered Deaths |     | No. of AEs Non-OFWs |   |   |
| 13  | Now  | Cumulative  | Now | Cumulative | Now  | Cumulative       | Now | Cumulative          |   |   |
| 15  | 14   | 24,188      | 0   | 75         | 14   | 24,085           | 0   | 28                  | 0 | 0 |
| ource: 1) BOQ Report No. 549 dated 20 November 2021. (Note: Figures from previous reports may differ due to data verification process.) |  |             |     |            |      |                  |     |                     |   |   |
| OSE MD  | OSS MOOF PALIK PROPINSYA & LIWIAN NA PROCRAM (May of 2000 Newsyles (0.2001)            |             |     |            |      |                  |     |                     |   |   |

OSS-MROF BALIK PROBINSYA & UWIAN NA PROGRAM (May 25, 2020 - November 19, 2021)

|                             | MOD  |             |                 |             |  |  |  |  |
|-----------------------------|--|-------------|-----------------|-------------|--|--|--|--|
| ROFs ASSISTED<br>THRU THEIR | Air (NAIA T2)  | Land (PITX) | Sea (N. Harbor) | GRAND TOTAL |  |  |  |  |
| DESTINATION                 | Cumulative   | Cumulative  | Cumulative      |             |  |  |  |  |
|                             | 418,108  | 342,962     | 96,092          | 857,162     |  |  |  |  |
| Sources: 1) OSS Report      | ources: 1) OSS Report as of 19 November 2021, 2) PITX Report (Uwian Na Program) dated 20 November 2021, and *DOTr (Hatid Tulong Program) Report dated 14 May 2 |             |                 |             |  |  |  |  |

#### \*Data starting from June 2 includes LSI and APOR. (Note: Figures from previous reports may differ due to data verification process.)

| OWWA COVID-19 RELATED    | ASSISTANCE TO OF | <b>VS</b> (March 2020 - October 10, 2021) |
|--------------------------|------------------|---|
| Returned to Home Regions | 773,587          |   |
| OFW Kalinga              | 801,037          |   |
|                          |                  |   |

1) OWWA Monitoring Report dated 10 October 2021.

#### **REMAINS OF DECEASED OFs**

| COU                  | INTRY OF ORIGIN | CAUSE OF DEATH |              |            |
|----------------------|-----------------|----------------|--------------|------------|
| COUNTRY              | NOW             | CUMULATIVE     |              | CUMULATIVE |
| TOTAL                | 12              | 5,174          |              | 5,174      |
| Saudi Arabia         | 0               | 798            | COVID-19     | 631        |
| USA                  | 0               | 287            | NON COVID-19 | 4,543      |
| United Arab Emirates | 0               | 149            |              |            |
| Qatar                | 0               | 67             |              |            |
| Kuwait               | 0               | 51             |              |            |
| Others               | 12              | 3,822          |              |            |

## Source: 1) BOQ Human Remains Report No. 492 dated 20 November 2021. (Note: Figures from previous reports may differ due to data verification process.)

#### **RETURNING FILIPINOS FROM SABAH**

|                    | TOTAL NO. OF RETURNING FILIPINOS<br>FROM SABAH: |  |  |  |  |  |
|--------------------|---|--|--|--|--|--|
| First Batch        | July 5, 2020                                    | 395  |  |  |  |  |
| Second Batch       | July 29, 2020                                   | 394  |  |  |  |  |
| Third Batch        | August 13, 2020                                 | 400  |  |  |  |  |
| Fourth Batch       | August 28, 2020                                 | 379  |  |  |  |  |
| Fifth Batch        | September 24, 2020                              | 400  |  |  |  |  |
| Sixth Batch        | November 12, 2020                               | 151  |  |  |  |  |
| Seventh Batch      | December 13-20, 2020                            | Failed deportation due to force<br>majeure |  |  |  |  |
| Eighth Batch       | March 7, 2021                                   | 316  |  |  |  |  |
| Ninth Batch        | April 17, 2021                                  | 358  |  |  |  |  |
| Tenth Batch        | May 22, 2021                                    | 496  |  |  |  |  |
| As of Jups 21, 202 |   | still in Cabab fas transfas                |  |  |  |  |

As of June 21, 2021, 4,683 remaining Filipinos are still in Sabah for transfer. MM Report dated 22 May 2021. (Note: Figures from previous reports may differ due to data v

#### **COUNTRIES TRAVEL CLASSIFICATION** GREEN LIST YELLOW LIST **RED LIST** American Samoa Japan Pakistan Togo Palau Bhutan Kosovo Uganda Chad Kuwait United Arab Emirates Paraguay China (Mainland) Kyrgyzstan Rwanda Zambia Saint Barthelemy Comoros Malawi Zimbabwe Saint Pierre and Cote d'Ivoire (Ivory Coast) Mali All other Miquelon Saudi Arabia countries/territories/ jurisdictions not Faroe Islands Falkland Islands (Malvinas) Marshall Islands The Netherlands Federated States of otherwise listed. Montserrat Senegal Micronesia Morocco Sierra Leone Guinea Guinea-Bissau Namibia Sint Eustatius Hong Kong SAR Niger South Africa Northern Mariana Islands India Sudan Indonesia Oman Taiwan Classifi ation of "Green Yellow and "Red" shall be effective from 16 November 2021 until 30 November 2021.

4 s. 2

Prepared by:

Reviewed by:

Approved by:

(SGD) ARIANNE JEWEL G PEROLA Duty Staff

(SGD) MARVIN T MANZANO Officer, TG MROF Coordination Center

(SGD) DIR. BERNARDO RAFAELITO R ALEJANDRO IV, CESO IV, MNSA Head, TG MROF Coordination Center

## Republic of the Philippines Inter-Agency Task Force FOR THE MANAGEMENT OF EMERGENCY INFECTIOUS DISEASE NATIONAL TASK FORCE COVID-19 Task Group on Management of Returning Overseas Filipinos

### NARRATIVE REPORT 20 November 2021

ACTIONS TAKEN: Management of Returning Overseas Filipinos (MROF)

The Task Group on Management of Returning Overseas Filipinos (TG-MROF) was created by the National Incident Command-National Task Force COVID 19 to solely cater to the medical and social needs of Returning Overseas Filipinos (ROFs). The TG-MROF in coordination with various government agencies, private entities, and other task groups created to response with the prevailing crisis, regional task units, and local government agencies that are task to facilitate the safe return of the ROFs back to their home provinces.

**Members:** DND, DOTr, DOLE, DILG, DFA, DOT, DSWD, DOH, OCD, OWWA, BOQ, CAAP, MARINA, PCG, PNP and AFP

**ARRIVALS:** As of 19 November 2021, a total of <u>1,725,208</u> **Returning Overseas Filipinos (ROFs)** arrived at the NAIA Terminals 1, 2, and 3, Clark International Airport, Mactan-Cebu International Airport, Laoag International Airport, South Harbor, Subic, Bataan, Zamboanga, and Batangas Port. Of which, a total of <u>1,349,638</u> are **OFWs** (<u>774,096</u> are **land-based** and <u>575,542</u> are **sea-based**) and <u>370,396</u> are **non-OFWs**.

A total of <u>5,174</u> deceased ROFs had arrived in the country from 07 July 2020 – 20 November 2021. Of which, <u>631</u> died due to COVID-19.

TESTING: From May 9, 2020 to 31 January 2021, a total of <u>810,134</u> ROFs were tested thru RT-PCR.

**6<sup>TH</sup> DAY OF SWABBING OPERATIONS:** From 01 February to 13 May 2021, a total of <u>233,767</u> Returning Overseas Filipinos (ROFs) were tested thru RT-PCR, on the 6<sup>th</sup> day of their quarantine period.

**7<sup>TH</sup> DAY OF SWABBING OPERATIONS:** As of 23 October, a total of <u>432,951</u> Returning Overseas **Filipinos (ROFs)** were tested thru RT-PCR on the 7<sup>th</sup> day of their quarantine period. Of which, <u>247,206</u> were tested by PCG, <u>42,376</u> were tested by BOQ Clark, <u>36,528</u> were tested by Detoxicare, <u>41,629</u> were tested by PADL, <u>52,624</u> were tested by DOH-RESU 7, <u>266</u> were tested by M. Mariano Memorial Hospital, <u>3,945</u> were tested by Southern Philippine Medical Center, and <u>8,377</u> were tested by BOQ Subic.

**QUARANTINE**: As of 20 November 2021, a total of  $\frac{24,188}{24,085}$  ROFs were confirmed positive with COVID-19. Of which,  $\frac{75}{25}$  are admitted at  $\frac{13}{24,085}$  quarantine facilities,  $\frac{24,085}{24,085}$  were able to recover and  $\frac{28}{28}$  died.

**OSS-MROF BALIK PROBINSYA AND UWIAN NA PROGRAM**: As of 19 November 2021, a total of **857,162** ROFs were assisted back to their home provinces. Of which, <u>342,962</u> were assisted by land, <u>418,108</u> by air, and <u>96,092</u> by sea.

**OWWA COVID-19 RELATED ASSISTANCE TO OFWs**: From March 2020 to 10 October, 2021, a total of <u>773,587</u> OFWs were assisted by OWWA on their "Returned to Home Regions" program and <u>801,037</u> OFWs are also assisted through "OFW Kalinga" program.

**RETURNING FILIPINOS (REFs) from SABAH:** As of 22 May 2021, a total of <u>3,289</u> REFs from Sabah had arrived in the country. While as of 21 June 2021, a total of <u>4,683</u> remaining Filipinos are still in Sabah for transfer.

**TRAVEL BANNED COUNTRIES:** As of 16 November 2021, the IATF approved the imposition of travel restriction on Faroe Islands and The Netherlands by placing it under the Red List while 44 countries was listed under Green List effective from November 1, 2021 until November 15, 2021.

Prepared by:

(SGD) ARIANNE JEWEL G. PEROLA Duty Staff Reviewed by: (SGD) MR MARVIN T. MANZANO Officer, TG MROF Coordination Center

Approved by:

(SGD) DIR. BERNARDO RAFAELITO R. ALEJANDRO IV, CESO IV, MNSA Head, TG MROF Coordination Center