

### REPUBLIC OF THE PHILIPPINES

## NATIONAL DISASTER RISK REDUCTION AND MANAGEMENT COUNCIL

National Disaster Risk Reduction and Management Center, Camp Aguinaldo, Quezon City, Philippines

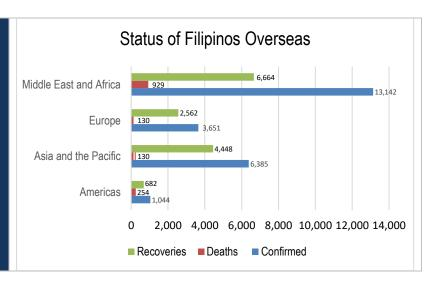
## NATIONAL TASK FORCE CORONAVIRUS DISEASE-2019

## SITUATIONAL REPORT NO. 614

Issued on 1200H, 06 December 2021 Report Coverage: 05 December 2021

## **GLOBAL SITUATION**

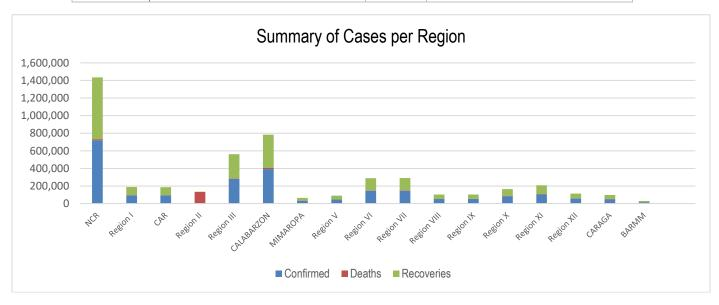




Source: WHO Global Data as of 03 December 2021

### PHILIPPINE SITUATION

	TOTAL	NEW	REMARKS
TOTAL CASES	2,835,154	+543	
ACTIVE CASES	13,548		<b>0.5%</b> Positivity Rate
DEATHS	49,499	+113	1.75% Case Fatality Rate
RECOVERIES	2,772,107	+830	<b>97.8%</b> Case Recovery Rate

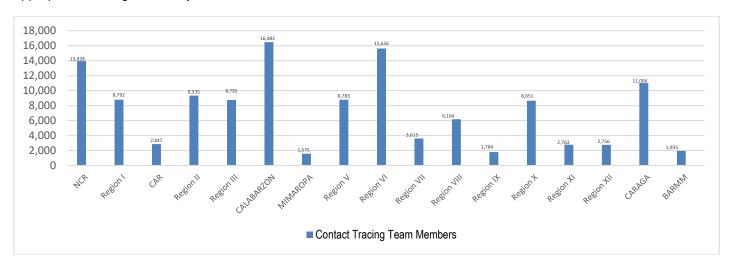


## P-D-I-T-R STRATEGY

With reference to the National Action Plan (NAP) for COVID-19, the National Task Force is intensifying efforts to PREVENT the spread of the COVID-19, TEST individuals, and communities, ISOLATE those that are identified to be confirmed cases, TREAT and provide with appropriate health care, and REINTEGRATE them back to the community.

### **DETECTS**

DETECT entails active screening of those presenting with signs and symptoms of COVID-19 in the community as well as other disease surveillance activities. For this purpose, contact tracing teams have been organized and provided with appropriate training. Summary is as follows:



The overall results of contact tracing are summarized as follows:



Also, part of DETECT strategy is the enhancement of the COVID-19 testing capacities of the country. For this purpose, testing laboratories are setup and provided with appropriate licensing. The summary is as follows:

296	30
Licensed RT-PCR and GeneXpert Laboratories	Laboratories with Ongoing Licensing Applications

The overall testing results is summarized as follows:

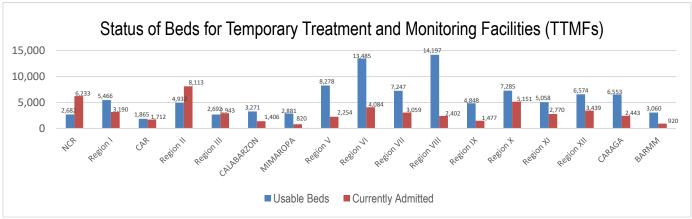
	TOTAL	NEW			
TESTS CONDUCTED	24,452,728	+23,989			
UNIQUE INDIVIDUALS TESTED	22,991,017	+22,276			
POSITIVITY RATE	13.04%				
BACKLOGS	2				

To aid in the testing efforts, Mega Swabbing Sites have been established. The outputs of the Mega Swabbing Sites are as follows:

	TOTAL	NEW
ACT MOBILE TEAM	436,674	-
MOA ARENA	411,986	-
NINOY AQUINO STADIUM	455,432	-
PHILIPPINE SPORTS ARENA	624,910	-

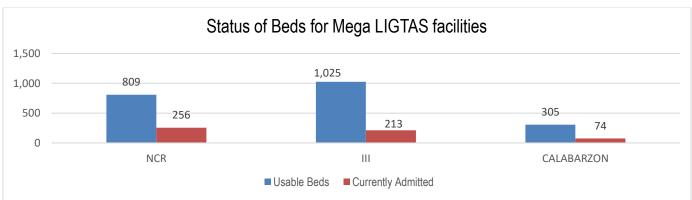
### **ISOLATE**

Isolate involves implementation of measures to separate those identified as exposed and confirmed cases and provide medical interventions to further prevent the spread of the disease. This strategy involves setting up of Temporary Treatment and Monitoring Facilities (TTMFs). The summary of TTMFs established is as follows:



Source: DOH as of 07 September 2021

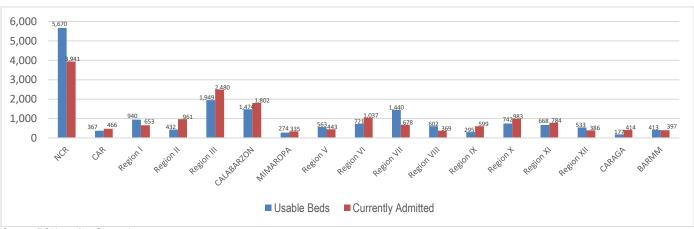
Aside from the TTMFs, Mega LIGTAS facilities have also been established. The summary of occupancies for the Mega LIGTAS facilities is as follows:



Source: DOH as of 15 October 2021

### **TREAT**

For the TREAT strategy, One Hospital Command has been established to facilitate a centralized referral system. Further, wards, isolation, and intensive care units are in operation to provide treatment services for COVID-19 positives. The occupancy rate for all beds dedicated to COVID-19 (Ward, Isolation, Intensive Care) among reporting hospitals is summarized as follows.



Source: DOH as of 07 September 2021

### DONATIONS MONITORING

In terms of resources, the following is the summary of total domestic and international donations received by the Philippine government, particularly various medical supplies, monitored by OCD in compliance with the Administrative Order No. 27, s. 2020, signed by the President of the Philippines on 31 March 2020.

12,255 627
Total Domestic Donations Total International Donations

### MANAGEMENT OF RETURNING OVERSEAS FILIPINOS

Returning Overseas Filipinos are provided with assistance by facilitating their arrival from different points of origin abroad until their return to their respective homes, and attend to their medical and social needs, in order to give them comfort, ensure their safety, and prevent the spread of COVID-19. The following is the summary of ROFs

1,811,718

**Total ROFs Arrivals** 

887,622

Total Hatid Probinsya Services Provided

For the Chairperson, NDRRMC:

UNDERSECRETARY RICARDO B JALAD

Executive Director, NDRRMC and Administrator, OCD

REFERENCES: Reports from ANN

World Health Organization Office of Civil Defense Department of Health

Department of the Interior and Local Government

Department of Foreign Affairs

ANNEXES:

Breakdown of Returning Overseas Filipinos Breakdown of Resource Management and Logistics

NOTE:

Other reports are available upon request



# Republic of the Philippines INTER-AGENCY TASK FORCE FOR THE MANAGEMENT OF EMERGING INFECTIOUS DISEASE NATIONAL TASK FORCE - COVID-19 TASK GROUP RESOURCE MANAGEMENT AND LOGISTICS



### Situation Report As of 05 December 2021

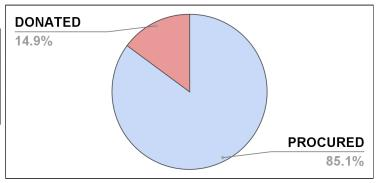
### I. DOH-OCD DISTRIBUTION OF SUPPLIES

PARTICULARS	DISPATCHED (PROCURED)	DISPATCHED (DONATED)	DISPATCHED (TOTAL)	
Protective Gown	5,509,879	181,635	5,691,514	
Protective Suit (Clothing)	5,969,794	213,305	6,183,099	
Masks (Surgical)	23,319,579	8,417,576	31,737,155	
Head Cover	5,952,274	35,250	5,987,524	
Shoe Cover	6,321,149	82,620	6,403,769	
Gloves (Surgical)	14,307,812	1,175,900	15,483,712	
Goggles	1,050,811	284,498	1,335,309	
Masks (N95)	6,224,329	432,025	6,656,354	
Masks (KN95)	2,986,742	793,648	3,780,390	
Face Shield	4,797,169	439,507	5,236,676	
Non-Invasive Ventilator	0	30	30	
Alcohol (500ml)	12,608	46,832	59,440	

Most distributed medical supply (Procured)	Surgical Mask (23,319,579) pieces
Most distributed medical supply (Donated)	Surgical Mask (8,417,576) pieces
Average Dispatch Percentage (Combined)	96.58%

### II. SUMMARY OF PROCURED AND DONATED ITEMS

Total Items Dispatched	114,475,871 individual pieces
Total Procured	97,430,314 individual
Items Dispatched Total Donated	pieces 17,045,557 individual
Items Dispatched	pieces



### III. STATUS OF PROCURED COVID-19 ANTIGEN KITS

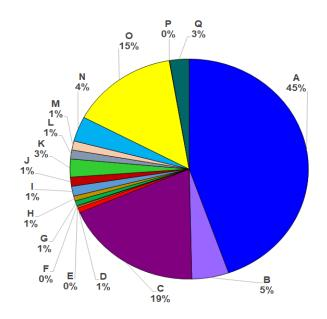
ВАТСН	TOTAL PROCURED	TOTAL DISPATCHED	BALANCE	
BATCH 1 (ABBOTT)	E00 000	500,000	0	
- BAICH I (ABBUIT)	500,000	100.00%	0.00%	
DATCH 2 (CD DIOCENCOD)	FO 000	50,000	0	
<sup>1</sup> BATCH 2 (SD BIOSENSOR)	50,000	100.00%	0.00%	
DATCH 2 (DADICENI)	15 500	15,500	0	
BATCH 3 (RAPIGEN)	15,500	100.00%	0.00%	

### IV. **DONATIONS MONITORING (as of 20 April 2021)**

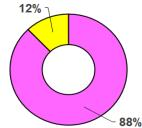
A. Financial Donations Received by OCD

Α.	_ ' '	manciai Donations Receive	u by OCD		
			P 16,901,934.27		
	В	ANONYMOUS	P 1,903,100.00		
	С	ВЈМР	P 7,151,337.94		
	D	DBM	P 273,170.00		
	E	DENR	P 88,500.00		
	F	DILG	P 45,000.00		
	G	DOE	P 273,165.10		
	Н	DOJ	P 273,165.00		
	1	MALACAÑANG	P 546,330.20		
	J	MMDA	P 510,000.00		
	K	NICA	P 1,000,000.00		
	L	NSC	P 500,000.00		
	М	OCD	P 499,700.00		
	Ν	PHILIPPINE MARINE	P 1,390,350.00		
	0	PHILIPPINE NAVY	P 5,506,950.00		
	Р	PRIVATE DONATIONS	P 15,000.00		
	Q	TRANSGLOBAL CONSOLIDATIONS	P 1,000,000.00		
DOME	STI	<u>C CASH DONATIONS RECEI</u>	/ED BY OCD		

**РНР 37,877,702.51** 



B. Summary of Utilization for Cash Donations (as of 20 April 2021)



Total Cash Donations Received by OCD	Php 37,877.702.51
Cash Donations Utilized	Php 33,279,155.13
Funds Available	Php 4,583,547.38

**Donations Summary** 

	DOMESTIC DONATION	INTERNATIONAL DONATION	GRAND TOTAL
MEDICAL SUPPLIES AND EQUIPMENT	8434	556	8990
WATER AND FOOD ITEMS	1960	4	1964
NON-FOOD ITEMS	1356	32	1388
SERVICES	164	6	170
CASH	163	-	163
VARIOUS DONATIONS	131	24	155
OTHERS	37	-	37
VACCINES	7	5	12
RENTALS	3	-	3
Total	12255	627	12882

Prepared by

Reviewed by

GERRY JONES M BASILIO

Duty Staff

JOSE ANGELO A MANGAOANG

Officer-on-duty

Approved by:

DIRECTOR BERNARDO RAFAELITO R ALEJANDRO IV, CESO IV, MNSA Head, Task Group Resource Management and Logistics



# Republic of the Philippines INTER-AGENCY TASK FORCE FOR THE MANAGEMENT OF EMERGING INFECTIOUS DISEASE NATIONAL TASK FORCE - COVID 19



## Task Group on Management of Returning Overseas Filipinos

Summary Report

05 December 2021

1,811,718



1,409,141

LAND-BASED

814,279

SEA-BASED

594,862



**NON-OFWs** 


397,289

**DECEASED OFs** 

5,288

OSS-MROF BALIK PROBINSYA AND UWIAN NA PROGRAM

TOTAL ASSISTED ROFs: 887,622



OWWA COVID-19 RELATED
ASSISTANCE TO OFWs

RETURNED TO : 802,538 HOME REGIONS

OFW KALINGA: 829,067

TOTAL NO. OF RETURNING FILIPINOS FROM SABAH

3,289

TOTAL of ROFs TESTED on the 7TH DAY SWABBING OPERATIONS (14 May - 23 October 2021)

432,951

## **HEALTH STATUS of ROFs**





## Republic of the Philippines INTER-AGENCY TASK FORCE FOR THE MANAGEMENT OF EMERGING INFECTIOUS DISEASE NATIONAL TASK FORCE AGAINST COVID-19



### Task Group on Management of Returning Overseas Filipinos

### TG-MROF Daily Operational Report as of 65 December 2021

### APPIVALS

	TOTAL ARRIVAL ON AIRPORTS: 1,739,266																	
	NINOY AQUINO INTERNATIONAL AIRPORT						CLARK INTERNATIONAL		MACTAN-CEBU INTERNATIONAL		LAOAG	DAVAO	SUBIC	BOHOL-PANGLAO INTERNATIONAL				
ROFs	Term	Terminal 1		Terminal 2		Terminal 3		AIRPORT		AIRPORT		AIRPORT	RPORT AIRPORT	AIRPORT	GRAND TOT			
	(23 April 2020 - 02 December 2021)		(23 April 2020 - 03 December 2021)		(08 July 2020 - 03 December2021)		(05 June 2020 - 03 December2021)		(28 June 2020 - 03 December 2021)		(18 June - 03 Dec. 2021)					(18 June - 03 (Nov. 18 - 03 Dec. 2021) Dec. 2021)	OF ROFs	
	Now	Cumulative	Now	Cumulativa	Now	Cumulativa	Now	Cumulative	Now	Cumulativa	Gumulative	Cumulative	Cumulative	Gumulative	Now	Gumulative		
SUBTOTAL	1,770	439,618	1,887	537,656	867	390,060	541	184,986	1,114	164,271	265	9,182	13,107	120	6,456	1,811,718		
OFWs	1,529	370,295	791	360,262	454	292,142	488	168,028	875	129,837	251	8,267	12,805	120	4,409	1,409,141		
Land-based	1,384	271,467	471	220,141	313	161,738	245	88,592	592	52,055	241	7,761	12,196	88	3,005	814,279		
Sea-based	145	98,828	320	140,121	141	130,404	243	79,436	283	77,782	10	506	609	2	1,404	594,862		
NON-OFWs	241	69,323	1,096	177,394	413	97,918	53	16,958	239	34.434	15	915	302	30	2,042	397,289		
Deceased OFs	5	5,288													5	5,288		
				TOTAL	ARRIVA	L ON SEA	PORTS:	67,164										

	TOTAL ARRIVAL ON SEAPORTS: 67,164													
ROFs	MANILA		CEBU		SUBIC		BATAAN		TAWI-TAWI/ ZAMBOANGA		DAVAO		BATANGAS	
	Now	Cumulative	Now	Gurnulative	Now	Cumulativa	Now	Cumulative	Now	Cumulative	Now	Curnulativo	Now	Cumulativa
SUBTOTAL	240	60,305	0	764	29	1,275	3	1,162	0	3,289	0	52	0	317
OFWs	240	60,305	0	764	29	1,275	3	1,162	0	3,289	0	52	0	317
Sea-based	240	60,305	0	764	29	1,275	3	1,162	0	3,289	0	52	0	317

Sources: 1) OSS Report dated 03December 2021, 2) BOQ Report No. 564 dated 04 December 2021, 3) BOQ Human Remains Report No. 505 dated 04 December 2021, and 4) OCD BARMM Report dated 22 May 2021.

### TESTING (09 May 2020 - 31 January 2021)

		AIRPORTS										
ROFs		NAIA		CLAR		CTAN-CEBU ERNATIONAL	GRAND TOTAL OF TESTED ROFS					
KOIS	Terminal 1	erminal 1 Terminal 2 Terminal 3		AIRPO		AIRPORT						
	Cumulative	Cumulaliva	Cumulative	Curnási	tre .	Comulative	Cumilative					
SUBTOTAL	193,297	270,090	185,044	67,02	6	42,925	810,139					
RT-PCR (Viral Test)												
Conducted by PCG	170,310	210,044	161,860	67,02	6	42,925	702,922					
Arranged by LMA	2,256	2,011	0	0		0	4,267					
Arranged by MARIKINA LGU	20	27	44	0		0	91					
Arranged by PAMPANGA LGU	907	1,747	592	0	0		3,246					
Conducted by PAGSS/PADL	19,804	o	23,548	0		0	43,352					
Conducted by PAL/DETOXICARE	0	56,261	0	0	0 0		56,261					
				SEAPORTS								
ROFs	MANILA	CEBU	SUBIC	BATAAN	TAWI-TAWI/ ZAMBOANGA	DAVAO						
	Comulative	Cumulative	Cumulative	Cumulative	Cumulativa	Consulative						
SUBTOTAL	47,509	119	438	697	1,986	8						
RT-PCR (Viral Test)												
Conducted by PCG	47,509	119	438	697	1,986	В						

Sources: 1) OSS Report dated 31 January 2021, and 2) BOO Report No. 258 dated 02 February 2021

### 6TH DAY SWABBING OPERATIONS

Agency	GRAND TOTAL OF TESTED ROFS Cumulative					
SUBTOTAL	233,767					
RT-PCR (Viral Test)						
PCG	154,815					
BOQ	25,082					
DETOXICARE	19,795					
PADL	22,727					
PRIMERCARE	11,348					

Source: 1) OSS Report dated 15 May 2021. (Note: Figures from previous reports may differ due to data verification process

### 7TH DAY SWABBING OPERATIONS (May 14 - October 23, 2021)

Agency		GRAND TOTAL OF					
	NAIA	CLARK	CFRII	LADAG	DAVAO	SUBIC	TESTED ROFs
	Cumulative	Cumulative	Cumulative	Cumulative	Cumulative	Cumulative	Cumulative
SUBTOTAL	321,248	46,491	52,624	266	3,945	8,377	432,951
RT-PCR (Viral Test)							
PCG/GOVT LABS	247,206	0	0	0	0	0	247,206
BOQ CLARK		42,376	0	0	0	0	42,376
DETOXICARE	36,528		0	0	0	0	36,528
. PADL	37,514	4,115	0	0	0	0	41,629
DOH-RESU 7	0	0	52,624	0	0	0	52,624
M. MARIANO MEM HOSPITAL	0	0	0	266	0	0	266
SOUTHERN PHIL MED CTR	0	0	0	0	3,945	0	3,945
BOQ SUBIC	0	0	0	0	0	8.377	8.377

Source. 1) OSS Report dated 23 October 2021. (Note: Figures from previous reports may differ due to data verification process.)



## Republic of the Philippines INTER-AGENCY TASK FORCE FOR THE MANAGEMENT OF EMERGING INFECTIOUS DISEASE NATIONAL TASK FORCE AGAINST COVID-19



### Task Group on Management of Returning Overseas Filipinos

## TG-MROF Daily Operational Report as of @ December 2021

	ROF	s IN TREAT	TMENT A	ND MONI.	FORING I	FACILITIE	S		ROFs IN ACCOM	MODATION ESTABLISHMENTS (AEs)
No. of QFs	Confirm	ed Positive	Adn	nitted	Rec	overed	De	eaths	No. of AEs	Non-OFWs
45	Now	Cumulative	Now	Cumulative	Now	Cumulative	Now	Cumulativo		^
13	7	24,312	4	67	3	24,217	0	28	0	U

Source. 1) BOQ Report No. 564 dated 04 December 2021. (Note: Figures from previous reports may differ due to data verification process.)

	MOD			
ROFs ASSISTED	Air (NAIA T2)	Land (PITX)	Sea (N. Harbor)	GRAND TOTAL
THRU THEIR DESTINATION	Cumulative	Cumulative	Cumulative	
	439,157	352,373	96,092	887,622

## urces 1) DSS report as or to December curry of the report power has required under the data verification process.) OWWA COVID-19 RELATED ASSISTANCE TO OFWS (March 2020 - November, 2021)

Returned to Home Regions	802,538
OFW Kalinga	829,067

urce: 1) OWWA Monitoring Report dated November 2021

### REMAINS OF DECEASED OFs

COUN	CAUSE OF DEATH				
COUNTRY	NOW	CUMULATIVE		CUMULATIVE	
TOTAL	5	5,288		5,288	
Saudi Arabia	0	798	COVID-19	633	
USA	0	287	NON COVID-19	4,655	
United Arab Emirates	0	149			
Qatar	0	67	1		
Kuwait	0	51			
Others	5	3,936			

	RETURNING FILIPINOS M SABAH:	3,289
First Batch	July 5, 2020	395
Second Batch	July 29, 2020	394
Third Batch	August 13, 2020	400
Fourth Batch	August 28, 2020	379
Fifth Batch	September 24, 2020	400
Sixth Batch	November 12, 2020	151
Seventh Batch	December 13-20, 2020	Failed deportation due to force majeure
Eighth Batch	March 7, 2021	316
Ninth Batch	April 17, 2021	358
Tenth Batch	May 22, 2021	496

Source; 1) OCD BARMM Report dated 22 May 2021. (Note: Figures from previous reports may differ due to data verification process.)

### COUNTRIES TRAVEL CLASSIFICATION

	GREEN L		YELLOW LIST	RED LIST		
American Samoa	Japan	Pakistan	Togo			
Bhutan	Kasovo	Palau	Uganda			
Chad	Kuwait	Paraguay	United Arab Emirates			
China (Mainland)	Kyrgyzstan	Rwanda	Zambia			
Comoros	Malawi	Saint Barthelemy	Zimbabwe		Faroe Islands The Netherlands	
Cote d'Ivoire (Ivory Coast)	Mali	Saint Pierre and Miquelon		All other countries/territories/		
Falkland Islands (Malvinas)	Marshall Islands	Saudi Arabia		jurisdictions not		
Federated States of Micronesia	Montserrat	Senegal		otherwise listed.		
Guinea	Morocco	Sierra Leone				
Guinea-Bissau	Namibia	Sint Eustatius				
Hong Kong SAR	Niger	South Africa				
India	Northern Mariana Islands	Sudan				
Indonesia	Oman	Taiwan		1		

Sources: 1) IATE Resolution 148-A s. 2021 dated 11 November 2021

Prepared by:

Reviewed by:

Approved by:

MARVIN MANZANO, MDRM
Officer, TG MROF Coordination Center

DIR. BERNARDO RAFAELITO R ALEJANDRO IV, CESO IV, MNSA Head, TG MROF Coordination Center

### Republic of the Philippines Inter-Agency Task Force FOR THE MANAGEMENT OF EMERGENCY INFECTIOUS DISEASE NATIONAL TASK FORCE COVID-19

### Task Group on Management of Returning Overseas Filipinos

### NARRATIVE REPORT 05 December 2021

ACTIONS TAKEN: Management of Returning Overseas Filipinos (MROF)

The Task Group on Management of Returning Overseas Filipinos (TG-MROF) was created by the National Incident Command-National Task Force COVID 19 to solely cater to the medical and social needs of Returning Overseas Filipinos (ROFs). The TG-MROF in coordination with various government agencies, private entities, and other task groups created to response with the prevailing crisis, regional task units, and local government agencies that are task to facilitate the safe return of the ROFs back to their home provinces.

Members: DND, DOTr, DOLE, DILG, DFA, DOT, DSWD, DOH, OCD, OWWA, BOQ, CAAP, MARINA, PCG, PNP and AFP

ARRIVALS: As of 03 December 2021, a total of 1,811,718 Returning Overseas Filipinos (ROFs) arrived at the NAIA Terminals 1, 2, and 3, Clark International Airport, Mactan-Cebu International Airport, Laoag International Airport, South Harbor, Subic, Bataan, Zamboanga, and Batangas Port. Of which, a total of 1,409,141 are OFWs (814,279 are land-based and 594,862 are sea-based) and 397,289 are non-OFWs.

A total of 5,288 deceased ROFs had arrived in the country from 07 July 2020 - 28 November 2021, Of which, 633 died due to COVID-19.

TESTING: From May 9, 2020 to 31 January 2021, a total of 810,134 ROFs were tested thru RT-PCR.

6<sup>TH</sup> DAY OF SWABBING OPERATIONS: From 01 February to 13 May 2021, a total of 233,767 Returning Overseas Filipinos (ROFs) were tested thru RT-PCR, on the 6th day of their quarantine period.

7<sup>TH</sup> DAY OF SWABBING OPERATIONS: As of 23 October, a total of 432,951 Returning Overseas Filipinos (ROFs) were tested thru RT-PCR on the 7th day of their guarantine period. Of which, 247,206 were tested by PCG, 42,376 were tested by BOQ Clark, 36,528 were tested by Detoxicare, 41,629 were tested by PADL, 52,624 were tested by DOH-RESU 7, 266 were tested by M. Mariano Memorial Hospital, 3,945 were tested by Southern Philippine Medical Center, and 8,377 were tested by BOQ Subic.

QUARANTINE: As of 04 December, a total of 24,312 ROFs were confirmed positive with COVID-19. Of which, 67 are admitted at 13 quarantine facilities, 24,217 were able to recover and 28 died.

OSS-MROF BALIK PROBINSYA AND UWIAN NA PROGRAM: As of 28 November 2021, a total of 887,622 ROFs were assisted back to their home provinces. Of which, 352,373 were assisted by land, 439,157 by air, and 96,092 by sea.

OWWA COVID-19 RELATED ASSISTANCE TO OFWs: From March 2020 to 10 October, 2021, a total of 773,587 OFWs were assisted by OWWA on their "Returned to Home Regions" program and 801,037 OFWs are also assisted through "OFW Kalinga" program.

RETURNING FILIPINOS (REFs) from SABAH: As of 22 May 2021, a total of 3,289 REFs from Sabah had arrived in the country. While as of 21 June 2021, a total of 4,683 remaining Filipinos are still in Sabah for transfer.

TRAVEL BANNED COUNTRIES: As of 16 November 2021, the IATF approved the imposition of travel restriction on Faroe Islands and The Netherlands by placing it under the Red List while 44 countries was listed under Green List effective from November 16, 2021 until November 30, 2021.

Prepared by:

Reviewed by:

MR MARVIN T. MANZANO

Officer, TG MROF Coordination Center

Approved by:

DIR. BERNARDO RAFAELITO R. ALEJANDRO IV, CESO IV, MNSA

Head, TG MROF Coordination Center