

### REPUBLIC OF THE PHILIPPINES

### NATIONAL DISASTER RISK REDUCTION AND MANAGEMENT COUNCIL

National Disaster Risk Reduction and Management Center, Camp Aguinaldo, Quezon City, Philippines

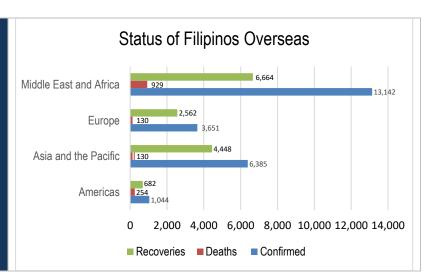
## NATIONAL TASK FORCE CORONAVIRUS DISEASE-2019

### **SITUATIONAL REPORT NO. 616**

Issued on 1200H, 08 December 2021 Report Coverage: 07 December 2021

### **GLOBAL SITUATION**

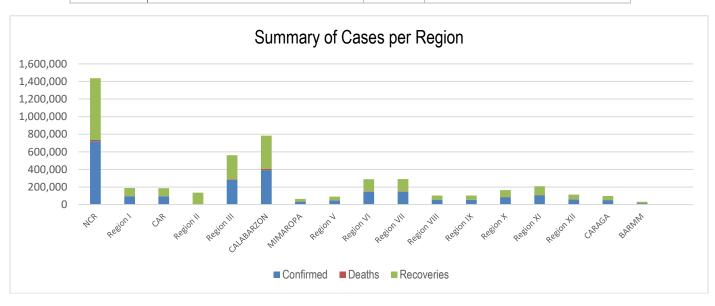




Source: WHO Global Data as of 07 December 2021

### PHILIPPINE SITUATION

	TOTAL	NEW	REMARKS
TOTAL CASES	2,835,593	+370	
ACTIVE CASES	12,510		<b>0.4%</b> Positivity Rate
DEATHS	49,761	+171	1.75% Case Fatality Rate
RECOVERIES	2,773,322	+859	97.8% Case Recovery Rate

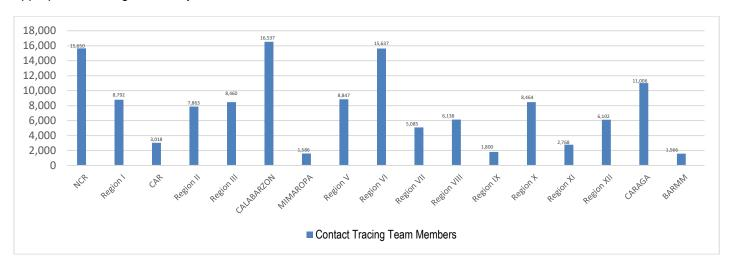


### P-D-I-T-R STRATEGY

With reference to the National Action Plan (NAP) for COVID-19, the National Task Force is intensifying efforts to PREVENT the spread of the COVID-19, TEST individuals, and communities, ISOLATE those that are identified to be confirmed cases, TREAT and provide with appropriate health care, and REINTEGRATE them back to the community.

### **DETECTS**

DETECT entails active screening of those presenting with signs and symptoms of COVID-19 in the community as well as other disease surveillance activities. For this purpose, contact tracing teams have been organized and provided with appropriate training. Summary is as follows:



The overall results of contact tracing are summarized as follows:



Also, part of DETECT strategy is the enhancement of the COVID-19 testing capacities of the country. For this purpose, testing laboratories are setup and provided with appropriate licensing. The summary is as follows:

296	30
Licensed RT-PCR and GeneXpert Laboratories	Laboratories with Ongoing Licensing Applications

The overall testing results is summarized as follows:

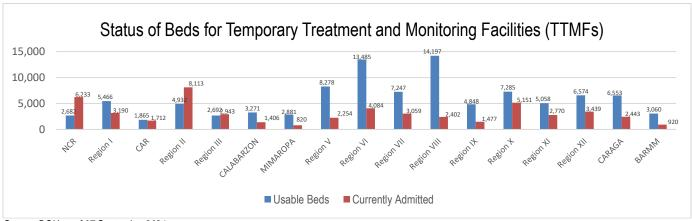
	TOTAL	NEW			
TESTS CONDUCTED	24,522,686	+35,003			
UNIQUE INDIVIDUALS TESTED	<b>23,057,599</b> +33,201				
POSITIVITY RATE	13	8%			
BACKLOGS	50				

To aid in the testing efforts, Mega Swabbing Sites have been established. The outputs of the Mega Swabbing Sites are as follows:

	TOTAL	NEW
ACT MOBILE TEAM	436,674	<b> </b> -
MOA ARENA	411,986	1 -
NINOY AQUINO STADIUM	455,432	I -
PHILIPPINE SPORTS ARENA	624,910	<b> </b> -

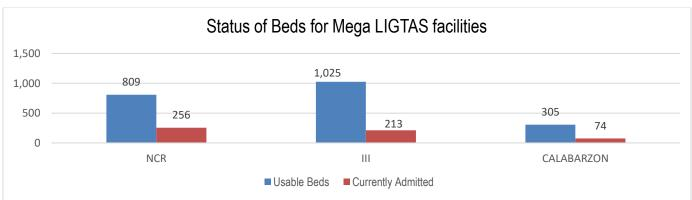
### **ISOLATE**

Isolate involves implementation of measures to separate those identified as exposed and confirmed cases and provide medical interventions to further prevent the spread of the disease. This strategy involves setting up of Temporary Treatment and Monitoring Facilities (TTMFs). The summary of TTMFs established is as follows:



Source: DOH as of 07 September 2021

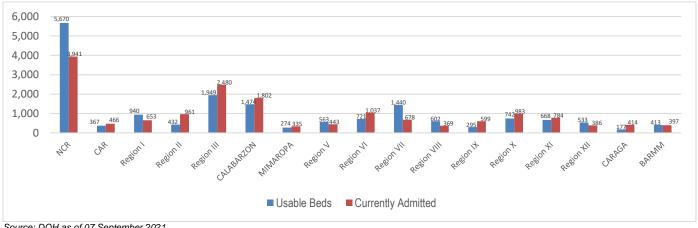
Aside from the TTMFs, Mega LIGTAS facilities have also been established. The summary of occupancies for the Mega LIGTAS facilities is as follows:



Source: DOH as of 15 October 2021

### **TREAT**

For the TREAT strategy, One Hospital Command has been established to facilitate a centralized referral system. Further, wards, isolation, and intensive care units are in operation to provide treatment services for COVID-19 positives. The occupancy rate for all beds dedicated to COVID-19 (Ward, Isolation, Intensive Care) among reporting hospitals is summarized as follows.



Source: DOH as of 07 September 2021

### DONATIONS MONITORING

In terms of resources, the following is the summary of total domestic and international donations received by the Philippine government, particularly various medical supplies, monitored by OCD in compliance with the Administrative Order No. 27, s. 2020, signed by the President of the Philippines on 31 March 2020.

12,255 627
Total Domestic Donations Total International Donations

### MANAGEMENT OF RETURNING OVERSEAS FILIPINOS

Returning Overseas Filipinos are provided with assistance by facilitating their arrival from different points of origin abroad until their return to their respective homes, and attend to their medical and social needs, in order to give them comfort, ensure their safety, and prevent the spread of COVID-19. The following is the summary of ROFs

1,821,852

**Total ROFs Arrivals** 

890,311

Total Hatid Probinsya Services Provided

For the Chairperson, NDRRMC:

UNDERSECRETARY RICARDO B JALAD

Executive Director, NDRRMC and Administrator, OCD

REFERENCES: Reports from
World Health Organization

Office of Civil Defense Department of Health

Department of the Interior and Local Government

Department of Foreign Affairs

ANNEXES:

Breakdown of Returning Overseas Filipinos Breakdown of Resource Management and Logistics

NOTE:

Other reports are available upon request



# Republic of the Philippines INTER-AGENCY TASK FORCE FOR THE MANAGEMENT OF EMERGING INFECTIOUS DISEASE NATIONAL TASK FORCE - COVID-19 TASK GROUP RESOURCE MANAGEMENT AND LOGISTICS



### Situation Report As of 07 December 2021

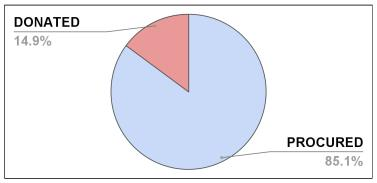
### I. DOH-OCD DISTRIBUTION OF SUPPLIES

PARTICULARS	DISPATCHED (PROCURED)	DISPATCHED (DONATED)	DISPATCHED (TOTAL)
Protective Gown	5,509,879	181,635	5,691,514
Protective Suit (Clothing)	5,969,794	213,305	6,183,099
Masks (Surgical)	23,319,579	8,417,576	31,737,155
Head Cover	5,952,274	35,250	5,987,524
Shoe Cover	6,321,149	82,620	6,403,769
Gloves (Surgical)	14,307,812	1,175,900	15,483,712
Goggles	1,050,811	284,498	1,335,309
Masks (N95)	6,224,329	432,025	6,656,354
Masks (KN95)	2,986,742	793,648	3,780,390
Face Shield	4,797,169	439,507	5,236,676
Non-Invasive Ventilator	0	30	30
Alcohol (500ml)	12,608	46,832	59,440

Most distributed medical supply (Procured)	Surgical Mask (23,319,579) pieces
Most distributed medical supply (Donated)	Surgical Mask (8,417,576) pieces
Average Dispatch Percentage (Combined)	96.58%

### II. SUMMARY OF PROCURED AND DONATED ITEMS

Total Items Dispatched	114,475,871 individual pieces
Total Procured	97,430,314 individual
Items Dispatched	pieces
Total Donated	17,045,557 individual
Items Dispatched	pieces



### III. STATUS OF PROCURED COVID-19 ANTIGEN KITS

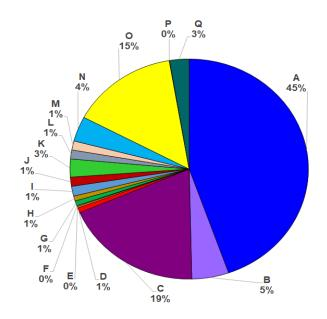
ВАТСН	TOTAL PROCURED	TOTAL DISPATCHED	BALANCE		
BATCH 1 (ABBOTT)	E00 000	500,000	0		
- BAICH I (ABBUIT)	500,000	100.00%	0.00%		
DATCH 2 (CD DIOCENCOD)	FO 000	50,000	0		
<sup>1</sup> BATCH 2 (SD BIOSENSOR)	50,000	100.00%	0.00%		
DATCH 2 (DADICENI)	15 500	15,500	0		
BATCH 3 (RAPIGEN)	15,500	100.00%	0.00%		

#### IV. **DONATIONS MONITORING (as of 20 April 2021)**

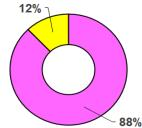
A. Financial Donations Received by OCD

Α.	_ ' '	manciai Donations Receive	u by OCD			
			P 16,901,934.27			
	В	ANONYMOUS	P 1,903,100.00			
	С	ВЈМР	P 7,151,337.94			
	D	DBM	P 273,170.00			
	E	DENR	P 88,500.00			
	F	DILG	P 45,000.00			
	G	DOE	P 273,165.10			
	Н	DOJ	P 273,165.00			
	1	MALACAÑANG	P 546,330.20			
	J	MMDA	P 510,000.00			
	K	NICA	P 1,000,000.00			
	L	NSC	P 500,000.00			
	М	OCD	P 499,700.00			
	Ν	PHILIPPINE MARINE	P 1,390,350.00			
	0	PHILIPPINE NAVY	P 5,506,950.00			
	Р	PRIVATE DONATIONS	P 15,000.00			
	Q	TRANSGLOBAL CONSOLIDATIONS	P 1,000,000.00			
DOME	STI	<u>C CASH DONATIONS RECEIV</u>	/ED BY OCD			

**РНР 37,877,702.51** 



B. Summary of Utilization for Cash Donations (as of 20 April 2021)



Total Cash Donations Received by OCD	Php 37,877.702.51
Cash Donations Utilized	Php 33,279,155.13
Funds Available	Php 4,583,547.38

**Donations Summary** 

	DOMESTIC DONATION	INTERNATIONAL DONATION	GRAND TOTAL
MEDICAL SUPPLIES AND EQUIPMENT	8434	556	8990
WATER AND FOOD ITEMS	1960	4	1964
NON-FOOD ITEMS	1356	32	1388
SERVICES	164	6	170
CASH	163	-	163
VARIOUS DONATIONS	131	24	155
OTHERS	37	-	37
VACCINES	7	5	12
RENTALS	3	-	3
Total	12255	627	12882

Prepared by

Reviewed by

GERRY JONES M BASILIO

Duty Staff

JOSE ANGELO A MANGAOANG

Officer-on-duty

Approved by:

DIRECTOR BERNARDO RAFAELITO R ALEJANDRO IV, CESO IV, MNSA Head, Task Group Resource Management and Logistics



# Republic of the Philippines INTER-AGENCY TASK FORCE FOR THE MANAGEMENT OF EMERGING INFECTIOUS DISEASE NATIONAL TASK FORCE - COVID 19



### **Task Group on Management of Returning Overseas Filipinos**

**Summary Report** 

07 December 2021

TOTAL ARRIVAL OF ROFS

1,821,852

OFWs

1,418,006

LAND-BASED

820,528

SEA-BASED

597,478



**NON-OFWs** 

401,547

**DECEASED OFs** 

5,299

OSS-MROF BALIK PROBINSYA AND UWIAN NA PROGRAM

TOTAL ASSISTED ROFS: 890,311

AIR 439,157 96,092

355,062

OWWA COVID-19 RELATED
ASSISTANCE TO OFWs

RETURNED TO HOME REGIONS: 802,538

OFW KALINGA: 829,067

TOTAL NO. OF RETURNING FILIPINOS FROM SABAH

3,289

TOTAL of ROFs TESTED on the 7TH DAY SWABBING OPERATIONS (14 May - 23 October 2021)

432,951

### **HEALTH STATUS of ROFs**





### Republic of the Philippines INTER-AGENCY TASK FORCE FOR THE MANAGEMENT OF EMERGING INFECTIOUS DISEASE NATIONAL TASK FORCE AGAINST COVID-19



### Task Group on Management of Returning Overseas Filipinos

### TG-MROF Daily Operational Report as of 07 December 2021

#### ARRIVALS

	TOTAL ARRIVAL ON AIRPORTS: 1,751,988															
BOE-	Terr	NINOY AQ		RNATIONAL		ninal 3	INTERN	ARK IATIONAL PORT	INTERN	N-CEBU ATIONAL PORT	LAOAG AIRPORT	DAVAO AIRPORT	SUBIC AIRPORT	BOHOL-PANGLAO INTERNATIONAL AIRPORT	GRAND TO	TAL ARRIVAL
ROFs		ril 2020 - mber 2021)		ril 2020 - nber 2021)		ly 2020 - nber 2021)	(05 Jui	ne 2020 - mber 2021)	(28 Jur	ne 2020 - nber 2021)	(18 June - 06 Dec. 2021)	(27 June - 06 Dec. 2021)	(18 June - 06 Dec. 2021)	(Nov. 18 - 06 Dec. 2021)	OF ROFs	
	Now	Cumulative	Now	Cumulative	Now	Cumulative	Now	Cumulative	Now	Cumulative	Cumulative	Cumulative	Cumulative	Cumulative	Now	Cumulative
SUBTOTAL	1,853	442,442	1,227	540,601	1,073	392,264	488	186,138	939	167,147	266	9,283	13,727	120	5,950	1,824,852
OFWs	1,615	372,641	504	361,342	631	293,455	411	169,038	725	131,922	251	8,305	13,397	120	4,251	1,418,006
Land-based	1,467	273,554	182	220,603	491	162,697	304	89,356	412	53,427	241	7,798	12,764	88	2,856	820,528
Sea-based	148	99,087	322	140,739	140	130,758	107	79,682	313	78,495	10	507	633	2	1,395	597,478
NON-OFWs	238	69,801	723	179,259	442	98,809	77	17,100	214	35,225	15	978	330	30	1,694	401,547
Deceased OFs	5	5,299													5	5,299
				TOTA	L ARRIVA	L ON SEA	PORTS:	67,565								
ROFs	MA	NILA	CE	EBU	su	BIC	BA	TAAN		-TAWI/ OANGA	DA	VAO	BATA	NGAS		
	Now	Cumulative	Now	Cumulative	Now	Cumulative	Now	Cumulative	Now	Cumulative	Now	Cumulative	Now	Cumulative		
SUBTOTAL	351	60,656	0	800	5	1,280	9	1,171	0	3,289	0	52	0	317		
OFWs	351	60,656	0	800	5	1,280	9	1,171	0	3,289	0	52	0	317		
Sea-hased	351	60,656	0	800	5	1,280	9	1,171	0	3,289	0	52	0	317		

Sources: 1) OSS Report dated 06 December 2021, 2) BOQ Report No. 566 dated 07 December 2021, 3) BOQ Human Remains Report No. 509 dated 07 December 2021, and 4) OCD BARMM Report dated 22 May 202

### TESTING (09 May 2020 - 31 January 2021)

ILSTING	US IVIA	/ 2020 - 31	January	2021)					
ROFs	NAIA			CLARK		MACTAN-CEBU		GRAND TOTAL OF TESTED ROFS	
KUFS	Terminal 1	Terminal 2	Terminal 3	INTERNATIONAL AIRPORT		INTERNATIONAL AIRPORT		TEOTED NOTS	
	Cumulative	Cumulative	Cumulative	Cumulative		Cumulative		Cumulative	
SUBTOTAL	193,297	270,090	186,044	67,0	026	42,925		810,139	
RT-PCR (Viral Test)									
Conducted by PCG	170,310	210,044	161,860	67,026		42,925		702,922	
Arranged by LMA	2,256	2,011	0	0		0		4,267	
Arranged by MARIKINA LGU	20	27	44	0		0		91	
Arranged by PAMPANGA LGU	907	1,747	592	0		0		3,246	
Conducted by PAGSS/PADL	19,804	0	23,548	0		0		43,352	
Conducted by PAL/DETOXICARE	0	56,261	0	(	)	0		56,261	
ROFs	MANILA	CEBU	SUBIC	BATAAN	TAWI-TAWI/ ZAMBOANGA		DAVAO		
	Cumulative	Cumulative	Cumulative	Cumulative	Cum	ulative	Cumulative		
SUBTOTAL	47,509	119	438	697 1,		986	8		
RT-PCR (Viral Test)					, , , ,				
Conducted by PCG	47,509	119	438	697	1,	986	8		

Sources: 1) OSS Report dated 31 January 2021, and 2) BOQ Report No. 258 dated 02 February 2021.

### 6TH DAY SWABBING OPERATIONS

Agency	GRAND TOTAL OF TESTED ROFS  Cumulative				
SUBTOTAL	233,767				
RT-PCR (Viral Test)					
PCG	154,815				
BOQ	25,082				
DETOXICARE	19,795				
PADL	22,727				
PRIMERCARE	11,348				

urce: 1) OSS Report dated 15 May 2021. (Note: Figures from previous reports may differ due to data verification process

### 7TH DAY SWABBING OPERATIONS (May 14 - October 23, 202

		( , ,		,					
		AIRPORTS							
Agency	NAIA	CLARK	CEBU	LAOAG	DAVAO	SUBIC	TESTED ROFs		
	Cumulative								
SUBTOTAL	321,248	46,491	52,624	266	3,945	8,377	432,951		
RT-PCR (Viral Test)									
PCG/GOV'T LABS	247,206	0	0	0	0	0	247,206		
BOQ CLARK		42,376	0	0	0	0	42,376		
DETOXICARE	36,528		0	0	0	0	36,528		
PADL	37,514	4,115	0	0	0	0	41,629		
DOH-RESU 7	0	0	52,624	0	0	0	52,624		
M. MARIANO MEM HOSPITAL	0	0	0	266	0	0	266		
SOUTHERN PHIL MED CTR	0	0	0	0	3,945	0	3,945		
BOQ SUBIC	0	0	0	0	0	8,377	8,377		

Source: 1) OSS Report dated 23 October 2021. (Note: Figures from previous reports may differ due to data verification process.)



### Republic of the Philippines INTER-AGENCY TASK FORCE FOR THE MANAGEMENT OF EMERGING INFECTIOUS DISEASE NATIONAL TASK FORCE AGAINST COVID-19



### Task Group on Management of Returning Overseas Filipinos

### TG-MROF Daily Operational Report as of 07 December 2021

#### QUARANTINE

	ROFS IN TREATMENT AND MONITORING FACILITIES							ROFs IN ACCOM	MODATION ESTABLISHMENTS (AEs)	
No. of QFs	No. of QFs Confirmed Positive Admitted		Reco	overed	ered Deaths		No. of AEs	Non-OFWs		
13	Now	Cumulative	Now	Cumulative	Now	Cumulative	Now	Cumulative	0	•
13		24,383	4	71	8	24,296	0	28	° .	U

Source: 1) BOQ Report No. 566 dated 04 December 2021. (Note: Figures from previous reports may differ due to data verification process.

### OSS-MROF BALIK PROBINSYA & UWIAN NA PROGRAM (May 25, 2020 - November 24, 2021)

	MODI				
ROFS ASSISTED THRU THEIR	Air (NAIA T2)	Land (PITX)	Sea (N. Harbor)	GRAND TOTAL	
DESTINATION	Cumulative	Cumulative	Cumulative		
	439,157	355,062	96,092	890,311	

Sources: 1) OSS Report as of 06 December 2021, 2) PITX Report (Uwian Na Program) dated 07 Decemberr 2021, and \*DOTr (Hatid Tulong Program) Report dated 14 May 202

\*Data starting from June 2 includes LSI and APOR. (Note: Figures from previous reports may differ due to data verification process.)

### OWWA COVID-19 RELATED ASSISTANCE TO OFWs (March 2020 - November, 2021)

Returned to Home Regions	802,538
OFW Kalinga	829,067

Source: 1) OWWA Monitoring Report dated November 2021.

### REMAINS OF DECEASED OFs

COL	INTRY OF ORIGIN	CAUSE OF DEATH			
COUNTRY	NOW	CUMULATIVE		CUMULATIVE	
TOTAL	5	5,299		5,299	
Saudi Arabia	0	798	COVID-19	633	
USA	0	287	NON COVID-19	4,666	
United Arab Emirates	0	149			
Qatar	0	67			
Kuwait	0	51			
Others	5	3,947			

Source: 1) BOQ Human Remains Report No. 509 dated 07 December 2021. (Note: Figures from previous reports may differ due to data verilication process.)

### RETURNING FILIPINOS FROM SABAH

TOTAL NO. OF R	3,289	
First Batch	July 5, 2020	395
Second Batch	July 29, 2020	394
Third Batch	August 13, 2020	400
Fourth Batch	August 28, 2020	379
Fifth Batch	September 24, 2020	400
Sixth Batch	November 12, 2020	151
Seventh Batch	December 13-20, 2020	Failed deportation due to force majeure
Eighth Batch	March 7, 2021	316
Ninth Batch	April 17, 2021	358
Tenth Batch	May 22, 2021	496
As of June 21, 202	1, 4,683 remaining Filipinos are s	till in Sabah for transfer.

Source: 1) OCD BARMM Report dated 22 May 2021. (Note: Figures from previous reports may differ due to data verification process.)

### COUNTRIES TRAVEL CLASSIFICATION

	GREEN L	YELLOW LIST	RED LIST		
American Samoa	Japan	Pakistan	Togo		
Bhutan	Kosovo	Palau	Uganda		
Chad	Kuwait	Paraguay	United Arab Emirates		
China (Mainland)	Kyrgyzstan	Rwanda	Zambia		
Comoros	Malawi	Saint Barthelemy	Zimbabwe		
Cote d'Ivoire (Ivory Coast)	Mali	Saint Pierre and Miquelon		All other countries/territories/	Faroe Islands
alkland Islands (Malvinas)	Marshall Islands	Saudi Arabia		jurisdictions not	The Netherlands
Federated States of Micronesia	Montserrat	Senegal		otherwise listed.	The Helionande
Guinea	Morocco	Sierra Leone			
Guinea-Bissau	Namibia	Sint Eustatius			
Hong Kong SAR	Niger	South Africa			
India	Northern Mariana Islands	Sudan			
Indonesia	Oman	Taiwan			

Sources: 1) IATF Resolution 148-A s. 2021 dated 11 November 2021.

Prepared by: Reviewed by: Approved by:

SGD SGD
SHARMAIN B. TUYAY MARVIN T MANZANO, MDRM
Duty Staff Officer, TG MROF Coordination Center

SGD DIR. BERNARDO RAFAELITO R ALEJANDRO IV, CESO IV, MNSA

Head, TG MROF Coordination Center

# Republic of the Philippines Inter-Agency Task Force FOR THE MANAGEMENT OF EMERGENCY INFECTIOUS DISEASE NATIONAL TASK FORCE COVID-19

### Task Group on Management of Returning Overseas Filipinos

### NARRATIVE REPORT 07 December 2021

ACTIONS TAKEN: Management of Returning Overseas Filipinos (MROF)

The Task Group on Management of Returning Overseas Filipinos (TG-MROF) was created by the National Incident Command-National Task Force COVID 19 to solely cater to the medical and social needs of Returning Overseas Filipinos (ROFs). The TG-MROF in coordination with various government agencies, private entities, and other task groups created to response with the prevailing crisis, regional task units, and local government agencies that are task to facilitate the safe return of the ROFs back to their home provinces.

**Members:** DND, DOTr, DOLE, DILG, DFA, DOT, DSWD, DOH, OCD, OWWA, BOQ, CAAP, MARINA, PCG, PNP and AFP

ARRIVALS: As of 06 December 2021, a total of <u>1,821,852</u> Returning Overseas Filipinos (ROFs) arrived at the NAIA Terminals 1, 2, and 3, Clark International Airport, Mactan-Cebu International Airport, Laoag International Airport, South Harbor, Subic, Bataan, Zamboanga, and Batangas Port. Of which, a total of <u>1,418,006</u> are OFWs (<u>820,528</u> are land-based and <u>597,478</u> are sea-based) and <u>401,547</u> are non-OFWs.

A total of <u>5,299</u> **deceased ROFs** had arrived in the country from 07 July 2020 – 07 December 2021. Of which, <u>633</u> died due to COVID-19.

**TESTING**: From May 9, 2020 to 31 January 2021, a total of <u>810,134</u> ROFs were tested thru RT-PCR.

**6<sup>TH</sup> DAY OF SWABBING OPERATIONS:** From 01 February to 13 May 2021, a total of <u>233,767</u> Returning Overseas Filipinos (ROFs) were tested thru RT-PCR, on the 6<sup>th</sup> day of their quarantine period.

**7<sup>TH</sup> DAY OF SWABBING OPERATIONS:** As of 23 October, a total of <u>432,951</u> Returning Overseas Filipinos (ROFs) were tested thru RT-PCR on the 7<sup>th</sup> day of their quarantine period. Of which, <u>247,206</u> were tested by PCG, <u>42,376</u> were tested by BOQ Clark, <u>36,528</u> were tested by Detoxicare, <u>41,629</u> were tested by PADL, <u>52,624</u> were tested by DOH-RESU 7, <u>266</u> were tested by M. Mariano Memorial Hospital, <u>3,945</u> were tested by Southern Philippine Medical Center, and <u>8,377</u> were tested by BOQ Subic.

**QUARANTINE**: As of 06 December, a total of <u>24,383</u> ROFs were confirmed positive with COVID-19. Of which, <u>71</u> are admitted at <u>13</u> guarantine facilities, <u>24,296</u> were able to recover and <u>28</u> died.

**OSS-MROF BALIK PROBINSYA AND UWIAN NA PROGRAM**: As of 28 November 2021, a total of <u>890,311</u> ROFs were assisted back to their home provinces. Of which, <u>355,062</u> were assisted by land, <u>439,157</u> by air, and **96,092** by sea.

**OWWA COVID-19 RELATED ASSISTANCE TO OFWs**: From March 2020 to 10 October, 2021, a total of **829,067** OFWs were assisted by OWWA on their "Returned to Home Regions" program and **802,538** OFWs are also assisted through "OFW Kalinga" program.

**RETURNING FILIPINOS (REFs) from SABAH:** As of 22 May 2021, a total of <u>3,289</u> REFs from Sabah had arrived in the country. While as of 21 June 2021, a total of <u>4,683</u> remaining Filipinos are still in Sabah for transfer.

**TRAVEL BANNED COUNTRIES:** As of 16 November 2021, the IATF approved the imposition of travel restriction on Faroe Islands and The Netherlands by placing it under the Red List while 44 countries was listed under Green List effective from November 16, 2021 until November 30, 2021.

Prepared by:

Reviewed by:

(SGD) SHARMAIN B. TUYAY (SGD)
MR MARVIN T. MANZANO

**Duty Staff** 

Officer, TG MROF Coordination Center

Approved by:

(SGD)
DIR. BERNARDO RAFAELITO R. ALEJANDRO IV, CESO IV, MNSA
Head, TG MROF Coordination Center