### NDRRMC Proactive

#### REPUBLIC OF THE PHILIPPINES

### NATIONAL DISASTER RISK REDUCTION AND MANAGEMENT COUNCIL

National Disaster Risk Reduction and Management Center, Camp Aguinaldo, Quezon City, Philippines

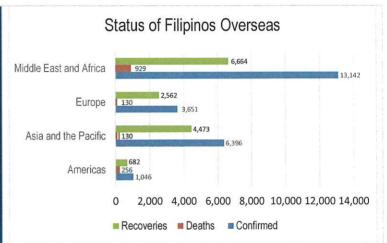
### NATIONAL TASK FORCE CORONAVIRUS DISEASE-2019

#### SITUATIONAL REPORT NO. 623

Issued on 1200H, 15 December 2021 Report Coverage: 14 December 2021

#### **GLOBAL SITUATION**



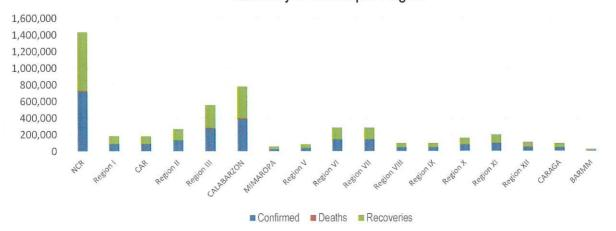


Source: WHO Global Data as of 14 December 2021

#### PHILIPPINE SITUATION

=	TOTAL	NEW	REMARKS							
TOTAL CASES	2,836,915	+237								
ACTIVE CASES	10,193		<b>0.4%</b> Positivity Rate							
DEATHS	50,449	+100	1.78% Case Fatality Rate							
RECOVERIES	2,776,273	+565	97.9% Case Recovery Rate							

#### Summary of Cases per Region



#### P-D-I-T-R STRATEGY

With reference to the National Action Plan (NAP) for COVID-19, the National Task Force is intensifying efforts to PREVENT the spread of the COVID-19, TEST individuals, and communities, ISOLATE those that are identified to be confirmed cases, TREAT and provide with appropriate health care, and REINTEGRATE them back to the community.

#### **DETECTs**

DETECT entails active screening of those presenting with signs and symptoms of COVID-19 in the community as well as other disease surveillance activities. For this purpose, contact tracing teams have been organized and provided with appropriate training. Summary is as follows:



The overall results of contact tracing are summarized as follows:



data as of 13 December 2021

Also, part of DETECT strategy is the enhancement of the COVID-19 testing capacities of the country. For this purpose, testing laboratories are setup and provided with appropriate licensing. The summary is as follows:

299	26
Licensed RT-PCR and GeneXpert Laboratories	Laboratories with Ongoing Licensing Applications

The overall testing results is summarized as follows:

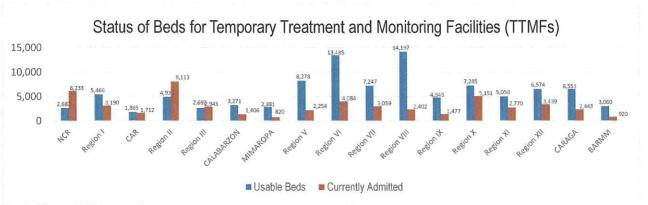
	TOTAL	NEW
TESTS CONDUCTED	24,775,667	+38,404
UNIQUE INDIVIDUALS TESTED	23,297,678	+36,562
POSITIVITY RATE	12.8	88%
BACKLOGS		1

To aid in the testing efforts, Mega Swabbing Sites have been established. The outputs of the Mega Swabbing Sites are as follows:

	TOTAL	NEW
ACT MOBILE TEAM	436,674	-
MOA ARENA	411,986	-
NINOY AQUINO STADIUM	455,432	1 -
PHILIPPINE SPORTS ARENA	624,910	] -

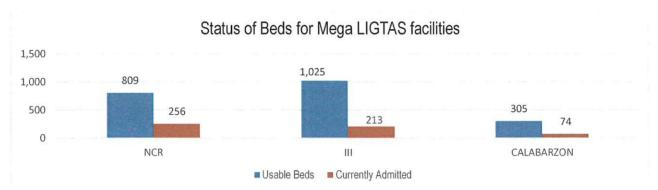
#### **ISOLATE**

Isolate involves implementation of measures to separate those identified as exposed and confirmed cases and provide medical interventions to further prevent the spread of the disease. This strategy involves setting up of Temporary Treatment and Monitoring Facilities (TTMFs). The summary of TTMFs established is as follows:



Source: DOH as of 07 September 2021

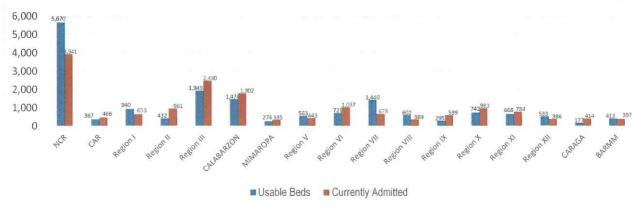
Aside from the TTMFs, Mega LIGTAS facilities have also been established. The summary of occupancies for the Mega LIGTAS facilities is as follows:



Source: DOH as of 15 October 2021

#### **TREAT**

For the TREAT strategy, One Hospital Command has been established to facilitate a centralized referral system. Further, wards, isolation, and intensive care units are in operation to provide treatment services for COVID-19 positives. The occupancy rate for all beds dedicated to COVID-19 (Ward, Isolation, Intensive Care) among reporting hospitals is summarized as follows.



Source: DOH as of 07 September 2021

#### DONATIONS MONITORING

In terms of resources, the following is the summary of total domestic and international donations received by the Philippine government, particularly various medical supplies, monitored by OCD in compliance with the Administrative Order No. 27, s. 2020, signed by the President of the Philippines on 31 March 2020.

12,255 627
Total Domestic Donations Total International Donations

#### MANAGEMENT OF RETURNING OVERSEAS FILIPINOS

Returning Overseas Filipinos are provided with assistance by facilitating their arrival from different points of origin abroad until their return to their respective homes, and attend to their medical and social needs, in order to give them comfort, ensure their safety, and prevent the spread of COVID-19. The following is the summary of ROFs

1,869,753

**Total ROFs Arrivals** 

895,127

**Total Hatid Probinsya Services Provided** 

For the Chairperson, NDRRMC:

JUNDERSECRETARY RICARDO B JALAD

Executive Director, NDRRMC and

Administrator, OCD

**REFERENCES:** Reports from

World Health Organization Office of Civil Defense

Described of Civil Defense

Department of Health

Department of the Interior and Local Government

Department of Foreign Affairs

ANNEXES:

Breakdown of Returning Overseas Filipinos Breakdown of Resource Management and Logistics

NOTE:

Other reports are available upon request



# Republic of the Philippines INTER-AGENCY TASK FORCE FOR THE MANAGEMENT OF EMERGING INFECTIOUS DISEASE NATIONAL TASK FORCE - COVID-19 TASK GROUP RESOURCE MANAGEMENT AND LOGISTICS



#### Situation Report As of 14 December 2021

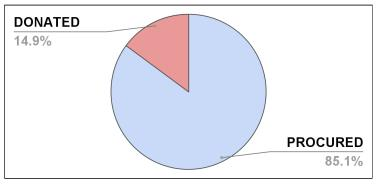
#### I. DOH-OCD DISTRIBUTION OF SUPPLIES

PARTICULARS	DISPATCHED (PROCURED)	DISPATCHED (DONATED)	DISPATCHED (TOTAL)
Protective Gown	5,509,879	181,635	5,691,514
Protective Suit (Clothing)	5,969,794	213,305	6,183,099
Masks (Surgical)	23,319,579	8,417,576	31,737,155
Head Cover	5,952,274	35,250	5,987,524
Shoe Cover	6,321,149	82,620	6,403,769
Gloves (Surgical)	14,307,812	1,175,900	15,483,712
Goggles	1,050,811	284,498	1,335,309
Masks (N95)	6,224,329	432,025	6,656,354
Masks (KN95)	2,986,742	793,648	3,780,390
Face Shield	4,797,169	439,507	5,236,676
Non-Invasive Ventilator	0	30	30
Alcohol (500ml)	12,608	46,832	59,440

Most distributed medical supply (Procured)	Surgical Mask (23,319,579) pieces
Most distributed medical supply (Donated)	Surgical Mask (8,417,576) pieces
Average Dispatch Percentage (Combined)	96.58%

#### II. SUMMARY OF PROCURED AND DONATED ITEMS

Total Items Dispatched	114,475,871 individual pieces
Total Procured	97,430,314 individual
Items Dispatched	pieces
Total Donated	17,045,557 individual
Items Dispatched	pieces



#### III. STATUS OF PROCURED COVID-19 ANTIGEN KITS

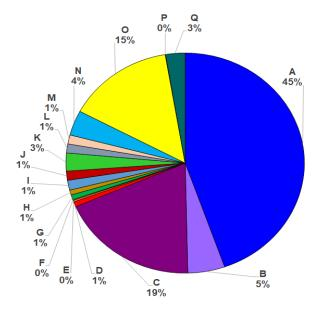
ВАТСН	TOTAL PROCURED	TOTAL DISPATCHED	BALANCE
BATCH 1 (ABBOTT)	E00 000	500,000	0
BAICH I (ADDUIT)	500,000	100.00%	0.00%
DATCH 2 (CD DIOCENCOD)	FO 000	50,000	0
<sup>I</sup> BATCH 2 (SD BIOSENSOR)	50,000	100.00%	0.00%
DATCH 2 (DADICENI)	15 500	15,500	0
BATCH 3 (RAPIGEN)	15,500	100.00%	0.00%

#### IV. **DONATIONS MONITORING (as of 20 April 2021)**

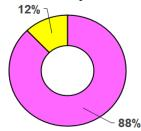
A. Financial Donations Received by OCD

Λ.		ilialiciai Dollatiolis Neceive	u by OCD
			P 16,901,934.27
	В	ANONYMOUS	P 1,903,100.00
	С	ВЈМР	P 7,151,337.94
	D	DBM	P 273,170.00
	E	DENR	P 88,500.00
	F	DILG	P 45,000.00
	G	DOE	P 273,165.10
	Н	DOJ	P 273,165.00
	1	MALACAÑANG	P 546,330.20
	J	MMDA	P 510,000.00
	K	NICA	P 1,000,000.00
	L	NSC	P 500,000.00
	М	OCD	P 499,700.00
	Ν	PHILIPPINE MARINE	P 1,390,350.00
	0	PHILIPPINE NAVY	P 5,506,950.00
	Р	PRIVATE DONATIONS	P 15,000.00
	Q	TRANSGLOBAL CONSOLIDATIONS	P 1,000,000.00
DOME	STI	C CASH DONATIONS RECEIV	/ED BY OCD

рнр 37,877,702.51



B. Summary of Utilization for Cash Donations (as of 20 April 2021)



Total Cash Donations Received by OCD	Php 37,877.702.51
Cash Donations Utilized	Php 33,279,155.13
Funds Available	Php 4,583,547.38

C. Donations Summary

	DOMESTIC DONATION	INTERNATIONAL DONATION	GRAND TOTAL
MEDICAL SUPPLIES AND EQUIPMENT	8434	556	8990
WATER AND FOOD ITEMS	1960	4	1964
NON-FOOD ITEMS	1356	32	1388
SERVICES	164	6	170
CASH	163	-	163
VARIOUS DONATIONS	131	24	155
OTHERS	37	-	37
VACCINES	7	5	12
RENTALS	3	-	3
Total	12255	627	12882

Prepared by:

Reviewed by

JOEL G EUGENIO Duty Staff

JOSE ANGELO A MANGAOANG

Officer-on-duty

Approved by:

DIRECTOR BERNARDO RAFAELITO R ALEJANDRO IV, CESO IV, MNSA Head, Task Group Resource Management and Logistics



# Republic of the Philippines INTER-AGENCY TASK FORCE FOR THE MANAGEMENT OF EMERGING INFECTIOUS DISEASE NATIONAL TASK FORCE - COVID 19



#### Task Group on Management of Returning Overseas Filipinos



14 December 2021

1,869,753

1,869,753

1,447,012

LAND-BASED 841,145

SEA-BASED 605,867

NON-OFWs

**OFWs** 

417,383

DECEASED OFs 5

5,358

OSS-MROF BALIK PROBINSYA AND UWIAN NA PROGRAM

TOTAL ASSISTED ROFs: 895,127

AIR SEA LAND 96,092 359,878

OWWA COVID-19 RELATED
ASSISTANCE TO OFWs

RETURNED TO HOME REGIONS: 802,538

OFW KALINGA: 829,067

TOTAL NO. OF RETURNING FILIPINOS FROM SABAH

3,289

TOTAL of ROFs TESTED on the 7TH DAY SWABBING OPERATIONS (14 May - 23 October 2021)

432,951

#### **HEALTH STATUS of ROFs**





## Republic of the Philippines INTER-AGENCY TASK FORCE FOR THE MANAGEMENT OF EMERGING INFECTIOUS DISEASE NATIONAL TASK FORCE AGAINST COVID-19



#### Task Group on Management of Returning Overseas Filipinos

#### TG-MROF Daily Operational Report as of 14 December 2021

#### **ARRIVALS**

	TOTAL ARRIVAL ON AIRPORTS: 1,796,220															
	NINOY AQUINO INTERNATIONAL AIRPORT			CLARK MACTAN-CEBU INTERNATIONAL INTERNATIONAL		LAOAG	DAVAO	SUDIC	BOHOL-PANGLAO INTERNATIONAL							
ROFs	Terr	ninal 1	Terr	ninal 2	Terr	ninal 3		PORT		IRPORT	AIRPORT	AIRPORT	AIRPORT	AIRPORT	-	TAL ARRIVAL
		ril 2020 - nber 2021)		ril 2020 - nber 2021)		ly 2020 - nber 2021)		ne 2020 - mber 2021)		June 2020 - cember 2021)	(18 June - 13 Dec. 2021)	(27 June - 13 Dec. 2021)	(18 June - 13 Dec. 2021)	(Nov. 18 - 13 Dec. 2021)	OF	ROFs
	Now	Cumulative	Now	Cumulative	Now	Cumulative	Now	Cumulative	Now	Cumulative	Cumulative	Cumulative	Cumulative	Cumulative	Now	Cumulative
SUBTOTAL	1,913	453,224	1,946	555,004	839	399,815	643	189,731	818	173,576	266	9,905	14,579	120	6,340	1,869,753
OFWs	1,670	381,607	899	366,777	505	298,113	573	172,197	609	136,834	251	8,774	14,194	120	4,432	1,447,012
Land-based	1,493	281,436	461	223,567	367	165,781	444	91,662	338	56,595	241	8,236	13,539	88	3,103	841,145
Sea-based	177	100,171	438	143,210	138	132,332	129	80,535	271	80,239	10	538	655	2	1,329	605,867
NON-OFWs	243	71,617	1,047	188,227	334	101,702	70	17,534	209	36,742	15	1,131	385	30	1,903	417,383
Deceased OFs	5	5,358													5	5,358
				TOTAL	ARRIVA	L ON SEA	PORTS:	68,175								
ROFs	МА	MANILA CEBU SUBIC BATAAN TAWI-TAWI DAVAO BATANGAS					NGAS									
	Now	Cumulative	Now	Cumulative	Now	Cumulative	Now	Cumulative	Now	Cumulative	Now	Cumulative	Now	Cumulative	1	
SURTOTAL	176	64 225	0	920	0	1 200	0	1 172	0	2 200	٥	E2	٥	217	1	

 Sea-based
 176
 61.235
 0
 829
 0
 1,280
 0
 1,173
 0
 3,289
 0

 Sources: 1) OSS Report dated 13 December 2021, 2) BOQ Report No. 573 dated 14 December 2021, 3) BOQ Human Remains Report No. 516 dated 14 December 2021, and 4) OCD BARMM Report dated 22 May 202

#### TESTING (09 May 2020 - 31 January 2021)

ROFs		NAIA		CLARK INTERNATIONAL		MACTAL		GRAND TOTAL OF TESTED ROFs		
11013	Terminal 1	Terminal 2	Terminal 3	AIRP		AIRP				
	Cumulative	Cumulative	Cumulative	Cumulative		Cumulative		Cumulative		
SUBTOTAL	193,297	270,090	186,044	67,0	026	42,925		810,139		
RT-PCR (Viral Test)										
Conducted by PCG	170,310	210,044	161,860	67,0	026	42,925		702,922		
Arranged by LMA	2,256	2,011	0	(	)	0		4,267		
Arranged by MARIKINA LGU	20	27	44	0		0		91		
Arranged by PAMPANGA LGU	907	1,747	592	0		0		3,246		
Conducted by PAGSS/PADL	19,804	0	23,548	0		0		43,352		
Conducted by PAL/DETOXICARE	0	56,261	0	0		0		56, 261		
				SEAPORT	S					
ROFs	MANILA	CEBU	SUBIC	BATAAN		-TAWI/ OANGA	DAVAO			
	Cumulative	Cumulative	Cumulative	Cumulative	Cum	ulative	Cumulative			
SUBTOTAL	47,509	119	438	697 1,9		986	8			
RT-PCR (Viral Test)										
Conducted by PCG	47,509	119	438	697	1,9	986 8				

Sources: 1) OSS Report dated 31 January 2021, and 2) BOQ Report No. 258 dated 02 February 2021.

#### 6TH DAY SWABBING OPERATIONS

Agency	GRAND TOTAL OF TESTED ROFs						
	Cumulative						
SUBTOTAL	233,767						
RT-PCR (Viral Test)							
PCG	154,815						
BOQ	25,082						
DETOXICARE	19,795						
PADL	22,727						
PRIMERCARE	11,348						

Source: 1) OSS Report dated 15 May 2021. (Note: Figures from previous reports may differ due to data verification process.)

#### 7TH DAY SWABBING OPERATIONS (May 14 - October 23, 2021)

		AIRPORTS									
Agency	NAIA	CLARK	CEBU	LAOAG	DAVAO	SUBIC	TESTED ROFs				
Cumulative	Cumulative	Cumulative	Cumulative	Cumulative	Cumulative	Cumulative	Cumulative				
SUBTOTAL	321,248	46,491	52,624	266	3,945	8,377	432,951				
RT-PCR (Viral Test)				•		•					
PCG/GOVT LABS	247,206	0	0	0	0	0	247,206				
BOQ CLARK		42,376	0	0	0	0	42,376				
DETOXICARE	36,528		0	0	0	0	36,528				
PADL	37,514	4,115	0	0	0	0	41,629				
DOH-RESU 7	0	0	52,624	0	0	0	52,624				
M. MARIANO MEM HOSPITAL	0	0	0	266	0	0	266				
SOUTHERN PHIL MED CTR	0	0	0	0	3,945	0	3,945				
BOQ SUBIC	0	0	0	0	0	8,377	8,377				

Source: 1) OSS Report dated 23 October 2021. (Note: Figures from previous reports may differ due to data verification process.)



#### Republic of the Philippines INTER-AGENCY TASK FORCE FOR THE MANAGEMENT OF EMERGING INFECTIOUS DISEASE NATIONAL TASK FORCE AGAINST COVID-19



#### Task Group on Management of Returning Overseas Filipinos

#### TG-MROF Daily Operational Report as of 14 December 2021

#### QUARANTINE

	ROFs IN TREATMENT AND MONITORING FACILITIES						ROFs IN ACCOMMO	DATION ESTABLISHMENTS (AEs)		
No. of QFs	Confirme	ed Positive	Adn	nitted	Reco	overed	ered Deaths		No. of AEs	Non-OFWs
13	Now	Cumulative	Now	Cumulative	Now	Cumulative	Now	Cumulative	0	
13		24,482	8	91	6	24,363	0	28	ů	•

OSS-MROF BALIK PROBINSYA & UWIAN NA PROGRAM (May 25, 2020 - November 24, 2021)

	MODE				
ROFs ASSISTED THRU THEIR	Air (NAIA T2)	Land (PITX)	Sea (N. Harbor)	GRAND TOTAL	
DESTINATION	Cumulative	Cumulative	Cumulative		
ĺ	439,157	359,878	96,092	895,127	

Data starting from June 2 includes LSI and APOR. (Note: Figures from previous reports may differ due to data verification process.)

OWWA COVID-19 RELATED ASSISTANCE TO OFWS (March 2020 - November, 2021)

Returned to Home Regions	802,538		
OFW Kalinga	829,067		

Source: 1) OWWA Monitoring Report dated November 2021.

#### REMAINS OF DECEASED OFs

COL	INTRY OF ORIGIN	CAUSE	OF DEATH	
COUNTRY	NOW CUMULATIVE			CUMULATIVE
TOTAL	5	5,358		5,358
Saudi Arabia	0	798	COVID-19	633
USA	0	287	NON COVID-19	4,725
United Arab Emirates	0	149		
Qatar	0	67		
Kuwait	0	51		
Others	5	4,006		

rce: 1) BOQ Human Remains Report No. 516 dated 14 December 2021. (Note: Figures from previous reports may differ due to data verification process.)

#### RETURNING FILIPINOS FROM SABAH

TOTAL NO. OF R	3,289	
First Batch	July 5, 2020	395
Second Batch	July 29, 2020	394
Third Batch	August 13, 2020	400
Fourth Batch	August 28, 2020	379
Fifth Batch	September 24, 2020	400
Sixth Batch	November 12, 2020	151
Seventh Batch	December 13-20, 2020	Failed deportation due to force majeure
Eighth Batch	March 7, 2021	316
Ninth Batch	April 17, 2021	358
Tenth Batch	May 22, 2021	496
As of June 21, 202	1, <b>4,683</b> remaining Filipinos are	still in Sabah for transfer.

ource: 1) OCD BARMM Report dated 22 May 2021. (Note: Figures from previous reports may differ due to data verification process.)

#### COUNTRIES TRAVEL CLASSIFICATION

	GREEN L	YELLOW LIST	RED L	IST		
American Samoa	Japan	Pakistan	Uganda		South Africa	Italy
Bhutan	Kosovo	Palau	United Arab Emirates		Botswana	France
Chad	Kuwait	Paraguay	Zambia		Namibia	Portugal
China (Mainland)	Kyrgyzstan	Rwanda			Zimbabwe	
Comoros	Malawi	Saint Barthelemy			Lesotho	
Cote d'Ivoire (Ivory Coast)	Mali	Saint Pierre and Miquelon		All other countries/territories/	Eswatini	
alkland Islands (Malvinas)	Marshall Islands	Saudi Arabia		jurisdictions not	Mozambique	
Federated States of Micronesia	Montserrat	Senegal		otherwise listed.	Austria	
Guinea	Morocco	Sierra Leone			Czech Republic	
Guinea-Bissau	Namibia	Sint Eustatius			Hungary	
Hong Kong SAR	Niger	Sudan			The Netherlands	
India	Northern Mariana Islands	Taiwan			Switzerland	
Indonesia	Oman	Togo			Belgium	

Prepared by: Reviewed by: Approved by:

> (SGD) SHARMAIN B. TUYAY (SGD) MARVIN T MANZANO, MDRM Duty Staff Officer, TG MROF Coordination Center

(SGD) DIR. BERNARDO RAFAELITO R ALEJANDRO IV, CESO IV, MNSA

Head, TG MROF Coordination Center

# Republic of the Philippines Inter-Agency Task Force FOR THE MANAGEMENT OF EMERGENCY INFECTIOUS DISEASE NATIONAL TASK FORCE COVID-19

#### Task Group on Management of Returning Overseas Filipinos

#### NARRATIVE REPORT 14 December 2021

ACTIONS TAKEN: Management of Returning Overseas Filipinos (MROF)

The Task Group on Management of Returning Overseas Filipinos (TG-MROF) was created by the National Incident Command-National Task Force COVID 19 to solely cater to the medical and social needs of Returning Overseas Filipinos (ROFs). The TG-MROF in coordination with various government agencies, private entities, and other task groups created to response with the prevailing crisis, regional task units, and local government agencies that are task to facilitate the safe return of the ROFs back to their home provinces.

Members: DND, DOTr, DOLE, DILG, DFA, DOT, DSWD, DOH, OCD, OWWA, BOQ, CAAP, MARINA, PCG, PNP and AFP

**ARRIVALS:** As of 13 December 2021, a total of <u>1,869,753</u> Returning Overseas Filipinos (ROFs) arrived at the NAIA Terminals 1, 2, and 3, Clark International Airport, Mactan-Cebu International Airport, Laoag International Airport, South Harbor, Subic, Bataan, Zamboanga, and Batangas Port. Of which, a total of <u>1,447,012</u> are **OFWs** (<u>841,145</u> are **land-based** and <u>605,867</u> are **sea-based**) and <u>417,383</u> are **non-OFWs**.

A total of <u>5,358</u> **deceased ROFs** had arrived in the country from 07 July 2020 – 14 December 2021. Of which, <u>633</u> died due to COVID-19.

**TESTING**: From May 9, 2020 to 31 January 2021, a total of **810,134** ROFs were tested thru RT-PCR.

**6<sup>TH</sup> DAY OF SWABBING OPERATIONS:** From 01 February to 13 May 2021, a total of <u>233,767</u> Returning Overseas Filipinos (ROFs) were tested thru RT-PCR, on the 6<sup>th</sup> day of their quarantine period.

**7<sup>TH</sup> DAY OF SWABBING OPERATIONS:** As of 23 October, a total of <u>432,951</u> Returning Overseas Filipinos (ROFs) were tested thru RT-PCR on the 7<sup>th</sup> day of their quarantine period. Of which, <u>247,206</u> were tested by PCG, <u>42,376</u> were tested by BOQ Clark, <u>36,528</u> were tested by Detoxicare, <u>41,629</u> were tested by PADL, <u>52,624</u> were tested by DOH-RESU 7, <u>266</u> were tested by M. Mariano Memorial Hospital, <u>3,945</u> were tested by Southern Philippine Medical Center, and <u>8,377</u> were tested by BOQ Subic.

**QUARANTINE**: As of 14 December, a total of <u>24,482</u> ROFs were confirmed positive with COVID-19. Of which, <u>91</u> are admitted at <u>13</u> quarantine facilities, <u>24,363</u> were able to recover and <u>28</u> died.

**OSS-MROF BALIK PROBINSYA AND UWIAN NA PROGRAM**: As of 13 December 2021, a total of <u>895,127</u> ROFs were assisted back to their home provinces. Of which, <u>359</u>, were assisted by land, <u>439,157</u> by air, and **96,092** by sea.

**OWWA COVID-19 RELATED ASSISTANCE TO OFWs**: From March 2020 to 10 October, 2021, a total of **829,067** OFWs were assisted by OWWA on their "Returned to Home Regions" program and **801,037** OFWs are also assisted through "OFW Kalinga" program.

**RETURNING FILIPINOS (REFs) from SABAH:** As of 22 May 2021, a total of <u>3,289</u> REFs from Sabah had arrived in the country. While as of 21 June 2021, a total of <u>4,683</u> remaining Filipinos are still in Sabah for transfer.

**TRAVEL BANNED COUNTRIES:** As of 08 December 2021, the IATF approved the imposition of travel restriction on South Africa, Botswana, Namibia, Zimbabwe, Lesotho, Eswatini, Mozambique, Austria, Czech Republic, Hungary, The Netherlands, Switzerland, Belgium, Italy, France and Portugal by placing it under the Red List while 44 countries was listed under Green List effective from December 10, 2021 until December 15, 2021.

Prepared by: Reviewed by:

(SGD) SHARMAIN B. TUYAY
Duty Staff

(SGD) MR MARVIN T. MANZANO
Officer, TG MROF Coordination Center

Approved by: