

REPUBLIC OF THE PHILIPPINES

NATIONAL DISASTER RISK REDUCTION AND MANAGEMENT COUNCIL

National Disaster Risk Reduction and Management Center, Camp Aguinaldo, Quezon City, Philippines

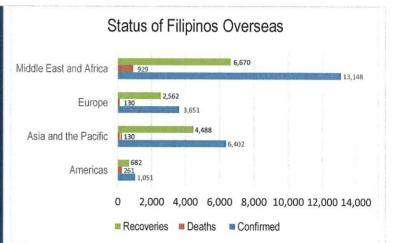
NATIONAL TASK FORCE CORONAVIRUS DISEASE-2019

SITUATIONAL REPORT NO. 632

Issued on 1200H, 24 December 2021 Report Coverage: 23 December 2021

GLOBAL SITUATION



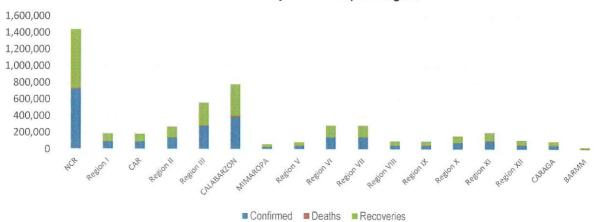


Source: WHO Global Data as of 23 December 2021

PHILIPPINE SITUATION

	TOTAL	NEW	REMARKS
TOTAL CASES	2,838,032	+310	NEWMANA
ACTIVE CASES	9,321		0.3% Positivity Rate
DEATHS	51,050	+69	1.80% Case Fatality Rate
RECOVERIES	2,777,661	+227	97.9% Case Recovery Rate

Summary of Cases per Region



P-D-I-T-R STRATEGY

With reference to the National Action Plan (NAP) for COVID-19, the National Task Force is intensifying efforts to PREVENT the spread of the COVID-19, TEST individuals, and communities, ISOLATE those that are identified to be confirmed cases, TREAT and provide with appropriate health care, and REINTEGRATE them back to the community.

DETECTs

DETECT entails active screening of those presenting with signs and symptoms of COVID-19 in the community as well as other disease surveillance activities. For this purpose, contact tracing teams have been organized and provided with appropriate training. Summary is as follows:



The overall results of contact tracing are summarized as follows:



Data as of 18 December 2021

Also, part of DETECT strategy is the enhancement of the COVID-19 testing capacities of the country. For this purpose, testing laboratories are setup and provided with appropriate licensing. The summary is as follows:

301	25
Licensed RT-PCR and GeneXpert Laboratories	Laboratories with Ongoing Licensing Applications

The overall testing results is summarized as follows:

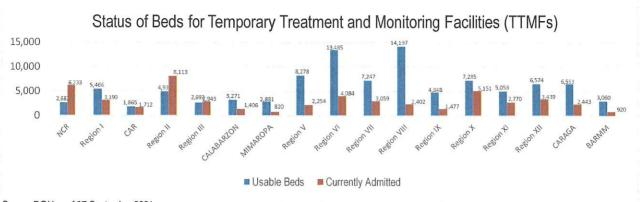
	TOTAL	NEW	
TESTS CONDUCTED	25,059,526	+26,823	
UNIQUE INDIVIDUALS TESTED	23,567,526	+28,779	
POSITIVITY RATE	12.75	5%	
BACKLOGS	175		

To aid in the testing efforts, Mega Swabbing Sites have been established. The outputs of the Mega Swabbing Sites are as follows:

	TOTAL	NEW
ACT MOBILE TEAM	436,674	1-
MOA ARENA	411,986	l -
NINOY AQUINO STADIUM	455,432	1-
PHILIPPINE SPORTS ARENA	624,910	[-

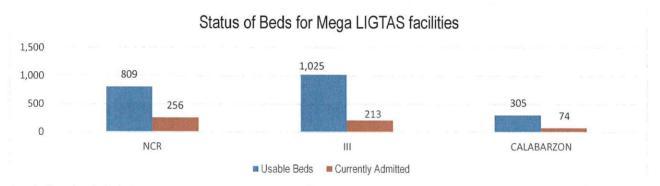
ISOLATE

Isolate involves implementation of measures to separate those identified as exposed and confirmed cases and provide medical interventions to further prevent the spread of the disease. This strategy involves setting up of Temporary Treatment and Monitoring Facilities (TTMFs). The summary of TTMFs established is as follows:



Source: DOH as of 07 September 2021

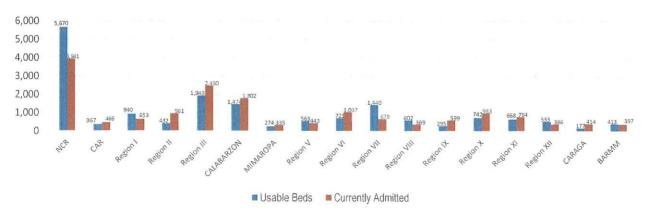
Aside from the TTMFs, Mega LIGTAS facilities have also been established. The summary of occupancies for the Mega LIGTAS facilities is as follows:



Source: DOH as of 15 October 2021

TREAT

For the TREAT strategy, One Hospital Command has been established to facilitate a centralized referral system. Further, wards, isolation, and intensive care units are in operation to provide treatment services for COVID-19 positives. The occupancy rate for all beds dedicated to COVID-19 (Ward, Isolation, Intensive Care) among reporting hospitals is summarized as follows.



Source: DOH as of 07 September 2021

DONATIONS MONITORING

In terms of resources, the following is the summary of total domestic and international donations received by the Philippine government, particularly various medical supplies, monitored by OCD in compliance with the Administrative Order No. 27, s. 2020, signed by the President of the Philippines on 31 March 2020.

12,255 627
Total Domestic Donations Total International Donations

MANAGEMENT OF RETURNING OVERSEAS FILIPINOS

Returning Overseas Filipinos are provided with assistance by facilitating their arrival from different points of origin abroad until their return to their respective homes, and attend to their medical and social needs, in order to give them comfort, ensure their safety, and prevent the spread of COVID-19. The following is the summary of ROFs

1,920,954

Total ROFs Arrivals

908,176

Total Hatid Probinsya Services Provided

For the Chairperson, NDRRMC:

UNDERSECRETARY RICARDO B JALAD
Executive Director, NDRRMC and

Administrator, QCD

REFERENCES: Reports from

World Health Organization Office of Civil Defense

Department of Health

Department of the Interior and Local Government

Department of Foreign Affairs

ANNEXES:

Breakdown of Returning Overseas Filipinos Breakdown of Resource Management and Logistics

NOTE:

Other reports are available upon request



Republic of the Philippines INTER-AGENCY TASK FORCE FOR THE MANAGEMENT OF EMERGING INFECTIOUS DISEASE NATIONAL TASK FORCE - COVID 19



Task Group on Management of Returning Overseas Filipinos

Summary Report

23 December 2021

TOTAL ARRIVAL OF ROFS

1,920,954

OFWs

1,481,668

LAND-BASED

866,600

SEA-BASED

615,068



NON-OFWs

433,834

DECEASED OFs

5,452

OSS-MROF BALIK PROBINSYA AND UWIAN NA PROGRAM

TOTAL ASSISTED ROFs: 908,176

AIR 446,090 96,092

365,994

OWWA COVID-19 RELATED ASSISTANCE TO OFWS

RETURNED TO HOME REGIONS: 802,538

OFW KALINGA: 829,067

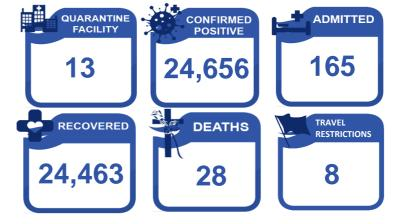
TOTAL NO. OF RETURNING FILIPINOS FROM SABAH

3,289

TOTAL of ROFs TESTED on the 7TH DAY SWABBING OPERATIONS (14 May - 23 October 2021)

432,951

HEALTH STATUS of ROFs





Republic of the Philippines INTER-AGENCY TASK FORCE FOR THE MANAGEMENT OF EMERGING INFECTIOUS DISEASE NATIONAL TASK FORCE AGAINST COVID-19



Task Group on Management of Returning Overseas Filipinos

TG-MROF Daily Operational Report as of 23 December 2021

ARRIVALS

	TOTAL ARRIVAL ON AIRPORTS: 1,846,893															
	NINOY AQUINO INTERNATIONAL AIRPORT					-			AN-CEBU NATIONAL	LAOAG	DAVAO	SUBIC	BOHOL-PANGLAO			
ROFs	Tern	ninal 1	Terr	Terminal 2		Terminal 3		AIRPORT		PORT	AIRPORT	AIRPORT	AIRPORT	AIRPORT	-	TAL ARRIVAL
		ril 2020 - mber 2021)		ril 2020 - mber 2021)		ly 2020 - nber 2021)		ne 2020 - mber 2021)		ne 2020 - mber 2021)	(18 June - 22 Dec. 2021)	(27 June - 22 Dec. 2021)	(18 June - 22 Dec. 2021)	(Nov. 18 - 22 Dec. 2021)	OF	ROFs
	Now	Cumulative	Now	Cumulative	Now	Cumulative	Now	Cumulative	Now	Cumulative	Cumulative	Cumulative	Cumulative	Cumulative	Now	Cumulative
SUBTOTAL	1,132	466,150	2,048	573,371	786	409,376	601	195,199	849	175,639	266	11,104	15,668	120	5,437	1,920,954
OFWs	948	392,447	1,006	375,368	518	304,268	561	177,079	777	138,570	251	9,748	15,238	120	3,815	1,481,668
Land-based	836	290,909	562	228,457	386	170,384	257	95,231	492	57,688	241	9,062	14,540	88	2,533	866,600
Sea-based	112	101,538	444	146,911	132	133,884	304	81,848	285	80,882	10	686	698	2	1,282	615,068
NON-OFWs	184	73,703	1,042	198,003	268	105,108	40	18,120	72	37,069	15	1,356	430	30	1,606	433,834
Deceased OFs	16	5,452													16	5,452
				TOTA	L ARRIVA	AL ON SEA	PORTS:	68,609								-
ROFs	ROFs MANILA		CI	EBU	SU	JBIC	BA	TAAN		I-TAWI/ BOANGA	DA	VAO	BATA	NGAS		
	Now	Cumulative	Now	Cumulative	Now	Cumulative	Now	Cumulative	Now	Cumulative	Now	Cumulative	Now	Cumulative		
SUBTOTAL	0	61,615	0	843	0	1,280	5	1,181	0	3,289	0	84	0	317		
OFW-	0	61 615	0	843	0	1 280	5	1 181	0	3 289	0	84	0	317		

 Sea-based
 0
 61,615
 0
 843
 0
 1,280
 5
 1,181
 0
 3,289
 0
 84

 Sources: 1) OSS Report dated 22 December 2021, 2) BOO Report No. 582 dated 23 December 2021, 3) BOO Human Remains Report No. 525 dated 23 December 2021, and 4) OCD BARMM Report lated 22 May 2021.

TESTING (09 May 2020 - 31 January 2021)

				AIRPORT	S			
ROFs		NAIA					N-CEBU TIONAL	GRAND TOTAL OF TESTED ROFS
KOFS	Terminal 1	Terminal 2	Terminal 3	AIRP		AIRP		
	Cumulative	Cumulative	Cumulative	Cumulative		Cumulative		Cumulative
SUBTOTAL	193,297	270,090	186,044	67,026		67,026 42,925		810,139
RT-PCR (Viral Test)								
Conducted by PCG	170,310	210,044	161,860	67,	026	42,925		702,922
Arranged by LMA	2,256	2,011	0	0		0		4,267
Arranged by MARIKINA LGU	20	27	44	0		0		91
Arranged by PAMPANGA LGU	907	1,747	592	()	0		3,246
Conducted by PAGSS/PADL	19,804	0	23,548	(0 0)	43,352
Conducted by PAL/DETOXICARE	0	56,261	0	()	0		56,261
			,	SEAPORT	S			
ROFs	MANILA	CEBU	SUBIC	BATAAN		-TAWI/ OANGA	DAVAO	
	Cumulative	Cumulative	Cumulative	Cumulative Cumu		nulative	Cumulative	
SUBTOTAL	47,509	119	438	697 1,		1,986 8		
RT-PCR (Viral Test)								
Conducted by PCG	47,509	119	438	697	1,	986	8	

Sources: 1) OSS Report dated 31 January 2021, and 2) BOQ Report No. 258 dated 02 February 2021.

6TH DAY SWABBING OPERATIONS

Agency	GRAND TOTAL OF TESTED ROFs				
	Cumulative				
SUBTOTAL	233,767				
RT-PCR (Viral Test)					
PCG	154,815				
BOQ	25,082				
DETOXICARE	19,795				
PADL	22,727				
PRIMERCARE	11,348				

Source: 1) OSS Report dated 15 May 2021. (Note: Figures from previous reports may differ due to data verification process.)

7TH DAY SWABBING OPERATIONS (May 14 - October 23, 2021)

	AIRPORTS										
Agency	NAIA	CLARK	CEBU	LAOAG	DAVAO	SUBIC	TESTED ROFs				
	Cumulative										
SUBTOTAL	321,248	46,491	52,624	266	3,945	8,377	432,951				
RT-PCR (Viral Test)											
PCG/GOV'T LABS	247,206	0	0	0	0	0	247,206				
BOQ CLARK		42,376	0	0	0	0	42,376				
DETOXICARE	36,528		0	0	0	0	36,528				
PADL	37,514	4,115	0	0	0	0	41,629				
DOH-RESU 7	0	0	52,624	0	0	0	52,624				
M. MARIANO MEM HOSPITAL	0	0	0	266	0	0	266				
SOUTHERN PHIL MED CTR	0	0	0	0	3,945	0	3,945				
BOQ SUBIC	0	0	0	0	0	8,377	8,377				

Source: 1) OSS Report dated 23 October 2021. (Note: Figures from previous reports may differ due to data verification process.)



Republic of the Philippines INTER-AGENCY TASK FORCE FOR THE MANAGEMENT OF EMERGING INFECTIOUS DISEASE NATIONAL TASK FORCE AGAINST COVID-19



Task Group on Management of Returning Overseas Filipinos

TG-MROF Daily Operational Report as of 23 December 2021

QUARANTINE

	ROFs IN TREATMENT AND MONITORING FACILITIES								ROFs IN ACCOMMODATION ESTABLISHMENTS (AEs)			
No. of QFs	lo. of QFs Confirmed Positive		Adn	nitted	Reco	overed	Deaths		No. of AEs	Non-OFWs		
13	Now	Cumulative	Now	Cumulative	Now	Cumulative	Now	Cumulative	0	•		
13	42	24,656	39 165 3 24,463	0	28		· ·					

Source: 1) BOO Report No. 582 dated 23 December 2021. (Note: Figures from previous reports may differ due to data verification process

OSS-MROF BALIK PROBINSYA & UWIAN NA PROGRAM (May 25, 2020 - December 22, 2021)

	MODI	ATION		
ROFs ASSISTED THRU THEIR	Air (NAIA T2)	Land (PITX)	Sea (N. Harbor)	GRAND TOTAL
DESTINATION	Cumulative	Cumulative	Cumulative	
	446,090	365,994	96,092	908,176

Sources: 1) OSS Report as of 22 December 2021, 2) PITX Report (Uwian Na Program) dated 23 Decemberr 2021, and "DOTr (Hatid Tulong Program) Report dated 14 May 202

*Data starting from June 2 includes LSI and APOR. (Note: Figures from previous reports may differ due to data verification process.)

OWWA COVID-19 RELATED ASSISTANCE TO OFWs (March 2020 - November 2021)

Returned to Home Regions	802,538
OFW Kalinga	829,067

Source: 1) OWWA Monitoring Report dated November 2021.

REMAINS OF DECEASED OFs

cou	INTRY OF ORIGIN	CAUSE OF DEATH			
COUNTRY	NOW	CUMULATIVE		CUMULATIVE	
TOTAL	16	5,452		5,452	
Saudi Arabia	0	798	COVID-19	633	
USA	0	287	NON COVID-19	4,819	
United Arab Emirates	0	149			
Qatar	0	67			
Kuwait	0	51	1		
Others	16	4,100	1		

Source: 1) BOQ Human Remains Report No. 523 dated 22 December 2021. (Note: Figures from previous reports may differ due to data verification process.)

RETURNING FILIPINOS FROM SABAH

TOTAL NO. OF F	3,289		
First Batch	July 5, 2020	395	
Second Batch	July 29, 2020	394	
Third Batch	August 13, 2020	400	
Fourth Batch	August 28, 2020	379	
Fifth Batch	September 24, 2020	400	
Sixth Batch	November 12, 2020	151	
Seventh Batch	December 13-20, 2020	Failed deportation due to force majeure	
Eighth Batch	March 7, 2021	316	
Ninth Batch	April 17, 2021	358	
Tenth Batch	May 22, 2021	496	
As of June 21, 202	1. 4.683 remaining Filipinos are	still in Sabah for transfer.	

Source: 1) OCD BARMM Report dated 22 May 2021. (Note: Figures from previous reports may differ due to data verification process.)

COUNTRIES TRAVEL CLASSIFICATION

	GREEN L	YELLOW LIST	RED LIST		
Bangladesh	The Gam]bia	Pakistan			Andorra
Benin	Ghana	Paraguay	Uganda and United countries/territories/ Arab Emirates jurisdictions not otherwise listed.		France
Bhutan	Guinea	Rwanda			Monaco
British Virgin Islands	HongKong	Saba (Special municipality of the			Northern Mariana Islands
Chad	Indonesia	Saint Barthelemy			Reunion
People's Republic of China	Japan	Saint Pierre and Miquelon			San Marino
Comoros	Kenya	Senegal			South Africa
Federated States of Micronesia	Kosovo	Sierra Leone			Switzerland
Ivory CoastDemocratic Republic of Congo	Kuwait	Sint Eustatius			
Guinea-Bissau	Kyrgyztan	Sudan			
Djibouti	Liberia	Taiwan			
Equatorial Guinea	Montserrat Morocco	Timor-Leste			
Falkland Islands	Oman	Togo			

Classification of "Green," "Yello"
Sources: 1) IATF Resolution 154-B s. 2021 dated 14 December 2021

Prepared by: Reviewed by: Approved by:

(SGD)
ARIANNE JEWEL G PEROLA
Duty Staff

(SGD)
MARVIN T MANZANO, MDRM
Officer, TG MROF Coordination Center

(SGD)

DIR. BERNARDO RAFAELITO R ALEJANDRO IV, CESO IV, MNSA

Head, TG MROF Coordination Center

Republic of the Philippines Inter-Agency Task Force FOR THE MANAGEMENT OF EMERGENCY INFECTIOUS DISEASE NATIONAL TASK FORCE COVID-19

Task Group on Management of Returning Overseas Filipinos

NARRATIVE REPORT 23 December 2021

ACTIONS TAKEN: Management of Returning Overseas Filipinos (MROF)

The Task Group on Management of Returning Overseas Filipinos (TG-MROF) was created by the National Incident Command-National Task Force COVID 19 to solely cater to the medical and social needs of Returning Overseas Filipinos (ROFs). The TG-MROF in coordination with various government agencies, private entities, and other task groups created to response with the prevailing crisis, regional task units, and local government agencies that are task to facilitate the safe return of the ROFs back to their home provinces.

Members: DND, DOTr, DOLE, DILG, DFA, DOT, DSWD, DOH, OCD, OWWA, BOQ, CAAP, MARINA, PCG, PNP and AFP

ARRIVALS: As of 22 December 2021, a total of <u>1,920,954</u> Returning Overseas Filipinos (ROFs) arrived at the NAIA Terminals 1, 2, and 3, Clark International Airport, Mactan-Cebu International Airport, Laoag International Airport, South Harbor, Subic, Bataan, Zamboanga, and Batangas Port. Of which, a total of <u>1,481,668</u> are OFWs (<u>866,600</u> are land-based and <u>615,068</u> are sea-based) and <u>433,834</u> are non-OFWs.

A total of <u>5,452</u> **deceased ROFs** had arrived in the country from 07 July 2020 – 22 December 2021. Of which, <u>633</u> died due to COVID-19.

TESTING: From May 9, 2020 to 31 January 2021, a total of 810,134 ROFs were tested thru RT-PCR.

6TH DAY OF SWABBING OPERATIONS: From 01 February to 13 May 2021, a total of <u>233,767</u> Returning Overseas Filipinos (ROFs) were tested thru RT-PCR, on the 6th day of their quarantine period.

7TH DAY OF SWABBING OPERATIONS: As of 23 October, a total of <u>432,951</u> Returning Overseas Filipinos (ROFs) were tested thru RT-PCR on the 7th day of their quarantine period. Of which, <u>247,206</u> were tested by PCG, <u>42,376</u> were tested by BOQ Clark, <u>36,528</u> were tested by Detoxicare, <u>41,629</u> were tested by PADL, <u>52,624</u> were tested by DOH-RESU 7, <u>266</u> were tested by M. Mariano Memorial Hospital, <u>3,945</u> were tested by Southern Philippine Medical Center, and <u>8,377</u> were tested by BOQ Subic.

QUARANTINE: As of 23 December, a total of <u>24,656</u> ROFs were confirmed positive with COVID-19. Of which, <u>165</u> are admitted at <u>13</u> quarantine facilities, <u>24,463</u> were able to recover and <u>28</u> died.

OSS-MROF BALIK PROBINSYA AND UWIAN NA PROGRAM: As of 22 December 2021, a total of <u>908,176</u> ROFs were assisted back to their home provinces. Of which, <u>365,994</u> were assisted by land, <u>446,090</u> by air, and **96,092** by sea.

OWWA COVID-19 RELATED ASSISTANCE TO OFWs: From March 2020 to 10 October, 2021, a total of **829,067** OFWs were assisted by OWWA on their "Returned to Home Regions" program and **801,037** OFWs are also assisted through "OFW Kalinga" program.

RETURNING FILIPINOS (REFs) from SABAH: As of 22 May 2021, a total of <u>3,289</u> REFs from Sabah had arrived in the country. While as of 21 June 2021, a total of <u>4,683</u> remaining Filipinos are still in Sabah for transfer.

TRAVEL BANNED COUNTRIES: As of 14 December 2021, the IATF approved the imposition of travel restriction on Andorra, France, Monaco, Northern Mariana Islands, Reunion, San Marino, South Africa, and Switzerland by placing it under the Red List while 41 countries was listed under Green List effective from December 15, 2021 until December 31, 2021.

Prepared by:

Reviewed by:

SGD

SGD MR MARVIN T. MANZANO

ARIANNE JEWEL G. PEROLA

Officer, TG MROF Coordination Center

Duty Staff

Approved by: