

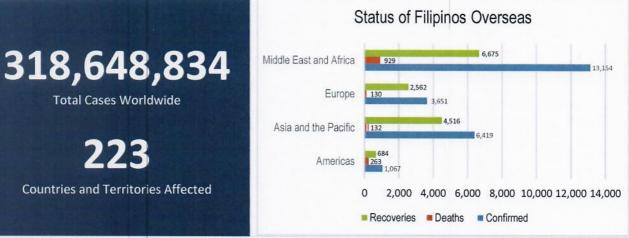
REPUBLIC OF THE PHILIPPINES NATIONAL DISASTER RISK REDUCTION AND MANAGEMENT COUNCIL

National Disaster Risk Reduction and Management Center, Camp Aguinaldo, Quezon City, Philippines

NATIONAL TASK FORCE CORONAVIRUS DISEASE-2019 SITUATIONAL REPORT NO. 655

Issued on 1200H, 16 January 2022 Report Coverage: 15 January 2022

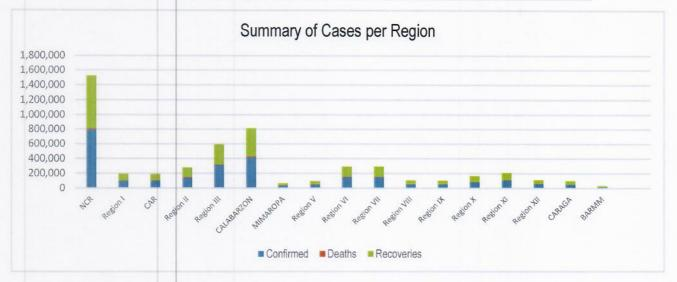
GLOBAL SITUATION



Source: WHO Global Data as of 14 January 2022

PHILIPPINE SITUATION

	TOTAL	NEW	REMARKS
TOTAL CASES	3,205,396	+37,154	
ACTIVE CASES	287,856		9.0% Positivity Rate
DEATHS	52,907	+50	1.65% Case Fatality Rate
RECOVERIES	2,864,633	+30,037	89.4% Case Recovery Rate



P-D-I-T-R STRATEGY

With reference to the National Action Plan (NAP) for COVID-19, the National Task Force is intensifying efforts to PREVENT the spread of the COVID-19, TEST individuals, and communities, ISOLATE those that are identified to be confirmed cases, TREAT and provide with appropriate health care, and REINTEGRATE them back to the community.

DETECTs

DETECT entails active screening of those presenting with signs and symptoms of COVID-19 in the community as well as other disease surveillance activities. For this purpose, contact tracing teams have been organized and provided with appropriate training. Summary is as follows:



The overall results of contact tracing are summarized as follows:

1:4	97%
Case: Close Contacts Ratio	Close Contacts Listed, Traced, and Assessed within 24 hours

Data as of 12 January 2022

Also, part of DETECT strategy is the enhancement of the COVID-19 testing capacities of the country. For this purpose, testing laboratories are setup and provided with appropriate licensing. The summary is as follows:

310			19	
Licensed RT-PCR and GeneXpert Laboratories		Laboratories with Ongoing Licensing Applications		nsing Applications
The overall testing result	s is summarized as follows:			
		TOTAL	NEW	
	TESTS CONDUCTED	25,833,069	-	

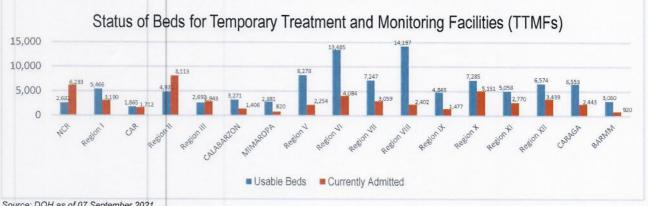
TESTS CONDUCTED	23,033,009	-
UNIQUE INDIVIDUALS TESTED	24,297,953	1-
POSITIVITY RATE	13.3	%
BACKLOGS	2,35	9

To aid in the testing efforts, Mega Swabbing Sites have been established. The outputs of the Mega Swabbing Sites are as follows:

	TOTAL	NEW
ACT MOBILE TEAM	436,674	-
MOA ARENA	411,986	1-
NINOY AQUINO STADIUM	455,432	-
PHILIPPINE SPORTS ARENA	624,910	-

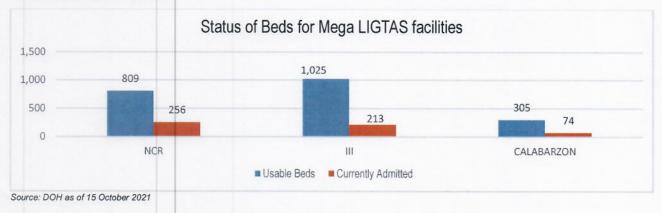
ISOLATE

Isolate involves implementation of measures to separate those identified as exposed and confirmed cases and provide medical interventions to further prevent the spread of the disease. This strategy involves setting up of Temporary Treatment and Monitoring Facilities (TTMFs). The summary of TTMFs established is as follows:



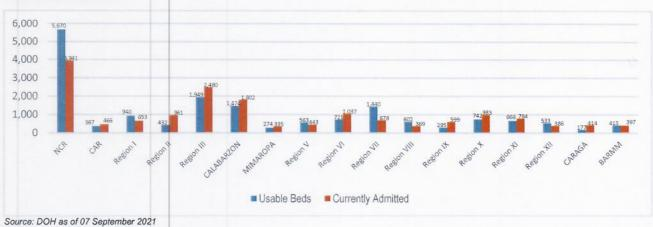
Source: DOH as of 07 September 2021

Aside from the TTMFs, Mega LIGTAS facilities have also been established. The summary of occupancies for the Mega LIGTAS facilities is as follows:



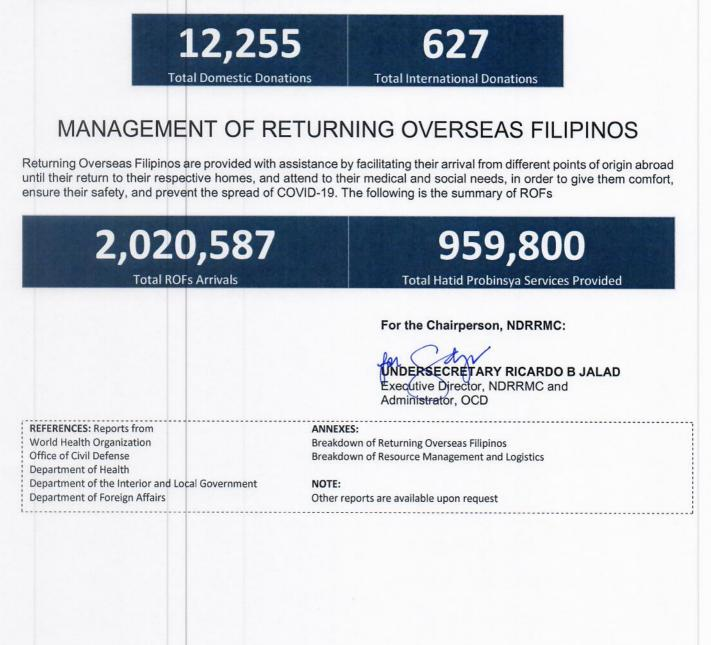
TREAT

For the TREAT strategy, One Hospital Command has been established to facilitate a centralized referral system. Further, wards, isolation, and intensive care units are in operation to provide treatment services for COVID-19 positives. The occupancy rate for all beds dedicated to COVID-19 (Ward, Isolation, Intensive Care) among reporting hospitals is summarized as follows.



DONATIONS MONITORING

In terms of resources, the following is the summary of total domestic and international donations received by the Philippine government, particularly various medical supplies, monitored by OCD in compliance with the Administrative Order No. 27, s. 2020, signed by the President of the Philippines on 31 March 2020.





Republic of the Philippines INTER-AGENCY TASK FORCE FOR THE MANAGEMENT OF EMERGING INFECTIOUS DISEASE NATIONAL TASK FORCE - COVID-19 TASK GROUP RESOURCE MANAGEMENT AND LOGISTICS



Situation Report As of 14 January 2022

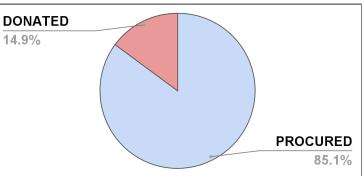
I. DOH-OCD DISTRIBUTION OF SUPPLIES

PARTICULARS	DISPATCHED (PROCURED)	DISPATCHED (DONATED)	DISPATCHED (TOTAL)
Protective Gown	5,509,879	181,635	5,691,514
Protective Suit (Clothing)	5,969,794	213,305	6,183,099
Masks (Surgical)	23,357,079	8,417,576	31,774,655
Head Cover	5,952,274	35,250	5,987,524
Shoe Cover	6,321,149	82,620	6,403,769
Gloves (Surgical)	14,307,812	1,175,900	15,483,712
Goggles	1,050,811	284,498	1,335,309
Masks (N95)	6,224,329	432,025	6,656,354
Masks (KN95)	2,986,742	793,648	3,780,390
Face Shield	4,797,169	439,507	5,236,676
Non-Invasive Ventilator	0	30	30
Alcohol (500ml)	12,608	46,832	59,440

Most distributed medical supply (Procured)	Surgical Mask (23,357,079) pieces
Most distributed medical supply (Donated)	Surgical Mask (8,417,576) pieces
Average Dispatch Percentage (Combined)	96.55%

II. SUMMARY OF PROCURED AND DONATED ITEMS

Total Items Dispatched	114,521,032 individual pieces
Total Procured	97,467,814 individual
Items Dispatched	pieces
Total Donated	17,053,218 individual
Items Dispatched	pieces

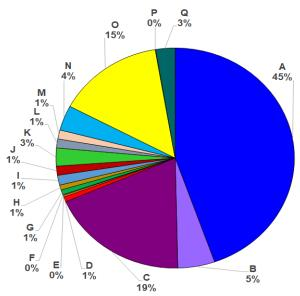


III. STATUS OF PROCURED COVID-19 ANTIGEN KITS

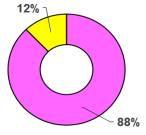
BATCH	TOTAL PROCURED	TOTAL DISPATCHED	BALANCE
	E00.000	500,000	0
BATCH 1 (ABBOTT)	500,000	100.00%	0.00%
	50.000	50,000	0
BATCH 2 (SD BIOSENSOR)	50,000	100.00%	0.00%
	15 500	15,500	0
BATCH 3 (RAPIGEN)	15,500	100.00%	0.00%

IV. DONATIONS MONITORING (as of 20 April 2021)

Α		P 16,901,934.27	
в	ANONYMOUS	P 1,903,100.00	
С	BJMP	P 7,151,337.94	
D	DBM	P 273,170.00	
Е	DENR	P 88,500.00	
F	DILG	P 45,000.00	
G	DOE	P 273,165.10	
н	DOJ	P 273,165.00	
1	MALACAÑANG	P 546,330.20	
J	MMDA	P 510,000.00	
К	NICA	P 1,000,000.00	
L	NSC	P 500,000.00	
М	OCD	P 499,700.00	
N	PHILIPPINE MARINE	P 1,390,350.00	
0	PHILIPPINE NAVY	P 5,506,950.00	
Р	PRIVATE DONATIONS	P 15,000.00	
Q	TRANSGLOBAL CONSOLIDATIONS	P 1,000,000.00	
IEST	ESTIC CASH DONATIONS RECEIVED BY OCD		
рнр 37,877,702.51			



B. Summary of Utilization for Cash Donations (as of 20 April 2021)



Total Cash Donations Received by OCD	Php 37,877.702.51
Cash Donations Utilized	Php 33,279,155.13
Funds Available	Php 4,583,547.38

C. Donations Summary

	DOMESTIC DONATION	INTERNATIONAL DONATION	GRAND TOTAL
MEDICAL SUPPLIES AND EQUIPMENT	8434	556	8990
WATER AND FOOD ITEMS	1960	4	1964
NON-FOOD ITEMS	1356	32	1388
SERVICES	164	6	170
CASH	163	-	163
VARIOUS DONATIONS	131	24	155
OTHERS	37	-	37
VACCINES	7	5	12
RENTALS	3	-	3
Total	12255	627	12882

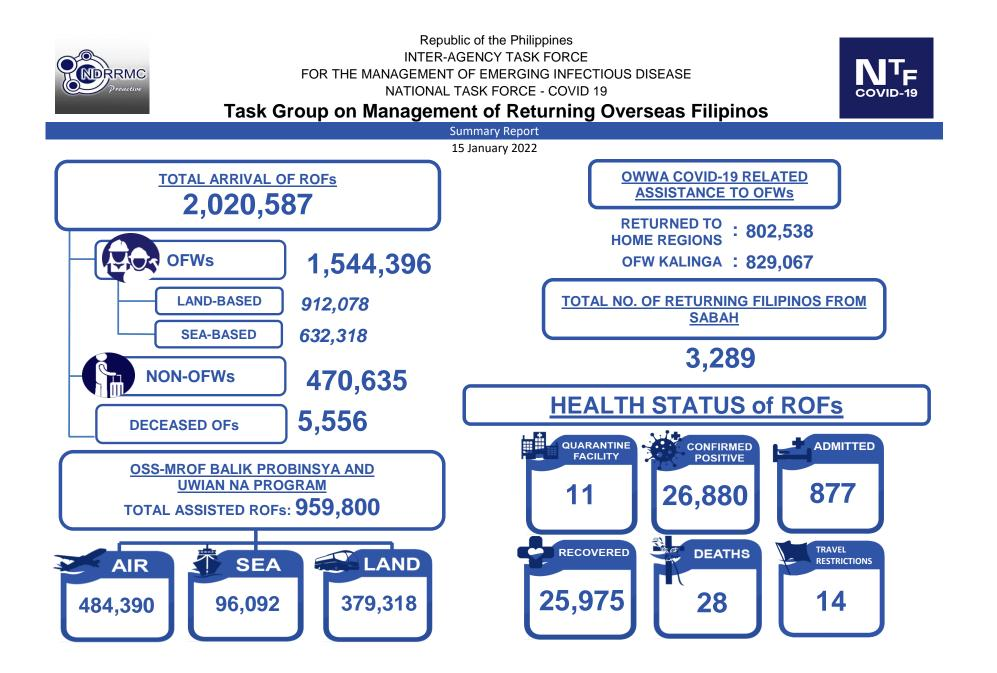
Prepared by://

GERRY JONES BASILIO Duty Staff Reviewed by

1. , JOSE ANGELO A MANGAOANG Officer-on-duty

DIRECTOR BERNARDO RAFAELITO R ALEJANDRO IV, CESO IV, MNSA Head, Task Group Resource Management and Logistics

Approved by:





Republic of the Philippines INTER-AGENCY TASK FORCE FOR THE MANAGEMENT OF EMERGING INFECTIOUS DISEASE NATIONAL TASK FORCE AGAINST COVID-19 Task Group on Management of Returning Overseas Filipinos



TG-MROF Daily Operational Report as of 15 January 2022

ARRIVA	LS															
	TOTAL ARRIVAL ON AIRPORTS: 1,945,072															
1	NINOY AQUINO INTERNATIONAL				AIRPORT	ORT CLARK					LAOAG	DAVAO	SUBIC	BOHOL- PANGLAO		
ROFs	Terminal 1		Terr	Terminal 2 1				PORT AIRPOR			AIRPORT	AIRPORT	AIRPORT	AIRPORT	GRAND TOTAL ARRIVAL ROFs	
		il 2020 - ary 2022)		ril 2020 - ary 2022)		y 2020 - ary 2022)		ne 2020 - Iary 2022)		ne 2020 - Iary 2022)	(18 June - 14 Jan. 2022)	(27 June - 14 Jan. 2022)	(18 June - 14 Jan. 2022)	(Nov. 18 - 14 Jan. 2022)	r	Ors
	Now	Cumulative	Now	Cumulative	Now	Cumulative	Now	Cumulative	Now	Cumulative	Cumulative	Cumulative	Cumulative	Cumulative	Now	Cumulative
SUBTOTAL	876	492,601	1,316	606,856	734	426,728	531	207,676	318	179,351	405	13,087	18,248	120	3,789	2,020,587
OFWs	623	413,941	523	389,541	403	313,288	416	187,495	206	140,993	381	11,127	17,581	120	2,185	1,544,396
Land-based	534	309,694	301	236,370	352	176,447	279	102,611	125	59,543	352	10,336	16,637	88	1,591	912,078
Sea-based	89	104,247	222	153,171	51	136,841	137	84,884	81	81,450	29	791	944	2	594	632,318
NON-OFWs	253	78,660	793	217,315	331	113,440	115	20,181	112	38,358	24	1,960	667	30	1,604	470,635
Deceased OFs	0 5,556						0	5,556								
	TOTAL ARRIVAL ON SEAPORTS: 69,959								-							
ROFs MANIL		MANILA CEBU		SUBIC B.		BA	BATAAN TAWI-TAWI/ ZAMBOANGA		DAVAO		BATANGAS					
	Now	Cumulative	Now	Cumulative	Now	Cumulative	Now	Cumulative	Now	Cumulative	Now	Cumulative	Now	Cumulative		
SUBTOTAL	0	62,867	0	894	0	1,285	14	1,210	0	3,289	0	97	0	317		
OFWs	0	62,867	0	894	0	1,285	14	1,210	0	3,289	0	97	0	317		
Sea-based	0	62,867	0	894	0	1,285	14	1,210	0	3,289	0	97	0	317		

Sources: 1) OSS Report dated 14 January 2022, 2) BOQ Report No. 605 dated 1 5 January 2022, 3) BOQ Human Remains Report No. 548 dated 15 January 2022, and 4) OCD BARMM Report dated 22 May 2021.

QUARANTINE

ROFs IN TREATMENT AND MONITORING FACILITIES									
No. of QFs	Confirme	ed Positive	Admitted		Recovered		Deaths		
11	Now	Cumulative	Now	Cumulative	Now	Cumulative	Now	Cumulative	
	127	26,880	0	877	143	25,975	0	28	

OSS-MROF BALIK PROBINSYA & UWIAN NA PROGRAM (May 25, 2020 - January 14, 2022)

	MOD				
ROFs ASSISTED THRU THEIR	Air (NAIA T2)	Land (PITX)	Sea (N. Harbor)	GRAND TOTAL	
DESTINATION	Cumulative	Cumulative	Cumulative		
	484 390	379 318	96 092	959 800	

Sources: 1) OSS Report as of 14 January 2022, 2) PITX Report (Uwian Na Program) dated 15 January 2022, and "DOTr (Hatid Tulong Program) Report dated 14 May 2021. "Data starting from June 2 includes LSI and APOR. (Note: Figures From previous reports may differ due to data verification process.)

RETURNING FILIPINOS FROM SABAH

TOTAL NO. OF F	3,289		
First Batch	July 5, 2020	395	
Second Batch	July 29, 2020	394	
Third Batch	August 13, 2020	400	
Fourth Batch	August 28, 2020	379	
Fifth Batch	September 24, 2020	400	
Sixth Batch	November 12, 2020	151	
Seventh Batch	December 13-20, 2020	Failed deportation due to force majeure	
Eighth Batch	March 7, 2021	316	
Ninth Batch	April 17, 2021	358	
Tenth Batch	May 22, 2021	496	
	1, 4,683 remaining Filipinos are		

Source: 1) OCD BARMM Report dated 22 May 2021. (Note: Figures from previous reports may differ due to data verification process.)

OWWA COVID-19 RELATED ASSISTANCE TO OFWs (March 2020 - November 2021) Returned to Home Regions 802,538 OFW Kalinga 829,067

REMAINS OF DECEASED OFs

rce: 1) OWWA Monitoring Report dated November 2021

COU	CAUSE OF DEATH								
COUNTRY	CUMULATIVE								
TOTAL	0	5,556		5,556					
Saudi Arabia	0	798	COVID-19	633					
USA	0	287	COVID-19						
United Arab Emirates	0	149	NON	4.000					
Qatar	0	67	COVID-19	4,923					
Kuwait	0	51							
Others	0	4,204	1						

Source: 1) BOQ Human Remains Report No. 548 dated 15 January 2022. (Note: Figures from previous reports may differ due to data verification process.)

COUNTRIES TRAVEL CLASSIFICATION GREEN LIST Saba (The Kingdom of Netherlands) Bangladesh Pakistan Kyrgyzstan British Virgin Islads Timor-Leste (East Timor) Saint Barthelemy Niger Djibouti Benin Sint Eustasius Paraguay The Gambia China (Mainland) Uganda Senegal Hong Kong (SAR) Equatorial Guinea Bhutan Taiwan Ghana Falkland Islands (Malvinas) Japar Montserrat India Cote d'Ivoire (Ivory Coast) Oman Kosovo Guinea Sierra Leone Morocco Indonesia YELLOW LIST All other countries/territories/jurisdictions not otherwise listed RED LIST Mayotte Antigua and Barbuda Saudi Arabia Curacao Malta U.S. Virgin Islands Puerto Rico (U.S Canada Spain Iceland Mozambique Aruba French Guiana Somalia

Classification of "Green", "Yellow", and "Red" shall be effective from January 15, to 31, 2022. Sources: 1) IATF Resolution 157-B s. 2021 dated 13 January 2022.

Prepared by:

Reviewed by:

(SGD) ARIANNE JEWEL G. PEROLA Duty Staff (SGD) MARVIN T MANZANO, MDRM Officer, TG MROF Coordination Center Approved by:

(SGD) DIR. BERNARDO RAFAELITO R ALEJANDRO IV, CESO IV, MNSA Head, TG MROF Coordination Center

Republic of the Philippines Inter-Agency Task Force FOR THE MANAGEMENT OF EMERGENCY INFECTIOUS DISEASE NATIONAL TASK FORCE COVID-19 Task Group on Management of Returning Overseas Filipinos

NARRATIVE REPORT 15 January 2022

ACTIONS TAKEN: Management of Returning Overseas Filipinos (MROF)

The Task Group on Management of Returning Overseas Filipinos (TG-MROF) was created by the National Incident Command-National Task Force COVID 19 to solely cater to the medical and social needs of Returning Overseas Filipinos (ROFs). The TG-MROF in coordination with various government agencies, private entities, and other task groups created to response with the prevailing crisis, regional task units, and local government agencies that are task to facilitate the safe return of the ROFs back to their home provinces.

Members: DND, DOTr, DOLE, DILG, DFA, DOT, DSWD, DOH, OCD, OWWA, BOQ, CAAP, MARINA, PCG, PNP and AFP

ARRIVALS: As of 14 January 2022, a total of <u>2,020,587</u> **Returning Overseas Filipinos (ROFs)** arrived at the NAIA Terminals 1, 2, and 3, Clark International Airport, Mactan-Cebu International Airport, Laoag International Airport, South Harbor, Subic, Bataan, Zamboanga, and Batangas Port. Of which, a total of <u>1,544,396</u> are **OFWs** (<u>912,078</u> are **land-based** and <u>632,318</u> are **sea-based**) and <u>470,635</u> are **non-OFWs**.

A total of 5,556 deceased ROFs had arrived in the country from 07 July 2020 – 15 January 2022. Of which, 633 died due to COVID-19.

QUARANTINE: As of 14 January 2022, a total of <u>26,880</u> ROFs were confirmed positive with COVID-19. Of which, <u>877</u> are admitted at <u>11</u> quarantine facilities, <u>25,975</u> were able to recover and <u>28</u> died.

OSS-MROF BALIK PROBINSYA AND UWIAN NA PROGRAM: As of 14 January 2022, a total of <u>959,800</u> ROFs were assisted back to their home provinces. Of which, <u>379,318</u> were assisted by land, <u>484,390</u> by air, and <u>96,092</u> by sea.

OWWA COVID-19 RELATED ASSISTANCE TO OFWs: From March 2020 to 10 October, 2021, a total of **<u>829,067</u>** OFWs were assisted by OWWA on their "Returned to Home Regions" program and **<u>801,037</u>** OFWs are also assisted through "OFW Kalinga" program.

RETURNING FILIPINOS (REFs) from SABAH: As of 22 May 2021, a total of <u>3,289</u> REFs from Sabah had arrived in the country. While as of 21 June 2021, a total of <u>4,683</u> remaining Filipinos are still in Sabah for transfer.

TRAVEL BANNED COUNTRIES: As of 13 December 2021, the IATF approved the imposition of travel restriction on 14 countries by placing it under the Red List while 32 countries were listed under Green List effective from January 15, 2022 until January 31, 2022.

Prepared by:

Reviewed by:

(SGD) ARIANNE JEWEL G. PEROLA Duty Staff (SGD) MR MARVIN T. MANZANO Officer, TG MROF Coordination Center

Approved by:

(SGD) DIR. BERNARDO RAFAELITO R. ALEJANDRO IV, CESO IV, MNSA Head, TG MROF Coordination Center