

# REPUBLIC OF THE PHILIPPINES

# NATIONAL DISASTER RISK REDUCTION AND MANAGEMENT COUNCIL

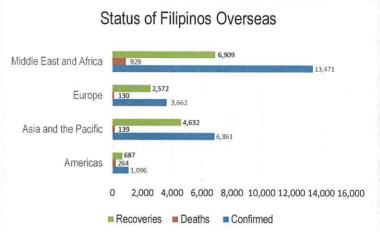
National Disaster Risk Reduction and Management Center, Camp Aguinaldo, Quezon City, Philippines

# NATIONAL TASK FORCE **CORONAVIRUS DISEASE-2019** SITUATIONAL REPORT NO. 693

Issued on 1200H, 23 February 2022 Report Coverage: 22 February 2022

## GLOBAL SITUATION

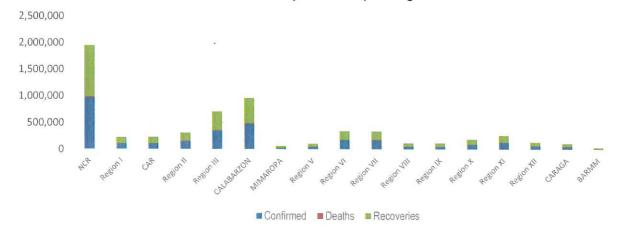




# PHILIPPINE SITUATION

	TOTAL	NEW	REMARKS
TOTAL CASES	3,655,709	+1,534	
ACTIVE CASES	55,449		1.5 % Positivity Rate
DEATHS	55,977	+201	1.53 % Case Fatality Rate
RECOVERIES	3,544,283	+2,729	97 % Case Recovery Rate

## Summary of Cases per Region



# P-D-I-T-R STRATEGY

With reference to the National Action Plan (NAP) for COVID-19, the National Task Force is intensifying efforts to PREVENT the spread of the COVID-19, TEST individuals, and communities, ISOLATE those that are identified to be confirmed cases, TREAT and provide with appropriate health care, and REINTEGRATE them back to the community.

### DETECT

DETECT entails active screening of those presenting with signs and symptoms of COVID-19 in the community as well as other disease surveillance activities. For this purpose, contact tracing teams have been organized and provided with appropriate training. Summary is as follows:



The overall results of contact tracing are summarized as follows:



Data as of 21 February 2022

Also, part of DETECT strategy is the enhancement of the COVID-19 testing capacities of the country. For this purpose, testing laboratories are setup and provided with appropriate licensing. The summary is as follows:

329	19
Licensed RT-PCR and GeneXpert Laboratories	Laboratories with Ongoing Licensing Applications

The overall testing results is summarized as follows:

	TOTAL	NEW
TESTS CONDUCTED	28,070,810	+29,407
UNIQUE INDIVIDUALS TESTED	26,421,779	+23,552
POSITIVITY RATE	14.9	%

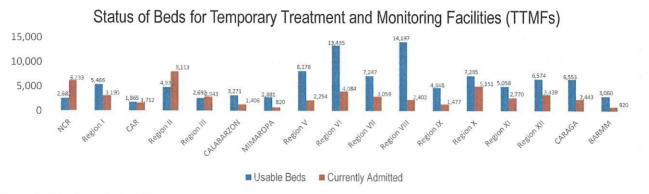
Source: COVID-19 Tracker as of 22 February 2022 (https://doh.gov.ph/covid19tracker)

To aid in the testing efforts, Mega Swabbing Sites have been established. The outputs of the Mega Swabbing Sites are as follows:

	TOTAL	NEW
ACT MOBILE TEAM	436,674	[-
MOA ARENA	411,986	[-
NINOY AQUINO STADIUM	455,432	[-
PHILIPPINE SPORTS ARENA	624,910	- [ -

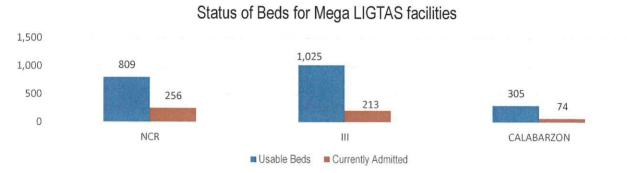
## **ISOLATE**

Isolate involves implementation of measures to separate those identified as exposed and confirmed cases and provide medical interventions to further prevent the spread of the disease. This strategy involves setting up of Temporary Treatment and Monitoring Facilities (TTMFs). The summary of TTMFs established is as follows:



Source: DOH as of 07 September 2021

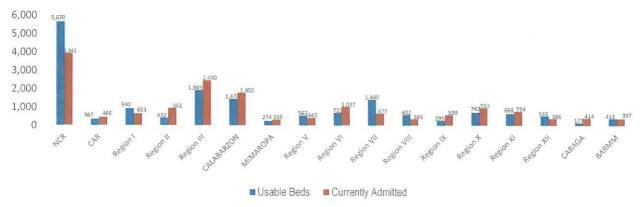
Aside from the TTMFs, Mega LIGTAS facilities have also been established. The summary of occupancies for the Mega LIGTAS facilities is as follows:



Source: DOH as of 15 October 2021

### TREAT

For the TREAT strategy, One Hospital Command has been established to facilitate a centralized referral system. Further, wards, isolation, and intensive care units are in operation to provide treatment services for COVID-19 positives. The occupancy rate for all beds dedicated to COVID-19 (Ward, Isolation, Intensive Care) among reporting hospitals is summarized as follows.



Source: DOH as of 07 September 2021

# **DONATIONS MONITORING**

In terms of resources, the following is the summary of total domestic and international donations received by the Philippine government, particularly various medical supplies, monitored by OCD in compliance with the Administrative Order No. 27, s. 2020, signed by the President of the Philippines on 31 March 2020.

12,657 635

Total Domestic Donations Total International Donations

# MANAGEMENT OF RETURNING OVERSEAS FILIPINOS

Returning Overseas Filipinos are provided with assistance by facilitating their arrival from different points of origin abroad until their return to their respective homes, and attend to their medical and social needs, in order to give them comfort, ensure their safety, and prevent the spread of COVID-19. The following is the summary of ROFs

2,226,547

**Total ROFs Arrivals** 

1,007,712

**Total Hatid Probinsya Services Provided** 

For the Chairperson, NDR/RMC:

UNDERSECRETARY RICARDO B JALAD

Executive Director, NDRRMC and Administrator, OCD

REFERENCES: Reports from

World Health Organization

Office of Civil Defense

Department of Health

Department of the Interior and Local Government

Department of Foreign Affairs

ANNEXES:

Breakdown of Returning Overseas Filipinos Breakdown of Resource Management and Logistics

NOTE:

Other reports are available upon request



# Republic of the Philippines INTER-AGENCY TASK FORCE FOR THE MANAGEMENT OF EMERGING INFECTIOUS DISEASE NATIONAL TASK FORCE - COVID 19



# Task Group on Management of Returning Overseas Filipinos

**Summary Report** 

22 February 2022

2,226,547

OFWs 1,671,023

LAND-BASED 994,114

SEA-BASED 676,909

NON-OFWs

549,699

**DECEASED OFs** 

5,825

OSS-MROF BALIK PROBINSYA AND UWIAN NA PROGRAM

TOTAL ASSISTED ROFs: 1,007,712

AIR SEA LAND 96,092 397,500

OWWA COVID-19 RELATED
ASSISTANCE TO OFWs

RETURNED TO HOME REGIONS : 802,538

**OFW KALINGA: 829,067** 

TOTAL NO. OF RETURNING FILIPINOS FROM

**SABAH** 

3,289

# **HEALTH STATUS of ROFs**





#### Republic of the Philippines INTER-AGENCY TASK FORCE FOR THE MANAGEMENT OF EMERGING INFECTIOUS DISEASE

#### NATIONAL TASK FORCE AGAINST COVID-19



#### Task Group on Management of Returning Overseas Filipinos

#### TG-MROF Daily Operational Report as of 22 February 2022

	TOTAL ARRIVAL ON AIRPORTS: 2,148,916																
BOF.	Term	NINOY AQ		RNATIONAL		ninal 3	INTERN	ARK ATIONAL PORT	INTERN	AN-CEBU ATIONAL PORT	LAOAG AIRPORT	DAVAO AIRPORT	SUBIC AIRPORT	BOHOL- PANGLAO AIRPORT	GRAND TO	TAL ARRIVAL	
ROFs	(23 Apr. 21 Febru	il 2020 - ary 2022)		ril 2020 - lary 2022)	(08 Jul	y 2020 - ary 2022)	(05 Jur	ne 2020 - lary 2022)	(28 Jul	ne 2020 - uary 2022	(18 June - 21 Feb. 2022)	(27 June - 21 Feb. 2022)	(18 June - 21 Feb. 2022)	(Nov. 18 - 21 Feb. 2022)	OF	ROFs	
	Now	Cumulative	Now	Cumulative	Now	Cumulative	Now	Cumulative	Now	Cumulative	Cumulative	Cumulative	Cumulative	Cumulative	Now	Cumulative	
SUBTOTAL	1,698	534,364	1,680	668,980	2,376	476,273	594	231,938	349	196,482	405	17,634	22,621	219	6,697	2,226,547	
OFWs	1,074	444,214	622	415,221	1,590	343,442	500	207,168	320	153,561	381	13,626	21,439	219	4,106	1,671,023	
Land-based	961	335,483	302	248,036	1,236	195,108	250	116,022	127	66,340	352	12,708	19,911	154	2,876	994,114	
Sea-based	113	108,731	320	167,185	354	148,334	250	91,146	193	87,221	29	918	1,528	11	1,230	676,909	
NON-OFWs	624	90,150	1,058	253,759	786	132,831	94	24,770	29	42,921	24	4,008	1,182	54	2,591	549,699	
Deceased OFs	0	5,825													0	5,825	
				TOTAL	L ARRIVA	L ON SEA	PORTS:	71,806									
ROFs	MAI	NILA	CEBU		CEBU		SUBIC BATAAN		ΓΑΑΝ		I-TAWI/ BOANGA	DA	VAO	BATA	NGAS		
	Now	Cumulative	Now	Cumulative	Now	Cumulative	Now	Cumulative	Now	Cumulative	Now	Cumulative	Now	Cumulative			
SUBTOTAL	0	64,517	0	979	0	1,327	0	1,276	0	3,289	0	101	0	317			
OFWs	0	64,517	0	979	0	1,327	0	1,276	0	3,289	0	101	0	317			
Sea-based	0	64,517	0	979	0	1,327	0	1,276	0	3,289	0	101	0	317			

Sources: 1) OSS Report dated 21 February 2022, 2) BOQ Report No. 643 dated 22 February 2022, 3) BOQ Human Remains Report No. 586 dated 22 February 2022, and 4) OCD BARMM Report dated 22 May 2021.

#### QUARANTINE

ROFS IN TREATMENT AND MONITORING FACILITIES											
No. of QFs	Admitted		Recovered Dea		aths						
11	Now	Cumulative	Now	Cumulative	Now	Cumulative	Now	Cumulative			
11	31	31,888	0	188	19	31,671	0	29			

Source: 1) BOQ Report No. 643 dated 22 February 2022. (Note: Figures from previous reports may differ due to data verification process.)

#### OSS-MROF BALIK PROBINSYA & UWIAN NA PROGRAM ( May 25, 2020 - February 21, 2022)

ROFs	MODE				
ASSISTED	Air (NAIA T2)	Land (PITX)	Sea (N. Harbor)	GRAND TOTAL	
THRU THEIR	Cumulative	Cumulative	Cumulative		
DESTINATION	514,120	397,500	96,092	1,007,712	

#### RETURNING FILIPINOS FROM SABAH

TOTAL NO 05 D	ETURNING FILIPINOS	
FRO	3,289	
First Batch	July 5, 2020	395
Second Batch	July 29, 2020	394
Third Batch	August 13, 2020	400
Fourth Batch	August 28, 2020	379
Fifth Batch	September 24, 2020	400
Sixth Batch	November 12, 2020	151
Seventh Batch	December 13-20, 2020	Failed deportation due to force majeure
Eighth Batch	March 7, 2021	316
Ninth Batch	April 17, 2021	358
Tenth Batch	May 22, 2021	496

# OWWA COVID-19 RELATED ASSISTANCE TO OFWs (March 2020 - November 2021)

Returned to Home Regions	802,538
OFW Kalinga	829,067

Source: 1) OWWA Monitoring Report dated November 2021.

#### REMAINS OF DECEASED OFs

COU	CAUSE OF DEATH			
COUNTRY	NOW	CUMULATIVE	CUM	ULATIVE
TOTAL	0	5,825		5,825
Saudi Arabia	0	798	COVID-19	634
USA	0	287	COVID-19	634
United Arab Emirates	0	149	NON	5.191
Qatar	0	67	COVID-19	5,191
Kuwait	0	51		
Othors	۸	1 172		

Prepared by: Reviewed by: Approved by:

> (SGD) MARVIN T MANZANO, MDRM
> Officer, TG MROF Coordination Center ARIANNE JEWEL G. PEROLA **Duty Staff**

(SGD) DIR. BERNARDO RAFAELITO R ALEJANDRO IV, CESO IV, MNSA Head, TG MROF Coordination Center

# Republic of the Philippines Inter-Agency Task Force FOR THE MANAGEMENT OF EMERGENCY INFECTIOUS DISEASE NATIONAL TASK FORCE COVID-19

#### Task Group on Management of Returning Overseas Filipinos

# NARRATIVE REPORT 22 February 2022

ACTIONS TAKEN: Management of Returning Overseas Filipinos (MROF)

The Task Group on Management of Returning Overseas Filipinos (TG-MROF) was created by the National Incident Command-National Task Force COVID 19 to solely cater to the medical and social needs of Returning Overseas Filipinos (ROFs). The TG-MROF in coordination with various government agencies, private entities, and other task groups created to response with the prevailing crisis, regional task units, and local government agencies that are task to facilitate the safe return of the ROFs back to their home provinces.

**Members:** DND, DOTr, DOLE, DILG, DFA, DOT, DSWD, DOH, OCD, OWWA, BOQ, CAAP, MARINA, PCG, PNP and AFP

ARRIVALS: As of 21 February 2022, a total of <u>2,226,547</u> Returning Overseas Filipinos (ROFs) arrived at the NAIA Terminals 1, 2, and 3, Clark International Airport, Mactan-Cebu International Airport, Laoag International Airport, South Harbor, Subic, Bataan, Zamboanga, and Batangas Port. Of which, a total of <u>1,671,023</u> are OFWs (994,114 are land-based and 676,909 are sea-based) and <u>549,699</u> are non-OFWs.

A total of <u>5,825</u> **deceased ROFs** had arrived in the country from 07 July 2020 – 22 February 2022. Of which, **634** died due to COVID-19.

**QUARANTINE**: As of 22 February 2022, a total of <u>31,888</u> ROFs were confirmed positive with COVID-19. Of which, <u>188</u> are admitted at <u>11</u> guarantine facilities, <u>31,671</u> were able to recover and <u>29</u> died.

OSS-MROF BALIK PROBINSYA AND UWIAN NA PROGRAM: As of 21 February 2022, a total of <u>1,007,712</u> ROFs were assisted back to their home provinces. Of which, <u>397,500</u> were assisted by land, <u>514,120</u> by air, and <u>96,092</u> by sea

**OWWA COVID-19 RELATED ASSISTANCE TO OFWs**: From March 2020 to 10 October, 2021, a total of **829,067** OFWs were assisted by OWWA on their "Returned to Home Regions" program and **801,037** OFWs are also assisted through "OFW Kalinga" program.

**RETURNING FILIPINOS (REFs) from SABAH:** As of 22 May 2021, a total of <u>3,289</u> REFs from Sabah had arrived in the country. While as of 21 June 2021, a total of <u>4,683</u> remaining Filipinos are still in Sabah for transfer.

Prepared by: Reviewed by:

(SGD)
ARIANNE JEWEL G. PEROLA
Duty Staff

(SGD)
MR MARVIN T. MANZANO
Officer, TG MROF Coordination Center

Approved by:

(SGD)

DIR. BERNARDO RAFAELITO R. ALEJANDRO IV, CESO IV, MNSA

Head, TG MROF Coordination Center