

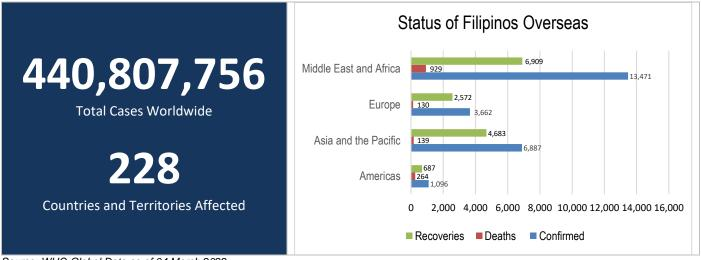
REPUBLIC OF THE PHILIPPINES NATIONAL DISASTER RISK REDUCTION AND MANAGEMENT COUNCIL

National Disaster Risk Reduction and Management Center, Camp Aguinaldo, Quezon City, Philippines

NATIONAL TASK FORCE CORONAVIRUS DISEASE-2019 SITUATIONAL REPORT NO. 704

Issued on 1200H, 06 March 2022 Report Coverage: 05 March 2022

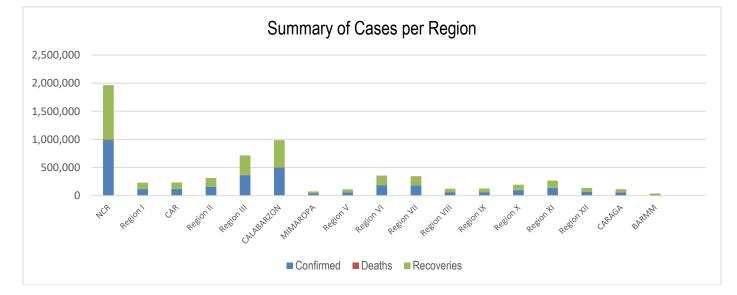
GLOBAL SITUATION



Source: WHO Global Data as of 04 March 2022

PHILIPPINE SITUATION

	TOTAL	NEW	REMARKS
TOTAL CASES	3,667,542	+870	
Active Cases	49,793		1.3% Positivity Rate
DEATHS	57,023	+144	1.55% Case Fatality Rate
RECOVERIES	3,561,726	+1,433	97.1% Case Recovery Rate



P-D-I-T-R STRATEGY

With reference to the National Action Plan (NAP) for COVID-19, the National Task Force is intensifying efforts to PREVENT the spread of the COVID-19, TEST individuals, and communities, ISOLATE those that are identified to be confirmed cases, TREAT and provide with appropriate health care, and REINTEGRATE them back to the community.

DETECT

DETECT entails active screening of those presenting with signs and symptoms of COVID-19 in the community as well as other disease surveillance activities. For this purpose, contact tracing teams have been organized and provided with appropriate training. Summary is as follows:



The overall results of contact tracing are summarized as follows:

1:5	98%
Case: Close Contacts Ratio	Close Contacts Listed, Traced, and Assessed within 24 hours

Data as of 05 March 2022

Also, part of DETECT strategy is the enhancement of the COVID-19 testing capacities of the country. For this purpose, testing laboratories are setup and provided with appropriate licensing. The summary is as follows:

331	19
Licensed RT-PCR and GeneXpert Laboratories	Laboratories with Ongoing Licensing Applications

The overall testing results is summarized as follows:

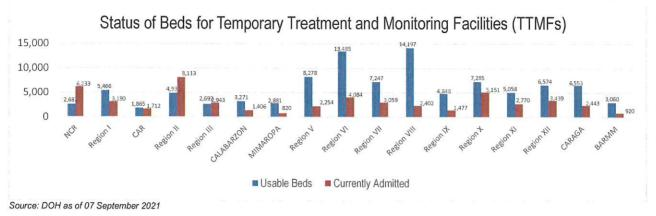
	TOTAL	NEW
TESTS CONDUCTED	28,362,486	+22,234
UNIQUE INDIVIDUALS TESTED	26,697,378	+20,967
POSITIVITY RATE	14.7%	

To aid in the testing efforts, Mega Swabbing Sites have been established. The outputs of the Mega Swabbing Sites are as follows:

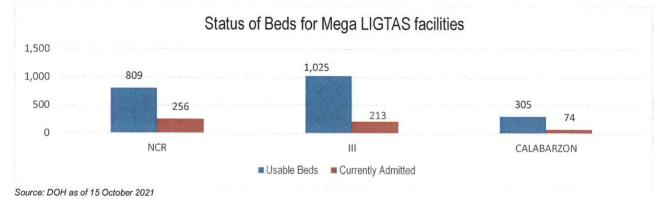
	TOTAL	NEW
ACT MOBILE TEAM	436,674	-
MOA ARENA	411,986	-
NINOY AQUINO STADIUM	455,432] -
PHILIPPINE SPORTS ARENA	624,910	-

ISOLATE

Isolate involves implementation of measures to separate those identified as exposed and confirmed cases and provide medical interventions to further prevent the spread of the disease. This strategy involves setting up of Temporary Treatment and Monitoring Facilities (TTMFs). The summary of TTMFs established is as follows:

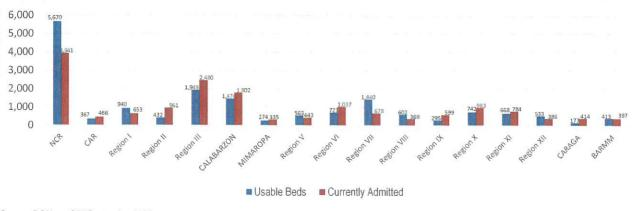


Aside from the TTMFs, Mega LIGTAS facilities have also been established. The summary of occupancies for the Mega LIGTAS facilities is as follows:



TREAT

For the TREAT strategy, One Hospital Command has been established to facilitate a centralized referral system. Further, wards, isolation, and intensive care units are in operation to provide treatment services for COVID-19 positives. The occupancy rate for all beds dedicated to COVID-19 (Ward, Isolation, Intensive Care) among reporting hospitals is summarized as follows.



Source: DOH as of 07 September 2021

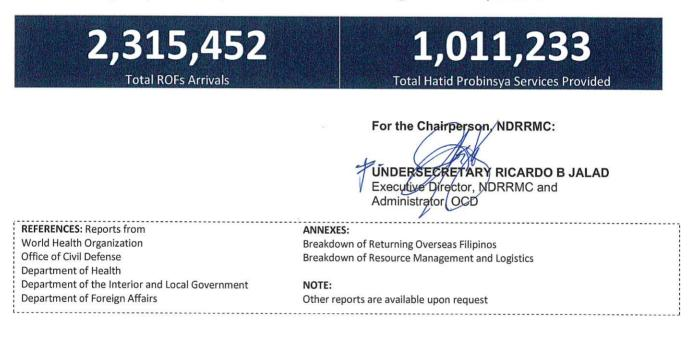
DONATIONS MONITORING

In terms of resources, the following is the summary of total domestic and international donations received by the Philippine government, particularly various medical supplies, monitored by OCD in compliance with the Administrative Order No. 27, s. 2020, signed by the President of the Philippines on 31 March 2020.



MANAGEMENT OF RETURNING OVERSEAS FILIPINOS

Returning Overseas Filipinos are provided with assistance by facilitating their arrival from different points of origin abroad until their return to their respective homes, and attend to their medical and social needs, in order to give them comfort, ensure their safety, and prevent the spread of COVID-19. The following is the summary of ROFs





Republic of the Philippines INTER-AGENCY TASK FORCE FOR THE MANAGEMENT OF EMERGING INFECTIOUS DISEASE NATIONAL TASK FORCE - COVID-19 TASK GROUP RESOURCE MANAGEMENT AND LOGISTICS



Situation Report As of 02 March 2022

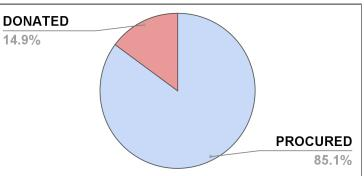
I. DOH-OCD DISTRIBUTION OF SUPPLIES

PARTICULARS	DISPATCHED (PROCURED)	DISPATCHED (DONATED)	DISPATCHED (TOTAL)
Protective Gown	5,509,879	181,635	5,691,514
Protective Suit (Clothing)	5,969,794	213,305	6,183,099
Masks (Surgical)	23,357,079	8,417,576	31,774,655
Head Cover	5,952,274	35,250	5,987,524
Shoe Cover	6,321,149	82,620	6,403,769
Gloves (Surgical)	14,307,812	1,175,900	15,483,712
Goggles	1,050,811	284,498	1,335,309
Masks (N95)	6,224,329	432,025	6,656,354
Masks (KN95)	2,986,742	793,648	3,780,390
Face Shield	4,797,169	453,907	5,251,076
Non-Invasive Ventilator	0	30	30
Alcohol (500ml)	12,608	46,832	59,440

Most distributed medical supply (Procured)	Surgical Mask (23,357,079) pieces
Most distributed medical supply (Donated)	Surgical Mask (8,417,576) pieces
Average Dispatch Percentage (Combined)	96.57%

II. SUMMARY OF PROCURED AND DONATED ITEMS

Total Items Dispatched	114,554,273 individual pieces
Total Procured Items Dispatched	97,467,814 individual pieces
Total Donated	17,086,459 individual
Items Dispatched	pieces

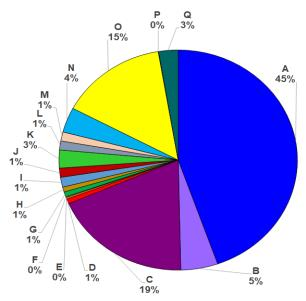


III. STATUS OF PROCURED COVID-19 ANTIGEN KITS

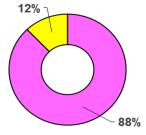
BATCH	TOTAL PROCURED	TOTAL DISPATCHED	BALANCE
	E00.000	500,000	0
BATCH 1 (ABBOTT)	500,000	100.00%	0.00%
	F0 000	50,000	0
BATCH 2 (SD BIOSENSOR)	50,000	100.00%	0.00%
	15 500	15,500	0
BATCH 3 (RAPIGEN)	15,500	100.00%	0.00%

IV. DONATIONS MONITORING (as of 20 April 2021)

A. F	inancial Donations Rece	P 16,901,934.27	
в	ANONYMOUS	P 1,903,100.00	
С	BJMP	P 7,151,337.94	
D	DBM	P 273,170.00	
E	DENR	P 88,500.00	
F	DILG	P 45,000.00	
G	DOE	P 273,165.10	
н	DOJ	P 273,165.00	
1	MALACAÑANG	P 546,330.20	
J	MMDA	P 510,000.00	
к	NICA	P 1,000,000.00	
L	NSC	P 500,000.00	
М	OCD	P 499,700.00	
N	PHILIPPINE MARINE	P 1,390,350.00	
0	PHILIPPINE NAVY	P 5,506,950.00	
Р	PRIVATE DONATIONS	P 15,000.00	
Q	TRANSGLOBAL CONSOLIDATIONS	P 1,000,000.00	
MEST	MESTIC CASH DONATIONS RECEIVED BY OCD		
рнр 37,877,702.51			



B. Summary of Utilization for Cash Donations (as of 20 April 2021)



Total Cash Donations Received by OCD	Php 37,877.702.51
Cash Donations Utilized	Php 33,279,155.13
Funds Available	Php 4,583,547.38

C. Donations Summary

	DOMESTIC DONATION	INTERNATIONAL DONATION	GRAND TOTAL
MEDICAL SUPPLIES AND EQUIPMENT	8743	561	9304
WATER AND FOOD ITEMS	1990	4	1994
NON-FOOD ITEMS	1404	32	1436
SERVICES	165	6	171
CASH	166	-	166
VARIOUS DONATIONS	137	24	161
OTHERS	37	-	37
VACCINES	12	8	20
RENTALS	3	-	3
Total	12657	635	13292

Prepared by:

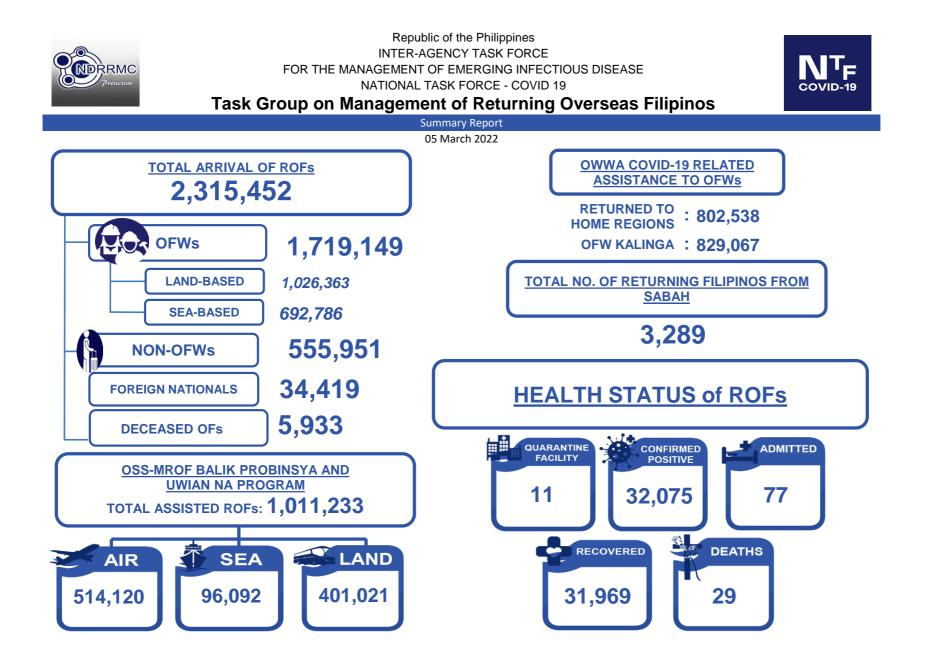
GERRY JONES M BASILIO Duty Staff

Reviewed by

1. , JOSE ANGELO'A MANGAOANG Officer-on-duty

DIRECTOR BERNARDO RAFAELITO R ALEJANDRO IV, CESO IV, MNSA Head, Task Group Resource Management and Logistics

Approved by:





Republic of the Philippines INTER-AGENCY TASK FORCE FOR THE MANAGEMENT OF EMERGING INFECTIOUS DISEASE NATIONAL TASK FORCE AGAINST COVID-19 Task Group on Management of Returning Overseas Filipinos



TG-MROF Daily Operational Report as of 05 March 2022

ARRIVA	LS															
	TOTAL ARRIVAL ON AIRPORTS: 2,236,435															
ROFs	NINOY AQUINO INTERNATIONAL AIRPORT							-	AN-CEBU LAOAG		DAVAO	SUBIC	BOHOL- PANGLAO			
	Terminal 1		Terminal 2 T		Tern	erminal 3 AIR		PORT		PORT	AIRPORT	AIRPORT	AIRPORT	AIRPORT		AL ARRIVAL OF
	(23 April 2020 - 04 March 2022)		(23 April 2020 - 04 March 2022)		(08 July 2020 - 04 March 2022)		(05 June 2020 - 04 March 2022)		(28 June 2020 - 04 March 2022		(18 June - 04 March 2022)	(27 June - 04 March 2022)	(18 June - 04 March 2022)	(Nov. 18 - 04 Mar. 2022)		NOF S
	Now	Cumulative	Now	Cumulative	Now	Cumulative	Now	Cumulative	Now	Cumulative	Cumulative	Cumulative	Cumulative	Cumulative	Now	Cumulative
SUBTOTAL	1,889	553,851	2,532	689,136	3,249	510,236	729	239,174	840	202,258	405	18,348	22,808	219	7,549	2,315,452
OFWs	1,085	456,280	492	420,692	2,094	363,885	557	212,437	331	156,744	381	13,970	21,511	219	5,286	1,719,149
Land-based	882	345,872	347	251,280	1,419	208,188	391	119,446	196	67,983	352	13,052	20,036	154	3,235	1,026,363
Sea-based	203	110,408	145	169,412	675	155,697	166	92,991	135	88,761	29	918	1,475	11	2,051	692,786
NON-OFWs	208	90,401	1,038	257,974	662	134,206	89	25,021	226	42,963	24	4,011	1,297	54	2,223	555,951
Foreign Nationals	596	7,170	1,002	10,470	493	12,145	83	1,716	283	2,551	0	367	0	0		34,419
Deceased OFs	40	5,933													40	5,933
	TOTAL ARRIVAL ON SEAPORTS: 73,084															
ROFs	DFs MANILA CEBU				SUBIC BATAAN		TAWI-TAWI/ ZAMBOANGA DAVAO		/AO	BATANGAS						
	Now	Cumulative	Now	Cumulative	Now	Cumulative	Now	Cumulative	Now	Cumulative	Now	Cumulative	Now	Cumulative		
SUBTOTAL	727	65,745	0	990	0	1,344	0	1,301	0	3,289	0	98	0	317		
OFWs	727	65,745	0	990	0	1,344	0	1,301	0	3,289	0	98	0	317		
Sea-based	727	65,745	0	990	0	1,344	0	1,301	0	3,289	0	98	0	317		

Sources: 1) OSS Report dated 04 March 2022, 2) BOQ Report No. 655 dated 06 March 2022, 3) BOQ Human Remains Report No. 588 dated 06 March 2022, and 4) OCD BARMM Report dated 22 May 2021.

QUARANTINE

ROFs IN TREATMENT AND MONITORING FACILITIES									
No. of QFs Confirmed Positive Admitted Recovered De							aths		
11	Now	Cumulative	Now	Cumulative	Now	Cumulative	Now	Cumulative	
9 32,075 5 77 3 31,969 0 29									
Source: 1) BOQ Report No. 654 dated 05 March 2022. (Note: Figures from previous reports may differ due to data verification process.)									

	OSS-MROF BALIK PROBINSYA & UWIAN NA PROGRAM (May 25, 2020 - February 25, 2022)							
ROFs ASSISTED	MODI Air (NAIA T2)	GRAND TOTAL						
THRU THEIR DESTINATION	Cumulative	Land (PITX) Cumulative	Sea (N. Harbor) Cumulative	ORAND TOTAL				
220110101	514,120	401,021	96,092	1,011,233				

Sources: 1) OSS Report as of 04 March 2022, 2) PITX Report (Uwian Na Program) dated 06 March 2022 and "DOTr (Hatid TL Report dated 14 May 2021. "Data starting from June 2 includes LSI and APOR. (Note: Figures from previous reports may differ due to data verification process.)

RETURNING FILIPINOS FROM SABAH

TOTAL NO. OF R	3,289			
First Batch	July 5, 2020	395		
Second Batch	July 29, 2020	394		
Third Batch	August 13, 2020	400		
Fourth Batch	August 28, 2020	379		
Fifth Batch	September 24, 2020	400		
Sixth Batch	November 12, 2020	151		
Seventh Batch	December 13-20, 2020	Failed deportation due to force majeure		
Eighth Batch	March 7, 2021	316		
Ninth Batch	April 17, 2021	358		
Tenth Batch	May 22, 2021	496		

Source: 1) OCD BARMM Report dated 22 May 2021. (Note: Figures from previous reports may differ due to data verification process.)

Prepared by:

Reviewed by:

Approved by:

(SGD) SHARMAIN B. TUYAY Duty Staff (SGD) MARVIN T MANZANO, MDRM Officer, TG MROF Coordination Center

 OWWA COVID-19 RELATED ASSISTANCE TO OFWs (March 2020 - November 2021)

 Returned to Home Regions
 802,538

 OFW Kalinga
 829,067

Source: 1) OWWA Monitoring Report dated November 2021.

REMAINS OF DECEASED OFs

COU	INTRY OF OF	RIGIN	CAUSE OF DEATH		
COUNTRY	NOW	CUMULATIVE	CUMULATIVE		
TOTAL	40	5,933		5,933	
Saudi Arabia	0	798	COVID-19	634	
USA	0	287	COVID-19	034	
United Arab Emirates	0	149	NON	5 000	
Qatar	0	67	COVID-19	5,299	
Kuwait	0	51			
Others	40	4.581			

Source: 1) BOQ Human Remains Report No. 594 dated 02 March 2022. (Note: Figures from previous reports may differ due to data verification process.)

> (SGD) DIR. BERNARDO RAFAELITO R ALEJANDRO IV, CESO IV, MNSA Head, TG MROF Coordination Center

Republic of the Philippines Inter-Agency Task Force FOR THE MANAGEMENT OF EMERGENCY INFECTIOUS DISEASE NATIONAL TASK FORCE COVID-19 Task Group on Management of Returning Overseas Filipinos

NARRATIVE REPORT 05 March 2022

ACTIONS TAKEN: Management of Returning Overseas Filipinos (MROF)

The Task Group on Management of Returning Overseas Filipinos (TG-MROF) was created by the National Incident Command-National Task Force COVID 19 to solely cater to the medical and social needs of Returning Overseas Filipinos (ROFs). The TG-MROF in coordination with various government agencies, private entities, and other task groups created to response with the prevailing crisis, regional task units, and local government agencies that are task to facilitate the safe return of the ROFs back to their home provinces.

Members: DND, DOTr, DOLE, DILG, DFA, DOT, DSWD, DOH, OCD, OWWA, BOQ, CAAP, MARINA, PCG, PNP and AFP

ARRIVALS: As of 04 March 2022, a total of <u>2,315,452</u> **Returning Overseas Filipinos (ROFs)** arrived at the NAIA Terminals 1, 2, and 3, Clark International Airport, Mactan-Cebu International Airport, Laoag International Airport, South Harbor, Subic, Bataan, Zamboanga, and Batangas Port. Of which, a total of <u>1,719,149</u> are **OFWs** (<u>1,026,363</u> are **land-based** and <u>692,786</u> are **sea-based**) and <u>555,951</u> are **non-OFWs** including <u>34,419</u> **Foreign Nationals**.

A total of <u>5,933</u> deceased ROFs had arrived in the country from 07 July 2020 – 05 March 2022. Of which, <u>634</u> died due to COVID-19.

QUARANTINE: As of 06 March 2022, a total of <u>32,075</u> ROFs were confirmed positive with COVID-19. Of which, <u>77</u> are admitted at <u>11</u> quarantine facilities, <u>31,969</u> were able to recover and <u>29</u> died.

OSS-MROF BALIK PROBINSYA AND UWIAN NA PROGRAM: As of 28 February 2022, a total of <u>1,011,233</u> ROFs were assisted back to their home provinces. Of which, <u>401,021</u> were assisted by land, <u>514,120</u> by air, and <u>96,092</u> by sea

OWWA COVID-19 RELATED ASSISTANCE TO OFWs: From March 2020 to 10 October, 2021, a total of **829,067** OFWs were assisted by OWWA on their "Returned to Home Regions" program and **801,037** OFWs are also assisted through "OFW Kalinga" program.

RETURNING FILIPINOS (REFs) from SABAH: As of 22 May 2021, a total of <u>3,289</u> REFs from Sabah had arrived in the country. While as of 21 June 2021, a total of <u>4,683</u> remaining Filipinos are still in Sabah for transfer.

Prepared by:

(SGD)

SHARMAIN B. TUYAY

Duty Staff

Reviewed by:

(SGD) MR MARVIN T. MANZANO Officer, TG MROF Coordination Center

Approved by:

(SGD) DIR. BERNARDO RAFAELITO R. ALEJANDRO IV, CESO IV, MNSA Head, TG MROF Coordination Center