

### REPUBLIC OF THE PHILIPPINES

## NATIONAL DISASTER RISK REDUCTION AND MANAGEMENT COUNCIL

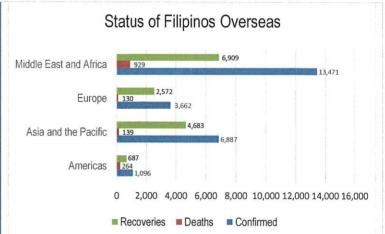
National Disaster Risk Reduction and Management Center, Camp Aguinaldo, Quezon City, Philippines

# NATIONAL TASK FORCE CORONAVIRUS DISEASE-2019 SITUATIONAL REPORT NO. 705

Issued on 1200H, 07 March 2022 Report Coverage: 06 March 2022

### **GLOBAL SITUATION**





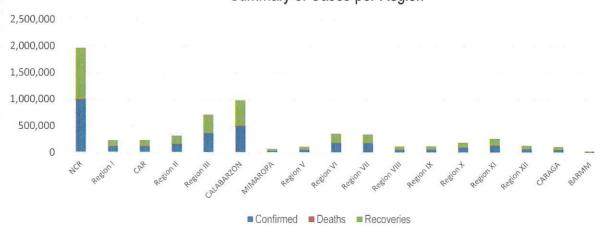
Source: WHO Global Data as of 04 March 2022

### PHILIPPINE SITUATION

	TOTAL	NEW	REMARKS
TOTAL CASES	3,668,268	+733	
ACTIVE CASES	48,437		
DEATHS	57,066		1.6% Case Fatality Rate
RECOVERIES	3,562,765		97.1% Case Recovery Rate

Source: National COVID-19 Case Bulletin 07 March 2022

### Summary of Cases per Region



### P-D-I-T-R STRATEGY

With reference to the National Action Plan (NAP) for COVID-19, the National Task Force is intensifying efforts to PREVENT the spread of the COVID-19, TEST individuals, and communities, ISOLATE those that are identified to be confirmed cases, TREAT and provide with appropriate health care, and REINTEGRATE them back to the community.

### DETECT

DETECT entails active screening of those presenting with signs and symptoms of COVID-19 in the community as well as other disease surveillance activities. For this purpose, contact tracing teams have been organized and provided with appropriate training. Summary is as follows:



The overall results of contact tracing are summarized as follows:



Data as of 05 March 2022

Also, part of DETECT strategy is the enhancement of the COVID-19 testing capacities of the country. For this purpose, testing laboratories are setup and provided with appropriate licensing. The summary is as follows:

331	19
Licensed RT-PCR and GeneXpert Laboratories	Laboratories with Ongoing Licensing Applications

The overall testing results is summarized as follows:

	TOTAL	NEW			
TESTS CONDUCTED	28,378,486	+16,518			
UNIQUE INDIVIDUALS TESTED	26,712,972	+15,873			
POSITIVITY RATE	14.7%				

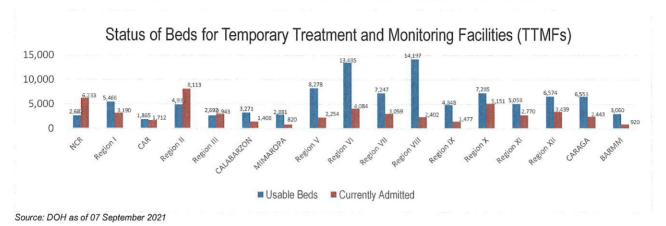
Source: COVID-19 Tracker as of 04 March 2022 (https://doh.gov.ph/covid19tracker)

To aid in the testing efforts, Mega Swabbing Sites have been established. The outputs of the Mega Swabbing Sites are as follows:

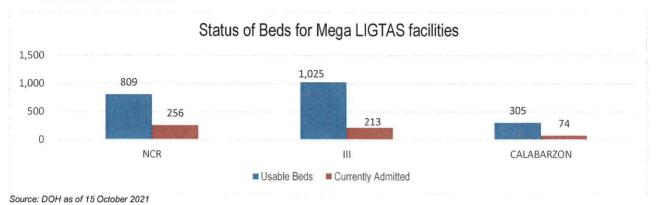
	TOTAL	NEW
ACT MOBILE TEAM	436,674	1 -
MOA ARENA	411,986	1 -
NINOY AQUINO STADIUM	455,432	1-
PHILIPPINE SPORTS ARENA	624,910	1-

### **ISOLATE**

Isolate involves implementation of measures to separate those identified as exposed and confirmed cases and provide medical interventions to further prevent the spread of the disease. This strategy involves setting up of Temporary Treatment and Monitoring Facilities (TTMFs). The summary of TTMFs established is as follows:

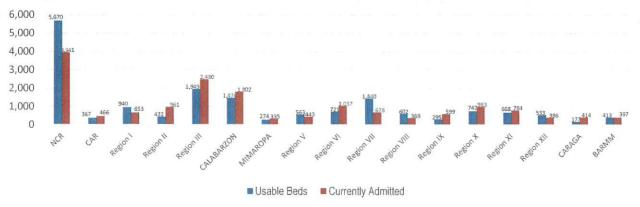


Aside from the TTMFs, Mega LIGTAS facilities have also been established. The summary of occupancies for the Mega LIGTAS facilities is as follows:



### **TREAT**

For the TREAT strategy, One Hospital Command has been established to facilitate a centralized referral system. Further, wards, isolation, and intensive care units are in operation to provide treatment services for COVID-19 positives. The occupancy rate for all beds dedicated to COVID-19 (Ward, Isolation, Intensive Care) among reporting hospitals is summarized as follows.



Source: DOH as of 07 September 2021

### **DONATIONS MONITORING**

In terms of resources, the following is the summary of total domestic and international donations received by the Philippine government, particularly various medical supplies, monitored by OCD in compliance with the Administrative Order No. 27, s. 2020, signed by the President of the Philippines on 31 March 2020.

12,657 635

Total Domestic Donations Total International Donations

### MANAGEMENT OF RETURNING OVERSEAS FILIPINOS

Returning Overseas Filipinos are provided with assistance by facilitating their arrival from different points of origin abroad until their return to their respective homes, and attend to their medical and social needs, in order to give them comfort, ensure their safety, and prevent the spread of COVID-19. The following is the summary of ROFs

2,326,292

**Total ROFs Arrivals** 

1,011,493

**Total Hatid Probinsya Services Provided** 

For the Chairperson, NDRRMC:

UNDERSECRETARY RICARDO B JALAD

Executive Director, NDRRMC and

Administrator, OCD

**REFERENCES:** Reports from

World Health Organization Office of Civil Defense

Department of Health

Department of the Interior and Local Government

Department of Foreign Affairs

ANNEXES:

Breakdown of Returning Overseas Filipinos Breakdown of Resource Management and Logistics

NOTE:

Other reports are available upon request



# Republic of the Philippines INTER-AGENCY TASK FORCE FOR THE MANAGEMENT OF EMERGING INFECTIOUS DISEASE NATIONAL TASK FORCE - COVID-19 TASK GROUP RESOURCE MANAGEMENT AND LOGISTICS



### Situation Report As of 02 March 2022

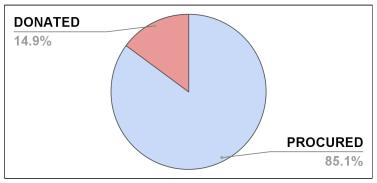
### I. DOH-OCD DISTRIBUTION OF SUPPLIES

PARTICULARS	DISPATCHED (PROCURED)	DISPATCHED (DONATED)	DISPATCHED (TOTAL)
Protective Gown	5,509,879	181,635	5,691,514
Protective Suit (Clothing)	5,969,794	213,305	6,183,099
Masks (Surgical)	23,357,079	8,417,576	31,774,655
Head Cover	5,952,274	35,250	5,987,524
Shoe Cover	6,321,149	82,620	6,403,769
Gloves (Surgical)	14,307,812	1,175,900	15,483,712
Goggles	1,050,811	284,498	1,335,309
Masks (N95)	6,224,329	432,025	6,656,354
Masks (KN95)	2,986,742	793,648	3,780,390
Face Shield	4,797,169	453,907	5,251,076
Non-Invasive Ventilator	0	30	30
Alcohol (500ml)	12,608	46,832	59,440

Most distributed medical supply (Procured)	Surgical Mask (23,357,079) pieces
Most distributed medical supply (Donated)	Surgical Mask (8,417,576) pieces
Average Dispatch Percentage (Combined)	96.57%

### II. SUMMARY OF PROCURED AND DONATED ITEMS

Total Items Dispatched	114,554,273 individual pieces
Total Procured	97,467,814 individual
Items Dispatched	pieces
Total Donated	17,086,459 individual
Items Dispatched	pieces



### III. STATUS OF PROCURED COVID-19 ANTIGEN KITS

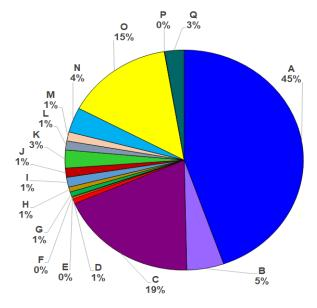
ВАТСН	TOTAL PROCURED	TOTAL DISPATCHED	BALANCE
BATCH 1 (ABBOTT)	E00 000	500,000	0
· BAICH I (ABBOTT)	500,000	100.00%	0.00%
DATCH 2 (CD DIOCENCOD)	FO 000	50,000	0
BATCH 2 (SD BIOSENSOR)	50,000	100.00%	0.00%
DATCH 2 (DADICENI)	15 500	15,500	0
BATCH 3 (RAPIGEN)	15,500	100.00%	0.00%

### IV. **DONATIONS MONITORING (as of 20 April 2021)**

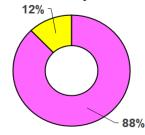
A. Financial Donations Received by OCD

,		manolal Bollationo Itobolivo	u 2, 002
			P 16,901,934.27
	В	ANONYMOUS	P 1,903,100.00
	С	ВЈМР	P 7,151,337.94
	D	DBM	P 273,170.00
	Е	DENR	P 88,500.00
	F	DILG	P 45,000.00
	G	DOE	P 273,165.10
	Н	DOJ	P 273,165.00
	1	MALACAÑANG	P 546,330.20
	J	MMDA	P 510,000.00
	K	NICA	P 1,000,000.00
	L	NSC	P 500,000.00
	М	OCD	P 499,700.00
	Ν	PHILIPPINE MARINE	P 1,390,350.00
	0	PHILIPPINE NAVY	P 5,506,950.00
	Р	PRIVATE DONATIONS	P 15,000.00
	Q	TRANSGLOBAL CONSOLIDATIONS	P 1,000,000.00
DOME	STI	C CASH DONATIONS RECEIV	/ED BY OCD

рнр <u>37,</u>877,<mark>702.51</mark>



B. Summary of Utilization for Cash Donations (as of 20 April 2021)



Total Cash Donations Received by OCD	Php 37,877.702.51
Cash Donations Utilized	Php 33,279,155.13
Funds Available	Php 4,583,547.38

C. Donations Summary

	DOMESTIC DONATION	INTERNATIONAL DONATION	GRAND TOTAL
MEDICAL SUPPLIES AND EQUIPMENT	8743	561	9304
WATER AND FOOD ITEMS	1990	4	1994
NON-FOOD ITEMS	1404	32	1436
SERVICES	165	6	171
CASH	166	-	166
VARIOUS DONATIONS	137	24	161
OTHERS	37	-	37
VACCINES	12	8	20
RENTALS	3	-	3
Total	12657	635	13292

Prepared by:

Reviewed by

GERRY JONES M BASILIO

Duty Staff

JOSE ANGELO'A MANGAOANG

Officer-on-duty

Approved by:

DIRECTOR BERNARDO RAFAELITO R ALEJANDRO IV, CESO IV, MNSA Head, Task Group Resource Management and Logistics



# Republic of the Philippines INTER-AGENCY TASK FORCE FOR THE MANAGEMENT OF EMERGING INFECTIOUS DISEASE NATIONAL TASK FORCE - COVID 19



### **Task Group on Management of Returning Overseas Filipinos**

**Summary Report** 

06 March 2022

2,326,292



SEA-BASED **694,284** 



FOREIGN NATIONALS 39,440

DECEASED OFS 5,933

OSS-MROF BALIK PROBINSYA AND UWIAN NA PROGRAM

TOTAL ASSISTED ROFS: 1,011,493



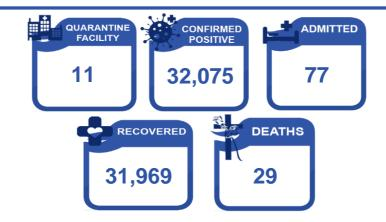
OWWA COVID-19 RELATED ASSISTANCE TO OFWs

RETURNED TO HOME REGIONS : 802,538 OFW KALINGA : 829,067

TOTAL NO. OF RETURNING FILIPINOS FROM SABAH

3,289

### **HEALTH STATUS of ROFs**



## Republic of the Philippines Inter-Agency Task Force FOR THE MANAGEMENT OF EMERGENCY INFECTIOUS DISEASE NATIONAL TASK FORCE COVID-19

### Task Group on Management of Returning Overseas Filipinos

### NARRATIVE REPORT 06 March 2022

ACTIONS TAKEN: Management of Returning Overseas Filipinos (MROF)

The Task Group on Management of Returning Overseas Filipinos (TG-MROF) was created by the National Incident Command-National Task Force COVID 19 to solely cater to the medical and social needs of Returning Overseas Filipinos (ROFs). The TG-MROF in coordination with various government agencies, private entities, and other task groups created to response with the prevailing crisis, regional task units, and local government agencies that are task to facilitate the safe return of the ROFs back to their home provinces.

**Members:** DND, DOTr, DOLE, DILG, DFA, DOT, DSWD, DOH, OCD, OWWA, BOQ, CAAP, MARINA, PCG, PNP and AFP

ARRIVALS: As of 05 March 2022, a total of 2,326,292 Returning Overseas Filipinos (ROFs) arrived at the NAIA Terminals 1, 2, and 3, Clark International Airport, Mactan-Cebu International Airport, Laoag International Airport, South Harbor, Subic, Bataan, Zamboanga, and Batangas Port. Of which, a total of 1,724,963 are OFWs (1,030,679) are land-based and 694,284 are sea-based) and 555,956 are non-OFWs including 39,440 Foreign Nationals.

A total of <u>5,933</u> **deceased ROFs** had arrived in the country from 07 July 2020 – 06 March 2022. Of which, 634 died due to COVID-19.

**QUARANTINE**: As of 06 March 2022, a total of <u>32,075</u> ROFs were confirmed positive with COVID-19. Of which, **77** are admitted at **11** quarantine facilities, **31,969** were able to recover and **29** died.

OSS-MROF BALIK PROBINSYA AND UWIAN NA PROGRAM: As of 28 February 2022, a total of <u>1,011,493</u> ROFs were assisted back to their home provinces. Of which, <u>401,281</u> were assisted by land, <u>514,120</u> by air, and <u>96,092</u> by sea

**OWWA COVID-19 RELATED ASSISTANCE TO OFWs**: From March 2020 to 10 October, 2021, a total of **829,067** OFWs were assisted by OWWA on their "Returned to Home Regions" program and **801,037** OFWs are also assisted through "OFW Kalinga" program.

**RETURNING FILIPINOS (REFs) from SABAH:** As of 22 May 2021, a total of <u>3,289</u> REFs from Sabah had arrived in the country. While as of 21 June 2021, a total of <u>4,683</u> remaining Filipinos are still in Sabah for transfer.

Prepared by: Reviewed by:

(SGD) SHARMAIN B. TUYAY Duty Staff (SGD)
MR MARVIN T. MANZANO
Officer, TG MROF Coordination Center

Approved by:

(SGD)

DIR. BERNARDO RAFAELITO R. ALEJANDRO IV, CESO IV, MNSA

Head, TG MROF Coordination Center



### Republic of the Philippines INTER-AGENCY TASK FORCE FOR THE MANAGEMENT OF EMERGING INFECTIOUS DISEASE

### NATIONAL TASK FORCE AGAINST COVID-19



### Task Group on Management of Returning Overseas Filipinos

### TG-MROF Daily Operational Report as of 06 March 2022

		TOTAL ARRIVAL ON AIRPORTS: 2,247,275														
	NINOY AQUINO INTERNATIONA			RNATIONAL	AIRPORT		CLARK INTERNATIONAL		MACTAN-CEBU LAOAG		DAVAO	SUBIC	BOHOL-PANGLAO			
ROFs	Tern	ninal 1	Tern	ninal 2	Tern	ninal 3		PORT		PORT	AIRPORT	AIRPORT	AIRPORT	AIRPORT	-	AL ARRIVAL OF
		ril 2020 - rch 2022)		ril 2020 - ch 2022)		2020 - 05 h 2022)		ne 2020 - ch 2022)		ne 2020 - rch 2022	(18 June - 05 March 2022)	(27 June - 05 March 2022)	(18 June - 05 March 2022)	(Nov. 18 - 05 Mar. 2022)	ROFs	
	Now	Cumulative	Now	Cumulative	Now	Cumulative	Now	Cumulative	Now	Cumulative	Cumulative	Cumulative	Cumulative	Cumulative	Now	Cumulative
SUBTOTAL	2,675	556,526	2,101	691,237	3,786	514,022	652	239,826	922	203,884	405	18,348	22,808	219	8,287	2,326,292
OFWs	1,941	458,221	512	421,204	2,112	365,997	499	212,936	378	157,494	381	13,970	21,511	219	6,169	1,724,963
Land-based	1,742	347,614	314	251,594	1,522	209,710	340	119,786	189	68,381	352	13,052	20,036	154	4,107	1,030,679
Sea-based	199	110,607	198	169,610	590	156,287	159	93,150	189	89,113	29	918	1,475	11	2,062	694,284
NON-OFWs	238	90,296	842	258,358	711	133,958	76	24,939	211	43,019	24	4,011	1,297	54	2,078	555,956
Foreign Nationals	496	8,009	747	11,675	963	14,067	77	1,951	333	3,371	0	367	0	0		39,440
Deceased OFs	40	5,933													40	5,933
				TOTA	L ARRIVA	L ON SEA	PORTS:	73,084								
ROFs	MANILA CEBU SUBIC BATAAN TAWI-TAWV ZAMBOANGA DAVAO BATANGAS															
	Now	Cumulative	Now	Cumulative	Now	Cumulative	Now	Cumulative	Now	Cumulative	Now	Cumulative	Now	Cumulative		

1.301

Sea-based

ROFs IN TREATMENT AND MONITORING FACILITIES								
No. of QFs	Confirme	ed Positive	Adn	nitted	Recovered		Deaths	
11	Now	Cumulative	Now	Cumulative	Now	Cumulative	Now	Cumulative
"	9	32,075	5	77	3	31,969	0	29

irce: 1) BOQ Report No. 654 dated 05 March 2022. (Note: Figures from previous reports may differ due to data verification process.

### OSS-MROF BALIK PROBINSYA & UWIAN NA PROGRAM ( May 25, 2020 - February 25, 2022)

	MODI				
ROFs ASSISTED THRU THEIR	Air (NAIA T2)	Land (PITX)	Sea (N. Harbor)	GRAND TOTAL	
DESTINATION	Cumulative	Cumulative	Cumulative		
	514,120	401,281	96,092	1,011,493	

Sources: 1) OSS Report as of 05 March 2022, 2) PITX Report (Uwian Na Program Report dated 14 May 2021. "Data starting from June 2 includes LSI and APOR. (Note: Figures from previous reports may differ due to data verification process.)

### RETURNING FILIPINOS FROM SABAH

65,74

65,745

TOTAL NO. OF R	3,289			
First Batch	July 5, 2020	395		
Second Batch	July 29, 2020	394		
Third Batch	August 13, 2020	400		
Fourth Batch	August 28, 2020	379		
Fifth Batch	September 24, 2020	400		
Sixth Batch	November 12, 2020	151		
Seventh Batch	December 13-20, 2020	Failed deportation due to force majeure		
Eighth Batch	March 7, 2021	316		
Ninth Batch	April 17, 2021	358		
Tenth Batch	May 22, 2021	496		
As of June 21, 2021, 4,683 remaining Filipinos are still in Sabah for transfer.				

Source: 1) OCD BARMM Report dated 22 May 2021. (Note: Figures from previous reports may differ due to data verification process.)

### OWWA COVID-19 RELATED ASSISTANCE TO OFWS (March 2020 - November 2021)

Returned to Home Regions	802,538
OFW Kalinga	829,067

317

Source: 1) OWWA Monitoring Report dated November 2021.

### REMAINS OF DECEASED OFs

COL	CAUSE	CAUSE OF DEATH		
COUNTRY	NOW	CUMULATIVE	CUMULATIVE	
TOTAL	40	5,933		5,933
Saudi Arabia	0	798	COVID-19	634
USA	0	287	COVID-19	
United Arab Emirates	0	149	NON	5,299
Qatar	0	67	COVID-19	
Kuwait	0	51		•
Others	40	4 581		

Prepared by: Reviewed by: Approved by:

> SHARMAIN B. TUYAY MARVIN T MANZANO, MDRM
> Officer, TG MROF Coordination Center **Duty Staff**

(SGD) DIR. BERNARDO RAFAELITO R ALEJANDRO IV, CESO IV, MNSA Head, TG MROF Coordination Center