

REPUBLIC OF THE PHILIPPINES

NATIONAL DISASTER RISK REDUCTION AND MANAGEMENT COUNCIL

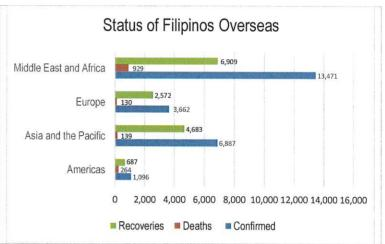
National Disaster Risk Reduction and Management Center, Camp Aguinaldo, Quezon City, Philippines

NATIONAL TASK FORCE **CORONAVIRUS DISEASE-2019** SITUATIONAL REPORT NO. 709

Issued on 1200H, 11 March 2022 Report Coverage: 10 March 2022

GLOBAL SITUATION



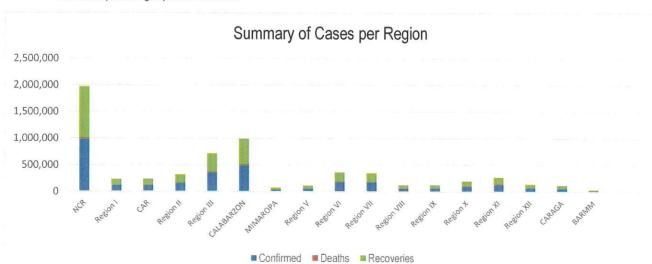


Source: WHO Global Data as of 10 March 2022

PHILIPPINE SITUATION

| | TOTAL | NEW | REMARKS | | | | | | | | |
|-----------------|-----------|------|--------------------------|--|--|--|--|--|--|--|--|
| TOTAL CASES | 3,669,523 | +583 | | | | | | | | | |
| ACTIVE CASES | 47,116 | | 1.3% Positivity Rate | | | | | | | | |
| DEATHS | 57,317 | +59 | 1.6% Case Fatality Rate | | | | | | | | |
| RECOVERIES | 3,565,090 | +581 | 97.2% Case Recovery Rate | | | | | | | | |

Source: https://doh.gov.ph/covid19tracker



P-D-I-T-R STRATEGY

With reference to the National Action Plan (NAP) for COVID-19, the National Task Force is intensifying efforts to PREVENT the spread of the COVID-19, TEST individuals, and communities, ISOLATE those that are identified to be confirmed cases, TREAT and provide with appropriate health care, and REINTEGRATE them back to the community.

DETECT

DETECT entails active screening of those presenting with signs and symptoms of COVID-19 in the community as well as other disease surveillance activities. For this purpose, contact tracing teams have been organized and provided with appropriate training. Summary is as follows:



The overall results of contact tracing are summarized as follows:



Data as of 05 March 2022

Also, part of DETECT strategy is the enhancement of the COVID-19 testing capacities of the country. For this purpose, testing laboratories are setup and provided with appropriate licensing. The summary is as follows:

| 331 | 19 |
|--|--|
| Licensed RT-PCR and GeneXpert Laboratories | Laboratories with Ongoing Licensing Applications |

The overall testing results is summarized as follows:

| | TOTAL | NEW | | | |
|---------------------------|------------|---------|--|--|--|
| TESTS CONDUCTED | 28,479,926 | +23,704 | | | |
| UNIQUE INDIVIDUALS TESTED | 26,809,543 | +22,178 | | | |
| POSITIVITY RATE | 14.7% | | | | |

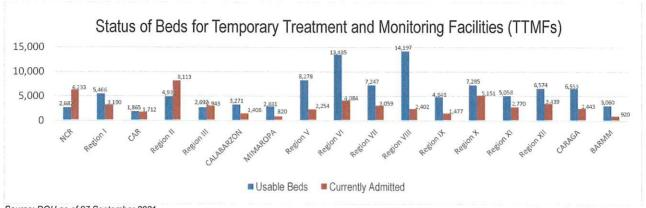
Source: COVID-19 Tracker as of 10 March 2022 (https://doh.gov.ph/covid19tracker)

To aid in the testing efforts, Mega Swabbing Sites have been established. The outputs of the Mega Swabbing Sites are as follows:

| TOTAL | NEW |
|---------|-------------------------------|
| 436,674 | [- |
| 411,986 | [- |
| 455,432 | 1- |
| 624,910 | [- |
| | 436,674 411,986 455,432 |

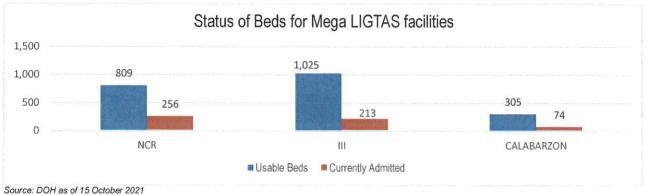
ISOLATE

Isolate involves implementation of measures to separate those identified as exposed and confirmed cases and provide medical interventions to further prevent the spread of the disease. This strategy involves setting up of Temporary Treatment and Monitoring Facilities (TTMFs). The summary of TTMFs established is as follows:



Source: DOH as of 07 September 2021

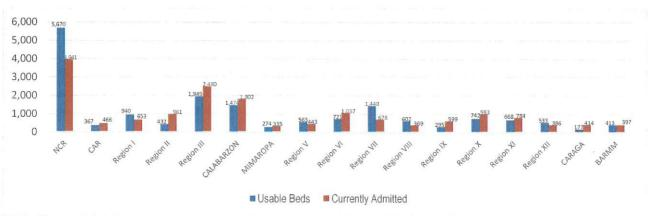
Aside from the TTMFs, Mega LIGTAS facilities have also been established. The summary of occupancies for the Mega LIGTAS facilities is as follows:



Source: DOH as or 15 October 202

TREAT

For the TREAT strategy, One Hospital Command has been established to facilitate a centralized referral system. Further, wards, isolation, and intensive care units are in operation to provide treatment services for COVID-19 positives. The occupancy rate for all beds dedicated to COVID-19 (Ward, Isolation, Intensive Care) among reporting hospitals is summarized as follows.



Source: DOH as of 07 September 2021

DONATIONS MONITORING

In terms of resources, the following is the summary of total domestic and international donations received by the Philippine government, particularly various medical supplies, monitored by OCD in compliance with the Administrative Order No. 27, s. 2020, signed by the President of the Philippines on 31 March 2020.

12,657 635

Total Domestic Donations Total International Donations

MANAGEMENT OF RETURNING OVERSEAS FILIPINOS

Returning Overseas Filipinos are provided with assistance by facilitating their arrival from different points of origin abroad until their return to their respective homes, and attend to their medical and social needs, in order to give them comfort, ensure their safety, and prevent the spread of COVID-19. The following is the summary of ROFs

2,359,803

Total ROFs Arrivals

1,012,681

Total Hatid Probinsya Services Provided

For the Chairperson, NDRRMC:

graph graph

UNDERSECRETARY RICARDO B JALAD Executive Director, NDRRMC and Administrator, OCD

REFERENCES: Reports from

World Health Organization

Office of Civil Defense

Department of Health

Department of the Interior and Local Government

Department of Foreign Affairs

ANNEXES:

Breakdown of Returning Overseas Filipinos Breakdown of Resource Management and Logistics

NOTE:

Other reports are available upon request



Republic of the Philippines INTER-AGENCY TASK FORCE FOR THE MANAGEMENT OF EMERGING INFECTIOUS DISEASE NATIONAL TASK FORCE - COVID-19 TASK GROUP RESOURCE MANAGEMENT AND LOGISTICS



Situation Report As of 10 March 2022

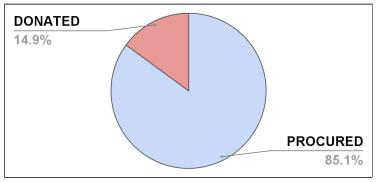
I. DOH-OCD DISTRIBUTION OF SUPPLIES

| PARTICULARS | DISPATCHED (PROCURED) | DISPATCHED (DONATED) | DISPATCHED (TOTAL) | |
|----------------------------|--------------------------|-------------------------|--------------------|--|
| Protective Gown | 5,509,879 | 181,635 | 5,691,514 | |
| Protective Suit (Clothing) | 5,969,794 | 213,305 | 6,183,099 | |
| Masks (Surgical) | 23,357,079 | 8,417,576 | 31,774,655 | |
| Head Cover | 5,952,274 | 35,250 | 5,987,524 | |
| Shoe Cover | 6,321,149 | 82,770 | 6,403,919 | |
| Gloves (Surgical) | 14,307,812 | 1,175,900 | 15,483,712 | |
| Goggles | 1,050,811 | 284,498 | 1,335,309 | |
| Masks (N95) | 6,224,329 | 432,025 | 6,656,354 | |
| Masks (KN95) | 2,986,742 | 793,648 | 3,780,390 | |
| Face Shield | 4,797,169 | 460,297 | 5,257,466 | |
| Non-Invasive Ventilator | 0 | 30 | 30 | |
| Alcohol (500ml) | 12,608 | 46,832 | 59,440 | |

| Most distributed medical supply (Procured) | Surgical Mask (23,357,079) pieces |
|--|-----------------------------------|
| Most distributed medical supply (Donated) | Surgical Mask (8,417,576) pieces |
| Average Dispatch Percentage (Combined) | 96.58% |

II. SUMMARY OF PROCURED AND DONATED ITEMS

| Total Items Dispatched | 114,571,623 individual pieces |
|---------------------------------|-------------------------------|
| Total Procured Items Dispatched | 97,467,814 individual pieces |
| Total Donated Items Dispatched | 17,103,809 individual pieces |



III. STATUS OF PROCURED COVID-19 ANTIGEN KITS

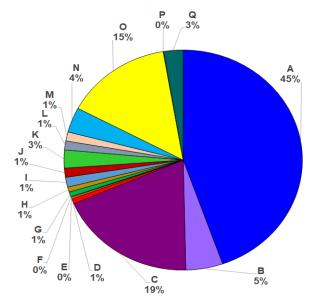
| ВАТСН | TOTAL PROCURED | TOTAL DISPATCHED | BALANCE |
|------------------------|----------------|------------------|---------|
| BATCH 1 (ABBOTT) | 500,000 | 500,000 | 0 |
| - BAICH I (ABBOTT) | 300,000 | 100.00% | 0.00% |
| BATCH 2 (SD BIOSENSOR) | E0 000 | 50,000 | 0 |
| BAICH 2 (3D BIOSENSOK) | 50,000 | 100.00% | 0.00% |
| DATCH 2 (DADICENI) | 15 500 | 15,500 | 0 |
| BATCH 3 (RAPIGEN) | 15,500 | 100.00% | 0.00% |

IV. DONATIONS MONITORING (as of 20 April 2021)

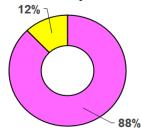
A. Financial Donations Received by OCD

| Λ. | | ilialiciai Dollatiolis Neceive | u by OCD |
|------|-----|--------------------------------|-----------------|
| | | | P 16,901,934.27 |
| | В | ANONYMOUS | P 1,903,100.00 |
| | С | ВЈМР | P 7,151,337.94 |
| | D | DBM | P 273,170.00 |
| | E | DENR | P 88,500.00 |
| | F | DILG | P 45,000.00 |
| | G | DOE | P 273,165.10 |
| | Н | DOJ | P 273,165.00 |
| | 1 | MALACAÑANG | P 546,330.20 |
| | J | MMDA | P 510,000.00 |
| | K | NICA | P 1,000,000.00 |
| | L | NSC | P 500,000.00 |
| | М | OCD | P 499,700.00 |
| | Ν | PHILIPPINE MARINE | P 1,390,350.00 |
| | 0 | PHILIPPINE NAVY | P 5,506,950.00 |
| | Р | PRIVATE DONATIONS | P 15,000.00 |
| | Q | TRANSGLOBAL CONSOLIDATIONS | P 1,000,000.00 |
| DOME | STI | C CASH DONATIONS RECEIV | /ED BY OCD |

рнр 37,877,702.51



B. Summary of Utilization for Cash Donations (as of 20 April 2021)



| Total Cash Donations Received by OCD | Php 37,877.702.51 |
|--------------------------------------|-------------------|
| Cash Donations Utilized | Php 33,279,155.13 |
| Funds Available | Php 4,583,547.38 |

C. Donations Summary

| | DOMESTIC DONATION | INTERNATIONAL DONATION | GRAND TOTAL |
|--------------------------------|-------------------|------------------------|----------------|
| MEDICAL SUPPLIES AND EQUIPMENT | 8743 | 561 | 9304 |
| WATER AND FOOD ITEMS | 1990 | 4 | 1994 |
| NON-FOOD ITEMS | 1404 | 32 | 1436 |
| SERVICES | 165 | 6 | 171 |
| CASH | 166 | - | 166 |
| VARIOUS DONATIONS | 137 | 24 | 161 |
| OTHERS | 37 | - | 37 |
| VACCINES | 12 | 8 | 20 |
| RENTALS | 3 | - | 3 |
| Total | 12657 | 635 | 13292 |

Prepared by: Reviewed by

JØEL G. EUGENIO Duty Staff

JOSE ANGELO À MANGAOANG Officer-on-duty

Approved by:

DIRECTOR BERNARDO RAFAELITO R ALEJANDRO IV, CESO IV, MNSA Head, Task Group Resource Management and Logistics



Republic of the Philippines INTER-AGENCY TASK FORCE FOR THE MANAGEMENT OF EMERGING INFECTIOUS DISEASE NATIONAL TASK FORCE - COVID 19



Task Group on Management of Returning Overseas Filipinos

Summary Report

10 March 2022

TOTAL ARRIVAL OF ROFs 2,359,803



1,742,580

LAND-BASED

1,042,188

SEA-BASED

700,392



562,945

FOREIGN NATIONALS

48,270

DECEASED OFs

6,008

OSS-MROF BALIK PROBINSYA AND UWIAN NA PROGRAM

TOTAL ASSISTED ROFS: 1,012,681



OWWA COVID-19 RELATED ASSISTANCE TO OFWs

RETURNED TO HOME REGIONS : 802,538

OFW KALINGA: 829,067

TOTAL NO. OF RETURNING FILIPINOS FROM

SABAH

3,289

HEALTH STATUS of ROFs





Republic of the Philippines INTER-AGENCY TASK FORCE FOR THE MANAGEMENT OF EMERGING INFECTIOUS DISEASE NATIONAL TASK FORCE AGAINST COVID-19



Task Group on Management of Returning Overseas Filipinos

TG-MROF Daily Operational Report as of 10 March 2022

| | TOTAL ARRIVAL ON AIRPORTS: 2,280,425 | | | | | | | | | | | | | | | |
|-------------------|---|------------------------|---------|-------------------------------|----------|--|---------|-----------------------|------------------|--------------------------|------------------------------|------------------------------|------------------------------|-----------------------------|-------|------------|
| 205 | NINOY AQUINO INTERNATIONAL AIRPORT Terminal 1 Terminal 2 Term | | ninal 3 | CLARK - INTERNATIONAL AIRPORT | | MACTAN-CEBU INTERNATIONAL AIRPORT LAOAG AIRPORT | | DAVAO AIRPORT | SUBIC AIRPORT | BOHOL-PANGLAO AIRPORT | GRAND TOT | TAL ARRIVAL OF | | | | |
| ROFs | | ril 2020 - ch 2022) | (23 Apr | ril 2020 - ch 2022) | | 2020 - 09 h 2022) | (05 Jul | ne 2020 - ch 2022) | (28 Ju | ne 2020 - rch 2022 | (18 June - 09 March 2022) | (27 June - 09 March 2022) | (18 June - 09 March 2022) | (Nov. 18 - 09 Mar. 2022) | ROFs | |
| | Now | Cumulative | Now | Cumulative | Now | Cumulative | Now | Cumulative | Now | Cumulative | Cumulative | Cumulative | Cumulative | Cumulative | Now | Cumulative |
| SUBTOTAL | 1,849 | 563,748 | 2,167 | 698,657 | 3,442 | 527,562 | 633 | 242,542 | 371 | 205,812 | 405 | 18,672 | 22,808 | 219 | 6,015 | 2,359,803 |
| OFWs | 1,186 | 463,007 | 434 | 423,083 | 1,961 | 373,646 | 461 | 214,898 | 154 | 158,409 | 381 | 14,110 | 21,511 | 219 | 4,303 | 1,742,580 |
| Land-based | 1,030 | 351,660 | 230 | 252,592 | 1,271 | 214,222 | 282 | 121,024 | 87 | 68,956 | 352 | 13,192 | 20,036 | 154 | 2,900 | 1,042,188 |
| Sea-based | 156 | 111,347 | 204 | 170,491 | 690 | 159,424 | 179 | 93,874 | 67 | 89,453 | 29 | 918 | 1,475 | 11 | 1,403 | 700,392 |
| NON-OFWs | 185 | 91,245 | 874 | 261,363 | 479 | 136,228 | 87 | 25,312 | 47 | 43,352 | 24 | 4,070 | 1,297 | 54 | 1,672 | 562,945 |
| Foreign Nationals | 478 | 9,496 | 859 | 14,211 | 1,002 | 17,688 | 85 | 2,332 | 170 | 4,051 | 0 | 492 | 0 | 0 | | 48,270 |
| Deceased OFs | 40 | 6,008 | | | | | | | | | | | | | 40 | 6,008 |
| | | | | TOTA | L ARRIVA | L ON SEA | PORTS: | 73,370 | | | | | | | | <u>.</u> |
| ROFs | MANILA CEBU SUBIC BATAAN TAWI-TAWI/ ZAMBOANGA DAVAO BATANGAS | | | | | | | ANGAS | | | | | | | | |
| | Now | Cumulative | Now | Cumulative | Now | Cumulative | Now | Cumulative | Now | Cumulative | Now | Cumulative | Now | Cumulative | | |
| SUBTOTAL | 107 | 66,031 | 0 | 990 | 0 | 1,344 | 0 | 1,301 | 0 | 3,289 | 0 | 98 | 0 | 317 | | |
| | 107 | 66.024 | 0 | 000 | 0 | 1 244 | 0 | 1 201 | 0 | 2 200 | _ | 00 | ^ | 247 | | |

1,301

Sea-based

| ROFs IN TREATMENT AND MONITORING FACILITIES | | | | | | | | |
|---|----------|-------------|-----|------------|-----------|------------|--------|------------|
| No. of QFs | Confirme | ed Positive | Adn | nitted | Recovered | | Deaths | |
| 11 | Now | Cumulative | Now | Cumulative | Now | Cumulative | Now | Cumulative |
| '' | 2 | 32,093 | 0 | 56 | 8 | 32,017 | 0 | 29 |

Source: 1) BOQ Report No. 659 dated 10 March 2022. (Note: Figures from previous reports may differ due to data verification process.)

OSS-MROF BALIK PROBINSYA & UWIAN NA PROGRAM (May 25, 2020 - February 25, 2022)

| ROFs ASSISTED | MODI | | | |
|---------------|---------------|-------------|-----------------|-------------|
| | Air (NAIA T2) | Land (PITX) | Sea (N. Harbor) | GRAND TOTAL |
| DESTINATION | Cumulative | Cumulative | Cumulative | |
| | 514,120 | 402,469 | 96,092 | 1,012,681 |

Sources: 1) OSS Report as of 09 March 2022, 2) PITX Report (Uwian Na Program Report dated 14 May 2021. 'Data starting from June 2 includes LSI and APOR. (Note: Figures from previous reports may differ due to data verification process.)

RETURNING FILIPINOS FROM SABAH

66,031

| TOTAL NO. OF R | 3,289 | | | |
|---|----------------------|---|--|--|
| First Batch | July 5, 2020 | 395 | | |
| Second Batch | July 29, 2020 | 394 | | |
| Third Batch | August 13, 2020 | 400 | | |
| Fourth Batch | August 28, 2020 | 379 | | |
| Fifth Batch | September 24, 2020 | 400 | | |
| Sixth Batch | November 12, 2020 | 151 | | |
| Seventh Batch | December 13-20, 2020 | Failed deportation due to force majeure | | |
| Eighth Batch | March 7, 2021 | 316 | | |
| Ninth Batch | April 17, 2021 | 358 | | |
| Tenth Batch | May 22, 2021 | 496 | | |
| As of June 21, 2021, 4,683 remaining Filipinos are still in Sabah for transfer. | | | | |

Source: 1) OCD BARMM Report dated 22 May 2021. (Note: Figures from previous reports may differ due to data verification process.)

OWWA COVID-19 RELATED ASSISTANCE TO OFWS (March 2020 - November 2021)

| Returned to Home Regions | 802,538 |
|--------------------------|---------|
| OFW Kalinga | 829,067 |

317

Source: 1) OWWA Monitoring Report dated November 2021.

3,289

REMAINS OF DECEASED OFs

| CO | CAUSE OF DEATH | | | |
|----------------------|----------------|------------|------------|-------|
| COUNTRY | NOW | CUMULATIVE | CUMULATIVE | |
| TOTAL | 40 | 6,008 | | 6,008 |
| Saudi Arabia | 0 | 798 | COVID-19 | 636 |
| USA | 0 | 287 | COVID-19 | |
| United Arab Emirates | 0 | 149 | NON | 5,372 |
| Qatar | 0 | 67 | COVID-19 | |
| Kuwait | 0 | 51 | | |
| Others | 40 | 4.656 | | |

Reviewed by: Prepared by: Approved by:

> SHARMAIN B. TUYAY
> Duty Staff MARVIN T MANZANO, MDRM
> Officer, TG MROF Coordination Center

SGD DIR. BERNARDO RAFAELITO R ALEJANDRO IV, CESO IV, MNSA Head, TG MROF Coordination Center

Republic of the Philippines Inter-Agency Task Force FOR THE MANAGEMENT OF EMERGENCY INFECTIOUS DISEASE NATIONAL TASK FORCE COVID-19

Task Group on Management of Returning Overseas Filipinos

NARRATIVE REPORT 10 March 2022

ACTIONS TAKEN: Management of Returning Overseas Filipinos (MROF)

The Task Group on Management of Returning Overseas Filipinos (TG-MROF) was created by the National Incident Command-National Task Force COVID 19 to solely cater to the medical and social needs of Returning Overseas Filipinos (ROFs). The TG-MROF in coordination with various government agencies, private entities, and other task groups created to response with the prevailing crisis, regional task units, and local government agencies that are task to facilitate the safe return of the ROFs back to their home provinces.

Members: DND, DOTr, DOLE, DILG, DFA, DOT, DSWD, DOH, OCD, OWWA, BOQ, CAAP, MARINA, PCG, PNP and AFP

ARRIVALS: As of 09 March 2022, a total of 2,359,803 Returning Overseas Filipinos (ROFs) arrived at the NAIA Terminals 1, 2, and 3, Clark International Airport, Mactan-Cebu International Airport, Laoag International Airport, South Harbor, Subic, Bataan, Zamboanga, and Batangas Port. Of which, a total of 1,742,580 are OFWs (1,042,188 are land-based and 700,392 are sea-based) and 562,945 are non-OFWs including 48,270 Foreign Nationals.

A total of <u>6,008</u> **deceased ROFs** had arrived in the country from 07 July 2020 – 09 March 2022. Of which, <u>634</u> died due to COVID-19.

QUARANTINE: As of 10 March 2022, a total of <u>32,093</u> ROFs were confirmed positive with COVID-19. Of which, <u>56</u> are admitted at <u>11</u> quarantine facilities, <u>32,017</u> were able to recover and <u>29</u> died.

OSS-MROF BALIK PROBINSYA AND UWIAN NA PROGRAM: As of 09 March 2022, a total of <u>1,012,681</u> ROFs were assisted back to their home provinces. Of which, <u>402,469</u> were assisted by land, <u>514,120</u> by air, and <u>96,092</u> by sea

OWWA COVID-19 RELATED ASSISTANCE TO OFWs: From March 2020 to 10 October, 2021, a total of **829,067** OFWs were assisted by OWWA on their "Returned to Home Regions" program and **801,037** OFWs are also assisted through "OFW Kalinga" program.

RETURNING FILIPINOS (REFs) from SABAH: As of 22 May 2021, a total of <u>3,289</u> REFs from Sabah had arrived in the country. While as of 21 June 2021, a total of <u>4,683</u> remaining Filipinos are still in Sabah for transfer.

Prepared by: Reviewed by:

SGD SHARMAIN B. TUYAY Duty Staff SGD MR MARVIN T. MANZANO Officer, TG MROF Coordination Center

Approved by:

SGD
DIR. BERNARDO RAFAELITO R. ALEJANDRO IV, CESO IV, MNSA
Head, TG MROF Coordination Center