NDRRMC Proactive

REPUBLIC OF THE PHILIPPINES

NATIONAL DISASTER RISK REDUCTION AND MANAGEMENT COUNCIL

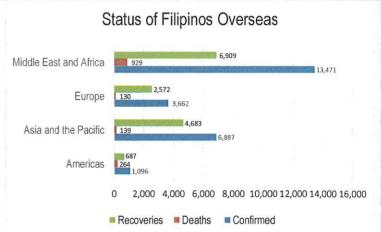
National Disaster Risk Reduction and Management Center, Camp Aguinaldo, Quezon City, Philippines

NATIONAL TASK FORCE CORONAVIRUS DISEASE-2019 SITUATIONAL REPORT NO. 723

Issued on 1200H, 25 March 2022 Report Coverage: 24 March 2022

GLOBAL SITUATION





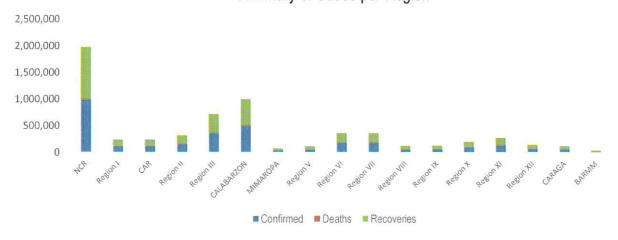
Source: WHO Global Data as of 24 March 2022

PHILIPPINE SITUATION

	TOTAL	NEW	REMARKS
TOTAL CASES	3,676,230	+411	
ACTIVE CASES	44,149		
DEATHS	58,831		
RECOVERIES	3,573,250		

Source: COVID-19 Tracker (https://doh.gov.ph/covid19tracker)

Summary of Cases per Region

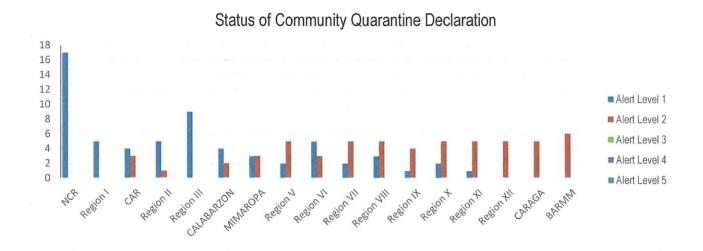


P-D-I-T-R STRATEGY

With reference to the National Action Plan (NAP) for COVID-19, the National Task Force is intensifying efforts to PREVENT the spread of the COVID-19, TEST individuals, and communities, ISOLATE those that are identified to be confirmed cases, TREAT and provide with appropriate health care, and REINTEGRATE them back to the community.

PREVENT

PREVENT enables to change mindsets and behaviors to advocate for shared responsibility in ensuring compliance to minimum public health standards and protocols and address stigma and division in the communities, workplaces, schools. To implement the PREVENT strategy, community quarantine declarations are made in various localities, enforcing stricter regulations and disease preventive measures particular for areas with high cases. The status of the alert level system is summarized as follows:



DETECT

DETECT entails active screening of those presenting with signs and symptoms of COVID-19 in the community as well as other disease surveillance activities. For this purpose, contact tracing teams have been organized and provided with appropriate training. Summary is as follows:



The overall results of contact tracing are summarized as follows:

1:5

Case: Close Contacts Ratio

Close Contacts Listed, Traced, and Assessed within 24 hours

Data as of 05 March 2022

Also, part of DETECT strategy is the enhancement of the COVID-19 testing capacities of the country. For this purpose, testing laboratories are setup and provided with appropriate licensing. The summary is as follows:

332	19
Licensed RT-PCR and GeneXpert Laboratories	Laboratories with Ongoing Licensing Applications

The overall testing results is summarized as follows:

	TOTAL	NEW
TESTS CONDUCTED	28,807,213	+25,054
UNIQUE INDIVIDUALS TESTED	27,120,400	+23,973
POSITIVITY RATE	14.6	%

Source: COVID-19 Tracker (https://doh.gov.ph/covid19tracker)

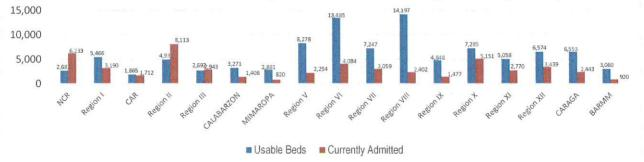
To aid in the testing efforts, Mega Swabbing Sites have been established. The outputs of the Mega Swabbing Sites are as follows:

	TOTAL	NEW
ACT MOBILE TEAM	436,674	-
MOA ARENA	411,986	l -
NINOY AQUINO STADIUM	455,432	[-
PHILIPPINE SPORTS ARENA	624,910	1-

ISOLATE

Isolate involves implementation of measures to separate those identified as exposed and confirmed cases and provide medical interventions to further prevent the spread of the disease. This strategy involves setting up of Temporary Treatment and Monitoring Facilities (TTMFs). The summary of TTMFs established is as follows:

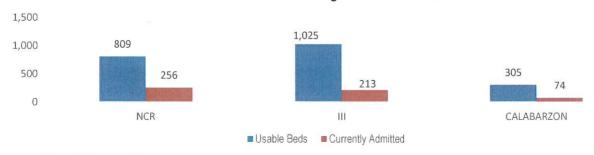
Status of Beds for Temporary Treatment and Monitoring Facilities (TTMFs)



Source: DOH as of 07 September 2021

Aside from the TTMFs, Mega LIGTAS facilities have also been established. The summary of occupancies for the Mega LIGTAS facilities is as follows:

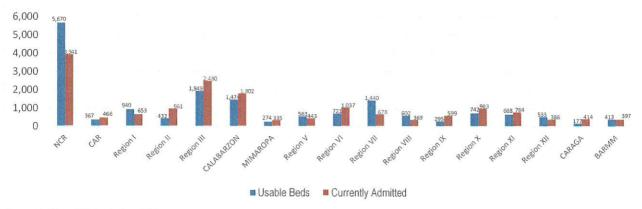
Status of Beds for Mega LIGTAS facilities



Source: DOH as of 15 October 2021

TREAT

For the TREAT strategy, One Hospital Command has been established to facilitate a centralized referral system. Further, wards, isolation, and intensive care units are in operation to provide treatment services for COVID-19 positives. The occupancy rate for all beds dedicated to COVID-19 (Ward, Isolation, Intensive Care) among reporting hospitals is summarized as follows.



Source: DOH as of 07 September 2021

DONATIONS MONITORING

In terms of resources, the following is the summary of total domestic and international donations received by the Philippine government, particularly various medical supplies, monitored by OCD in compliance with the Administrative Order No. 27, s. 2020, signed by the President of the Philippines on 31 March 2020.



MANAGEMENT OF RETURNING OVERSEAS FILIPINOS

Returning Overseas Filipinos are provided with assistance by facilitating their arrival from different points of origin abroad until their return to their respective homes, and attend to their medical and social needs, in order to give them comfort, ensure their safety, and prevent the spread of COVID-19. The following is the summary of ROFs

2,486,098 1,016,022

Total ROFs Arrivals Total Hatid Probinsya Services Provided

For the Chairperson, NDRRMC:

UNDERSECRETARY RICARDO B JALAD
Executive Director, NDRRMC and
Administrator, OCD

REFERENCES: Reports from World Health Organization Office of Civil Defense Department of Health

Department of the Interior and Local Government Department of Foreign Affairs ANNEXES:

Breakdown of Returning Overseas Filipinos Breakdown of Resource Management and Logistics

NOTE:

Other reports are available upon request



Republic of the Philippines INTER-AGENCY TASK FORCE FOR THE MANAGEMENT OF EMERGING INFECTIOUS DISEASE NATIONAL TASK FORCE - COVID-19 TASK GROUP RESOURCE MANAGEMENT AND LOGISTICS



Situation Report As of 23 March 2022

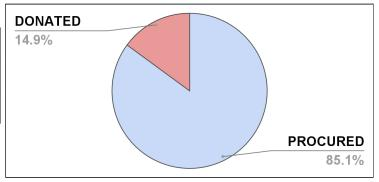
I. DOH-OCD DISTRIBUTION OF SUPPLIES

PARTICULARS	DISPATCHED (PROCURED)	DISPATCHED (DONATED)	DISPATCHED (TOTAL)
Protective Gown	5,509,879	181,635	5,691,514
Protective Suit (Clothing)	5,969,794	213,305	6,183,099
Masks (Surgical)	23,357,079	8,417,576	31,774,655
Head Cover	5,952,274	35,250	5,987,524
Shoe Cover	6,321,149	82,770	6,403,919
Gloves (Surgical)	14,307,812	1,175,900	15,483,712
Goggles	1,050,811	284,498	1,335,309
Masks (N95)	6,224,329	432,025	6,656,354
Masks (KN95)	2,986,742	793,648	3,780,390
Face Shield	4,797,169	468,727	5,265,896
Non-Invasive Ventilator	0	30	30
Alcohol (500ml)	12,608	46,832	59,440

Most distributed medical supply (Procured)	Surgical Mask (23,357,079) pieces
Most distributed medical supply (Donated)	Surgical Mask (8,417,576) pieces
Average Dispatch Percentage (Combined)	96.59%

II. SUMMARY OF PROCURED AND DONATED ITEMS

Total Items Dispatched	114,590,039 individual pieces
Total Procured Items Dispatched	97,467,814 individual pieces
Total Donated Items Dispatched	17,122,225 individual pieces



III. STATUS OF PROCURED COVID-19 ANTIGEN KITS

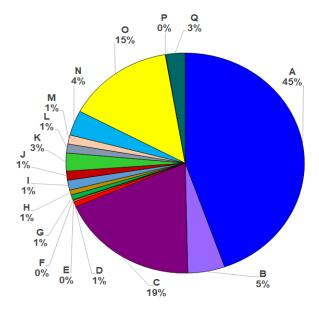
ВАТСН	TOTAL PROCURED	TOTAL DISPATCHED	BALANCE
BATCH 1 (ABBOTT)	500,000	500,000	0
- BAICH I (ABBOTT)	300,000	100.00%	0.00%
BATCH 2 (SD BIOSENSOR)	50,000	50,000	0
- BATCH 2 (3D BIO3EN3ON)	30,000	100.00%	0.00%
DATCH 2 (DADICENI)	15 500	15,500	0
BATCH 3 (RAPIGEN)	15,500	100.00%	0.00%

IV. **DONATIONS MONITORING (as of 20 April 2021)**

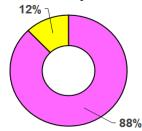
A. Financial Donations Received by OCD

Λ.		ilialiciai Dollatiolis Neceive	u by OCD
			P 16,901,934.27
	В	ANONYMOUS	P 1,903,100.00
	С	ВЈМР	P 7,151,337.94
	D	DBM	P 273,170.00
	E	DENR	P 88,500.00
	F	DILG	P 45,000.00
	G	DOE	P 273,165.10
	Н	DOJ	P 273,165.00
	1	MALACAÑANG	P 546,330.20
	J	MMDA	P 510,000.00
	K	NICA	P 1,000,000.00
	L	NSC	P 500,000.00
	М	OCD	P 499,700.00
	Ν	PHILIPPINE MARINE	P 1,390,350.00
	0	PHILIPPINE NAVY	P 5,506,950.00
	Р	PRIVATE DONATIONS	P 15,000.00
	Q	TRANSGLOBAL CONSOLIDATIONS	P 1,000,000.00
DOME	STI	C CASH DONATIONS RECEIV	/ED BY OCD

рнр 37,877,702.51



B. Summary of Utilization for Cash Donations (as of 20 April 2021)



Total Cash Donations Received by OCD	Php 37,877.702.51
Cash Donations Utilized	Php 33,279,155.13
Funds Available	Php 4,583,547.38

Donations Summary

-	DOMESTIC DONATION	INTERNATIONAL DONATION	GRAND TOTAL
MEDICAL SUPPLIES AND EQUIPMENT	8743	561	9304
WATER AND FOOD ITEMS	1990	4	1994
NON-FOOD ITEMS	1404	32	1436
SERVICES	165	6	171
CASH	166	-	166
VARIOUS DONATIONS	137	24	161
OTHERS	37	-	37
VACCINES	12	8	20
RENTALS	3	-	3
Total	12657	635	13292

Prepared by:

Reviewed by

GERRY JONES M BASILIO Duty Staff

JOSÉ ANGELO A MANGAOANG

Officer-on-duty

Approved by:

DIRECTOR BERNARDO RAFAELITO R ALEJANDRO IV, CESO IV, MNSA Head, Task Group Resource Management and Logistics



Republic of the Philippines INTER-AGENCY TASK FORCE FOR THE MANAGEMENT OF EMERGING INFECTIOUS DISEASE NATIONAL TASK FORCE - COVID 19



Task Group on Management of Returning Overseas Filipinos

Summary Report 24 March 2022

TOTAL ARRIVAL OF ROFS

2,486,098



1,083,783

SEA-BASED 720,622

589,061 NON-OFWs

FOREIGN NATIONALS

DECEASED OFs

86,493

6,139

OSS-MROF BALIK PROBINSYA AND UWIAN NA PROGRAM

TOTAL ASSISTED ROFs: 1,016,022



OWWA COVID-19 RELATED ASSISTANCE TO OFWs

RETURNED TO HOME REGIONS

: 802,538

OFW KALINGA


: 829,067

TOTAL NO. OF RETURNING FILIPINOS FROM SABAH

(As of 22 May 2021)

3,289

HEALTH STATUS of ROFs





Republic of the Philippines INTER-AGENCY TASK FORCE FOR THE MANAGEMENT OF EMERGING INFECTIOUS DISEASE NATIONAL TASK FORCE AGAINST COVID-19



Task Group on Management of Returning Overseas Filipinos

TG-MROF Daily Operational Report as of 24 March 2022

ARRIVALS

		TOTAL ARRIVAL ON AIRPORTS: 2,406,202														
ROFs	NINOY AQUINO INTERNATIONAL AIRPORT							CLARK MACTAN-CEBU INTERNATIONAL INTERNATIONAL		LAOAG	DAVAO	SUBIC	BOHOL-PANGLAO			
	Terminal 1		Terminal 1 Terminal 2		Terminal 3		AIRPORT		AIRPORT		AIRPORT	AIRPORT	AIRPORT	AIRPORT	GRAND TOTAL ARRIVAL OF	
		ril 2020 - rch 2022)		(23 April 2020 - 23 March 2022)		(08 July 2020 - 23 March 2022)		(05 June 2020 - 23 March 2022)		(28 June 2020 - (23 March 2022)		(27 June - 23 March 2022)	(18 June - 23 March 2022)	(Nov. 18 - 23 Mar. 2022))Fs
	Now	Cumulative	Now	Cumulative	Now	Cumulative	Now	Cumulative	Now	Cumulative	Cumulative	Cumulative	Cumulative Cumulative	Now Cumulai	Cumulative	
SUBTOTAL	1,954	594,626	2,135	727,419	3,239	576,222	600	251,681	397	213,129	405	19,693	22,808	219	9,289	2,486,098
OFWs	1,197	481,996	401	430,073	1,648	399,454	414	221,225	135	161,348	381	14,495	21,511	219	3,820	1,804,405
Land-based	1,069	367,795	248	256,224	1,212	229,943	263	124,975	72	70,727	352	13,577	20,036	154	2,864	1,083,783
Sea-based	128	114,201	153	173,849	436	169,511	151	96,250	63	90,621	29	918	1,475	11	956	720,622
NON-OFWs	278	95,439	869	272,242	604	144,355	89	26,518	69	44,873	24	4,259	1,297	54	1,909	589,061
Foreign Nationals	479	17,191	865	25,104	987	32,413	97	3,938	193	6,908	0	939	0	0	3,560	86,493
Deceased OFs	0	6,139													0	6,139
	TOTAL ARRIVAL ON SEAPORTS: 73,757															

				TOTAL	ARRIVA	AL ON SEA	PORTS:	73,757						
ROFs	MA	NILA	CE	EBU	St	JBIC	BA	TAAN		OANGA	DAV	/AO	BATA	NGAS
	Now	Cumulative	Now	Cumulative	Now	Cumulative	Now	Cumulative	Now	Cumulative	Now	Cumulative	Now	Cumulative
SUBTOTAL	25	66,324	0	1,032	0	1,344	0	1,324	0	3,289	0	127	0	317
OFWs	25	66,324	0	1,032	0	1,344	0	1,324	0	3,289	0	127	0	317
Sea-based	25	66,324	0	1,032	0	1,344	0	1,324	0	3,289	0	127	0	317

Sources: 1) OSS Report dated 23 March 2022, 2) BOQ Report No. 673 dated 24 March 2022, 3) BOQ Human Remains Report No. 616 dated 24 March 2022, and 4) OCD BARMM Report dated 22 May 202

OUARANTINE

	ROF	s IN TREAT	MENT	AND MONIT	ORING	FACILITIES		
No. of QFs	Confirm	ed Positive	Ad	mitted	Rec	overed	D	eaths
44	Now	Cumulativa	Now	Cumulativa	Now	Cumulative	Now	Cumulative
11	5	32 256	1	76	4	32 151	0	29

Source: 1) BOQ Report No. 672 dated 23 March 2022, (Note: Figures from previous reports may differ due to data verification process

OSS-MROF BALIK PROBINSYA & UWIAN NA PROGRAM

	MODE			
ROFs ASSISTED	Air (NAIA T2)	Land (PITX)	Sea (N. Harbor)	GRAND TOTAL
THRU THEIR	Cumulative	Cumulative	Cumulative	
DEG THAT TOTAL	514,120	405,810	96,092	1,016,022

Sources: 1) OSS Report as of 23 March 2022. 2) PITX Report (Uwian Na Program) dated 24 March 2022 and *DOTr (Hatid Tulong Program) Report dated 14 May 2021. *Data starting from June 2 includes LSI and APOR.

RETURNING FILIPINOS FROM SABAH

	RETURNING FILIPINOS M SABAH:	3,289		
First Batch	July 5, 2020	395		
Second Batch	July 29, 2020	394		
Third Batch	August 13, 2020	400		
Fourth Batch	August 28, 2020	379		
Fifth Batch	September 24, 2020	400		
Sixth Batch	November 12, 2020	151		
Seventh Batch	December 13-20, 2020	Failed deportation due to force majeure		
Eighth Batch	March 7, 2021	316		
Ninth Batch	April 17, 2021	358		
Tenth Batch	May 22, 2021	496		

ource: 1) OCD BARMM Report dated 22 May 2021. (Note: Figures from previous reports may differ due to data verification process.)

OWWA COVID-19 RELATED ASSISTANCE TO OFWs (March 2020 - November 2021)

Returned to Home Regions	802,538	/
OFW Kalinga	829,067	

Source: 1) OWWA Monitoring Report dated November 2021.

REMAINS OF DECEASED OF

COL	INTRY OF O	RIGIN	CAUSE	F DEATH	
COUNTRY	NOW	CUMULATIVE	CUMULATIVE		
TOTAL	0	6,139		6,139	
Saudi Arabia	0	798	001/10 40	638	
USA	0	287	COVID-19		
United Arab Emirates	0	149	NON		
Qatar	0	67	COVID-19	5,501	
Kuwait	0	51			
Others	0	4.787	1		

Source: 1) BOQ Human Remains Report No. 673 dated 24 March 2022. (Note: Figures from previous reports may differ due to data verification process.)

Prepared by:

Reviewed by:

Approved by:

MS. ARIANNE JEWEL G. PEROLA Technical Support

MR. MARVU T. MANZANO, MDRM Civil Defense Officer III MS. SUSANA E. QUIAMBAO
Chief, Respose and Operational Coordination Division

Republic of the Philippines Inter-Agency Task Force FOR THE MANAGEMENT OF EMERGENCY INFECTIOUS DISEASE NATIONAL TASK FORCE COVID-19

Task Group on Management of Returning Overseas Filipinos

NARRATIVE REPORT 24 March 2022

ACTIONS TAKEN: Management of Returning Overseas Filipinos (MROF)

The Task Group on Management of Returning Overseas Filipinos (TG-MROF) was created by the National Incident Command-National Task Force COVID 19 to solely cater to the medical and social needs of Returning Overseas Filipinos (ROFs). The TG-MROF in coordination with various government agencies, private entities, and other task groups created to response with the prevailing crisis, regional task units, and local government agencies that are task to facilitate the safe return of the ROFs back to their home provinces.

Members: DND, DOTr, DOLE, DILG, DFA, DOT, DSWD, DOH, OCD, OWWA, BOQ, CAAP, MARINA, PCG, PNP and AFP

ARRIVALS: As of 23 March 2022, a total of <u>2,486,098</u> Returning Overseas Filipinos (ROFs) arrived at the NAIA Terminals 1, 2, and 3, Clark International Airport, Mactan-Cebu International Airport, Laoag International Airport, South Harbor, Subic, Bataan, Zamboanga, and Batangas Port. Of which, a total of <u>1,804,405</u> are OFWs (<u>1,083,783</u> are land-based and <u>720,622</u> are sea-based) and <u>589,061</u> are non-OFWs including <u>86,493</u> Foreign Nationals.

A total of $\underline{6,139}$ deceased ROFs had arrived in the country from 07 July 2020 – 24 March 2022. Of which, $\underline{634}$ died due to COVID-19.

QUARANTINE: As of 24 March 2022, a total of <u>32,256</u> ROFs were confirmed positive with COVID-19. Of which, <u>76</u> are admitted at <u>11</u> quarantine facilities, <u>32,151</u> were able to recover and <u>29</u> died.

OSS-MROF BALIK PROBINSYA AND UWIAN NA PROGRAM: As of 23 March 2022, a total of $\underline{1,016,022}$ ROFs were assisted back to their home provinces. Of which, $\underline{405,810}$ were assisted by land, $\underline{514,120}$ by air, and $\underline{96,092}$ by sea

OWWA COVID-19 RELATED ASSISTANCE TO OFWs: From March 2020 to 10 October, 2021, a total of **829,067** OFWs were assisted by OWWA on their "Returned to Home Regions" program and **801,037** OFWs are also assisted through "OFW Kalinga" program.

RETURNING FILIPINOS (REFs) from SABAH: As of 22 May 2021, a total of <u>3,289</u> REFs from Sabah had arrived in the country. While as of 21 June 2021, a total of <u>4,683</u> remaining Filipinos are still in Sabah for transfer.

Prepared by:

ARIANNE JEWEL G. PEROLA

Technical Support

Reviewed by:

MR. MARVIN T. MANZANO

Civil Defense Officer III

Approved by:

MS. ŠUŠANA QUIAMBAO

Chief, Response and Operational Coordination Division