## REPUBLIC OF THE PHILIPPINES

## NATIONAL DISASTER RISK REDUCTION AND MANAGEMENT COUNCIL

National Disaster Risk Reduction and Management Center, Camp Aguinaldo, Quezon City, Philippines

# NATIONAL TASK FORCE CORONAVIRUS DISEASE-2019 SITUATIONAL REPORT NO. 734

Issued on 1200H, 04 April 2022 Report Coverage: 03 April 2022

## **GLOBAL SITUATION**

The summary of total cases worldwide, countries and territories affected:



Source: WHO Global Data as of 04 April 2022

## PHILIPPINE SITUATION

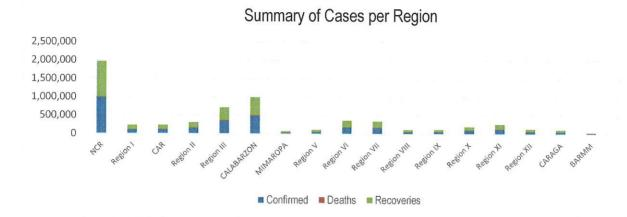
The summary of total cases, active cases, deaths and recoveries in the Philippines are as follows:

	TOTAL	NEW	REMARKS
TOTAL CASES	3,679,983	+225	
ACTIVE CASES	33,629		0.92%
DEATHS	59,370	+19	1.6% Case Fatality Rate
RECOVERIES	3,586,984	+1790	97.5% Case Recovery Rate

Source: COVID-19 Tracker as of 05 April 2022 (https://doh.gov.ph/covid19tracker)

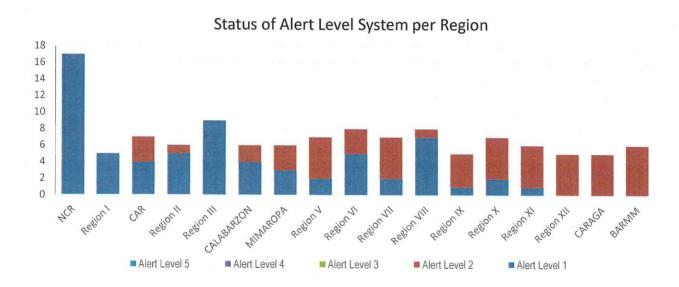
## CASES PER REGION

The summary of total cases, active cases, deaths and recoveries per Region are as follows:



## STATUS OF ALERT LEVEL SYSTEMS

The summary of Alert Level System as declared by the Interagency Task Force is as follows:



For the Chairperson, NDRRMC:

UNDERSECRETARY RICARDO B JALAD Executive Director, NDRRMC and Administrator, OCD

REFERENCES: Reports from World Health Organization Office of Civil Defense Department of Health Department of Foreign Affairs

NOTE:

Other reports are available upon request



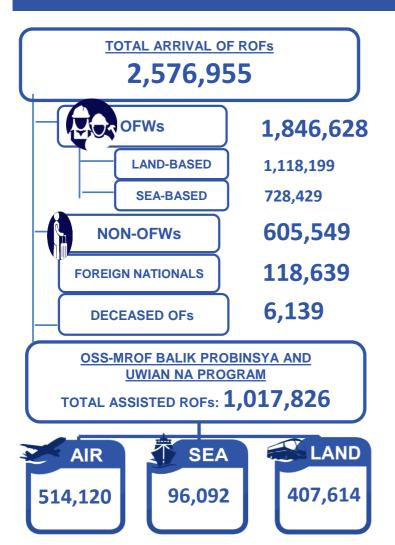
## Republic of the Philippines INTER-AGENCY TASK FORCE FOR THE MANAGEMENT OF EMERGING INFECTIOUS DISEASE NATIONAL TASK FORCE - COVID 19



## Task Group on Management of Returning Overseas Filipinos

**Summary Report** 

02 April 2022



## OWWA COVID-19 RELATED ASSISTANCE TO OFWS


RETURNED TO : 802,538

OFW KALINGA : 829,067

TOTAL NO. OF RETURNING FILIPINOS
FROM SABAH
(As of 22 May 2021)

3,289

## **HEALTH STATUS of ROFs**





#### Republic of the Philippines INTER-AGENCY TASK FORCE FOR THE MANAGEMENT OF EMERGING INFECTIOUS DISEASE

## NATIONAL TASK FORCE AGAINST COVID-19



### Task Group on Management of Returning Overseas Filipinos

#### TG-MROF Daily Operational Report as of 02 April 2022

	TOTAL ARRIVAL ON AIRPORTS: 2,496,432															
	NINOY AQUINO INTERNATIONAL AIRPORT		CLARK MACTAN-CEBU INTERNATIONAL INTERNATIONAL		LAOAG DAVAO SUBIC		BOHOL-PANGLAO									
ROFs	Terr	ninal 1	Tern	ninal 2	Tern	ninal 3		PORT		PORT	AIRPORT	AIRPORT	AIRPORT	AIRPORT	-	AL ARRIVAL OF
		ril 2020 - ril 2022)		ril 2020 - il 2022)		20 - 01 April 222)		ne 2020 - ril 2022)		ne 2020 - oril 2022	(18 June - 01 April 2022)	(27 June - 01 April 2022)	(18 June - 01 April 2022)	(Nov. 18 - 01 April 2022)	F	ROFs
	Now	Cumulative	Now	Cumulative	Now	Cumulative	Now	Cumulative	Now	Cumulative	Cumulative	Cumulative	Cumulative	Cumulative	Now	Cumulative
SUBTOTAL	2,514	616,754	3,538	748,618	5,230	612,614	732	257,513	0	217,364	405	20,137	22,808	219	13,422	2,576,955
OFWs	1,260	494,368	1,027	435,405	2,687	417,895	582	225,068	0	162,793	381	14,658	21,511	219	5,786	1,846,628
Land-based	1,099	378,843	811	259,825	2,378	245,539	508	128,036	0	71,674	352	13,740	20,036	154	4,796	1,118,199
Sea-based	161	115,525	216	175,580	309	172,356	74	97,032	0	91,119	29	918	1,475	11	990	728,429
NON-OFWs	284	98,434	912	278,469	1,037	149,939	42	27,229	0	45,762	24	4,341	1,297	54	2,275	605,549
Foreign Nationals	970	23,952	1,599	34,744	1,506	44,780	108	5,216	0	8,809	0	1,138	0	0	5,321	118,639
Deceased OFs	40	6,139													40	6,139
	TOTAL ARRIVAL ON SEAPORTS: 74,384															
ROFs	MANILA CEBU SUBIC		BA	TAAN		I-TAWI/ BOANGA	DA	VAO	ВАТ	ANGAS						
	Now	Cumulative	Now	Cumulative	Now	Cumulative	Now	Cumulative	Now	Cumulative	Now	Cumulative	Now	Cumulative	1	

1,329

1,329

1,344

1.344

Sea-based

SUBTOTAL

ROFs IN TREATMENT AND MONITORING FACILITIES								
No. of QFs	Confirmed Positive		Admitted		Recovered		Deaths	
11	Now	Cumulative	Now	Cumulative	Now	Cumulative	Now	Cumulative
	5	32,348	0	86	10	32,233	0	29

1,080

rce: 1) BOQ Report No. 683 dated 03 April 2022. (Note: Figures from previous reports may differ due to data verification proc

## OSS-MROF BALIK PROBINSYA & UWIAN NA PROGRAM ( May 25, 2020 - February 25, 2022)

	MODI			
ROFs ASSISTED THRU THEIR	Air (NAIA T2)	Land (PITX)	Sea (N. Harbor)	GRAND TOTAL
DESTINATION	Cumulative	Cumulative	Cumulative	
	514,120	407,614	96,092	1,017,826

Sources: 1) OSS Report as of 3 April 2022, 2) PITX Report (Uwian Na Program) da dated 14 May 2021. "Data starting from June 2 includes LSI and APOR. (Note: Figures from previous reports may differ due to data verification process.)

### RETURNING FILIPINOS FROM SABAH

66,927

66,927

66,927

103

TOTAL NO. OF R	3,289					
FROM	0,200					
First Batch	July 5, 2020	395				
Second Batch	July 29, 2020	394				
Third Batch	August 13, 2020	400				
Fourth Batch	August 28, 2020	379				
Fifth Batch	September 24, 2020	400				
Sixth Batch	November 12, 2020	151				
Seventh Batch	December 13-20, 2020	Failed deportation due to force majeure				
Eighth Batch	March 7, 2021	316				
Ninth Batch	April 17, 2021	358				
Tenth Batch	May 22, 2021	496				
As of June 21, 202	As of June 21, 2021, <b>4,683</b> remaining Filipinos are still in Sabah for transfer.					

Source: 1) OCD BARMM Report dated 22 May 2021. (Note: Figures from previous reports may differ due to data verification process.)

## OWWA COVID-19 RELATED ASSISTANCE TO OFWs (March 2020 - November 2021)

Returned to Home Regions	802,538
OFW Kalinga	829,067

127

317

317

317

Source: 1) OWWA Monitoring Report dated November 2021.

3,289

#### REMAINS OF DECEASED OFs

COL	CAUSE	CAUSE OF DEATH			
COUNTRY	CUM	CUMULATIVE			
TOTAL	40	6,139		6,139	
Saudi Arabia	0	798	COVID-19	638	
USA	0	287	COVID-19		
United Arab Emirates	0	149	NON	E E04	
Qatar	0	67	COVID-19	5,501	
Kuwait	0	51			
Others	40	4 787			

Reviewed by: Prepared by: Approved by:

> SGD MS. SHARMAIN B. TUYAY Technical Support MR. MARVIN T. MANZANO, MDRM Civil Defense Officer III

SGD MS. SUSANA E. QUIAMBAO
Chief, Response and Operational Coordination Division

## Republic of the Philippines Inter-Agency Task Force FOR THE MANAGEMENT OF EMERGENCY INFECTIOUS DISEASE NATIONAL TASK FORCE COVID-19

## Task Group on Management of Returning Overseas Filipinos

## NARRATIVE REPORT 03 April 2022

ACTIONS TAKEN: Management of Returning Overseas Filipinos (MROF)

The Task Group on Management of Returning Overseas Filipinos (TG-MROF) was created by the National Incident Command-National Task Force COVID 19 to solely cater to the medical and social needs of Returning Overseas Filipinos (ROFs). The TG-MROF in coordination with various government agencies, private entities, and other task groups created to response with the prevailing crisis, regional task units, and local government agencies that are task to facilitate the safe return of the ROFs back to their home provinces.

**Members:** DND, DOTr, DOLE, DILG, DFA, DOT, DSWD, DOH, OCD, OWWA, BOQ, CAAP, MARINA, PCG, PNP and AFP

ARRIVALS: As of 02 April 2022, a total of <a href="2.576,955">2,576,955</a> Returning Overseas Filipinos (ROFs) arrived at the NAIA Terminals 1, 2, and 3, Clark International Airport, Mactan-Cebu International Airport, Laoag International Airport, South Harbor, Subic, Bataan, Zamboanga, and Batangas Port. Of which, a total of <a href="1.5846,628">1,846,628</a> are OFWs (1,118,199) are land-based and <a href="7.28,429">7.28,429</a> are sea-based) and <a href="6.05,549">605,549</a> are non-OFWs including <a href="1.5846,638">118,639</a> Foreign Nationals.

A total of <u>6,139</u> deceased ROFs had arrived in the country from 07 July 2020 – 01 April 2022. Of which, <u>634</u> died due to COVID-19.

**QUARANTINE**: As of 03 April 2022, a total of <u>32,348</u> ROFs were confirmed positive with COVID-19. Of which, <u>86</u> are admitted at <u>11</u> quarantine facilities, <u>32,233</u> were able to recover and <u>29</u> died.

OSS-MROF BALIK PROBINSYA AND UWIAN NA PROGRAM: As of 03 April 2022, a total of 1,017,826 ROFs were assisted back to their home provinces. Of which, 407,614 were assisted by land, 514,120 by air, and 96,092 by sea

**OWWA COVID-19 RELATED ASSISTANCE TO OFWs**: From March 2020 to 10 October, 2021, a total of **829,067** OFWs were assisted by OWWA on their "Returned to Home Regions" program and **801,037** OFWs are also assisted through "OFW Kalinga" program.

**RETURNING FILIPINOS (REFs) from SABAH:** As of 22 May 2021, a total of <u>3,289</u> REFs from Sabah had arrived in the country. While as of 21 June 2021, a total of <u>4,683</u> remaining Filipinos are still in Sabah for transfer.

Prepared by:

Reviewed by:

SGD SHARMAIN B. TUYAY Technical Support SGD MR. MARVIN T. MANZANO Civil Defense Officer III

Approved by:

SGD MS. SUSANA QUIAMBAO

Chief, Response and Operational Coordination Division



# Republic of the Philippines INTER-AGENCY TASK FORCE FOR THE MANAGEMENT OF EMERGING INFECTIOUS DISEASE NATIONAL TASK FORCE - COVID-19 TASK GROUP RESOURCE MANAGEMENT AND LOGISTICS



## Situation Report As of 04 April 2022

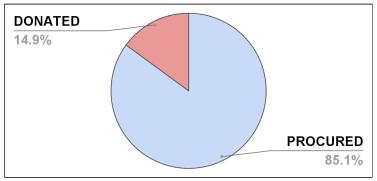
#### I. DOH-OCD DISTRIBUTION OF SUPPLIES

PARTICULARS	DISPATCHED (PROCURED)	DISPATCHED (DONATED)	DISPATCHED (TOTAL)
Protective Gown	5,509,879	181,635	5,691,514
Protective Suit (Clothing)	5,969,794	213,305	6,183,099
Masks (Surgical)	23,357,079	8,417,576	31,774,655
Head Cover	5,952,274	35,250	5,987,524
Shoe Cover	6,321,149	82,770	6,403,919
Gloves (Surgical)	14,307,812	1,175,900	15,483,712
Goggles	1,050,811	284,498	1,335,309
Masks (N95)	6,224,329	432,025	6,656,354
Masks (KN95)	2,986,742	793,648	3,780,390
Face Shield	4,797,169	468,727	5,265,896
Non-Invasive Ventilator	0	30	30
Alcohol (500ml)	12,608	46,832	59,440

Most distributed medical supply (Procured)	Surgical Mask (23,357,079) pieces
Most distributed medical supply (Donated)	Surgical Mask (8,417,576) pieces
Average Dispatch Percentage (Combined)	96.59%

#### II. SUMMARY OF PROCURED AND DONATED ITEMS

Total Items Dispatched	114,590,039 individual pieces
Total Procured Items Dispatched	97,467,814 individual pieces
Total Donated Items Dispatched	17,122,225 individual pieces



## III. STATUS OF PROCURED COVID-19 ANTIGEN KITS

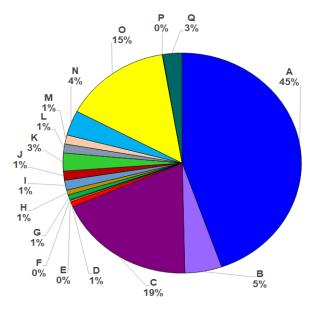
ВАТСН	TOTAL PROCURED	TOTAL DISPATCHED	BALANCE
BATCH 1 (ABBOTT)	500,000	500,000	0
- BAICH I (ABBOTT)	300,000	100.00%	0.00%
BATCH 2 (SD BIOSENSOR)	E0 000	50,000	0
BAICH 2 (3D BIOSENSOK)	50,000	100.00%	0.00%
DATCH 2 (DADICENI)	15 500	15,500	0
BATCH 3 (RAPIGEN)	15,500	100.00%	0.00%

## IV. DONATIONS MONITORING (as of 20 April 2021)

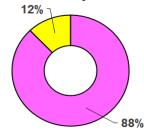
A. Financial Donations Received by OCD

A. I manda Bonations Received by Cob							
	Α		P 16,901,934.27				
	В	ANONYMOUS	P 1,903,100.00				
	С	ВЈМР	P 7,151,337.94				
	D	DBM	P 273,170.00				
	E	DENR	P 88,500.00				
	F	DILG	P 45,000.00				
	G	DOE	P 273,165.10				
	Н	DOJ	P 273,165.00				
	1	MALACAÑANG	P 546,330.20				
	J	MMDA	P 510,000.00				
	K	NICA	P 1,000,000.00				
	L	NSC	P 500,000.00				
	М	OCD	P 499,700.00				
	Ν	PHILIPPINE MARINE	P 1,390,350.00				
	0	PHILIPPINE NAVY	P 5,506,950.00				
	Р	PRIVATE DONATIONS	P 15,000.00				
	Q	TRANSGLOBAL	P 1,000,000.00				
	CONSOLIDATIONS						
DOME	ESTI	C CASH DONATIONS RECEIV	/ED BY OCD				

рнр 37,877,702.51



## B. Summary of Utilization for Cash Donations (as of 20 April 2021)



Total Cash Donations Received by OCD	Php 37,877.702.51
Cash Donations Utilized	Php 33,279,155.13
Funds Available	Php 4,583,547.38

C. Donations Summary

	DOMESTIC DONATION	INTERNATIONAL DONATION	GRAND TOTAL
MEDICAL SUPPLIES AND EQUIPMENT	8743	561	9304
WATER AND FOOD ITEMS	1990	4	1994
NON-FOOD ITEMS	1404	32	1436
SERVICES	165	6	171
CASH	166	-	166
VARIOUS DONATIONS	137	24	161
OTHERS	37	-	37
VACCINES	12	8	20
RENTALS	3	-	3
Total	12657	635	13292

Prepared by: Reviewed by

JOEL G EUGENIO Duty Staff

JOSE ANGELO A MANGAOANG Officer-on-duty

Approved by:

DIRECTOR BERNARDO RAFAELITO R ALEJANDRO IV, CESO IV, MNSA Head, Task Group Resource Management and Logistics