

NATIONAL DISASTER RISK REDUCTION AND MANAGEMENT COUNCIL

National Disaster Risk Reduction and Management Center, Camp Aguinaldo, Quezon City, Philippines

NATIONAL TASK FORCE CORONAVIRUS DISEASE-2019 SITUATIONAL REPORT NO. 735

Issued on 1200H, 05 April 2022 Report Coverage: 04 April 2022

GLOBAL SITUATION

The summary of total cases worldwide, countries and territories affected:



PHILIPPINE SITUATION

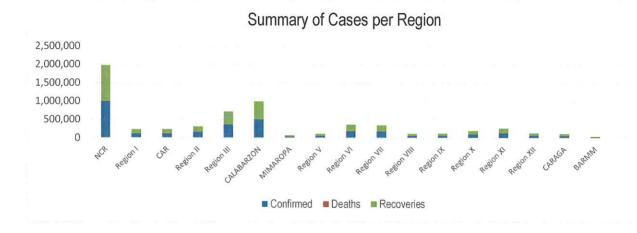
The summary of total cases, active cases, deaths and recoveries in the Philippines are as follows:

	TOTAL	NEW	REMARKS
TOTAL CASES	3,680,244	+265	
ACTIVE CASES	32,463		0.88%
DEATHS	59,422	+19	1.6% Case Fatality Rate
RECOVERIES	3,588,359	+1790	97.5% Case Recovery Rate

Source: COVID-19 Tracker as of 06 April 2022 (https://doh.gov.ph/covid19tracker)

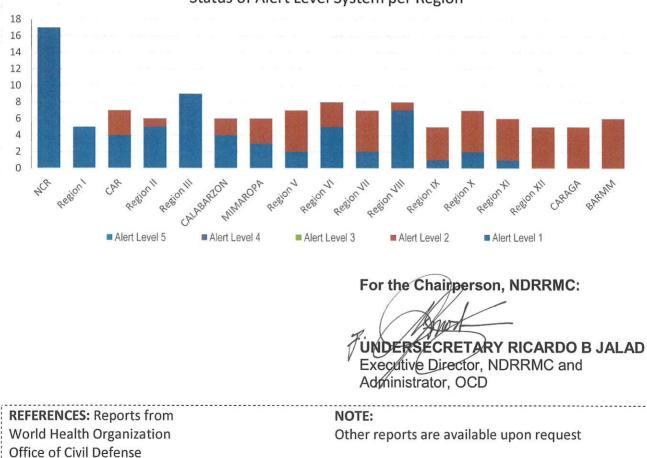
CASES PER REGION

The summary of total cases, active cases, deaths and recoveries per Region are as follows:



STATUS OF ALERT LEVEL SYSTEMS

The summary of Alert Level System as declared by the Interagency Task Force is as follows:



Status of Alert Level System per Region

Department of Health Department of Foreign Affairs



Republic of the Philippines INTER-AGENCY TASK FORCE FOR THE MANAGEMENT OF EMERGING INFECTIOUS DISEASE NATIONAL TASK FORCE - COVID-19 TASK GROUP RESOURCE MANAGEMENT AND LOGISTICS



Situation Report As of 05 April 2022

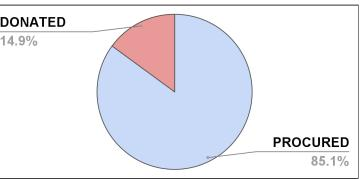
I. DOH-OCD DISTRIBUTION OF SUPPLIES

PARTICULARS	DISPATCHED (PROCURED)	DISPATCHED (DONATED)	DISPATCHED (TOTAL)
Protective Gown	5,509,879	181,635	5,691,514
Protective Suit (Clothing)	5,969,794	213,305	6,183,099
Masks (Surgical)	23,357,079	8,417,576	31,774,655
Head Cover	5,952,274	35,250	5,987,524
Shoe Cover	6,321,149	82,770	6,403,919
Gloves (Surgical)	14,307,812	1,175,900	15,483,712
Goggles	1,050,811	284,498	1,335,309
Masks (N95)	6,224,329	432,025	6,656,354
Masks (KN95)	2,986,742	793,648	3,780,390
Face Shield	4,797,169	468,727	5,265,896
Non-Invasive Ventilator	0	30	30
Alcohol (500ml)	12,608	46,832	59,440

Most distributed medical supply (Procured)	Surgical Mask (23,357,079) pieces
Most distributed medical supply (Donated)	Surgical Mask (8,417,576) pieces
Average Dispatch Percentage (Combined)	96.59%

II. SUMMARY OF PROCURED AND DONATED ITEMS

Total Items	114,590,039 individual	1
Dispatched	pieces	
Total Procured	97,467,814 individual	
Items Dispatched	pieces	
Total Donated	17,122,225 individual	
Items Dispatched	pieces	

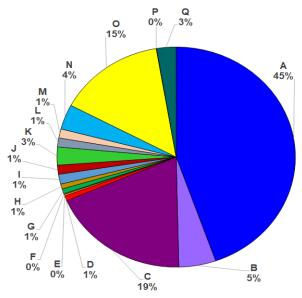


III. STATUS OF PROCURED COVID-19 ANTIGEN KITS

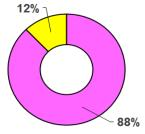
BATCH	TOTAL PROCURED	TOTAL DISPATCHED	BALANCE
	E00.000	500,000	0
BATCH 1 (ABBOTT)	500,000	100.00%	0.00%
BATCH 2 (SD BIOSENSOR)	E0 000	50,000	0
DAICH 2 (3D DIUSENSUR)	50,000	100.00%	0.00%
	15 500	15,500	0
BATCH 3 (RAPIGEN)	15,500	100.00%	0.00%

IV. DONATIONS MONITORING (as of 20 April 2021)

А	AFP	ived by OCD P 16,901,934.27
в	ANONYMOUS	P 1,903,100.00
С	BJMP	P 7,151,337.94
D	DBM	P 273,170.00
Е	DENR	P 88,500.00
F	DILG	P 45,000.00
G	DOE	P 273,165.10
н	DOJ	P 273,165.00
1	MALACAÑANG	P 546,330.20
J	MMDA	P 510,000.00
К	NICA	P 1,000,000.00
L	NSC	P 500,000.00
М	OCD	P 499,700.00
N	PHILIPPINE MARINE	P 1,390,350.00
0	PHILIPPINE NAVY	P 5,506,950.00
Р	PRIVATE DONATIONS	P 15,000.00
Q	TRANSGLOBAL CONSOLIDATIONS	P 1,000,000.00
EST	C CASH DONATIONS REC	CEIVED BY OCD
	рнр 37,877,702.	51



B. Summary of Utilization for Cash Donations (as of 20 April 2021)



Total Cash Donations Received by OCD	Php 37,877.702.51
Cash Donations Utilized	Php 33,279,155.13
Funds Available	Php 4,583,547.38

C. Donations Summary

	DOMESTIC DONATION	INTERNATIONAL DONATION	GRAND TOTAL
MEDICAL SUPPLIES AND EQUIPMENT	8743	561	9304
WATER AND FOOD ITEMS	1990	4	1994
NON-FOOD ITEMS	1404	32	1436
SERVICES	165	6	171
CASH	166	-	166
VARIOUS DONATIONS	137	24	161
OTHERS	37	-	37
VACCINES	12	8	20
RENTALS	3	-	3
Total	12657	635	13292

Prepared by:

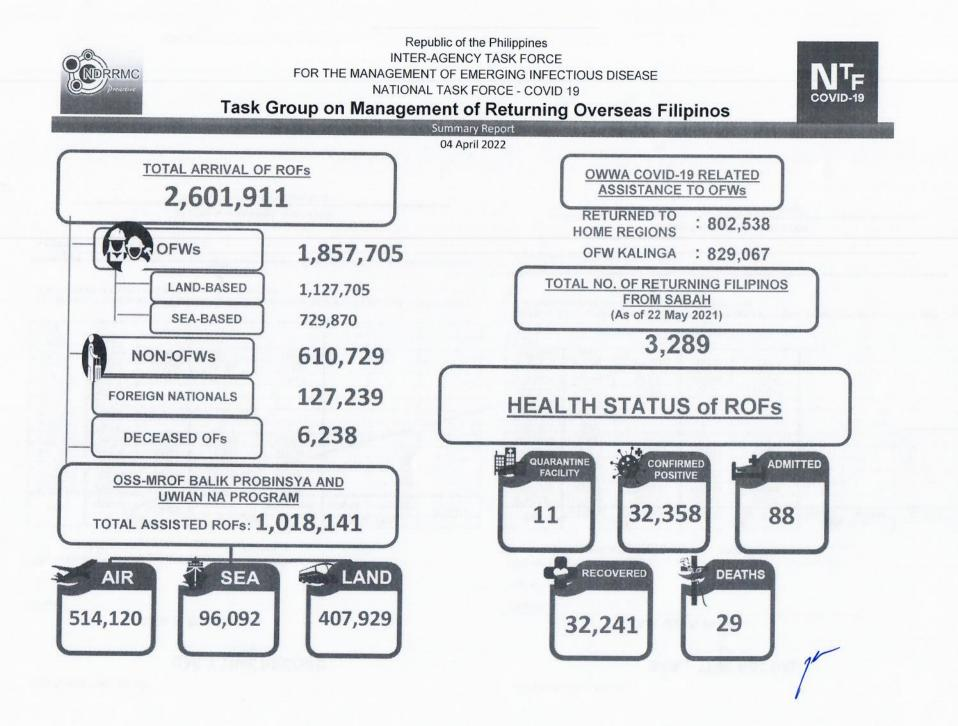
~ JOEL G EUGENIO Duty Staff

Reviewed by

JOSE ANGELO A MANGAOANG Officer-on-duty

DIRECTOR BERNARDO RAFAELITO R ALEJANDRO IV, CESO IV, MNSA Head, Task Group Resource Management and Logistics

Approved by:





Republic of the Philippines INTER-AGENCY TASK FORCE FOR THE MANAGEMENT OF EMERGING INFECTIOUS DISEASE NATIONAL TASK FORCE AGAINST COVID-19 Task Group on Management of Returning Overseas Filipinos



TG-MROF Daily Operational Report as of 04 April 2022

				TOTA	L ARRIV	AL ON AIR	PORTS:	2,521,289	1	-										
		NINOY AQU	JINO INTE	RNATIONAL	AIRPORT	11		CLARK				CLARK		N-CEBU	LAOAG	DAVAO	SUBIC	BOHOL-PANGLAO		
ROFs	Tern	ninal 1	Tem	ninal 2	Terr	ninal 3		PORT		PORT	AIRPORT	AIRPORT	AIRPORT	AIRPORT	GRAND TOTA	L ARRIVAL OF				
		ril 2020 - ril 2022)		ril 2020 - il 2022)		20 - 03 April 22)		ne 2020 - ril 2022)		ne 2020 - ril 2022	(18 June - 03 April 2022)	(27 June - 03 April 2022)	(18 June - 03 April 2022)	(Nov. 18 - 03 April 2022)	R	DFs				
	Now	Cumulative	Now	Cumulative	Now	Cumulative	Now	Cumulative	Now	Cumulative	Cumulative	Cumulative	Cumulative	Cumulative	Now	Cumulative				
SUBTOTAL	2,532	622,146	2,494	755,062	4,854	622,320	660	259,074	448	218,968	405	20,287	22,808	219	12,469	2,601,911				
OFWs	1,407	497,461	521	436,848	2,334	422,725	473	226,124	154	163,392	381	14,714	21,511	219	5,119	1,857,70				
Land-based	1,221	381,666	404	260,941	2,002	249,774	419	128,950	121	72,167	352	13,795	20,036	154	4,167	1,127,835				
Sea-based	186	115,795	117	175,907	332	172,951	54	97,174	33	91,225	29	919	1,475	11	952	729,870				
NON-OFWs	521	99,315	914	280,745	753	151,473	88	27,401	90	46,058	24	4,362	1,297	54	2,366	610,72				
Foreign Nationals	604	25,370	1,059	37,469	1,767	48,122	99	5,549	204	9,518	0	1,211	0	0		127,23				
Deceased OFs	40	6,238				de									40	6,23				
				TOTA	LARRIVA	L ON SEA	PORTS:	74.384												
ROFs	MAI	NILA	CE	BU	SU	BIC	BA	TAAN		-TAWI/ OANGA	DAV	IAO	BATA	INGAS						
	Now	Cumulative	Now	Cumulative	Now	Cumulative	Now	Cumulative	Now	Cumulative	Now	Cumulative	Now	Cumulative						
SUBTOTAL	103	66,927	0	1,080	Ö	1,344	0	1,329	0	3,289	0	98	127	317						
OFWs	103	66,927	0	1,080	0	1,344	0	1,329	0	3,289	0	98	127	317						
Sea-based	103	66,927	0	1,080	0	1,344	0	1,329	0	3.289	0	98	127	317						

 Sear-based
 103
 66,927
 0
 1,080
 0
 1,344
 0
 1,329
 0
 3,289
 0

 Sources:
 1) 0SS Report dated 03 April 2022.
 3) BOQ April 2022.
 3) BOQ Human Remains Report No. 627 dated 04 April 2022.
 3) BOQ Human Remains Report No. 627 dated 04 April 2022.
 4) OCD BARMM Report dated 22 May 20230

	ROF	s IN TREAT	MENT	AND MONIT	ORING	FACILITIES		
No. of QFs	Confirm	Confirmed Positive		Admitted		Recovered		eaths
44	Now	Camulative	Now	Cumulative	Now	Cumulative	Now	Cumulative
	10	32,358	8	88	2	32,241	0	29

OSS-MROF BALIK PROBINSYA & UWIAN NA PROGRAM

February 25, 2022)

	MODE	OF TRANSPORT	ATION	
ROFs ASSISTED	Air (NAIA T2)	Land (PITX)	Sea (N. Harbor)	GRAND TOTAL
DESTINATION	Cumulative	Cumulative	Cumulative	
	514,120	407,929	96,092	1.018.141

dated 14 May 2021. *Data starting from June 2 includes LSI and APOR. (Note: Figures from previous reports may differ due to data verification process.)

	RETURNING FILIPINOS M SABAH:	3,289
First Batch	July 5, 2020	395
Second Batch	July 29, 2020	394
Third Batch	August 13, 2020	400
Fourth Batch	August 28, 2020	379
Fifth Batch	September 24, 2020	400
Sixth Batch	November 12, 2020	151
Seventh Batch	December 13-20, 2020	Failed deportation due to force majeure
Eighth Batch	March 7, 2021	316
Ninth Batch	April 17, 2021	358
Tenth Batch	May 22, 2021	496

Source: 1) OCD BARMM Report dated 22 May 2021 (Note: Figures from previous reports may differ due to data verification process.)





Approved by:



OWWA COVID-19 RELATED ASSISTANCE TO OFWs **Returned to Home Regions** 802,538 OFW Kalinga 829.067 Source: 1) OWWA Monitoring Report dated November 2021

REMAINS OF DECEASED OFS

COUNTRY OF ORIGIN			CAUSE OF DEATH	
COUNTRY	NOW	CUMULATIVE	CUMULATIVE	
TOTAL	40	6,238		6,238
Saudi Arabia	0	798	COVID-19	640
USA	0	287		
United Arab Emirates	0	149	NON COVID-19	5,598
Qatar	0	67		
Kuwait	0	51		
Others	40	4,886		

rce: 1) BOQ Human Remains Report No. 621 dated 29 March 2022. te: Figures from previous reports may differ that dated 29 March 2022. cess)

Republic of the Philippines Inter-Agency Task Force FOR THE MANAGEMENT OF EMERGENCY INFECTIOUS DISEASE NATIONAL TASK FORCE COVID-19 Task Group on Management of Returning Overseas Filipinos

NARRATIVE REPORT 04 April 2022

ACTIONS TAKEN: Management of Returning Overseas Filipinos (MROF)

The Task Group on Management of Returning Overseas Filipinos (TG-MROF) was created by the National Incident Command-National Task Force COVID 19 to solely cater to the medical and social needs of Returning Overseas Filipinos (ROFs). The TG-MROF in coordination with various government agencies, private entities, and other task groups created to response with the prevailing crisis, regional task units, and local government agencies that are task to facilitate the safe return of the ROFs back to their home provinces.

Members: DND, DOTr, DOLE, DILG, DFA, DOT, DSWD, DOH, OCD, OWWA, BOQ, CAAP, MARINA, PCG, PNP and AFP

ARRIVALS: As of 04 April 2022, a total of <u>2.601,911</u> Returning Overseas Filipinos (ROFs) arrived at the NAIA Terminals 1, 2, and 3, Clark International Airport, Mactan-Cebu International Airport, Laoag International Airport, South Harbor, Subic, Bataan, Zamboanga, and Batangas Port. Of which, a total of <u>1.857,705</u> are OFWs (<u>1.127,835</u> are land-based and <u>729,870</u> are sea-based) and <u>610,729</u> are non-OFWs including <u>127,239</u> Foreign Nationals.

A total of <u>6,238</u> deceased ROFs had arrived in the country from 07 July 2020 – 04 April 2022. Of which, <u>634</u> died due to COVID-19.

QUARANTINE: As of 04 April 2022, a total of <u>32,358</u> ROFs were confirmed positive with COVID-19. Of which, <u>88</u> are admitted at <u>11</u> quarantine facilities, <u>32,2413</u> were able to recover and <u>29</u> died.

OSS-MROF BALIK PROBINSYA AND UWIAN NA PROGRAM: As of 03 April 2022, a total of <u>1,018,141</u> ROFs were assisted back to their home provinces. Of which, <u>407,929</u> were assisted by land, <u>514,120</u> by air, and <u>96,092</u> by sea

OWWA COVID-19 RELATED ASSISTANCE TO OFWs: From March 2020 to 10 October, 2021, a total of <u>829,067</u> OFWs were assisted by OWWA on their "Returned to Home Regions" program and <u>801,037</u> OFWs are also assisted through "OFW Kalinga" program.

RETURNING FILIPINOS (REFs) from SABAH: As of 22 May 2021, a total of <u>3,289</u> REFs from Sabah had arrived in the country. While as of 21 June 2021, a total of <u>4,683</u> remaining Filipinos are still in Sabah for transfer.

Prepared by:

SHARM AIN B. TUYAY Technidal Support

Approved by:

Reviewed by:

MR. MARVIN T. MANZANO Civil Defense Officer III

MS. SUSANA QUIAMBAO Chief, Response and Operational Coordination Division