

REPUBLIC OF THE PHILIPPINES

NATIONAL DISASTER RISK REDUCTION AND MANAGEMENT COUNCIL

National Disaster Risk Reduction and Management Center, Camp Aguinaldo, Quezon City, Philippines

NATIONAL TASK FORCE CORONAVIRUS DISEASE-2019 SITUATIONAL REPORT NO. 742

Issued on 1200H, 13 April 2022 Report Coverage: 12 April 2022

GLOBAL SITUATION

The summary of total cases worldwide, countries and territories affected:



Source: WHO Global Data as of 12 April 2022

PHILIPPINE SITUATION

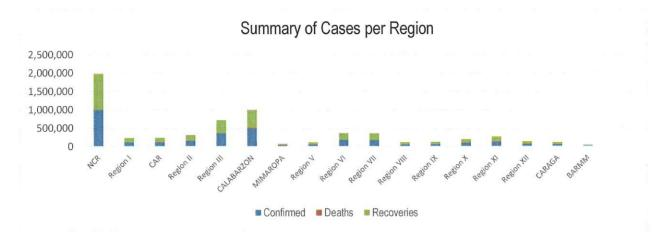
The summary of total cases, active cases, deaths and recoveries in the Philippines are as follows:

	TOTAL	NEW	REMARKS
TOTAL CASES	3,682,083	+233	
ACTIVE CASES	25,134		0.74% Positivity Rate
DEATHS	59,778	+113	1.6% Case Fatality Rate
RECOVERIES	3,595,817	+1261	97.6% Case Recovery Rate

Source: COVID-19 Tracker as of 12 April 2022 (https://doh.gov.ph/covid19tracker)

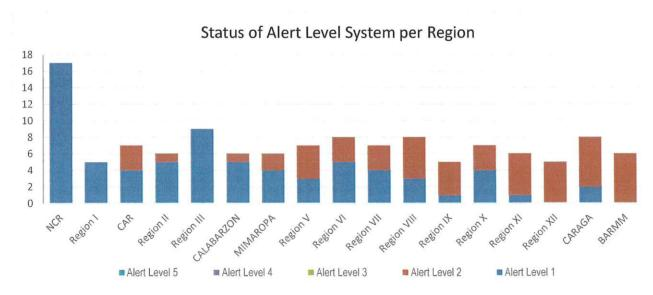
CASES PER REGION

The summary of total cases, active cases, deaths and recoveries per Region are as follows:



STATUS OF ALERT LEVEL SYSTEMS

The summary of Alert Level System as declared by the Interagency Task Force is as follows:



Source: IATF Resolution No. 165-E, s. 2022

For the Chairperson, NDRRMC:

UNDERSECRETARY RICARDO B JALAD
Executive Director, NDRRMC and
Administrator, OCD

REFERENCES: Reports from World Health Organization Office of Civil Defense Department of Health

NOTE:

Other reports are available upon request



Republic of the Philippines INTER-AGENCY TASK FORCE FOR THE MANAGEMENT OF EMERGING INFECTIOUS DISEASE NATIONAL TASK FORCE - COVID-19 TASK GROUP RESOURCE MANAGEMENT AND LOGISTICS



Situation Report As of 12 April 2022

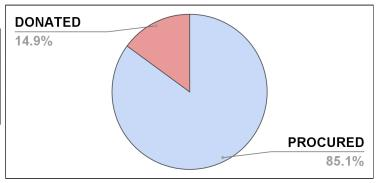
I. DOH-OCD DISTRIBUTION OF SUPPLIES

PARTICULARS	DISPATCHED (PROCURED)	DISPATCHED (DONATED)	DISPATCHED (TOTAL)
Protective Gown	5,509,879	181,635	5,691,514
Protective Suit (Clothing)	5,969,794	213,305	6,183,099
Masks (Surgical)	23,357,079	8,417,576	31,774,655
Head Cover	5,952,274	35,250	5,987,524
Shoe Cover	6,321,149	82,770	6,403,919
Gloves (Surgical)	14,307,812	1,175,900	15,483,712
Goggles	1,050,811	284,498	1,335,309
Masks (N95)	6,224,329	432,025	6,656,354
Masks (KN95)	2,986,742	793,648	3,780,390
Face Shield	4,797,169	468,727	5,265,896
Non-Invasive Ventilator	0	30	30
Alcohol (500ml)	12,608	46,832	59,440

Most distributed medical supply (Procured)	Surgical Mask (23,357,079) pieces
Most distributed medical supply (Donated)	Surgical Mask (8,417,576) pieces
Average Dispatch Percentage (Combined)	96.59%

II. SUMMARY OF PROCURED AND DONATED ITEMS

Total Items Dispatched	114,590,039 individual pieces
Total Procured Items Dispatched	97,467,814 individual pieces
Total Donated Items Dispatched	17,122,225 individual pieces



III. STATUS OF PROCURED COVID-19 ANTIGEN KITS

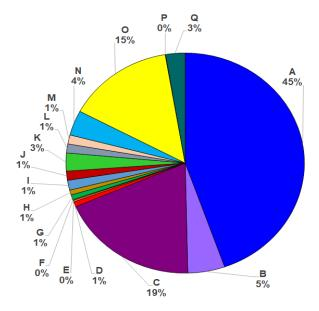
ВАТСН	TOTAL PROCURED	TOTAL DISPATCHED	BALANCE
BATCH 1 (ABBOTT)	E00 000	500,000	0
'BAICH I (ABBUIT)	500,000	100.00%	0.00%
BATCH 2 (SD BIOSENSOR)	E0 000	50,000	0
BAICH 2 (3D BIOSENSOK)	50,000	100.00%	0.00%
DATCH 2 (DADICENI)	15 500	15,500	0
BATCH 3 (RAPIGEN)	15,500	100.00%	0.00%

IV. DONATIONS MONITORING (as of 20 April 2021)

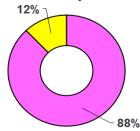
A. Financial Donations Received by OCD

Α.	. Financial Donations Received by OCD									
			P 16,901,934.27							
	В	ANONYMOUS	P 1,903,100.00							
	O	BJMP	P 7,151,337.94							
	D	DBM	P 273,170.00							
	Е	DENR	P 88,500.00							
	F	DILG	P 45,000.00							
	G	DOE	P 273,165.10							
	Τ	DOJ	P 273,165.00							
	1	MALACAÑANG	P 546,330.20							
	J	MMDA	P 510,000.00							
	K	NICA	P 1,000,000.00							
	L	NSC	P 500,000.00							
	М	OCD	P 499,700.00							
	Ν	PHILIPPINE MARINE	P 1,390,350.00							
	0	PHILIPPINE NAVY	P 5,506,950.00							
	Р	PRIVATE DONATIONS	P 15,000.00							
	Q	TRANSGLOBAL	P 1,000,000.00							
		CONSOLIDATIONS								
ΛE	STI	C CASH DONATIONS RECEIV	/ED BY OCD							

РНР 37,877,702.51



B. Summary of Utilization for Cash Donations (as of 20 April 2021)



Total Cash Donations Received by OCD	Php 37,877.702.51
Cash Donations Utilized	Php 33,279,155.13
Funds Available	Php 4,583,547.38

C. Donations Summary

	DOMESTIC DONATION	INTERNATIONAL DONATION	GRAND TOTAL
MEDICAL SUPPLIES AND EQUIPMENT	8743	561	9304
WATER AND FOOD ITEMS	1990	4	1994
NON-FOOD ITEMS	1404	32	1436
SERVICES	165	6	171
CASH	166	-	166
VARIOUS DONATIONS	137	24	161
OTHERS	37	-	37
VACCINES	12	8	20
RENTALS	3	-	3
Total	12657	635	13292

Prepared by:/

Reviewed by

GERRY JONES M BASILIO

Duty/Staff

JOSE ANGELO A MANGAOANG

Officer-on-duty

Approved by:

DIRECTOR BERNARDO RAFAELITO R ALEJANDRO IV, CESO IV, MNSA

Head, Task Group Resource Management and Logistics



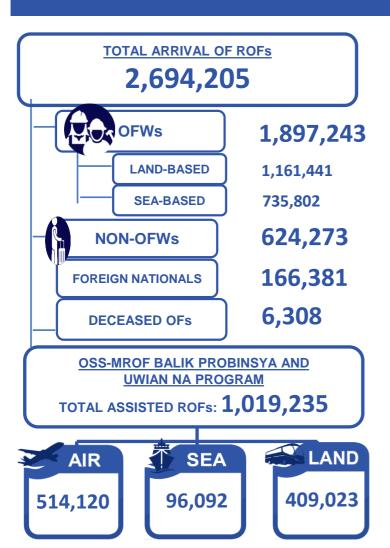
Republic of the Philippines INTER-AGENCY TASK FORCE FOR THE MANAGEMENT OF EMERGING INFECTIOUS DISEASE NATIONAL TASK FORCE - COVID 19



Task Group on Management of Returning Overseas Filipinos

Summary Report

12 April 2022



OWWA COVID-19 RELATED ASSISTANCE TO OFWs

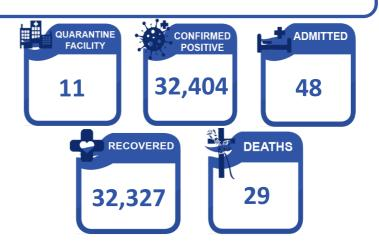
RETURNED TO : 802,538

OFW KALINGA : 829,067

TOTAL NO. OF RETURNING FILIPINOS
FROM SABAH
(As of 22 May 2021)


3,289

HEALTH STATUS of ROFs





Republic of the Philippines INTER-AGENCY TASK FORCE FOR THE MANAGEMENT OF EMERGING INFECTIOUS DISEASE NATIONAL TASK FORCE AGAINST COVID-19





TG-MROF Daily Operational Report as of 12 April 2022

ARRIVALS

	TOTAL ARRIVAL ON AIRPORTS: 2,613,009															
		NINOY AQ	JINO INTE	RNATIONAL	AIRPORT			ARK ATIONAL		AN-CEBU IATIONAL	LAOAG	DAVAO	SUBIC	BOHOL-PANGLAO AIRPORT	00 AND TOT	
ROFs	Tern	ninal 1	Tern	ninal 2	Tern	ninal 3	AIRI	PORT	AIR	PORT	AIRPORT	AIRPORT	AIRPORT	AIRPORT		AL ARRIVAL OF
		il 2020 - ril 2022)		ril 2020 - ril 2022)		y 2020 - ·il 2022)		ne 2020 - ril 2022)		ne 2020 - oril 2022)	(18 June - 11 April 2022)	(27 June - 11 April 2022)	(18 June - 11 April 2022)	(Nov. 18 - 11 April 2022)	r	KOFS
	Now	Cumulative	Now	Cumulative	Now	Cumulative	Now	Cumulative	Now	Cumulative	Cumulative	Cumulative	Cumulative	Cumulative	Now	Cumulative
SUBTOTAL	2,704	643,128	3,301	779,762	3,796	658,385	496	264,608	401	222,859	405	20,835	22,808	219	12,287	2,694,205
OFWs	1,633	508,451	732	442,457	1,901	440,236	333	229,570	162	164,696	381	14,888	21,511	219	4,904	1,897,243
Land-based	1,515	391,877	550	265,508	1,542	264,585	269	131,876	89	73,088	352	13,965	20,036	154	3,965	1,161,441
Sea-based	118	116,574	182	176,949	359	175,651	64	97,694	73	91,608	29	923	1,475	11	939	735,802
NON-OFWs	480	101,221	1,226	287,255	472	155,142	58	27,990	74	46,789	24	4,501	1,297	54	2,310	624,273
Foreign Nationals	591	33,456	1,343	50,050	1,423	63,007	105	7,048	165	11,374	0	1,446	0	0	5,073	166,381
Deceased OFs	0	6,308													0	6,308
				TOTAL	L ARRIVA	L ON SEA	PORTS:	74,888								
ROFs	MA	NILA	CE	BU	su	BIC	BA	ΓΑΑΝ		I-TAWI/ BOANGA	DA	VAO	BATA	ANGAS		
	Now	Cumulative	Now	Cumulative	Now	Cumulative	Now	Cumulative	Now	Cumulative	Now	Cumulative	Now	Cumulative		
SUBTOTAL	123	67,333	0	1,085	20	1,405	0	1,331	0	3,289	0	128	0	317		
OFWs	123	67,333	0	1,085	20	1,405	0	1,331	0	3,289	0	128	0	317		
Sea-based	123	67,333	0	1,085	20	1,405	0	1,331	0	3,289	0	128	0	317		

QUARANTINE

ROFs IN TREATMENT AND MONITORING FACILITIES									
No. of QFs	Confirme	Confirmed Positive Admitted			Reco	overed	Deaths		
11	Now	Cumulative	Now	Cumulative	Now	Cumulative	Now	Cumulative	
11	14	32,404	5	48	9	32,327	0	29	

Source: 1) BOQ Report No. 679 dated 30 March 2022. (Note: Figures from previous reports may differ due to data verification process.

OSS-MROF BALIK PROBINSYA & UWIAN NA PROGRAM (May 25, 2020 - April 11, 2022)

		OF TRANSPORTA	ATION	
ROFS ASSISTED THRU THEIR	Air (NAIA T2)	Land (PITX)	Sea (N. Harbor)	GRAND TOTAL
DESTINATION	Cumulative	Cumulative	Cumulative	
	514,120	409,023	96,092	1,019,235

Sources: 1) OSS Report as of 11 April 2022, 2) PTTX Report (Uwian Na Program) dated 12 April 2022 and "DOTr (Haid Tulong Program) Report dated 14 May 2021. "Data starting from June 2 includes LSI and APOR.
(Note: Figures from previous reports may differ due to data verification process.)

RETURNING FILIPINOS FROM SABAH

	TOTAL NO. OF RETURNING FILIPINOS FROM SABAH:						
First Batch	July 5, 2020	395					
Second Batch	July 29, 2020	394					
Third Batch	August 13, 2020	400					
Fourth Batch	August 28, 2020	379					
Fifth Batch	September 24, 2020	400					
Sixth Batch	November 12, 2020	151					
Seventh Batch	December 13-20, 2020	Failed deportation due to force majeure					
Eighth Batch	March 7, 2021	316					
Ninth Batch	April 17, 2021	358					
Tenth Batch	496						
·	21, 4,683 remaining Filipinos are s						

OWWA COVID-19 RELATED ASSISTANCE TO OFWs (March 2020 - November 2021)

,	
Returned to Home Regions	802,538
OFW Kalinga	829,067

Source: 1) OWWA Monitoring Report dated November 2021.

REMAINS OF DECEASED OFs

COUNTRY OF ORIGIN			CAUSE OF DEATH	
COUNTRY	NOW	CUMULATIVE	JMULATIVE CUMULATIVE	
TOTAL	0	6,308		6,308
Saudi Arabia	0	798	COVID-19	640
USA	0	287	COVID-19	
United Arab Emirates	0	149	NON	5,668
Qatar	0	67	COVID-19	
Kuwait	0	51		
Others	0	4.956		

Prepared by: Reviewed by: Approved by:

SGD MS. ARIANNE JEWEL G. PEROLA Technical Support

SGD MR. MARVIN T. MANZANO, MDRM Civil Defense Officer III

SGD MS. SUSANA E. QUIAMBAO Chief, Response and Operational Coordination Division

Republic of the Philippines Inter-Agency Task Force FOR THE MANAGEMENT OF EMERGENCY INFECTIOUS DISEASE NATIONAL TASK FORCE COVID-19

Task Group on Management of Returning Overseas Filipinos

NARRATIVE REPORT 12 April 2022

ACTIONS TAKEN: Management of Returning Overseas Filipinos (MROF)

The Task Group on Management of Returning Overseas Filipinos (TG-MROF) was created by the National Incident Command-National Task Force COVID 19 to solely cater to the medical and social needs of Returning Overseas Filipinos (ROFs). The TG-MROF in coordination with various government agencies, private entities, and other task groups created to response with the prevailing crisis, regional task units, and local government agencies that are task to facilitate the safe return of the ROFs back to their home provinces.

Members: DND, DOTr, DOLE, DILG, DFA, DOT, DSWD, DOH, OCD, OWWA, BOQ, CAAP, MARINA, PCG, PNP and AFP

ARRIVALS: As of 11 April 2022, a total of 2.694,205 Returning Overseas Filipinos (ROFs) arrived at the NAIA Terminals 1, 2, and 3, Clark International Airport, Mactan-Cebu International Airport, Laoag International Airport, South Harbor, Subic, Bataan, Zamboanga, and Batangas Port. Of which, a total of 1,897,243 are OFWs (1,161,441 are land-based and 735,802 are sea-based) and 624,273 are non-OFWs including 166,381 Foreign Nationals.

A total of <u>6,308</u> deceased ROFs had arrived in the country from 07 July 2020 – 12 April 2022. Of which, <u>640</u> died due to COVID-19.

QUARANTINE: As of 12 April 2022, a total of <u>32,404</u> ROFs were confirmed positive with COVID-19. Of which, <u>48</u> are admitted at <u>11</u> quarantine facilities, <u>32,327</u> were able to recover and <u>29</u> died.

OSS-MROF BALIK PROBINSYA AND UWIAN NA PROGRAM: As of 11 April 2022, a total of 1,019,235 ROFs were assisted back to their home provinces. Of which, 409,023 were assisted by land, 514,120 by air, and 96,092 by sea

OWWA COVID-19 RELATED ASSISTANCE TO OFWs: From March 2020 to 10 October, 2021, a total of **829,067** OFWs were assisted by OWWA on their "Returned to Home Regions" program and **801,037** OFWs are also assisted through "OFW Kalinga" program.

RETURNING FILIPINOS (REFs) from SABAH: As of 22 May 2021, a total of <u>3,289</u> REFs from Sabah had arrived in the country. While as of 21 June 2021, a total of <u>4,683</u> remaining Filipinos are still in Sabah for transfer.

Prepared by:

Reviewed by:

SGD ARIANNE JEWEL G. PEROLA Technical Support SGD MR. MARVIN T. MANZANO Civil Defense Officer III

Approved by:

SGD MS. SUSANA QUIAMBAO

Chief, Response and Operational Coordination Division