

National Disaster Risk Reduction and Management Center, Camp Aguinaldo, Quezon City, Philippines

REPUBLIC OF THE PHILIPPINES

NATIONAL DISASTER RISK REDUCTION AND MANAGEMENT COUNCIL

NATIONAL TASK FORCE CORONAVIRUS DISEASE-2019 SITUATIONAL REPORT NO. 751

Issued on 1200H, 22 April 2022 Report Coverage: 21 April 2022

GLOBAL SITUATION

The summary of total cases worldwide, countries and territories affected:



PHILIPPINE SITUATION

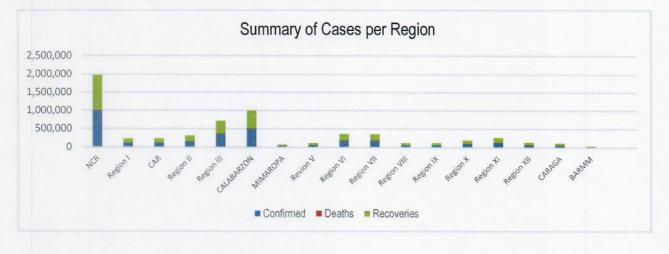
The summary of total cases, active cases, deaths and recoveries in the Philippines are as follows:

	TOTAL	NEW	REMARKS
TOTAL CASES	3,684,094	+230	
ACTIVE CASES	15,782		0.43% Positivity Rate
DEATHS	60,118	+62	1.6% Case Fatality Rate
RECOVERIES	3,608,194	+1,156	97.9% Case Recovery Rate

Source: COVID-19 Tracker as of 22 April 2022 (https://doh.gov.ph/covid19tracker)

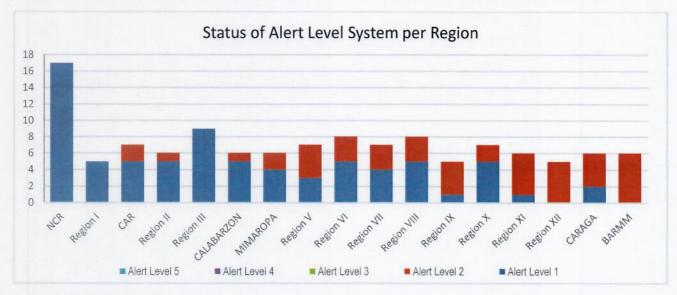
CASES PER REGION

The summary of total cases, active cases, deaths and recoveries per Region are as follows:



STATUS OF ALERT LEVEL SYSTEMS

The summary of Alert Level System as declared by the Interagency Task Force is as follows:



Source: IATF Resolution No. 166-A, s. 2022

For the Chairperson, NDRRMC:

WINDERSECRETARY RICARDO B JALAD Executive Director, NDRRMC and Administrator, OCD

REFERENCES: Reports from World Health Organization Office of Civil Defense Department of Health

NOTE: Other reports are available upon request



Republic of the Philippines INTER-AGENCY TASK FORCE FOR THE MANAGEMENT OF EMERGING INFECTIOUS DISEASE NATIONAL TASK FORCE - COVID-19 TASK GROUP RESOURCE MANAGEMENT AND LOGISTICS



Situation Report As of 21 April 2022

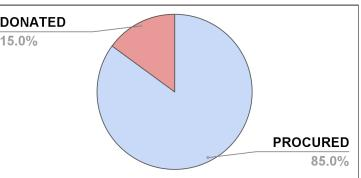
I. DOH-OCD DISTRIBUTION OF SUPPLIES

PARTICULARS	DISPATCHED (PROCURED)	DISPATCHED (DONATED)	DISPATCHED (TOTAL)	
Protective Gown	5,509,879	181,635	5,691,514	
Protective Suit (Clothing)	5,969,794	213,305	6,183,099	
Masks (Surgical)	23,357,079	8,417,576	31,774,655	
Head Cover	5,952,274	35,250	5,987,524	
Shoe Cover	6,321,149	82,770	6,403,919	
Gloves (Surgical)	14,307,812	1,175,900	15,483,712	
Goggles	1,050,811	284,498	1,335,309	
Masks (N95)	6,224,329	432,025	6,656,354	
Masks (KN95)	2,986,742	793,648	3,780,390	
Face Shield	4,797,169	468,727	5,265,896	
Non-Invasive Ventilator	0	30	30	
Alcohol (500ml)	12,608	46,832	59,440	

Most distributed medical supply (Procured)	Surgical Mask (23,357,079) pieces
Most distributed medical supply (Donated)	Surgical Mask (8,417,576) pieces
Average Dispatch Percentage (Combined)	96.59%

II. SUMMARY OF PROCURED AND DONATED ITEMS

Total Items	114,622,007 individual	1
Dispatched	pieces	
Total Procured	97,467,814 individual	
Items Dispatched	pieces	
Total Donated	17,154,193 individual	
Items Dispatched	pieces	
		1

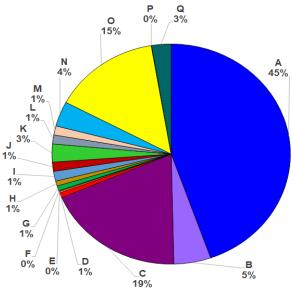


III. STATUS OF PROCURED COVID-19 ANTIGEN KITS

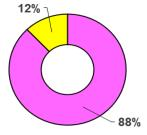
BATCH	TOTAL PROCURED	TOTAL DISPATCHED	BALANCE
BATCH 1 (ABBOTT)	E00.000	500,000	0
	500,000	100.00%	0.00%
BATCH 2 (SD BIOSENSOR)	E0 000	50,000	0
DAICH 2 (3D DIUSENSUR)	50,000	100.00%	0.00%
	15 500	15,500	0
BATCH 3 (RAPIGEN)	15,500	100.00%	0.00%

IV. DONATIONS MONITORING (as of 20 April 2021)

Α	AFP	ived by OCD P 16,901,934.27			
в	ANONYMOUS	P 1,903,100.00			
С	BJMP	P 7,151,337.94			
D	DBM	P 273,170.00			
Е	DENR	P 88,500.00			
F	DILG	P 45,000.00			
G	DOE	P 273,165.10			
н	DOJ	P 273,165.00			
1	MALACAÑANG	P 546,330.20			
J	MMDA	P 510,000.00			
к	NICA	P 1,000,000.00			
L	NSC	P 500,000.00			
М	OCD	P 499,700.00			
N	PHILIPPINE MARINE	P 1,390,350.00			
0	PHILIPPINE NAVY	P 5,506,950.00			
Р	PRIVATE DONATIONS	P 15,000.00			
Q	TRANSGLOBAL CONSOLIDATIONS	P 1,000,000.00			
ESTIC CASH DONATIONS RECEIVED BY OCD					
	рнр 37,877,702.	51			



B. Summary of Utilization for Cash Donations (as of 20 April 2021)



Total Cash Donations Received by OCD	Php 37,877.702.51
Cash Donations Utilized	Php 33,279,155.13
Funds Available	Php 4,583,547.38

C. Donations Summary

	DOMESTIC DONATION	INTERNATIONAL DONATION	GRAND TOTAL
MEDICAL SUPPLIES AND EQUIPMENT	8743	561	9304
WATER AND FOOD ITEMS	1990	4	1994
NON-FOOD ITEMS	1404	32	1436
SERVICES	165	6	171
CASH	166	-	166
VARIOUS DONATIONS	137	24	161
OTHERS	37	-	37
VACCINES	12	8	20
RENTALS	3	-	3
Total	12657	635	13292

Prepared by:

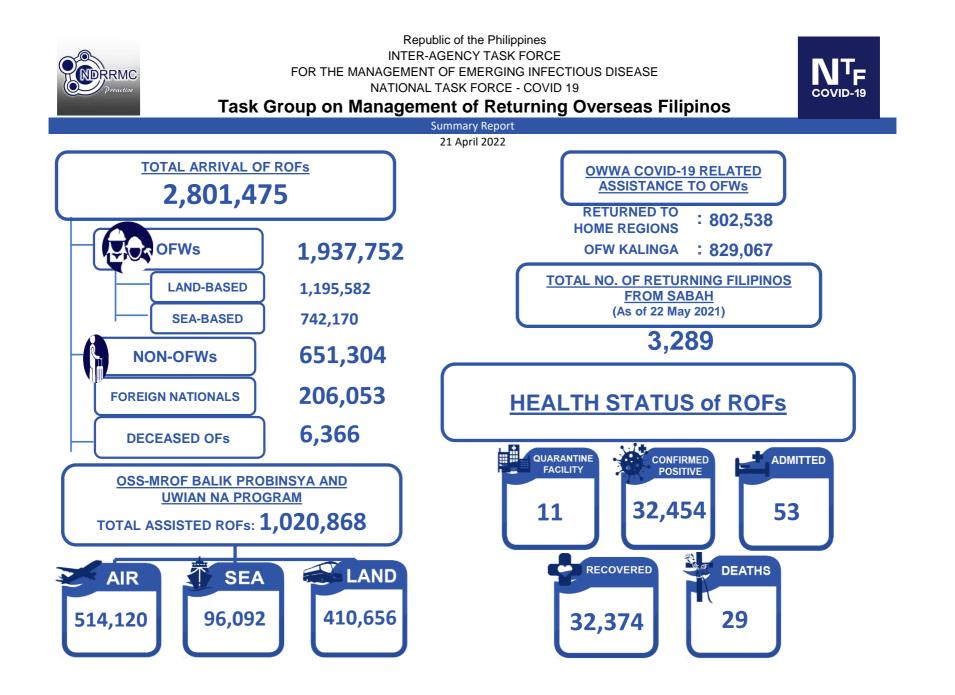
JAROLD D. MATIAS Duty Staff

Reviewed by

JOSE ANGELO A MANGAOANG Officer-on-duty

Approved by:

DIRECTOR BERNARDO RAFAELITO R ALEJANDRO IV, CESO IV, MNSA Head, Task Group Resource Management and Logistics





Republic of the Philippines INTER-AGENCY TASK FORCE FOR THE MANAGEMENT OF EMERGING INFECTIOUS DISEASE NATIONAL TASK FORCE AGAINST COVID-19 Task Group on Management of Returning Overseas Filipinos



TG-MROF Daily Operational Report as of 21 April 2022

ARRIVALS																
	TOTAL ARRIVAL ON AIRPORTS: 2,720,019															
		NINOY AQ	UINO INTE	RNATIONAL	. AIRPORT		-	ARK IATIONAL	-	AN-CEBU	LAOAG	DAVAO	SUBIC	BOHOL-PANGLAO		
ROFs	Tern	ninal 1	Terr	ninal 2	Tern	ninal 3		PORT		PORT	AIRPORT	AIRPORT	AIRPORT	AIRPORT		AL ARRIVAL OF
		ril 2020 - ril 2022)		il 2020 - il 2022)		y 2020 - il 2022)		ne 2020 - ril 2022)		ne 2020 - oril 2022)	(18 June - 20 April 2022)	(27 June - 20 April 2022)	(18 June - 20 April 2022)	(Nov. 18 - 20 April 2022)		CUES
	Now	Cumulative	Now	Cumulative	Now	Cumulative	Now	Cumulative	Now	Cumulative	Cumulative	Cumulative	Cumulative	Cumulative	Now	Cumulative
SUBTOTAL	2,344	666,398	3,008	806,899	4,733	703,590	675	270,412	655	227,569	405	21,719	22,808	219	13,373	2,801,475
OFWs	977	519,003	593	447,756	1,915	459,587	322	233,075	106	166,037	381	15,147	21,511	219	4,024	1,937,752
Land-based	926	401,648	458	269,723	1,665	280,454	302	134,922	81	74,077	352	14,216	20,036	154	3,432	1,195,582
Sea-based	51	117,355	135	178,033	250	179,133	20	98, 153	25	91,960	29	931	1,475	11	592	742,170
NON-OFWs	410	105,806	1,098	296,896	1,224	165,847	101	28,832	105	47,804	24	4,744	1,297	54	2,938	651,304
Foreign Nationals	957	41,589	1,317	62,247	1,594	78,156	252	8,505	444	13,728	0	1,828	0	0	6,392	206,053
Deceased OFs	19	6,366													19	6,366
				ΤΟΤΑΙ		L ON SEA	PORTS:	75,090								
ROFs	МА	NILA	CE	BU	su	BIC	BA	TAAN		'I-TAWI/ BOANGA	DA	VAO	BAT	ANGAS		
	Now	Cumulative	Now	Cumulative	Now	Cumulative	Now	Cumulative	Now	Cumulative	Now	Cumulative	Now	Cumulative		
SUBTOTAL	102	67,476	0	1,110	0	1,418	0	1,335	0	3,289	9	145	0	317		
OFWs	102	67,476	0	1,110	0	1,418	0	1,335	0	3,289	9	145	0	317		
Sea-based	102	67,476	0	1,110	0	1,418	0	1,335	0	3,289	9	145	0	317		

Sources: 1) OSS Report dated 20 April 2022, 2) BOQ Report No. 701 dated 21 April 2022, 3) BOQ Human Remains Report No. 644 dated 21 April 2022, and 4) OCD BARMM Report dated 22 May 2021.

QUARANTINE

ROFS IN TREATMENT AND MONITORING FACILITIES								
No. of QFs	No. of QFs Confirmed Positive Admitted Recovered Deaths							
11	Now	Cumulative	Now	Cumulative	Now	Cumulative	Now	Cumulative
12 32,454 8 53 6 32,374 0 29								
Source: 1) BOQ Report No. 701 dated 21 April 2022. (Note: Figures from previous reports may differ due to data verification process.)								

OSS-MR	OF BALIK PROBINSYA & UWIAN NA PROGRAM	
(May 25,	2020 - April 18, 2022)	

ROFs ASSISTED THRU THEIR DESTINATION	MODE						
	Air (NAIA T2)	GRAND TOTAL					
	Cumulative	Cumulative	Cumulative				
	514,120	410,656	96,092	1,020,868			
Sources: 1) OSS Report as of 18 April 2022, 2) PITX Report (Uwian Na Program) dated 19 April 2022 and *DOTr (Hatid Tulong Program) Report							

Sources: 1) OSS Report as of 18 April 2022, 2) PTTX Report (Uwian Na Program) dated 19 April 2022 and dated 14 May 2021. "Data starting from June 2 includes LSI and APOA! (Note: Figures from provius reports may differ due to data verification process.)

RETURNING FILIPINOS FROM SABAH

TOTAL NO. OF F FRO	3,289		
First Batch	July 5, 2020	395	
Second Batch	July 29, 2020	394	
Third Batch	August 13, 2020	400	
Fourth Batch	August 28, 2020	379	
Fifth Batch	September 24, 2020	400	
Sixth Batch	November 12, 2020	151	
Seventh Batch	December 13-20, 2020	Failed deportation due to force majeure	
Eighth Batch	March 7, 2021	316	
Ninth Batch	April 17, 2021 358		
Tenth Batch	May 22, 2021	496	

Source: 1) OCD BARIM Report dated 22 May 2021. (Note: Figures from previous reports may differ due to data verification process.)

Prepared by:

Reviewed by:

SGD SHARMAIN B. TUYAY Technical Support SGD MR. MARVIN T. MANZANO, MDRM Civil Defense Officer III OWWA COVID-19 RELATED ASSISTANCE TO OFWs (March 2020 - November 2021) Returned to Home Regions 802,538 OFW Kalinga 829,067

Source: 1) OWWA Monitoring Report dated November 2021.

REMAINS OF DECEASED OFs

COUNTRY OF ORIGIN			CAUSE OF DEATH	
COUNTRY	NOW	CUMULATIVE	CUMULATIVE	
TOTAL	19	6,366		6,366
Saudi Arabia	0	798	COVID-19	640
USA	0	287	COVID-19	
United Arab Emirates	0	149	NON	5,726
Qatar	0	67	COVID-19	
Kuwait	0	51		
Others	10	5.014		

 Source:
 1) BOQ Human Remains Report No. 641 dated 18 April 2022.

 (Note: Figures from previous reports may differ due to data verification process.)

Approved by:

SGD MS. SUSANA E. QUIAMBAO Chief, Response and Operational Coordination Division

Republic of the Philippines Inter-Agency Task Force FOR THE MANAGEMENT OF EMERGENCY INFECTIOUS DISEASE NATIONAL TASK FORCE COVID-19 Task Group on Management of Returning Overseas Filipinos

NARRATIVE REPORT 21 April 2022

ACTIONS TAKEN: Management of Returning Overseas Filipinos (MROF)

The Task Group on Management of Returning Overseas Filipinos (TG-MROF) was created by the National Incident Command-National Task Force COVID 19 to solely cater to the medical and social needs of Returning Overseas Filipinos (ROFs). The TG-MROF in coordination with various government agencies, private entities, and other task groups created to response with the prevailing crisis, regional task units, and local government agencies that are task to facilitate the safe return of the ROFs back to their home provinces.

Members: DND, DOTr, DOLE, DILG, DFA, DOT, DSWD, DOH, OCD, OWWA, BOQ, CAAP, MARINA, PCG, PNP and AFP

ARRIVALS: As of 20 April 2022, a total of <u>2,801,475</u> **Returning Overseas Filipinos (ROFs)** arrived at the NAIA Terminals 1, 2, and 3, Clark International Airport, Mactan-Cebu International Airport, Laoag International Airport, South Harbor, Subic, Bataan, Zamboanga, and Batangas Port. Of which, a total of <u>1,937,752</u> are **OFWs** (<u>1,195,582</u> are **land-based** and <u>742,170</u> are **sea-based**) and <u>651,304</u> are **non-OFWs** including <u>206,053</u> **Foreign Nationals**.

A total of <u>6,366</u> deceased ROFs had arrived in the country from 07 July 2020 – 20 April 2022. Of which, <u>640</u> died due to COVID-19.

QUARANTINE: As of 21 April 2022, a total of <u>32,454</u> ROFs were confirmed positive with COVID-19. Of which, <u>53</u> are admitted at <u>11</u> quarantine facilities, <u>32,374</u> were able to recover and <u>29</u> died.

OSS-MROF BALIK PROBINSYA AND UWIAN NA PROGRAM: As of 18 April 2022, a total of <u>1,020,868</u> ROFs were assisted back to their home provinces. Of which, <u>410,656</u> were assisted by land, <u>514,120</u> by air, and <u>96,092</u> by sea.

OWWA COVID-19 RELATED ASSISTANCE TO OFWs: From March 2020 to 10 October, 2021, a total of **829,067** OFWs were assisted by OWWA on their "Returned to Home Regions" program and **801,037** OFWs are also assisted through "OFW Kalinga" program.

RETURNING FILIPINOS (REFs) from SABAH: As of 22 May 2021, a total of <u>3,289</u> REFs from Sabah had arrived in the country. While as of 21 June 2021, a total of <u>4,683</u> remaining Filipinos are still in Sabah for transfer.

Prepared by:

Reviewed by:

SGD SHARMAIN B. TUYAY Technical Support SGD MR. MARVIN T. MANZANO Civil Defense Officer III

Approved by:

SGD MS. SUSANA QUIAMBAO Chief, Response and Operational Coordination Division