REPUBLIC OF THE PHILIPPINES

NATIONAL DISASTER RISK REDUCTION AND MANAGEMENT COUNCIL

National Disaster Risk Reduction and Management Center, Camp Aguinaldo, Quezon City, Philippines

NATIONAL TASK FORCE CORONAVIRUS DISEASE-2019 SITUATIONAL REPORT NO. 756

Issued on 1200H, 27 April 2022 Report Coverage: 26 April 2022

GLOBAL SITUATION

The summary of total cases worldwide, countries and territories affected:



Source: WHO Global Data as of 26 April 2022

PHILIPPINE SITUATION

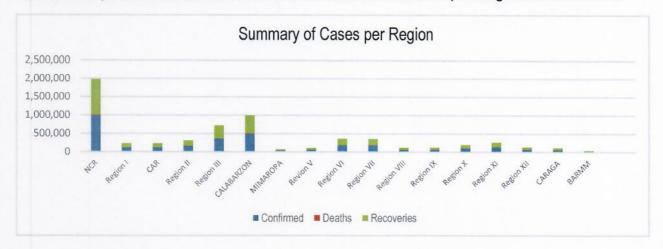
The summary of total cases, active cases, deaths and recoveries in the Philippines are as follows:

	TOTAL	NEW	REMARKS
TOTAL CASES	3,685,029	+195	
ACTIVE CASES	10,576		0.29% Positivity Rate
DEATHS	60,215	+20	1.6% Case Fatality Rate
RECOVERIES	3,614,238	+1,178	98% Case Recovery Rate

Source: COVID-19 Tracker as of 27 April 2022 (https://doh.gov.ph/covid19tracker)

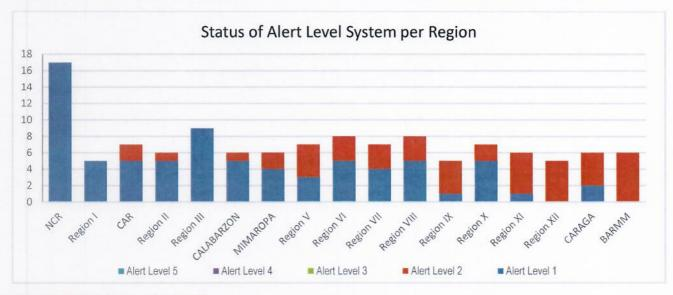
CASES PER REGION

The summary of total cases, active cases, deaths and recoveries per Region are as follows:



STATUS OF ALERT LEVEL SYSTEMS

The summary of Alert Level System as declared by the Interagency Task Force is as follows:



Source: IATF Resolution No. 166-A, s. 2022

For the Chairperson, NDRRMC:

Executive Director, NDRRMC and Administrator, OCD

REFERENCES: Reports from World Health Organization Office of Civil Defense Department of Health NOTE:

Other reports are available upon request



Republic of the Philippines INTER-AGENCY TASK FORCE FOR THE MANAGEMENT OF EMERGING INFECTIOUS DISEASE NATIONAL TASK FORCE - COVID-19 TASK GROUP RESOURCE MANAGEMENT AND LOGISTICS



Situation Report As of 26 April 2022

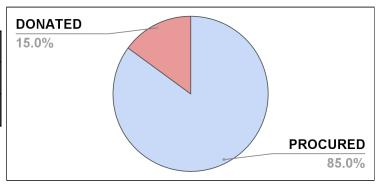
I. DOH-OCD DISTRIBUTION OF SUPPLIES

PARTICULARS	DISPATCHED (PROCURED)	DISPATCHED (DONATED)	DISPATCHED (TOTAL)
Protective Gown	5,509,879	181,635	5,691,514
Protective Suit (Clothing)	5,969,794	213,305	6,183,099
Masks (Surgical)	23,357,079	8,417,576	31,774,655
Head Cover	5,952,274	35,250	5,987,524
Shoe Cover	6,321,149	82,770	6,403,919
Gloves (Surgical)	14,307,812	1,175,900	15,483,712
Goggles	1,050,811	284,498	1,335,309
Masks (N95)	6,224,329	432,025	6,656,354
Masks (KN95)	2,986,742	793,648	3,780,390
Face Shield	4,797,169	468,727	5,265,896
Non-Invasive Ventilator	0	30	30
Alcohol (500ml)	12,608	46,832	59,440

Most distributed medical supply (Procured)	Surgical Mask (23,357,079) pieces
Most distributed medical supply (Donated)	Surgical Mask (8,417,576) pieces
Average Dispatch Percentage (Combined)	96.59%

II. SUMMARY OF PROCURED AND DONATED ITEMS

Total Items Dispatched	114,622,007 individual pieces
Total Procured Items Dispatched	97,467,814 individual pieces
Total Donated Items Dispatched	17,154,193 individual pieces



III. STATUS OF PROCURED COVID-19 ANTIGEN KITS

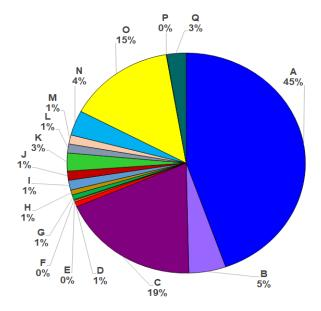
ВАТСН	TOTAL PROCURED	TOTAL DISPATCHED	BALANCE
BATCH 1 (ABBOTT)	500,000	500,000	0
· BAICH I (ABBOTT)	300,000	100.00%	0.00%
BATCH 2 (SD BIOSENSOR)	E0 000	50,000	0
BAICH 2 (3D BIOSENSOK)	50,000	100.00%	0.00%
DATCH 2 (DADICENI)	15 500	15,500	0
BATCH 3 (RAPIGEN)	15,500	100.00%	0.00%

IV. DONATIONS MONITORING (as of 20 April 2021)

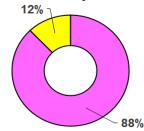
A. Financial Donations Received by OCD

P 16,901,934.27	A. I mancial bonations received by OCB										
1 10,901,934.21	Α .										
P 1,903,100.00	В										
P 7,151,337.94	С										
P 273,170.00	D										
P 88,500.00	E										
P 45,000.00	F										
P 273,165.10	G										
P 273,165.00	Н										
P 546,330.20	1										
P 510,000.00	J										
P 1,000,000.00	K										
P 500,000.00	L										
P 499,700.00	M										
P 1,390,350.00	N										
P 5,506,950.00	0										
ONS P 15,000.00	Р										
P 1,000,000.00	Q										
5											
ONS RECEIVED BY OCD	<u> MESTIC</u>										
P 510,000.00 P 1,000,000.00 P 500,000.00 P 499,700.00 P 1,390,350.00 P 5,506,950.00 ONS P 15,000.00 P 1,000,000.00	M N O P										

рнр 37,877,702.51



B. Summary of Utilization for Cash Donations (as of 20 April 2021)



Total Cash Donations Received by OCD	Php 37,877.702.51
Cash Donations Utilized	Php 33,279,155.13
Funds Available	Php 4,583,547.38

C. Donations Summary

	DOMESTIC DONATION	INTERNATIONAL DONATION	GRAND TOTAL
MEDICAL SUPPLIES AND EQUIPMENT	8743	561	9304
WATER AND FOOD ITEMS	1990	4	1994
NON-FOOD ITEMS	1404	32	1436
SERVICES	165	6	171
CASH	166	-	166
VARIOUS DONATIONS	137	24	161
OTHERS	37	-	37
VACCINES	12	8	20
RENTALS	3	-	3
Total	12657	635	13292

Prepared by:

Reviewed by

Jarold D. Matias Duty Staff JOSE ANGELO A MANGAOANG

Officer-on-duty

Approved by:

DIRECTOR BERNARDO RAFAELITO R ALEJANDRO IV, CESO IV, MNSA Head, Task Group Resource Management and Logistics



Republic of the Philippines INTER-AGENCY TASK FORCE FOR THE MANAGEMENT OF EMERGING INFECTIOUS DISEASE NATIONAL TASK FORCE - COVID 19



Task Group on Management of Returning Overseas Filipinos

Summary Report

26 April 2022

TOTAL ARRIVAL OF ROFs

2,865,305





OSS-MROF BALIK PROBINSYA AND UWIAN NA PROGRAM

TOTAL ASSISTED ROFs: 1,021,251



OWWA COVID-19 RELATED ASSISTANCE TO OFWs

RETURNED TO : 802,538

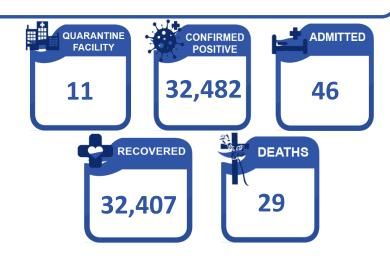
OFW KALINGA : 829,067

TOTAL NO. OF RETURNING FILIPINOS
FROM SABAH

(As of 22 May 2021)

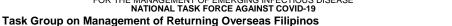
3,289

HEALTH STATUS of ROFs





Republic of the Philippines INTER-AGENCY TASK FORCE FOR THE MANAGEMENT OF EMERGING INFECTIOUS DISEASE NATIONAL TASK FORCE AGAINST COVID-19





TG-MROF Daily Operational Report as of 26 April 2022

ARRIVAL S

	TOTAL ARRIVAL ON AIRPORTS: 2,783,711															
ROFs	Tern	NINOY AQ		RNATIONAL		ninal 3	INTERN	ARK IATIONAL PORT	INTERN	AN-CEBU IATIONAL PORT	LAOAG AIRPORT	DAVAO AIRPORT	SUBIC AIRPORT	BOHOL-PANGLAO AIRPORT	GRAND TOT	AL ARRIVAL OF
KOIS	(23 Apr 25 Apr	ril 2020 - ril 2022)		ril 2020 - ril 2022)		y 2020 - ril 2022)	(05 Jui	ne 2020 - ril 2022)	(28 Ju	ne 2020 - oril 2022)	(18 June - 25 April 2022)	(27 June - 25 April 2022)	(18 June - 25 April 2022)	(Nov. 18 - 25 April 2022)		ROFs
	Now	Cumulative	Now	Cumulative	Now	Cumulative	Now	Cumulative	Now	Cumulative	Cumulative	Cumulative	Cumulative	Cumulative	Now	Cumulative
SUBTOTAL	2,741	680,643	3,526	823,853	4,493	728,919	611	274,274	481	230,435	405	22,155	22,808	219	14,006	2,865,305
OFWs	1,455	525,564	582	451,108	1,795	470,369	395	234,970	179	166,909	381	15,280	21,511	219	4,509	1,961,450
Land-based	1,303	407,583	334	271,905	985	287,257	349	136,575	122	74,753	352	14,345	20,036	154	3,093	1,212,960
Sea-based	152	117,981	248	179,203	810	183,112	46	98,395	57	92,156	29	935	1,475	11	1,416	748,490
NON-OFWs	536	108,921	1,481	302,796	1,068	171,836	110	29,377	118	48,423	24	4,859	1,297	54	3,313	667,587
Foreign Nationals	750	46,158	1,463	69,949	1,630	86,714	106	9,927	184	15,103	0	2,016	0	0	6,149	229,867
Deceased OFs	35	6,401													35	6,401
				TOTAL	L ARRIVA	L ON SEA	PORTS:	75,193								
ROFs	MAI	NILA	CE	BU	su	BIC	BA	TAAN		I-TAWI/ BOANGA	DA	VAO	BATA	ANGAS		
	Now	Cumulative	Now	Cumulative	Now	Cumulative	Now	Cumulative	Now	Cumulative	Now	Cumulative	Now	Cumulative	1	
SUBTOTAL	76	67,552	14	1,124	13	1,431	0	1,335	0	3,289	0	145	0	317	1	
OFWs	76	67,552	14	1,124	13	1,431	0	1,335	0	3,289	0	145	0	317	1	

0

3,289

Sources: 1) OSS Report dated 25 April 2022, 2) BOQ Report No. 706 dated 26 April 2022, 3) BOQ Human Remains Report No. 649 dated 26 April 2022, and 4) OCD BARMM Report dated 22 May 202

1,431

0

1,335

13

QUARANTINE

Sea-based

ROFs IN TREATMENT AND MONITORING FACILITIES									
No. of QFs	Confirme	ed Positive	Adr	nitted	Reco	overed	Deaths		
11	Now	Cumulative	Now	Cumulative	Now	Cumulative	Now	Cumulative	
11	40	32,482	1	46	39	32,407	0	29	

1,124

Source: 1) BOQ Report No. 706 dated 26 April 2022. (Note: Figures from previous reports may differ due to data verification process.)

OSS-MROF BALIK PROBINSYA & UWIAN NA PROGRAM (May 25, 2020 - April 25, 2022)

14

		E OF TRANSPORTA	ATION	
ROFs ASSISTED THRU THEIR	Air (NAIA T2)	Land (PITX)	Sea (N. Harbor)	GRAND TOTAL
DESTINATION	Cumulative	Cumulative	Cumulative	
	514,120	411,039	96,092	1,021,251

Sources: 1) OSS Report as of 25 April 2022, 2) PITX Report (Uvilan Na Program) disted 26 April 2022 and "DOTr (Hatid Tulong Program) Report disted 14 May 2021 — Data starting from June 2 includes LSI and APOR. (Note: Figures from previous reports may differ due to date verification process.)

RETURNING FILIPINOS FROM SABAH

76 67,552

TALE FOR THE STATE OF THE STATE	INCO I NOM CABAM							
	TOTAL NO. OF RETURNING FILIPINOS FROM SABAH:							
First Batch	July 5, 2020	395						
Second Batch	July 29, 2020	394						
Third Batch	August 13, 2020	400						
Fourth Batch	August 28, 2020	379						
Fifth Batch	September 24, 2020	400						
Sixth Batch	November 12, 2020	151						
Seventh Batch	December 13-20, 2020	Failed deportation due to force majeure						
Eighth Batch	March 7, 2021	316						
Ninth Batch	April 17, 2021	358						
Tenth Batch	May 22, 2021	496						
As of June 21, 202	As of June 21, 2021, 4,683 remaining Filipinos are still in Sabah for transfer.							

Source: 1) OCD BARMM Report dated 22 May 2021. (Note: Figures from previous reports may differ due to data verification process.)

OWWA COVID-19 RELATED ASSISTANCE TO OFWs (March 2020 - November 2021)

145

Returned to Home Regions	802,538
OFW Kalinga	829,067

317

Source: 1) OWWA Monitoring Report dated November 2021.

REMAINS OF DECEASED OFs

0

COUNTRY OF ORIGIN		CAUSE OF DEATH		
COUNTRY	NOW	CUMULATIVE	CUMULATIVE	
TOTAL	35	6,401		6,401
Saudi Arabia	0	798	COVID-19	640
USA	0	287	COVID-19	
United Arab Emirates	0	149	NON	5,761
Qatar	0	67	COVID-19	
Kuwait	0	51		
Others	35	5,049		

Source: 1) BOQ Human Remains Report No. 649 dated 26 April 2022.

(Note: Figures from previous reports may differ due to data verification process.)

Prepared by: Reviewed by: Approved by:

SGD
MS. ARIANNE JEWEL G. PEROLA
Technical Support

R. MARV
Civi

SGD MR. MARVIN T. MANZANO, MDRM Civil Defense Officer III SGD
MS. SUSANA E. QUIAMBAO
Chief, Response and Operational Coordination Division

Republic of the Philippines Inter-Agency Task Force FOR THE MANAGEMENT OF EMERGENCY INFECTIOUS DISEASE NATIONAL TASK FORCE COVID-19

Task Group on Management of Returning Overseas Filipinos

NARRATIVE REPORT 26 April 2022

ACTIONS TAKEN: Management of Returning Overseas Filipinos (MROF)

The Task Group on Management of Returning Overseas Filipinos (TG-MROF) was created by the National Incident Command-National Task Force COVID 19 to solely cater to the medical and social needs of Returning Overseas Filipinos (ROFs). The TG-MROF in coordination with various government agencies, private entities, and other task groups created to response with the prevailing crisis, regional task units, and local government agencies that are task to facilitate the safe return of the ROFs back to their home provinces.

Members: DND, DOTr, DOLE, DILG, DFA, DOT, DSWD, DOH, OCD, OWWA, BOQ, CAAP, MARINA, PCG, PNP and AFP

ARRIVALS: As of 25 April 2022, a total of 2,865,305 Returning Overseas Filipinos (ROFs) arrived at the NAIA Terminals 1, 2, and 3, Clark International Airport, Mactan-Cebu International Airport, Laoag International Airport, South Harbor, Subic, Bataan, Zamboanga, and Batangas Port. Of which, a total of 1,961,450 are OFWs (1,212,960) are land-based and 748,490 are sea-based) and 667,587 are non-OFWs including 229,867 Foreign Nationals.

A total of <u>6,401</u> **deceased ROFs** had arrived in the country from 07 July 2020 – 26 April 2022. Of which, <u>640</u> died due to COVID-19.

QUARANTINE: As of 26 April 2022, a total of <u>32,482</u> ROFs were confirmed positive with COVID-19. Of which, <u>46</u> are admitted at <u>11</u> quarantine facilities, <u>32,407</u> were able to recover and <u>29</u> died.

OSS-MROF BALIK PROBINSYA AND UWIAN NA PROGRAM: As of 26 April 2022, a total of <u>1,021,251</u> ROFs were assisted back to their home provinces. Of which, <u>411,039</u> were assisted by land, <u>514,120</u> by air, and <u>96,092</u> by sea.

OWWA COVID-19 RELATED ASSISTANCE TO OFWs: From March 2020 to 10 October, 2021, a total of **829,067** OFWs were assisted by OWWA on their "Returned to Home Regions" program and **801,037** OFWs are also assisted through "OFW Kalinga" program.

RETURNING FILIPINOS (REFs) from SABAH: As of 22 May 2021, a total of <u>3,289</u> REFs from Sabah had arrived in the country. While as of 21 June 2021, a total of <u>4,683</u> remaining Filipinos are still in Sabah for transfer.

Prepared by: Reviewed by:

SGD ARIANNE JEWEL G. PEROLA Technical Support SGD MR. MARVIN T. MANZANO Civil Defense Officer III

Approved by:

SGD MS. SUSANA QUIAMBAO

Chief, Response and Operational Coordination Division