

NATIONAL DISASTER RISK REDUCTION AND MANAGEMENT COUNCIL

National Disaster Risk Reduction and Management Center, Camp Aguinaldo, Quezon City, Philippines

NATIONAL TASK FORCE CORONAVIRUS DISEASE-2019 SITUATIONAL REPORT NO. 771

Issued on 1200H, 12 May 2022 Report Coverage: 11 May 2022

GLOBAL SITUATION

The summary of total cases worldwide, countries and territories affected:



PHILIPPINE SITUATION

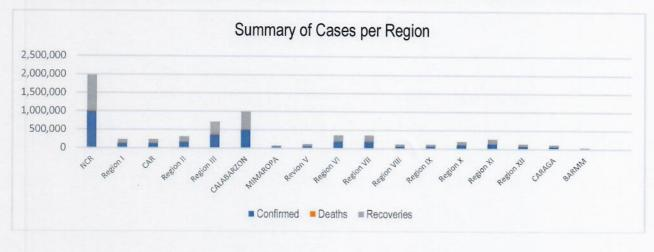
The summary of total cases, active cases, deaths and recoveries in the Philippines are as follows:

	TOTAL	NEW	remarks
Total Cases	3,687,567	+139	
Active Cases	3,177		0.09% Positivity Rate
Deaths	60,452	+13	1.6% Case Fatality Rate
Recoveries	3,623,938	+277	98.3% Case Recovery Rate

Source: COVID-19 Tracker as of 12 May 2022 (https://doh.gov.ph/covid19tracker)

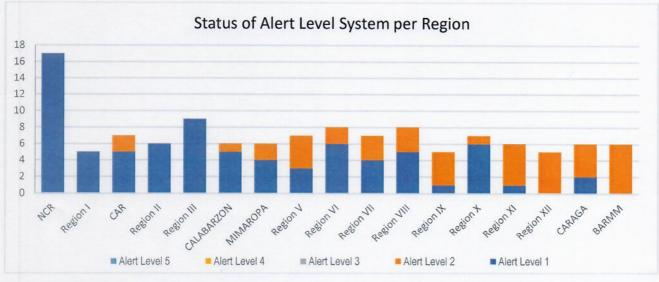
CASES PER REGION

The summary of total cases, active cases, deaths and recoveries per Region are as follows:



STATUS OF ALERT LEVEL SYSTEMS

The summary of Alert Level System as declared by the Interagency Task Force is as follows:



Source: IATF Resolution No. 167-A and 167-C, s. 2022

For the Chairperson, NDRRMC:

UNDÉRSECRETARY RICARDO B JALAD Executive Director, NDRRMC and Administrator, OCD

REFERENCES: Reports from World Health Organization Office of Civil Defense Department of Health

NOTE: Other reports are available upon request



Republic of the Philippines INTER-AGENCY TASK FORCE FOR THE MANAGEMENT OF EMERGING INFECTIOUS DISEASE NATIONAL TASK FORCE - COVID-19 TASK GROUP RESOURCE MANAGEMENT AND LOGISTICS



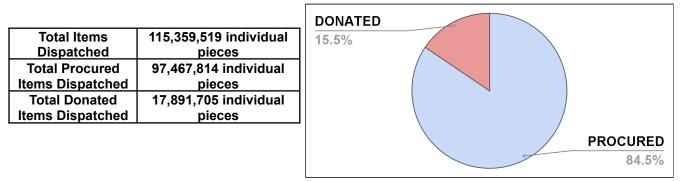
Situation Report As of 11 May 2022

I. DOH-OCD DISTRIBUTION OF SUPPLIES

PARTICULARS	DISPATCHED (PROCURED)	DISPATCHED (DONATED)	DISPATCHED (TOTAL)
Protective Gown	5,509,879	181,635	5,691,514
Protective Suit (Clothing)	5,969,794	213,305	6,183,099
Masks (Surgical)	23,357,079	8,417,576	31,774,655
Head Cover	5,952,274	35,250	5,987,524
Shoe Cover	6,321,149	82,770	6,403,919
Gloves (Surgical)	14,307,812	1,175,900	15,483,712
Goggles	1,050,811	284,498	1,335,309
Masks (N95)	6,224,329	432,025	6,656,354
Masks (KN95)	2,986,742	793,648	3,780,390
Face Shield	4,797,169	468,727	5,265,896
Non-Invasive Ventilator	0	30	30
Alcohol (500ml)	12,608	46,832	59,440

Most distributed medical supply (Procured)	Surgical Mask (23,357,079) pieces
Most distributed medical supply (Donated)	Surgical Mask (8,417,576) pieces
Average Dispatch Percentage (Combined)	96.59%

II. SUMMARY OF PROCURED AND DONATED ITEMS



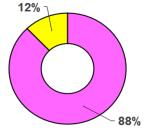
III. STATUS OF PROCURED COVID-19 ANTIGEN KITS

BATCH	TOTAL PROCURED	TOTAL DISPATCHED	BALANCE
	E00.000	500,000	0
BATCH 1 (ABBOTT)	500,000	100.00%	0.00%
	F0.000	50,000	0
BATCH 2 (SD BIOSENSOR)	50,000	100.00%	0.00%
	15 500	15,500	0
BATCH 3 (RAPIGEN)	15,500	100.00%	0.00%

IV. DONATIONS MONITORING (as of 20 April 2021)

Α.	F	inancial Donations Receive	d by OCD	
	А		P 16,901,934.27	P Q
	В	ANONYMOUS	P 1,903,100.00	o 0% _3%
	С	BJMP	P 7,151,337.94	15%
	D	DBM	P 273,170.00	
	Е	DENR	P 88,500.00	N
	F	DILG	P 45,000.00	4%
	G	DOE	P 273,165.10	M
	н	DOJ	P 273,165.00	
	1	MALACAÑANG	P 546,330.20	
	J	MMDA	P 510,000.00	K 3%
	К	NICA	P 1,000,000.00	
	L	NSC	P 500,000.00	1%
	М	OCD	P 499,700.00	
	N	PHILIPPINE MARINE	P 1,390,350.00	1%
	0	PHILIPPINE NAVY	P 5,506,950.00	H
	Р	PRIVATE DONATIONS	P 15,000.00	1%
	Q	TRANSGLOBAL CONSOLIDATIONS	P 1,000,000.00	G1%
DOM	ESTI	C CASH DONATIONS RECEIV	VED BY OCD	F D B
		рнр 37,877,702.51		0% E D B 0% 1% C 5% 19%

B. Summary of Utilization for Cash Donations (as of 20 April 2021)



Total Cash Donations Received by OCD	Php 37,877.702.51
Cash Donations Utilized	Php 33,279,155.13
Funds Available	Php 4,583,547.38

C. Donations Summary

	DOMESTIC DONATION	INTERNATIONAL DONATION	GRAND TOTAL
MEDICAL SUPPLIES AND EQUIPMENT	8743	561	9304
WATER AND FOOD ITEMS	1990	4	1994
NON-FOOD ITEMS	1404	32	1436
SERVICES	165	6	171
CASH	166	-	166
VARIOUS DONATIONS	137	24	161
OTHERS	37	-	37
VACCINES	12	8	20
RENTALS	3	-	3
Total	12657	635	13292

Prepared by:

JAROLD D. MATIAS Duty Staff

Reviewed by 1. , JOSE ANGELO A MANGAOANG

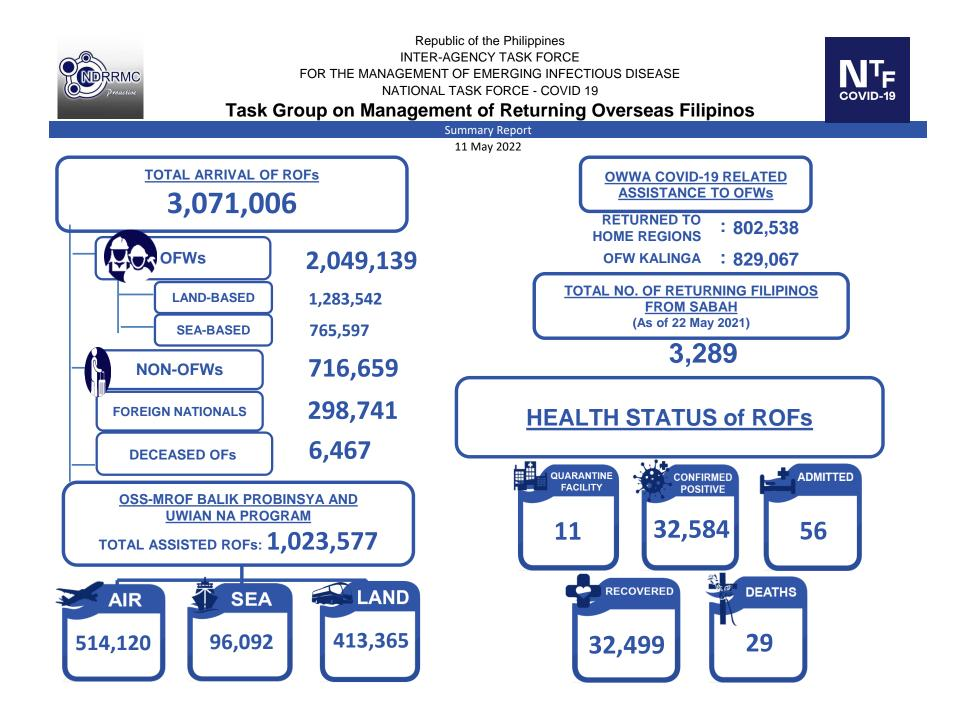
A 45%

Officer-on-duty

Approved by:

3

DIRECTOR BERNARDO RAFAELITO R ALEJANDRO IV, CESO IV, MNSA Head, Task Group Resource Management and Logistics





Republic of the Philippines INTER-AGENCY TASK FORCE FOR THE MANAGEMENT OF EMERGING INFECTIOUS DISEASE NATIONAL TASK FORCE AGAINST COVID-19 Task Group on Management of Returning Overseas Filipinos



TG-MROF Daily Operational Report as of 11 May 2022

ARRIVA	LS															
				TOTA	L ARRIV	AL ON AIR	PORTS:	2,989,31	1						1	
		NINOY AQUINO INTERNATIONA				L AIRPORT CLARK			AN-CEBU	LAOAG	DAVAO	SUBIC	BOHOL-PANGLAO			
ROFs	Tern	ninal 1	Terr	ninal 2	Tern	ninal 3		PORT		PORT	AIRPORT	AIRPORT	AIRPORT	AIRPORT		AL ARRIVAL OF
		ril 2020 - ly 2022)		ril 2020 - y 2022)		20 - 10 May 22)		ne 2020 - ny 2022)		ne 2020 - ay 2022	(18 June - 10 May 2022)	(27 June - 10 May 2022)	(18 June - 10 May 2022)	(Nov. 18 - 10 May 2022)	r	NOF5
	Now	Cumulative	Now	Cumulative	Now	Cumulative	Now	Cumulative	Now	Cumulative	Cumulative	Cumulative	Cumulative	Cumulative	Now	Cumulative
SUBTOTAL	3,728	727,776	2,932	873,724	5,504	814,824	699	286,418	541	239,462	405	23,675	22,808	219	16,219	3,071,006
OFWs	1,983	549,408	653	461,877	2,772	512,348	423	242,536	159	169,880	381	15,805	21,511	165	6,145	2,049,139
Land-based	1,866	429,737	448	278,855	2,034	319,079	396	143,246	126	77,220	352	14,863	20,036	154	4,870	1,283,542
Sea-based	117	119,671	205	183,022	738	193,269	27	99,290	33	92,660	29	942	1,475	11	1,275	765,597
NON-OFWs	568	117,231	885	320,730	1,127	191,170	58	30,773	88	50,130	24	5,250	1,297	54	2,726	716,659
Foreign Nationals	1,177	61,137	1,394	91,117	1,605	111,306	218	13,109	294	19,452	0	2,620	0	0	7,308	298,741
Deceased OFs	40	6,467													40	6,467
				ΤΟΤΑ	L ARRIVA	L ON SEA	PORTS:	75,228								
ROFs	MA	NILA	CI	EBU	su	BIC	BA	FAAN		'I-TAWI/ BOANGA	DA	VAO	BATA	ANGAS		
	Now	Cumulative	Now	Cumulative	Now	Cumulative	Now	Cumulative	Now	Cumulative	Now	Cumulative	Now	Cumulative		
SUBTOTAL	28	67,840	0	1,080	0	1,144	0	1,460	0	3,289	0	98	127	317		
OFWs	28	67,840	0	1,080	0	1,144	0	1,460	0	3,289	0	98	127	317		
Sea-based	28	67,840	0	1,080	0	1,144	0	1,460	0	3,289	0	98	127	317		
Sources: 1) OSS Report	iources: 1) OSS Report dated 10 May 2022, 2) BOO Report No. 721 dated 11 May 2022, 3) BOO Human Remains Report No. 664 dated 11 May 2022, and 4) OCD BARMM Report dated 22 May 2021.															

QUARANTINE

ROFS IN TREATMENT AND MONITORING FACILITIES									
No. of QFs Confirmed Positive Admitted Recovered Deaths								eaths	
11	Now	Cumulative	Now	Cumulative	Now	Cumulative	Now	Cumulative	
	9	32,584	2	56	7	32,499	0	29	
Source: 1) BOQ Report No. 721 dated 11 May 2022. (Note: Figures from previous reports may differ due to data verification process.)									

OSS-MROF BALIK PROBINSYA & UWIAN NA PROGRAM

(May 25, 2020 - February 25, 2022)								
	MODI	E OF TRANSPORT	TION					
ROFs ASSISTED THRU THEIR	Air (NAIA T2)	Land (PITX)	Sea (N. Harbor)	GRAND TOTAL				
DESTINATION	Cumulative	Cumulative	Cumulative					
	514,120	413,365	96,092	1,023,577				

Sources: 1) OSS Report as of 10 May 2022, 2) PHT Report (Uwian Na Program) dated 11 May 2022 and "DOTr (Helidi Tulong Program) Report dated 14 May 2021. "Data starting from June 2 includes LSI and APOR. (Nor: Figures from previous reports may differ due to date wrification process.)

RETURNING FILIPINOS FROM SABAH

TOTAL NO. OF R FROM	3,289		
First Batch	July 5, 2020	395	
Second Batch	July 29, 2020	394	
Third Batch	August 13, 2020	400	
Fourth Batch	August 28, 2020	379	
Fifth Batch	September 24, 2020	400	
Sixth Batch	November 12, 2020	151	
Seventh Batch	December 13-20, 2020	Failed deportation due to force majeure	
Eighth Batch	March 7, 2021	316	
Ninth Batch	April 17, 2021	358	
Tenth Batch	May 22, 2021	496	

Source: 1) OCD BARMM Report dated 22 May 2021. (Note: Figures from previous reports may differ due to data verification process.)

OWWA COVID-19 RELATED ASSISTANCE TO OFWs

Returned to Home Regions	802,538				
OFW Kalinga	829,067				
Source: 1) OWWA Monitoring Report dated November 2021.					

REMAINS OF DECEASED OFs

COUNTRY OF ORIGIN			CAUSE OF DEATH	
COUNTRY	NOW	CUMULATIVE	CUMULATIVE	
TOTAL	40	6,467		6,467
Saudi Arabia	0	798	COVID-19	640
USA	0	287		
United Arab Emirates	0	149	NON COVID-19	5,827
Qatar	0	67		
Kuwait	0	51		
Others	40	5,115	1	

Source: 1) BOQ Human Remains Report No. 661 dated 07 May 2022. (Note: Figures from previous reports may differ due to data verification process.)

Prepared by:	Reviewed by:	Approved by:
SGD	SGD	SGD
MS. SHARMAIN B. TUYAY	MR. MARVIN T. MANZANO, MDRM	MS. SUSANA E. QUIAMBAO
Technical Support	Civil Defense Officer III	Chief, Response and Operational Coordination Division

Republic of the Philippines Inter-Agency Task Force FOR THE MANAGEMENT OF EMERGENCY INFECTIOUS DISEASE NATIONAL TASK FORCE COVID-19 Task Group on Management of Returning Overseas Filipinos

NARRATIVE REPORT 11 May 2022

ACTIONS TAKEN: Management of Returning Overseas Filipinos (MROF)

The Task Group on Management of Returning Overseas Filipinos (TG-MROF) was created by the National Incident Command-National Task Force COVID 19 to solely cater to the medical and social needs of Returning Overseas Filipinos (ROFs). The TG-MROF in coordination with various government agencies, private entities, and other task groups created to response with the prevailing crisis, regional task units, and local government agencies that are task to facilitate the safe return of the ROFs back to their home provinces.

Members: DND, DOTr, DOLE, DILG, DFA, DOT, DSWD, DOH, OCD, OWWA, BOQ, CAAP, MARINA, PCG, PNP and AFP

ARRIVALS: As of 10 May 2022, a total of <u>3,071,006</u> eturning Overseas Filipinos (ROFs) arrived at the NAIA Terminals 1, 2, and 3, Clark International Airport, Mactan-Cebu International Airport, Laoag International Airport, South Harbor, Subic, Bataan, Zamboanga, and Batangas Port. Of which, a total of <u>2,049,139</u> are OFWs (<u>1,283,542</u> are land-based and <u>765,597</u> are sea-based) and <u>716,659</u> are non-OFWs including <u>298,741</u> Foreign Nationals.

A total of 6,467 deceased ROFs had arrived in the country from 07 July 2020 – 11 May 2022. Of which, 634 died due to COVID-19.

QUARANTINE: As of 11 May 2022, a total of <u>32,584</u> ROFs were confirmed positive with COVID-19. Of which, <u>56</u> are admitted at <u>11</u> quarantine facilities, <u>32,499</u> were able to recover and <u>29</u> died.

OSS-MROF BALIK PROBINSYA AND UWIAN NA PROGRAM: As of 10 May 2022, a total of <u>1,023,577</u> ROFs were assisted back to their home provinces. Of which, <u>413,365</u> were assisted by land, <u>514,120</u> by air, and <u>96,092</u> by sea

OWWA COVID-19 RELATED ASSISTANCE TO OFWs: From March 2020 to 10 October, 2021, a total of **829,067** OFWs were assisted by OWWA on their "Returned to Home Regions" program and **801,037** OFWs are also assisted through "OFW Kalinga" program.

RETURNING FILIPINOS (REFs) from SABAH: As of 22 May 2021, a total of <u>3,289</u> REFs from Sabah had arrived in the country. While as of 21 June 2021, a total of <u>4,683</u> remaining Filipinos are still in Sabah for transfer.

Prepared by:

SGD

SHARMAIN B. TUYAY

Technical Support

Reviewed by:

SGD MR. MARVIN T. MANZANO Civil Defense Officer III

Approved by:

SGD MS. SUSANA QUIAMBAO Chief, Response and Operational Coordination Division