## NATIONAL DISASTER RISK REDUCTION AND MANAGEMENT COUNCIL

National Disaster Risk Reduction and Management Center, Camp Aguinaldo, Quezon City, Philippines

# NATIONAL TASK FORCE CORONAVIRUS DISEASE-2019 SITUATIONAL REPORT NO. 783

Issued on 1200H, 24 May 2022 Report Coverage: 23 May 2022

## **GLOBAL SITUATION**

The summary of total cases worldwide, countries, and territories affected:



Source: WHO Global Data as of 23 May 2022

## PHILIPPINE SITUATION

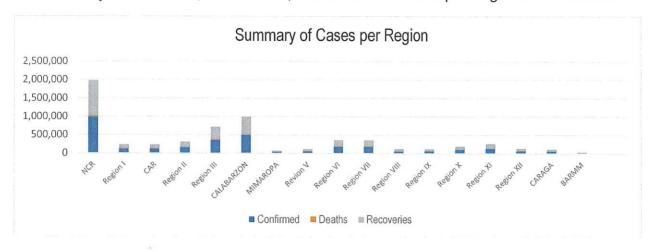
The summary of total cases, active cases, deaths and recoveries in the Philippines are as follows:

	TOTAL	NEW	remarks
Total Cases	3,689,281	+191	
Active Cases	2,235		0.06% Positivity Rate
Deaths	60,455		1.6% Case Fatality Rate
Recoveries	3,626,591	+185	98.3% Case Recovery Rate

Source: COVID-19 Tracker as of 24 May 2022 (https://doh.gov.ph/covid19tracker)

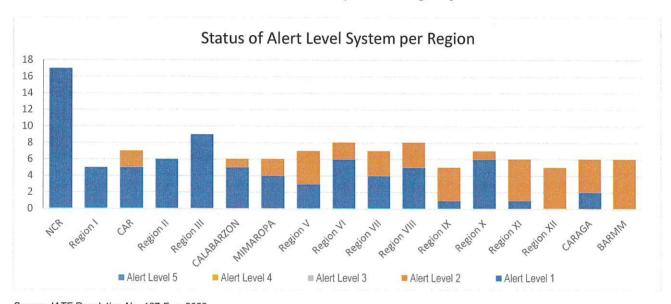
### CASES PER REGION

The summary of total cases, active cases, deaths and recoveries per Region are as follows:



### STATUS OF ALERT LEVEL SYSTEMS

The summary of Alert Level System as declared by the Interagency Task Force is as follows:



Source: IATF Resolution No. 167-F, s. 2022

For the Chairperson, NDRRMC:

UNDERSECRETARY RICARDO B JALAD
Executive Director, NDRRMC and
Administrator, OCD

REFERENCES: Reports from World Health Organization Office of Civil Defense Department of Health

NOTE:

Other reports are available upon request



## Republic of the Philippines INTER-AGENCY TASK FORCE FOR THE MANAGEMENT OF EMERGING INFECTIOUS DISEASE NATIONAL TASK FORCE - COVID 19



## Task Group on Management of Returning Overseas Filipinos

**Summary Report** 

23 May 2022

3,232,656



SEA-BASED 780,706

NON-OFWs **752,510** 

FOREIGN NATIONALS 356,856

DECEASED OFS 6,648

OSS-MROF BALIK PROBINSYA AND UWIAN NA PROGRAM

TOTAL ASSISTED ROFs: 1,024,579



## OWWA COVID-19 RELATED ASSISTANCE TO OFWs

RETURNED TO : 802,538

OFW KALINGA : 829,067

TOTAL NO. OF RETURNING FILIPINOS
FROM SABAH
(As of 22 May 2021)

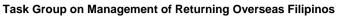
3,289

## **HEALTH STATUS of ROFs**





## Republic of the Philippines INTER-AGENCY TASK FORCE FOR THE MANAGEMENT OF EMERGING INFECTIOUS DISEASE NATIONAL TASK FORCE AGAINST COVID-19





#### TG-MROF Daily Operational Report as of 23 May 2022

	TOTAL ARRIVAL ON AIRPORTS: 3,150,276															
ROFs	Term	NINOY AQ		RNATIONAL		ninal 3	INTERN	ARK IATIONAL	INTERN	AN-CEBU NATIONAL PORT	LAOAG AIRPORT	DAVAO AIRPORT	SUBIC AIRPORT	BOHOL-PANGLAO AIRPORT	GRAND TO	TAL ARRIVAL OF
ROFS		ril 2020 - ny 2022)		ril 2020 - y 2022)		ly 2020 - y 2022)	(05 Ju	PORT ne 2020 - ay 2022)	(28 Ju	ne 2020 - ay 2022)	(18 June - 22 May 2022)	(27 June - 22 May 2022)	(18 June - 22 May 2022)	(Nov. 18 - 22 May 2022)	'	ROFs
	Now	Cumulative	Now	Cumulative	Now	Cumulative	Now	Cumulative	Now	Cumulative	Cumulative	Cumulative	Cumulative	Cumulative	Now	Cumulative
SUBTOTAL	3,219	769,220	2,859	908,534	5,798	881,606	807	296,231	373	246,283	405	24,970	22,808	219	16,258	3,232,656
OFWs	1,326	568,919	418	469,955	2,405	543,533	398	248,369	92	171,903	381	16,174	21,511	219	4,639	2,116,642
Land-based	1,240	447,632	171	283,843	1,498	341,551	331	148,350	59	78,795	352	15,223	20,036	154	3,299	1,335,936
Sea-based	86	121,287	247	186,112	907	201,982	67	100,019	33	93,108	29	951	1,475	11	1,340	780,706
NON-OFWs	764	124,785	1,178	331,736	1,692	205,730	158	31,888	111	51,376	24	5,620	1,297	54	3,903	752,510
Foreign Nationals	1,129	75,516	1,263	106,843	1,701	132,343	251	15,974	170	23,004	0	3,176	0	0	7,690	356,856
Deceased OFs	26	6,648													26	6,648
				TOTA	L ARRIVA	AL ON SEA	PORTS:	75,732								
ROFs	MA	NILA	CE	BU	su	IBIC	BA	TAAN		I-TAWI/ BOANGA	DA	VAO	BATA	ANGAS		
	Now	Cumulative	Now	Cumulative	Now	Cumulative	Now	Cumulative	Now	Cumulative	Now	Cumulative	Now	Cumulative		
SUBTOTAL	0	67,924	0	1,149	0	1,532	0	1,376	0	3,289	0	145	0	317		
	0	67 924	0	1 149	0	1 532	0	1 376	0	3 280	0	145	0	317	1	

1,376

ROFS IN TREATMENT AND MONITORING FACILITIES								
No. of QFs	Confirmed Positive		Admitted		Reco	overed	Deaths	
11	Now	Cumulative	Now	Cumulative	Now	Cumulative	Now	Cumulative
l ''	9	32,673	3	75	6	32,569	0	29

#### **OSS-MROF BALIK PROBINSYA & UWIAN NA PROGRAM** ( May 25, 2020 - May 22, 2022)

DOE 40010TED	MODI			
ROFs ASSISTED THRU THEIR	Air (NAIA T2)	Land (PITX)	Sea (N. Harbor)	GRAND TOTAL
DESTINATION	Cumulative	Cumulative	Cumulative	
	514,120	414,367	96,092	1,024,579

Sources: 1) OSS Report as of 22 May 2022, 2) PITX Report (Uwian Na Program Report dated 14 May 2021. "Data starting from June 2 includes LSI and APOR (Note: Figures from previous reports may differ due to data verification process

### RETURNING FILIPINOS FROM SABAH

	TOTAL NO. OF RETURNING FILIPINOS FROM SABAH:					
First Batch	July 5, 2020	395				
Second Batch	July 29, 2020	394				
Third Batch	August 13, 2020	400				
Fourth Batch	August 28, 2020	379				
Fifth Batch	September 24, 2020	400				
Sixth Batch	November 12, 2020	151				
Seventh Batch	December 13-20, 2020	Failed deportation due to force majeure				
Eighth Batch	March 7, 2021	316				
Ninth Batch	April 17, 2021	358				
Tenth Batch	May 22, 2021	496				
As of June 21, 202	1, 4,683 remaining Filipinos are s	till in Sabah for transfer.				

Source: 1) OCD BARMM Report dated 22 May 2021. (Note: Figures from previous reports may differ due to data verification process.)

## OWWA COVID-19 RELATED ASSISTANCE TO OFWs

Returned to Home Regions	802,538
OFW Kalinga	829,067

Source: 1) OWWA Monitoring Report dated November 2021.

#### REMAINS OF DECEASED OFs

COI	CAUSE	CAUSE OF DEATH		
COUNTRY	NOW	CUMULATIVE	CUN	IULATIVE
TOTAL	26	6,648		6,648
Saudi Arabia	0	798	COVID-19	640
USA	0	287	COVID-19	040
United Arab Emirates	0	149	NON	6.008
Qatar	0	67	COVID-19	6,006
Kuwait	0	51		
Others	26	5 296	1	

Prepared by: Reviewed by: Approved by:

SGD MS. ARIANNE JEWEL G. PEROLA Technical Support

SGD MR. MARVIN T. MANZANO, MDRM Civil Defense Officer III

SGD MS. SUSANA E. QUIAMBAO Chief, Response and Operational Coordination Division

## Republic of the Philippines Inter-Agency Task Force FOR THE MANAGEMENT OF EMERGENCY INFECTIOUS DISEASE NATIONAL TASK FORCE COVID-19

#### Task Group on Management of Returning Overseas Filipinos

## NARRATIVE REPORT 23 May 2022

ACTIONS TAKEN: Management of Returning Overseas Filipinos (MROF)

The Task Group on Management of Returning Overseas Filipinos (TG-MROF) was created by the National Incident Command-National Task Force COVID 19 to solely cater to the medical and social needs of Returning Overseas Filipinos (ROFs). The TG-MROF in coordination with various government agencies, private entities, and other task groups created to response with the prevailing crisis, regional task units, and local government agencies that are task to facilitate the safe return of the ROFs back to their home provinces.

**Members:** DND, DOTr, DOLE, DILG, DFA, DOT, DSWD, DOH, OCD, OWWA, BOQ, CAAP, MARINA, PCG, PNP and AFP

ARRIVALS: As of 22 May 2022, a total of 3,232,656 Returning Overseas Filipinos (ROFs) arrived at the NAIA Terminals 1, 2, and 3, Clark International Airport, Mactan-Cebu International Airport, Laoag International Airport, South Harbor, Subic, Bataan, Zamboanga, and Batangas Port. Of which, a total of 2,116,642 are OFWs (1,335,936 are land-based and 780,706 are sea-based) and 752,510 are non-OFWs including 356,856 Foreign Nationals.

A total of <u>6,648</u> **deceased ROFs** had arrived in the country from 07 July 2020 – 23 May 2022. Of which, 640 died due to COVID-19.

**QUARANTINE**: As of 23 May 2022, a total of <u>32,673</u> ROFs were confirmed positive with COVID-19. Of which, <u>75</u> are admitted at <u>11</u> quarantine facilities, <u>32,569</u> were able to recover and <u>29</u> died.

OSS-MROF BALIK PROBINSYA AND UWIAN NA PROGRAM: As of 22 May 2022, a total of <u>1,024,579</u> ROFs were assisted back to their home provinces. Of which, <u>414,367</u> were assisted by land, <u>514,120</u> by air, and <u>96,092</u> by sea.

**OWWA COVID-19 RELATED ASSISTANCE TO OFWs**: From March 2020 to 10 October, 2021, a total of **829,067** OFWs were assisted by OWWA on their "Returned to Home Regions" program and **801,037** OFWs are also assisted through "OFW Kalinga" program.

**RETURNING FILIPINOS (REFs) from SABAH:** As of 22 May 2021, a total of <u>3,289</u> REFs from Sabah had arrived in the country. While as of 21 June 2021, a total of <u>4,683</u> remaining Filipinos are still in Sabah for transfer.

Prepared by: Reviewed by:

SGD ARIANNE JEWEL G. PEROLA Technical Support SGD MR. MARVIN T. MANZANO Civil Defense Officer III

Approved by:

SGD MS. SUSANA QUIAMBAO

Chief, Response and Operational Coordination Division



# Republic of the Philippines INTER-AGENCY TASK FORCE FOR THE MANAGEMENT OF EMERGING INFECTIOUS DISEASE NATIONAL TASK FORCE - COVID-19 TASK GROUP RESOURCE MANAGEMENT AND LOGISTICS



#### Situation Report As of 23 May 2022

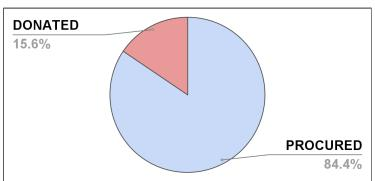
#### I. DOH-OCD DISTRIBUTION OF SUPPLIES

PARTICULARS	DISPATCHED (PROCURED)	DISPATCHED (DONATED)	DISPATCHED (TOTAL)
Protective Gown	5,509,879	181,635	5,691,514
Protective Suit (Clothing)	5,969,794	213,305	6,183,099
Masks (Surgical)	23,357,079	8,417,576	31,774,655
Head Cover	5,952,274	35,250	5,987,524
Shoe Cover	6,321,149	82,770	6,403,919
Gloves (Surgical)	14,307,812	1,175,900	15,483,712
Goggles	1,050,811	284,498	1,335,309
Masks (N95)	6,224,329	432,025	6,656,354
Masks (KN95)	2,986,742	793,648	3,780,390
Face Shield	4,797,169	468,827	5,265,996
Non-Invasive Ventilator	0	30	30
Alcohol (500ml)	12,608	46,832	59,440

Most distributed medical supply (Procured)	Surgical Mask (23,357,079) pieces
Most distributed medical supply (Donated)	Surgical Mask (8,417,576) pieces
Average Dispatch Percentage (Combined)	96.59%

#### II. SUMMARY OF PROCURED AND DONATED ITEMS

Total Items Dispatched	115,429,419 individual pieces
Total Procured Items Dispatched	97,467,814 individual pieces
Total Donated Items Dispatched	17,961,605 individual pieces

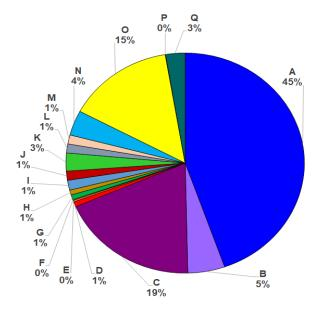


### III. STATUS OF PROCURED COVID-19 ANTIGEN KITS

ВАТСН	TOTAL PROCURED	TOTAL DISPATCHED	BALANCE
DATCH 1 (ADDOTT)	E00 000	500,000	0
BATCH 1 (ABBOTT)	500,000	100.00%	0.00%
BATCH 2 (SD BIOSENSOR)	E0 000	50,000	0
BAICH 2 (3D BIOSENSOK)	50,000	100.00%	0.00%
DATCH 2 (DADICENI)	15 500	15,500	0
BATCH 3 (RAPIGEN)	15,500	100.00%	0.00%

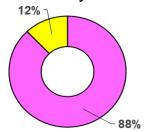
#### A. Financial Donations Received by OCD

Α		P 16,901,934.27
В	ANONYMOUS	P 1,903,100.00
С	ВЈМР	P 7,151,337.94
D	DBM	P 273,170.00
E	DENR	P 88,500.00
F	DILG	P 45,000.00
G	DOE	P 273,165.10
Н	DOJ	P 273,165.00
1	MALACAÑANG	P 546,330.20
J	MMDA	P 510,000.00
K	NICA	P 1,000,000.00
L	NSC	P 500,000.00
М	OCD	P 499,700.00
Ν	PHILIPPINE MARINE	P 1,390,350.00
0	PHILIPPINE NAVY	P 5,506,950.00
Р	PRIVATE DONATIONS	P 15,000.00
Q	TRANSGLOBAL CONSOLIDATIONS	P 1,000,000.00



DOMESTIC CASH DONATIONS RECEIVED BY OCD PHP 37,877,702.51

B. Summary of Utilization for Cash Donations (as of 20 April 2021)



Total Cash Donations Received by OCD	Php 37,877.702.51
Cash Donations Utilized	Php 33,279,155.13
Funds Available	Php 4,583,547.38

C. Donations Summary

	DOMESTIC DONATION	INTERNATIONAL DONATION	GRAND TOTAL
MEDICAL SUPPLIES AND EQUIPMENT	8743	561	9304
WATER AND FOOD ITEMS	1990	4	1994
NON-FOOD ITEMS	1404	32	1436
SERVICES	165	6	171
CASH	166	-	166
VARIOUS DONATIONS	137	24	161
OTHERS	37	-	37
VACCINES	12	8	20
RENTALS	3	-	3
Total	12657	635	13292

Prepared by:

Reviewed by

JAROLD D. MATIAS

Duty Staff

JOSE ANGELO A MANGAOANG

Officer-on-duty

Approved by:

DIRECTOR BERNARDO RAFAELITO R ALEJANDRO IV, CESO IV, MNSA

Head, Task Group Resource Management and Logistics