

REPUBLIC OF THE PHILIPPINES

NATIONAL DISASTER RISK REDUCTION AND MANAGEMENT COUNCIL

National Disaster Risk Reduction and Management Center, Camp Aguinaldo, Quezon City, Philippines

NATIONAL TASK FORCE

CORONAVIRUS DISEASE-2019 SITUATIONAL REPORT NO. 310

Issued on 1200H, 05 February 2021 Report Coverage: 04 February 2021

GLOBAL SITUATION

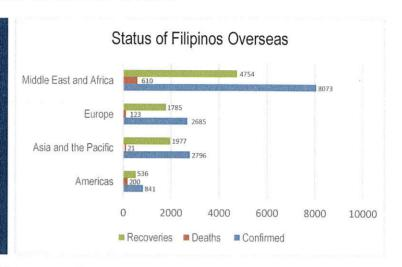
104,165,066
Total Cases World Wide
223

Countries and Territories Affected

2.2%

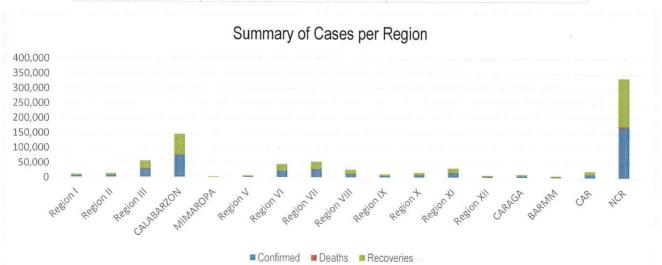
Global Case Fatality Rate

Source: WHO as of 04 February 2021



PHILIPPINE SITUATION

	TOTAL	NEW	REMARKS
TOTAL CASES	533,587	+1894	
ACTIVE CASES	34,255	+1,415	
DEATHS	11,058	+61	2.07% Case Fatality Rate
Recoveries	488,274	+397	91.5% Case Recovery Rate

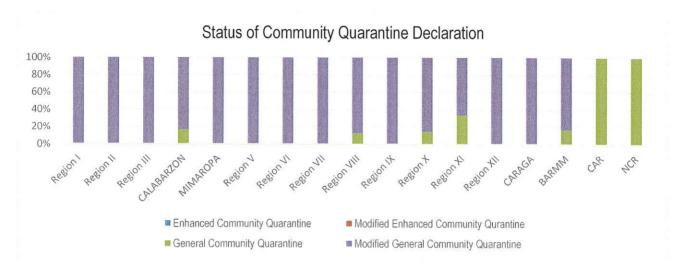


P-D-I-T-R STRATEGY

With reference to the National Action Plan (NAP) for COVID-19, the National Task Force is intensifying efforts to PREVENT the spread of the COVID-19, TEST individuals and communities, ISOLATE those that are identified to be confirmed cases, TREAT and provide with appropriate health care, and REINTEGRATE them back to the community.

PREVENT

PREVENT enables to change mindsets and behaviors to advocate for a shared responsibility in ensuring compliance to minimum public health standards and protocols and address stigma and division in the communities, workplaces, schools. To implement the PREVENT strategy, community quarantine declarations are made in various localities, enforcing stricter regulations and disease preventive measures particular for areas with high cases. Status of community quarantine declarations is summarized as follows:



DETECT

DETECT entails active screening of those presenting with signs and symptoms of COVID-19 in the community as well as other disease surveillance activities. For this purpose, contact tracing teams have been organized and provided with appropriate training. Summary is as follows:



The overall results of contact tracing are summarized as follows:

1:6
99.52%
Case: Close Contacts Ratio
Contact Tracing Done for All Close
Contacts of Confirmed Cases

Contacts Profiled

Also, part of DETECT strategy is the enhancement of the COVID-19 testing capacities of the country. For this purpose, testing laboratories are setup and provided with appropriate licensing. The summary is as follows:



The overall testing results is summarized as follows:

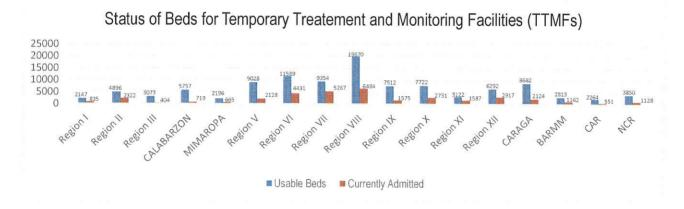
	TOTAL	NEW
TESTS CONDUCTED	8,003,768	+38,410
UNIQUE INDIVIDUALS TESTED	7,546,488	+35,645
POSITIVITY RATE	7.95%	
BACKLOGS	3	}

To aid in the testing efforts, Mega Swabbing Sites have been established. The outputs of the Mega Swabbing Sites are as follows:

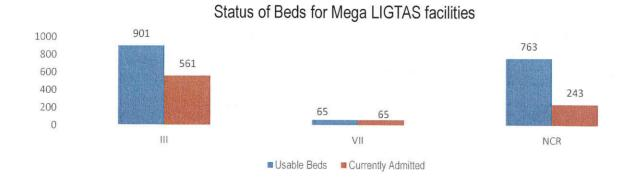
	TOTAL	NEW
ACT MOBILE TEAM	182,263	J-
MOA ARENA	180,604	J-
ENDERUN TENT	160,886	1-
PHILIPPINE SPORTS ARENA	236,899	1-

ISOLATE

Isolate involves implementation of measures to separate those identified as exposed and confirmed cases and provide medical interventions to further prevent the spread of the disease. This strategy involves setting up of Temporary Treatment and Monitoring Facilities (TTMFs). The summary of TTMFs established is as follows:

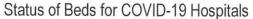


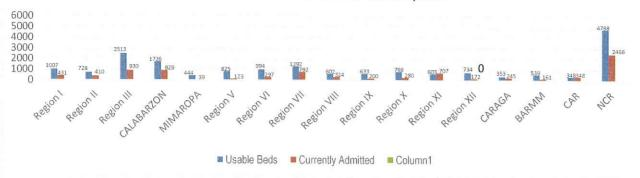
Aside from the TTMFs, Mega LIGTAS facilities have also been established. The summary of occupancies for the Mega LIGTAS facilities is as follows:



TREAT

For the TREAT strategy, One Hospital Command has been established to facilitate centralized referral system. Further, wards, isolation and intensive care units are in operation to provide treatment services for COVID-19 positives. The occupancy rate for all beds dedicated to COVID-19 (Ward, Isolation, Intensive Care) among reporting hospitals is summarized as follows.





PROCUREMENT AND DONATIONS

In terms of resources, the following is the summary of total domestic donations, international donations received by the Philippine government as well as the total procured personal protective equipment (PPE) distributed.

7,562

656

5,570,509

Total Domestic Donations

Total International Donations

Total Procured PPEs Distributed

MANAGEMENT OF RETURNING OVERSEAS FILIPINOS

Returning Overseas Filipinos are provided with assistance by facilitating their arrival from different points of origin abroad until their return to their respective homes, and attend to their medical and social needs, in order to give them comfort, ensure their safety, and prevent the spread of COVID-19. The following is the summary of ROFs

817,121

Total ROFs Arrivals

486,724

Total Hatid Probinsya Services Provided

For the Chairperson, NDRRMC:

UNDERSECRETARY RICARDO B JALAD Executive Director, NDRRMC and

Administrator, OCD

REFERENCES: Reports from:

World Health Organization

Office of Civil Defense

Department of Health

Department of the Interior and Local Government

Department of Public Works and Highways

Department of Foreign Affairs

ANNEXES:

Community Quarantine Declaration per Region Breakdown of Returning Overseas Filipinos

NOTE:

Other reports are available upon request

Community Quarantine Declaration per LGU As of 04 February 2021

PROVINCE/ CHARTERI MUNICIPALITY		COMMUNITY QUARANTINE DECLARATION (ECQ, MECQ, GCQ, MGCQ)	EFFECTIVITY DATE
NCR	Caloocan	GCQ	01.29 February 2021
	Malabon	GCQ	01-28 February 2021 01-28 February 2021
	Navotas	GCQ	01-28 February 2021
1	/alenzuela	GCQ	01-28 February 2021
	Pasig	GCQ	01-28 February 2021
	Pateros	GCQ	01-28 February 2021
	Marikina	GCQ	01-28 February 2021
	Taguig	GCQ	01-28 February 2021
Q	uezon City	GCQ	01-28 February 2021
Q(Manila	GCQ	01-28 February 2021
	Makati	GCQ	01-28 February 2021
Ma	ndaluyong	GCQ	01-28 February 2021
IVICII	San Juan	GCQ	01-28 February 2021
	<i>funtinlupa</i>	GCQ	01-28 February 2021
	Paranaque	GCQ	01-28 February 2021
	Las Pinas	GCQ	01-28 February 2021
	Pasay	GCQ	01-28 February 2021
CAR		300	0 1 20 1 spracy 2021
Abra		GCQ	01-28 February 2021
Apayao		GCQ	01-28 February 2021
Benguet		GCQ	01-28 February 2021
Ifugao		GCQ	01-28 February 2021
Kalinga		GCQ	01-28 February 2021
Mt. Province		GCQ	01-28 February 2021
	aguio City	GCQ	01-28 February 2021
	aguio City	GCQ	01-26 February 2021
Region I La Union		MCCO	01-28 February 2021
Pangasinan		MGCQ MGCQ	•
Iloco Sur		MGCQ	01-28 February 2021 01-28 February 2021
Ilocos Norte		MGCQ	
	vunan Cita	MGCQ	01-28 February 2021 01-28 February 2021
	gupan City	IVIGCQ	01-20 rebruary 2021
Region II		MCCC	04 29 Fahruary 2024
Batanes		MGCQ	01-28 February 2021
Cagayan		MGCQ	01-28 February 2021
Isabela	-41- a - 0"	MGCQ	01-28 February 2021
	ntiago City	MGCQ	01-28 February 2021
Quirino		MGCQ	01-28 February 2021
Nueva Vizcaya		MGCQ	01-28 February 2021
Region III		11000	0.4.00.5.1
Aurora		MGCQ	01-28 February 2021
Bataan		MGCQ	01-28 February 2021
Bulacan		MGCQ	01-28 February 2021
Nueva Ecija		MGCQ	01-28 February 2021

Pampanga	MGCQ	01-28 February 2021
Tarlac	MGCQ	01-28 February 2021
Zambales	MGCQ	01-28 February 2021
Angeles City	MGCQ	01-28 February 2021
Olongapo City	MGCQ	01-28 February 2021
CALABARZON		
Cavite	MGCQ	01-28 February 2021
Laguna	MGCQ	01-28 February 2021
Batangas	GCQ	01-28 February 2021
Rizal	MGCQ	01-28 February 2021
Quezon	MGCQ	01-28 February 2021
Lucena City	MGCQ	01-28 February 2021
MIMAROPA		
Oriental Mindoro	MGCQ	01-28 February 2021
Occidental Mindoro	MGCQ	01-28 February 2021
Marinduque	MGCQ	01-28 February 2021
Rombion	MGCQ	01-28 February 2021
Palawan	MGCQ	01-28 February 2021
Puerto Princesa City	MGCQ	01-28 February 2021
Region V		
Albay	MGCQ	01-28 February 2021
Camarines Norte	MGCQ	01-28 February 2021
Camarines Sur	MGCQ	01-28 February 2021
Naga City	MGCQ	01-28 February 2021
Catanduanes	MGCQ	01-28 February 2021
Masbate	MGCQ	01-28 February 2021
Sosorgon	MGCQ	01-28 February 2021
Region VI		
Aklan	MGCQ	01-28 February 2021
Antique	MGCQ	01-28 February 2021
Capiz	MGCQ	01-28 February 2021
Guimaras	MGCQ	01-28 February 2021
lloilo	MGCQ	01-28 February 2021
lloilo City	MGCQ	01-28 February 2021
Negros Occidental	MGCQ	01-28 February 2021
Bacolod City	MGCQ	01-28 February 2021
Region VII		
Bohol	MGCQ	01-28 February 2021
Cebu	MGCQ	01-28 February 2021
Cebu City	MGCQ	01-28 February 2021
Lapulapu City	MGCQ	01-28 February 2021
Mandaue City	MGCQ	01-28 February 2021
Negros Oriental	MGCQ	01-28 February 2021
Siquijor	MGCQ	01-28 February 2021
Region VIII		
Leyte	MGCQ	01-28 February 2021
Tacloban City	GCQ	01-28 February 2021
Southern Leyte	MGCQ	01-28 February 2021
Biliran	MGCQ	01-28 February 2021
Samar	MGCQ	01-28 February 2021
Eastern Samar	MGCQ	01-28 February 2021
Northern Samar	MGCQ	01-28 February 2021

Ormoc City	MGCQ	01-28 February 2021
Region IX		21 23 1 23 3 3 3 3 3 3 3 3 3 3 3 3 3 3 3
Zamboanga Del Norte	MGCQ	01-28 February 2021
Zamboanga Del Sur	MGCQ	01-28 February 2021
Zamboanga Sibugay	MGCQ	01-28 February 2021
Zamboanga City	MGCQ	01-28 February 2021
Region X		,
Bukidnon	MGCQ	01-28 February 2021
Camiguin	MGCQ	01-28 February 2021
Lanao del Norte	MGCQ	01-28 February 2021
lligan City	GCQ	01-28 February 2021
Misamis Occidental	MGCQ	01-28 February 2021
Misamis Oriental	MGCQ	01-28 February 2021
Cagayan de Oro City	MGCQ	01-28 February 2021
Region XI		
Davao del Norte	GCQ	01-28 February 2021
Davao del Sur	MGCQ	01-28 February 2021
Davao City	GCQ	01-28 February 2021
Davao de Oro	MGCQ	01-28 February 2021
Davao Occidental	MGCQ	01-28 February 2021
Davao Oriental	MGCQ	01-28 February 2021
Region XII		
North Cotabato	MGCQ	01-28 February 2021
Sarangani	MGCQ	01-28 February 2021
South Cotabato	MGCQ	01-28 February 2021
Sultan Kudarat	MGCQ	01-28 February 2021
General Santos City	MGCQ	01-28 February 2021
CARAGA		
Agusan del Norte	MGCQ	01-28 February 2021
Butuan City	MGCQ	01-28 February 2021
Agusan del Sur	MGCQ	01-28 February 2021
Surigao del Norte	MGCQ	01-28 February 2021
Surigao del Sur	MGCQ	01-28 February 2021
Dinagat Islands	MGCQ	01-28 February 2021
BARMM		
Maguindanao	MGCQ	01-28 February 2021
Cotabato City	MGCQ	01-28 February 2021
Lanao del Sur	GCQ	01-28 February 2021
Basilan	MGCQ	01-28 February 2021
Sulu	MGCQ	01-28 February 2021
Tawi-Tawi	MGCQ	01-28 February 2021

Source: Memo from the Executive Secretary on Community Quarantine Classification dated 29 January 2021



INTER-AGENCY TASK FORCE Republic of the Philippines

FOR THE MANAGEMENT OF EMERGING INFECTIOUS DISEASE NATIONAL TASK FORCE - COVID 19



Task Group on Management of Returning Overseas Filipinos

Summary Report

February 4, 2021

TOTAL ARRIVAL OF ROFS 817,251



385,700

282,490

146,406

NON-OFWS

DECEASED OFS

2,655

HATID PROBINSYA

TOTAL ASSISTED ROFS: 486,724



SEA

186,189 LAND

> TOTAL of ROFs TESTED THRU RT-PCR

> > TOTAL of ROFs TESTED on the **5TH DAY SWAABBING**

(01 Feb. - 02 Feb. 2021)

OPERATIONS

15,341

(9 May 2020 - 31 Jan. 2021)

810,134

ASSISTANCES

TOTAL of ROFs WERE PROVIDED

708,122 **HEALTH STATUS of ROFs**











Republic of the Philippines INTER-AGENCY TASK FORCE FOR THE MANAGEMENT OF EMERGING INFECTIOUS DISEASE NATIONAL TASK FORCE COVID19



Task Group on Management of Returning Overseas Filipinos

TG-MROF Daily Operational Report as of 4 February 2021

						AIRPORTS						
ROFs	NAIA[1]							CLARK INTL. AIRPORT(1)		N- CEBU INTL RPORT[1]	GRAND TOTAL ARRIVAL	
		2020-01 Feb 2021)	T2(23 Ap	r 2020- 01 Feb 2021)	T3 (08 J	uly 2020 -01 Feb 21)		ne 2020 -01 Feb			OF R	OFs
0115	Now	Cumulative	Now	Cumulative	Now	Cumulative	Now	2021)		020 -01 Feb 2021)		
SUBTOTAL	463	194,140	717	271,530				Cumulative	Now	Cumulative	Now	Cumulative
DFWs	370	165,744	509	203,875	350	187,203 154,084	-	67,750	-	43,172	1,748	817,251
Land Based	288	107,824	376	145,992	204		0	61,429		32,257	1,273	668,190
Sea-Based	82	57,920	133	57.883	146	85,796	-	35,401		10,687	868	385,700
ION-OFWs	93	28,396	208	67,655		68,288	-	26,028		21,570	405	282,490
eceased OFs[3]			2	2,655	172	33,119		6,321		10,915	473	146,406
							SEAPO	DTC			2	2,655
ROFs	MAN	ILA _[2]	CI	EBU[2]	SI	JBIC[2]	THE COURSE OF STREET	TAAN _[2]	TAW	/I-TAWI /		
	Now	Cumulative	Now	Cumulative	Mari			ari o dalsi	ZAMB	OANGA[2]	DAVA	O[2]
SUBTOTAL	44	47,553	-		Now	Cumulative	Now	Cumulative	Now	Cumulative	Now	0 11
FWs	44	47,553		119	-	438	-	697	_	1986	TVOV	Cumulative
Sea-Based		.,,000		119	-	438		697		19001	-	8

TESTING (9 May 2020- 31 January 2021)

						AIRPORTS						
ROFs	_			NAIA[1]			CI	LARK INTL.			GRAND T	OTAL OF
		minal 1	Te	erminal 2	Te	erminal 3		MRPORT[1]	MACTAN	I-CEBU INTL. PORT(1)	TESTEL	ROFS
SUBTOTAL	Now	Cumulative	Now	Cumulative	Now	Cumulative	Now	Cumulative	Now			
	315	193,297	746	270,090	547	186,044		67.026		Cumulative	Now	Cumulative
RT-PCR (Viral Conducted by	Test)					100,011		07,026	1,963	42,925	3,663	810,134
PCG	291	170,310	626	210,044	458	161,860						
Arranged by LMA	-	2,256		2.011		101,000		67,026		42,925	1,467	700,92
Arranged by Marikina LGU		20		27					-		0	4,26
Arranged by	2			27		44					0	9
Pampanga LGU Conducted by	-	907	4	1,747	2	592		-				
PAGSS / PADL	22	19,804	-		87	23,548	-				8	3,24
Conducted by AL / Detoxicare	-	-	116	56,261					*	-	109	43,35
							0515	-		-	116	56,26
ROFs	MAN	II Arm	01				SEAPO	RTS				
	Now			BU[2]	SU	BIC[2]	В	ATAAN[2]		TAWI / DANGA[2]	DAVA	Ora
SUBTOTAL	92	Cumulative 47,504	Now	Cumulative	Now	Cumulative	Now	Cumulative	Now	Cumulative		
T-PCR (Viral T		47,304		119		438	-	697	-	1986	Now	Cumulative
Conducted by												
PCG	92	47,504	-	119 258 as of 2 February 2	-	438	-	697		1986	0	

5TH DAY SWABBING OPERATIONS (23 January - 2 February 2021)

Agency		All	RPORTS		
	NAIA	CLARK	CEBU	TOTAL	GRAND TOTAL OF TESTED ROFs
PCG	1,101	0			
BOQ CLARK	0	105	0	1,101	11,709
DETOXICARE	33	0	0	105	1,999
PADL	46	U	0	33	946
OTAL (February 2, 2021)		14	0	60	
Running total	1,180	119	0		687
(Jan 2- Feb 2)	10 100			1,299	15,341
s 1) ONE STOP SHOP MROF Re	13,192	2,149	0	15,341	



Republic of the Philippines INTER-AGENCY TASK FORCE FOR THE MANAGEMENT OF EMERGING INFECTIOUS DISEASE





Task Group on Management of Returning Overseas Filipinos

TG-MROF Daily Report as of 4 February2021

		ROFs in TE	REATMEN	NT AND MON	TORING	FACILITIES			ROFs in ACCOMMODATI	ON ESTABLISHMENTS (AEs)
No. of QFs	Confirm	ed Positive	Ad	Imitted	Re	ecovered		Deaths	No. of AEs	Noncent
20	Now	Cumulative	Now	Total	Now	Cumulative	Now	Cumulative	NO. OF AES	NON-OFWs
	14	13,195	15	391	29	12,791		0	2	243

I. HARBOR)[2]

74,179

from previous reports may differ due data verification process

Balik Probinsya

	IV	lode of Transportat	ion	
ROFs Assisted	Air (NAIA T2)	Land (PITX)[3]	Sea (N	
thru their destination	Cumulative	Cumulative	C	
	226,356	186,189		
lloilo (ILO)	45,567	Source. 1) OSS Report as of 2 Fe	house, 2021	
Mactan-Cebu (CEB)	28,106	Note: Figures from previous report	s may differ r	
Laguindingan (CGY)	29,009	у	o may amer c	
Davao (DVO)	28,684	ASSIST	ANCE	
Bacolod-Silay (BCD)	18,900	A33131	ANCE	
General Santos (GES)	22,284			
Tacloban (TAC)	15,003			
Bohol-Panglao (TAG)	10,292		(Free tra	
Zamboanga (ZAM)	12,316		n ree na	
Butuan (BXU)	9.006		(Free food	
Dumaguete (DGT)	5,066		(1166.1000	

SISTANCE	TOTAL ROFS ASSISTED	
SISTANCE	708,122	
KINDS	OFWs	
Hatid - Sundo		
(Free transportation from ports to hotel and vice-versa)	269,495	
OFW Kalinga		
(Free food and accomodation to stranded OFW returnees)	412,037	
Tulong Marino		
(Free food packs for locally stranded seafarers)	7,123	
Assistance to stranded OFWs in the Regions		
(Provided with food, accommodation and transportation)	19,467	

GRAND TOTAL

486,724

Remains of DECEASED OFs

COUNTRY OF REGION			CAUSE OF DEATH	
COUNTRY	NOW	CUMULATIVE	37.002.01	
TOTAL	2	2,655		CUMULATIVE
Saudi Arabia	0	798	COVID-19	2,655
USA	0	285	NON-COVID-19	349
United Arab Emirates	0	142	NON-COVID-19	2,306
Qatar	0	67		
Kuwait	0	51		
Others	2	1 312		

Returning Filipinos from SABAH

Total No of Filipinos From Sabah from Sabah for Transfer (per letter from Sabah dated 09 June 2020)	Total No of Filipinos from Sabah Transferred (as of 01 September 2020)	Remaining No of Filipinos in Sabah for Transfer (as of 01 September)	
5,300	1,963		
ватсн	DATE OF TRANSFER	TOTAL NO. OF RETURNEES	
First Batch	July 03, 2020	394	
Second Batch	July 28, 2020	390	
Third Batch	August 12,2020	400	
Fourth Batch	August 27, 2020	379	
Fifth Batch	September 23,2020	400	
	Total	1,963	

Source_TG_MROF_Secretariat as of 30 September 2020 (5th batch of REFs arrived on 24 September 2020)
Note_Figures from previous reports may differ due data verification process

Red Flagged Countries

Country	Period	Country	Period	
Australia		Pakistan		
Canada		Jamaica	Dec. 29,2020- Jan.31,2021	
Denmark		Luxembourg		
France		Oman		
Germany		PR China		
Hongkong		USA	January 2- 31,2021	
Iceland		Singapore		
Ireland		Brazil		
Israel	Dec. 29,2020	Finland	January 8-31, 2021	
Italy	Jan.31,2021	India		
Japan		Jordan	, , , , , , , , , , , , , , , , , , , ,	
Lebanon		Norway		
Netherlands		Portugal		
South Korea		Austria	January 10-31, 2021	
South Africa	1	UK	Dec. 22,2020-Jan. 31,2021	
Spain		UAE	January 17-31,2021	
Sweden	1	Hungary		
Curityorland	-	ridingary		

8.12 and 15 2021

Prepared by:

MS. JAMELAH KAVIL JOSE Duty Staff

MR. MARVIN Z MANZANO

DIR. BERNARDO RAFAELITO R ALEJANDRO IV, CESO IV

Republic of the Philippines Inter-Agency Task Force FOR THE MANAGEMENT OF EMERGENCY INFECTIOUS DISEASE NATIONAL TASK FORCE COVID-19

Task Group on Management of Returning Overseas Filipinos

NARRATIVE REPORT 4 February 2021

ACTIONS TAKEN: Management of Returning Overseas Filipinos (MROF)

The Task Group on Management of Returning Overseas Filipinos (TG-MROF) was created by the National Incident Command-National Task Force COVID 19 to solely cater to the medical and social needs of Returning Overseas Filipinos (ROFs). The TG-MROF in coordination with various government agencies, private entities, and other task groups created to response with the prevailing crisis, regional task units, and local government agencies that are task to facilitate the safe return of the ROFs back to their home provinces.

Members: DND, DOTr, DOLE, DILG, DFA, DOT, DSWD, DOH, OCD, OWWA, BOQ, CAAP, MARINA, PCG, PNP and AFP

ARRIVALS: As of 2 February 2021, a total of <u>817,251</u> Returning Overseas Filipinos (ROFs) arrived at the NAIA Terminals 1, 2, and 3, Clark International Airport, Mactan-Cebu International Airport, South Harbor, Subic, Bataan, and Zamboanga Port. Of which, <u>385,700</u> are land-based OFWs, <u>282,490</u> are sea-based OFWs and <u>146,406</u> are Non-OFWs.

A total of $\underline{2,655}$ deceased OFs had arrived in the country from 01 July - 3 February 2021. Of which, $\underline{349}$ died due to COVID-19.

TESTING: From May 9, 2020 to 31 January 2021, a total of **810,134** ROFs were tested thru RT-PCR.

5TH DAY OF SWABBING: As of 2 February 2021, a total of <u>15,341</u> **Returning Overseas Filipinos** (**ROFs**) were tested thru RT-PCR on the 5th day of their quarantine period. Of which, <u>13,192</u> arrived at the NAIA Terminals 1, 2 and 3 while <u>2,149</u> arrived at the Clark International Airport.

QUARANTINE: As of 3 February 2021, a total of <u>13,195</u> ROFs were confirmed positive with COVID-19. Of which, <u>391</u> are admitted at <u>20</u> quarantine facilities, <u>12,791</u> were able to recover and <u>8</u> died.

As of 31 December 2020, a total of $\underline{\textbf{243}}$ Non-OFWs under quarantine in $\underline{\textbf{2}}$ Accommodation Establishments (AEs) in Batangas.

DEPARTURES: As of 2 February 2021, TG-MROF was able to assist <u>486,724</u> ROFs back to their home provinces. Of which, <u>186,189</u> were assisted by land, <u>226,356</u> by air, and <u>74,179</u> by sea.

ASSISTANCE: As of 28 Janruary 2021, a total of <u>708,122</u> OFWs were assisted thru OWWA. Of which, <u>269,495</u> were assisted through the "Hatid-sundo" Program, <u>412,037</u> through the "OFW Kalinga" Program, <u>7,123</u> were assisted through the "Tulong Marino" Program and <u>19,467</u> assistances to stranded OFWs in the region.

RETURNING FILIPINOS (REFs) from SABAH: As of 23 September 2020, a total of **1,963** REFs from Sabah arrived in the country and were assisted to go back in their home provinces.

TRAVEL BANNED COUNTRIES: As of 15 January 2021, Philippines bans entry by foreign nationals from <u>35 countries</u> due to concerns over COVID-19 variant.

Prepared by:

MS. JAMELAH KAY L JOSE

Duty Staff

Reviewed by:

MR MARVIN T. MANZANO

Officer

Approved by:

DIR. BERNARDO RAFAELITO R. ALEJANDRO IV, CESO IV

Head