

REPUBLIC OF THE PHILIPPINES

NATIONAL DISASTER RISK REDUCTION AND MANAGEMENT COUNCIL

National Disaster Risk Reduction and Management Center, Camp Aguinaldo, Quezon City, Philippines

NATIONAL TASK FORCE

CORONAVIRUS DISEASE-2019 SITUATIONAL REPORT NO. 314

Issued on 1200H, 09 February 2021 Report Coverage: 08 February 2021

GLOBAL SITUATION

106,008,943
Total Cases World Wide
223
Countries and Territories Affected
2 2%

2.2%
Global Case Fatality Rate

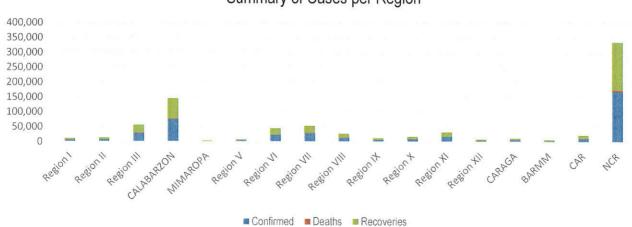
Source: WHO as of 09 February 2021

Status of Filipinos Overseas Middle East and Africa Europe 123 1799 2709 Asia and the Pacific 2037 Americas 0 2000 4000 6000 8000 10000 Recoveries Deaths Confirmed

PHILIPPINE SITUATION

	TOTAL	NEW	REMARKS
TOTAL CASES	540,227	+1235	
ACTIVE CASES	29,167	+1,039	
DEATHS	11,296	+65	2.09% Case Fatality Rate
Recoveries	499,764	+53	92.5% Case Recovery Rate

Summary of Cases per Region

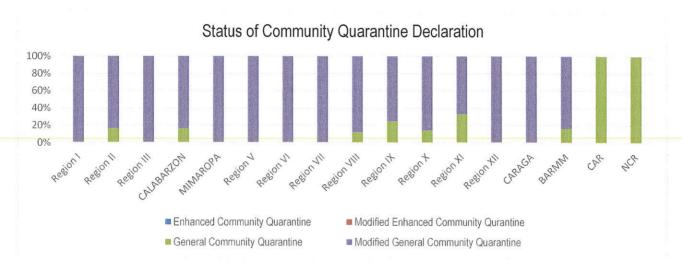


P-D-I-T-R STRATEGY

With reference to the National Action Plan (NAP) for COVID-19, the National Task Force is intensifying efforts to PREVENT the spread of the COVID-19, TEST individuals and communities, ISOLATE those that are identified to be confirmed cases, TREAT and provide with appropriate health care, and REINTEGRATE them back to the community.

PREVENT

PREVENT enables to change mindsets and behaviors to advocate for a shared responsibility in ensuring compliance to minimum public health standards and protocols and address stigma and division in the communities, workplaces, schools. To implement the PREVENT strategy, community quarantine declarations are made in various localities, enforcing stricter regulations and disease preventive measures particular for areas with high cases. Status of community quarantine declarations is summarized as follows:



DETECT

DETECT entails active screening of those presenting with signs and symptoms of COVID-19 in the community as well as other disease surveillance activities. For this purpose, contact tracing teams have been organized and provided with appropriate training. Summary is as follows:



The overall results of contact tracing are summarized as follows:

1:6 99.53% 2,248,323

Case: Close Contacts Ratio Contact Tracing Done for All Close Contacts of Confirmed Cases Contacts of Confirmed Cases

Also, part of DETECT strategy is the enhancement of the COVID-19 testing capacities of the country. For this purpose, testing laboratories are setup and provided with appropriate licensing. The summary is as follows:



The overall testing results is summarized as follows:

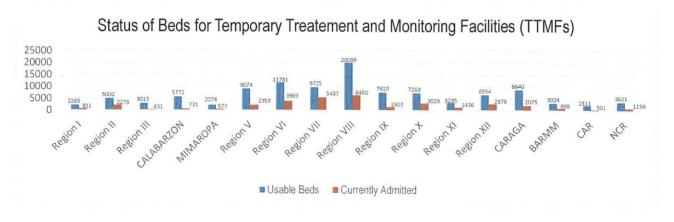
	TOTAL	NEW
TESTS CONDUCTED	8,131,326	+22,953
UNIQUE INDIVIDUALS TESTED	7,666,587	+21,309
POSITIVITY RATE	7.9	1%
BACKLOGS	17	'2

To aid in the testing efforts, Mega Swabbing Sites have been established. The outputs of the Mega Swabbing Sites are as follows:

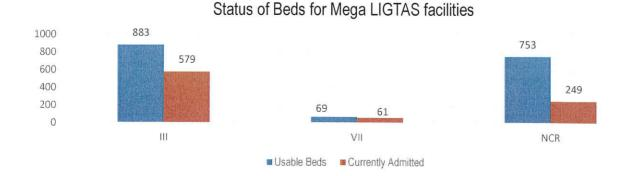
	TOTAL	NEW	
ACT MOBILE TEAM	185,654	+700	
MOA ARENA	185,229	+1031	
ENDERUN TENT	162,844	+447	
PHILIPPINE SPORTS AREN	246,672	+1205	

ISOLATE

Isolate involves implementation of measures to separate those identified as exposed and confirmed cases and provide medical interventions to further prevent the spread of the disease. This strategy involves setting up of Temporary Treatment and Monitoring Facilities (TTMFs). The summary of TTMFs established is as follows:

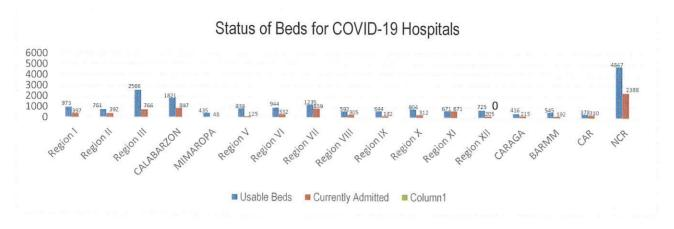


Aside from the TTMFs, Mega LIGTAS facilities have also been established. The summary of occupancies for the Mega LIGTAS facilities is as follows:



TREAT

For the TREAT strategy, One Hospital Command has been established to facilitate centralized referral system. Further, wards, isolation and intensive care units are in operation to provide treatment services for COVID-19 positives. The occupancy rate for all beds dedicated to COVID-19 (Ward, Isolation, Intensive Care) among reporting hospitals is summarized as follows.



PROCUREMENT AND DONATIONS

In terms of resources, the following is the summary of total domestic donations, international donations received by the Philippine government as well as the total procured personal protective equipment (PPE) distributed.

7,562 656 5,570,509

Total Domestic Donations Total International Donations Total Procured PPEs Distributed

MANAGEMENT OF RETURNING OVERSEAS FILIPINOS

Returning Overseas Filipinos are provided with assistance by facilitating their arrival from different points of origin abroad until their return to their respective homes, and attend to their medical and social needs, in order to give them comfort, ensure their safety, and prevent the spread of COVID-19. The following is the summary of ROFs

826,996

Total ROFs Arrivals

490,022

Total Hatid Probinsya Services Provided

For the Chairperson, NDRRMC:

UNDERSECRETARY RICARDO B JALAD
Executive Director, NDRRMC and
Administrator, OCD

REFERENCES: Reports from:
World Health Organization
Office of Civil Defense
Department of Health
Department of the Interior and Local Government
Department of Public Works and Highways
Department of Foreign Affairs

ANNEXES:

Community Quarantine Declaration per Region Breakdown of Returning Overseas Filipinos

NOTE:

Other reports are available upon request

Community Quarantine Declaration per LGU As of 08 February 2021

PROVINCE/ CHARTERED CITY / MUNICIPALITY	COMMUNITY QUARANTINE DECLARATION (ECQ, MECQ, GCQ, MGCQ)	EFFECTIVITY DATE
NCR		
Caloocan	GCQ	01-28 February 2021
Malabon	GCQ	01-28 February 2021
Navotas	GCQ	01-28 February 2021
Valenzuela	GCQ	01-28 February 2021
Pasig	GCQ	01-28 February 2021
Pateros	GCQ	01-28 February 2021
Marikina ————————————————————————————————————	GCQ	01-28 February 2021
Taguig	GCQ	01-28 February 2021
Quezon City	GCQ	01-28 February 2021
Manila	GCQ	01-28 February 2021
Makati	GCQ	01-28 February 2021
Mandaluyong	GCQ	01-28 February 2021
San Juan	GCQ	01-28 February 2021
Muntinlupa	GCQ	01-28 February 2021
Paranaque	GCQ	01-28 February 2021
Las Pinas	GCQ	01-28 February 2021
Pasay	GCQ	01-28 February 2021
CAR		
Abra	GCQ	01-28 February 2021
Apayao	GCQ	01-28 February 2021
Benguet	GCQ	01-28 February 2021
lfugao	GCQ	01-28 February 2021
Kalinga	GCQ	01-28 February 2021
Mt. Province	GCQ	01-28 February 2021
Baguio City	GCQ	01-28 February 2021
Region I		
La Union	MGCQ	01-28 February 2021
Pangasinan	MGCQ	01-28 February 2021
Iloco Sur	MGCQ	01-28 February 2021
Ilocos Norte	MGCQ	01-28 February 2021
Dagupan City	MGCQ	01-28 February 2021
Region II		·
Batanes	MGCQ	01-28 February 2021
Cagayan	MGCQ	01-28 February 2021
Isabela	MGCQ	01-28 February 2021
Santiago City	GCQ	01-28 February 2021
Quirino	MGCQ	01-28 February 2021
Nueva Vizcaya	MGCQ	01-28 February 2021
Region III		55 . 55 . 5d. y _5
Aurora	MGCQ	01-28 February 2021
Bataan	MGCQ	01-28 February 2021

Bulacan	MGCQ	01-28 February 2021
Nueva Ecija	MGCQ	01-28 February 2021
Pampanga	MGCQ	01-28 February 2021
Tarlac	MGCQ	01-28 February 2021
Zambales	MGCQ	01-28 February 2021
Angeles City	MGCQ	01-28 February 2021
Olongapo City	MGCQ	01-28 February 2021
CALABARZON		,
Cavite	MGCQ	01-28 February 2021
Laguna	MGCQ	01-28 February 2021
Batangas	GCQ	01-28 February 2021
Rizal	MGCQ	01-28 February 2021
Quezon	MGCQ	01-28 February 2021
Lucena City	MGCQ	01-28 February 2021
MIMAROPA		·
Oriental Mindoro	MGCQ	01-28 February 2021
Occidental Mindoro	MGCQ	01-28 February 2021
Marinduque	MGCQ	01-28 February 2021
Rombion	MGCQ	01-28 February 2021
Palawan	MGCQ	01-28 February 2021
Puerto Princesa City	MGCQ	01-28 February 2021
Region V		
Albay	MGCQ	01-28 February 2021
Camarines Norte	MGCQ	01-28 February 2021
Camarines Sur	MGCQ	01-28 February 2021
Naga City	MGCQ	01-28 February 2021
Catanduanes	MGCQ	01-28 February 2021
Masbate	MGCQ	01-28 February 2021
Sosorgon	MGCQ	01-28 February 2021
Region VI		·
Aklan	MGCQ	01-28 February 2021
Antique	MGCQ	01-28 February 2021
Capiz	MGCQ	01-28 February 2021
Guimaras	MGCQ	01-28 February 2021
lloilo	MGCQ	01-28 February 2021
lloilo City	MGCQ	01-28 February 2021
Negros Occidental	MGCQ	01-28 February 2021
Bacolod City	MGCQ	01-28 February 2021
Region VII		
Bohol	MGCQ	01-28 February 2021
Cebu	MGCQ	01-28 February 2021
Cebu City	MGCQ	01-28 February 2021
Lapulapu City	MGCQ	01-28 February 2021
Mandaue City	MGCQ	01-28 February 2021
Negros Oriental	MGCQ	01-28 February 2021
Siquijor	MGCQ	01-28 February 2021
Region VIII		
Leyte	MGCQ	01-28 February 2021
Tacloban City	GCQ	01-28 February 2021
Southern Leyte	MGCQ	01-28 February 2021
Biliran	MGCQ	01-28 February 2021
Samar	MGCQ	01-28 February 2021

Eastern Samar	MGCQ	01-28 February 2021
Northern Samar	MGCQ	01-28 February 2021
Ormoc City	MGCQ	01-28 February 2021
Region IX	MCCQ	01 201 Oblidary 2021
Zamboanga Del Norte	MGCQ	01-28 February 2021
Zamboanga Del Sur	MGCQ	01-28 February 2021
Zamboanga Sibugay	GCQ	01-28 February 2021
Zamboanga City	MGCQ	01-28 February 2021
Region X	INIOGQ	01 201 Oblidary 2021
Bukidnon	MGCQ	01-28 February 2021
Camiguin	MGCQ	01-28 February 2021
Lanao del Norte	MGCQ	01-28 February 2021
Iligan City	GCQ	01-28 February 2021
Misamis Occidental	MGCQ	01-28 February 2021
Misamis Oriental	MGCQ	01-28 February 2021
Cagayan de Oro City	MGCQ	01-28 February 2021
Region XI		
Davao del Norte	GCQ	01-28 February 2021
Davao del Sur	MGCQ	01-28 February 2021
Davao City	GCQ	01-28 February 2021
Davao de Oro	MGCQ	01-28 February 2021
Davao Occidental	MGCQ	01-28 February 2021
Davao Oriental	MGCQ	01-28 February 2021
Region XII		
North Cotabato	MGCQ	01-28 February 2021
Sarangani	MGCQ	01-28 February 2021
South Cotabato	MGCQ	01-28 February 2021
Sultan Kudarat	MGCQ	01-28 February 2021
General Santos City	MGCQ	01-28 February 2021
CARAGA		
Agusan del Norte	MGCQ	01-28 February 2021
Butuan City	MGCQ	01-28 February 2021
Agusan del Sur	MGCQ	01-28 February 2021
Surigao del Norte	MGCQ	01-28 February 2021
Surigao del Sur	MGCQ	01-28 February 2021
Dinagat Islands	MGCQ	01-28 February 2021
BARMM		
Maguindanao	MGCQ	01-28 February 2021
Cotabato City	MGCQ	01-28 February 2021
Lanao del Sur	GCQ	01-28 February 2021
Basilan	MGCQ	01-28 February 2021
Sulu	MGCQ	01-28 February 2021
Tawi-Tawi	MGCQ	01-28 February 2021



FOR THE MANAGEMENT OF EMERGING INFECTIOUS DISEASE NATIONAL TASK FORCE - COVID 19 INTER-AGENCY TASK FORCE Republic of the Philippines



Task Group on Management of Returning Overseas Filipinos Summary Report

February 8, 2021

TOTAL ARRIVAL OF ROFS 826,996

TOTAL of ROFs TESTED (9 May 2020 - 31 Jan. 2021) THRU RT-PCR

TOTAL of ROFs TESTED on the **5TH DAY SWAABBING** OPERATIONS (01 Feb. - 05 Feb. 2021)

20,417

810,134

ASSISTANCES

TOTAL of ROFs WERE PROVIDED

708,122

HEALTH STATUS of ROFs

148,844

NON-OFWS

2,681

DECEASED OFS

HATID PROBINSYA

285,159

SEA-BASED

390,312

LAND-BASED

CONFIRMED QUARANTINE

ADMITTED

RECOVERED 12,891

DEATHS 00

COUNTRIES 35

RED FLAGGED

SEA 75,449 227,716 AIR

LAND 186,857 TOTAL ASSISTED ROFS: 490,022



Republic of the Philippines NTER-AGENCY TASK FORCE FOR THE MANAGEMENT OF EMERGING INFECTIOUS DISEASE



NATIONAL TASK FORCE COVID19

Task Group on Management of Returning Overseas Filipinos

TG-MROF Daily Operational Report as of 8 February 2021

						LIDDODES	_					
						AIRPORTS						
ROFs			N	IAIA(1)				ARK INTL. IRPORT[1]		- CEBU INTL PORT[1]		TOTAL OF ROFs
		Apr 2020 - eb 2021)	A	3 Apr 2020 - eb 2021)		98 July 2020 - Feb 2021)		June 2020 - 3 Feb 2021)		ine 2020 - eb 2021)	AUTOAL	or nors
	Now	Cumulative	Now	Cumulative	Now	Cumulative	Now	Cumulative	Now	Cumulative	Now	Cumulative
SUBTOTAL	583	195,850	860	274,944	895	189,990	-	68,796	-	43,739	2,497	826,996
OFWs	463	167,063	460	206,208	726	156,101	140	62,392	-	32,711	1,795	675,471
Land Based	272	108,734	392	147,883	398	86,872	-	35,850		10,973	1,062	390,312
Sea-Based	191	58,329	68	58,325	328	69,229		26,542	- 11	21,738	733	285.159
NON-OFWs	120	28,787	400	68,736	169	33,889	=	6,404		11,028	689	148,844
Deceased OFs[3]			13	2,681							13	2,681
						S	EAPOR	RTS				
ROFs	MA	NILA[2]	С	EBU[2]	S	SUBIC[2]	В	ATAAN _[2]		'I-TAWI / OANGA[2]	DAV	'AO[2]
	Now	Cumulative	Now	Cumulative	Now	Cumulative	Now	Cumulative	Now	Cumulative	Now	Cumulative
CHIDTOTAL	140	47 722		110		450		007				

ROFs	MA	NILA[2]	С	EBU[2]	S	UBIC _[2]	В	ATAAN[2]		3000	TAWI / ANGA[2]	DA	VAO[2]
	Now	Cumulative	Now	Cumulative	Now	Cumulative	Now	Cumulative	Now		Cumulative	Now	Cumulative
SUBTOTAL	146	47,733		119	-	453		697		Т	1986	-	8
OFWs	146	47,733		119		453	-	697		ı	1986		8
Sea-Based	146	47,733		119	-	453		697		1	1986	10	8

					-	AIRPORTS			7000-200			
ROFs	Ter	NAIA _[1] Terminal 1 Terminal 2			Terminal 3			ARK INTL. RPORT[1]	MACTAN-CEBU INTL. AIRPORT[1]		GRAND TOTAL OF TESTED ROFs	
	Now	Cumulative	Now	Cumulative	Now	Cumulative	Now	Cumulative	Now	Cumulative	Now	Cumulative
SUBTOTAL		193,297	-	270,090	-	186,044	-	67,026	-	42,925		810,134
RT-PCR (Viral	Test)											
Conducted by PCG		170,310		210,044		161,860	-	67,026		42,925	0	700,938
Arranged by LMA		2,256	-	2.017		4	-				0	4,267
Arranged by Marikina LGU		20		27		44		-			0	91
Arranged by Pampanga LGU		907		1,747		592	-				0	3,246
Conducted by PAGSS / PADL		19,804				23,548	-				0	43,352
Conducted by PAL / Detoxicare				56,261				-			0	56,261
1						S	EAPOR	TS				
ROFs	MA	NILA[2]	С	EBU[2]	S	UBIC[2]	BATAAN[2]		TAWI-TAWI / ZAMBOANGA[2]		DAV	'AO[2]
	Now	Cumulative	Now	Cumulative	Now	Cumulative	Now	Cumulative	Now	Cumulative	Now	Cumulative
SUBTOTAL	-	47,504	- E	119	-	453		697		1986		
RT-PCR (Viral	Test)											
Conducted by PCG	-	47,504	-	119	-	453	-	697		1986		

Sources: 1) OSS Report as of 31 January 2021, and 2) BOO Report No. 258 as of 2 February 2021. Note: Figures from previous reports may differ due to data verification process.

5TH DAY SWABBING OPERATIONS (23. anuary - 6 February 2021)

		AIRPORTS		GRAND	TOTAL OF	
Agency	NAIA	CLARK	CEBU	TESTED ROFs		
	Now	Now	Now	Now	Cumulative	
SUBTOTAL	1,306	31	0	1,337	20,417	
RT-PCR (Viral Tes	t)			100		
PCG	840	0	0	840	15,209	
BOQ	0	0	0	0	2,735	
DETOXICARE	262	0	0	262	1,390	
PADL	204	31	0	235	1,083	

Sources: 1) OSS Report as of 6 February 2021.





Republic of the Philippines INTER-AGENCY TASK FORCE

FOR THE MANAGEMENT OF EMERGING INFECTIOUS DISEASE



NATIONAL TASK FORCE COVID19

Task Group on Management of Returning Overseas Filipinos

TG-MROF Daily Report as of 8 February2021

ROFs in TREATMENT AND MONITORING FACILITIES									ROFs in ACCOMMODATIO	ON ESTABLISHMENTS (AES)	
No. of QFs	Confirm	Confirmed Positive		mitted Recovered		Deaths		No. of AEs	NON-OFWs		
15	Now	Cumulative	Now	Total	Now	Cumulative	Now	Cumulative		040	
15	44	13,223	194	324	32	12,891	-	8	114	243	

	Me	ode of Tra	ansportat	ion	CDAND TOTAL			
ROFs Assisted thru their destination	Air (NAIA T2)[1]	Land (I	PITX)[2]	Sea (N. HARBOR)[3]	GRAND TOTAL			
	Cumulative	Cumo	lative	Cumulative	Cumulative			
	227,716		186,857	75,449	490,022			
liolio (ILO)	45,968	Source: 1) OSS	Report as of 6 Fe	ebruary 2021, 2) PITX Report (Uwian Na	Program) as of 6 February 2021, and (8) D	OTR (Hatid Tulong Program) Repo		
Mactan Cebu (CEB)	28,244	06 February 202	Note: Figures	from previous reports may differ due dai	la verification process			
Laguindingan (CGY)	29,155		The State of the S	A CONTRACTOR OF THE PARTY OF TH		TOTAL ROFS ASSISTED		
Davao (DVO)	28,838		ASSIST	ANCE		700 100		
Bacolod Silay (BCD)	19,028		-	Name and Address of the Owner, where the Owner, which is the Ow		708,122		
General Santos (GES)	22,396			KINDS		OFWs		
Tacloban (TAC)	15,083			Hatid - Sun	do	269,495		
Bohol Panglao (TAG)	10,355			(Free transportation from ports to h	olel and vice-versa)	209,493		
Zamboanga (ZAM)	12,371	Š.		OFW Kaling	ja 💮	412.037		
Butuan (BXU)	9,067		9-	(Free food and accomodation to stra	nded OFW returnees)	412,037		
Dumaguete (DGT)	5,084		Tulong Marino					
Puerto Princesa (PPS)	2,059		(Free food packs for locally stranded seafarers)					
Legazpi (LGP)	68			Assistance to stranded OFV	s in the Regions			
				(Provided with food, accommodatio	n and transportation)	19,467		
			Source Child	VA Montagina Canada as of Sil Tancons	2021			

Remains of DECEASED OFs

COUNTRY OF REGION			CAU\$E OF DEATH	
COUNTRY	NOW	CUMULATIVE		CUMULATIVE
TOTAL	13	2,681		2,681
Saudi Arabia	0	798	COVID-19	349
USA	0	285	NON-COVID-19	2,332
United Arab Emirates	0	142		
Qatar	0	67		
Kuwait	0	51		
Othoro	10	1 220		

Returning Filipinos from SABAH

Total No of Filipinos From Sabah from Sabah for Transfer (per letter from Sabah dated 09 June 2020)	Total No of Filipinos from Sabah Transferred (as of 01 September 2020)	Remaining No of Filipinos in Sabah for Transfer (as of 01 September)	
5,300	1,963	3,337	
ватсн	DATE OF TRANSFER	TOTAL NO. OF RETURNEES	
First Batch	July 03, 2020	394	
Second Batch	July 28, 2020	390	
Third Batch	August 12,2020	400	
Fourth Batch	August 27, 2020	379	
Fifth Batch	September 23,2020	400	
	Total	1,963	

Source: TG-MROF Secretanat as of 30 September 2020 (5th batch of REFs arrived on 24/Suptember 2020). Note: Figures from previous reports may differ due data verification process.

Red Flagged Countries

Country	Period	Country	Period	
Australia	Dec. 29,2020	Pakistan		
Canada		Jamaica	Dec. 29,2020- Jan.31,2021	
Denmark		Luxembourg		
France		Oman		
Germany		PR China		
Hongkong		USA	January 2- 31,2021	
Iceland		Singapore		
Ireland		Brazil	January 8-31, 2021	
Israel		Finland		
Italy	Jan 31,2021	India		
Japan		Jordan		
Lebanon		Norway		
Netherlands		Portugal		
South Korea		Austria	January 10-31, 2021	
South Africa		uk	Dec. 22,2020-Jan. 31,2021	
Spain		UAE	January 17 21 2021	
Sweden		Hungary	January 17-31,2021	
Switzerland				

Prepared by:

MS. ARIANNE JEWEL G PEROLA **Duty Staff**

Reviewed by: MARVIN T MANZANO Approved by

DIR. BERMARDO RAFAELITO RA EJANDRO IV, CESO IV

Republic of the Philippines Inter-Agency Task Force FOR THE MANAGEMENT OF EMERGENCY INFECTIOUS DISEASE NATIONAL TASK FORCE COVID-19

Task Group on Management of Returning Overseas Filipinos

NARRATIVE REPORT 8 February 2021

ACTIONS TAKEN: Management of Returning Overseas Filipinos (MROF)

The Task Group on Management of Returning Overseas Filipinos (†G-MROF) was created by the National Incident Command-National Task Force COVID 19 to solely cater to the medical and social needs of Returning Overseas Filipinos (ROFs). The TG-MROF in coordination with various government agencies, private entities, and other task groups created to respo nse with the prevailing crisis, regional task units, and local government agencies that are task to facilitate the safe return of the ROFs back to their home provinces.

Members: DND, DOTr, DOLE, DILG, DFA, DOT, DSWD, DOH, OCD, OWWA, BOQ, CAAP, MARINA, PCG, PNP and AFP

ARRIVALS: As of 6 February 2021, a total of <u>826,996</u> Returning Overseas Filipinos (ROFs) arrived at the NAIA Terminals 1, 2, and 3. Clark International Airport, Mactan-Cebu International Airport, South Harbor, Subic, Bataan, and Zamboanga Port. Of which, <u>390,312</u> are land-based OFWs, <u>285,159</u> are sea-based OFWs and <u>148,844</u> are Non-OFWs.

A total of <u>2,681</u> deceased OFs had arrived in the country from 01 July – 7 February 2021. Of which, **349** died due to COVID-19.

TESTING: From May 9, 2020 to 31 January 2021, a total of 810,134 ROFs were tested thru RT-PCR.

5TH DAY OF SWABBING: As of 6 February 2021, a total of <u>20,417</u> Returning Overseas Filipinos (ROFs) were tested thru RT-PCR on the 5th day of their quarantine period. Of which, <u>17,473</u> arrived at the NAIA Terminals 1, 2 and 3 while <u>2,944</u> arrived at the Clark International Airport.

QUARANTINE: As of 7 February 2021, a total of <u>13,223</u> ROFs were confirmed positive with COVID-19. Of which, <u>324</u> are admitted at <u>15</u> quarantine facilities, <u>12,891</u> were able to recover and <u>8</u> died.

As of 31 December 2020, a total of **243** Non-OFWs under quarantine in **2** Accommodation Establishments (AEs) in Batangas.

DEPARTURES: As of 6 February 2021, TG-MROF was able to assist <u>490,022</u> ROFs back to their home provinces. Of which, <u>186,857</u> were assisted by land, <u>227,716</u> by air, and <u>75,449</u> by sea.

ASSISTANCE: As of 28 January 2021, a total of <u>708,122</u> OFWs were assisted thru OWWA. Of which, <u>269,495</u> were assisted through the "Hatid-sundo" Program, <u>412,037</u> through the "OFW Kalinga" and <u>19,467</u> assistances to stranded OFWs in the region.

RETURNING FILIPINOS (REFs) from SABAH: As of 30 September 2020, a total of <u>1,963</u> REFs from Sabah arrived in the country and were assisted to go back in their home provinces.

TRAVEL BANNED COUNTRIES: As of 15 January 2021, Philippines bans entry by foreign nationals from <u>35 countries</u> due to concerns over COVID-19 variant.

Prepared by:

MS. ARIANNE JEWEL G. PEROLA

Duty Staff

Reviewed by:

MR MARVIN T. MANZANO

Officer

Approved by:

DIR. BERNARDO RAFAELITO R. ALEJANDRO IV, CESO IV

Head My