

REPUBLIC OF THE PHILIPPINES

NATIONAL DISASTER RISK REDUCTION AND MANAGEMENT COUNCIL

National Disaster Risk Reduction and Management Center, Camp Aguinaldo, Quezon City, Philippines

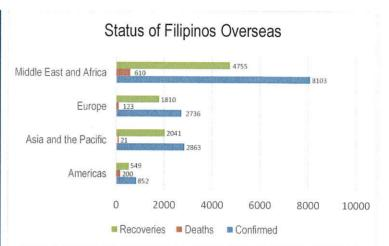
NATIONAL TASK FORCE

CORONAVIRUS DISEASE-2019 SITUATIONAL REPORT NO. 315

Issued on 1200H, 10 February 2021 Report Coverage: 09 February 2021

GLOBAL SITUATION

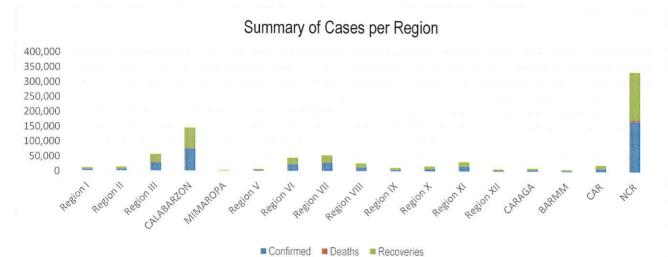




Source: WHO as of 10 February 2021

PHILIPPINE SITUATION

	TOTAL	NEW	REMARKS
TOTAL CASES	541,560	+1345	
ACTIVE CASES	30,188	+1,545	
DEATHS	11,401	+114	2.11% Case Fatality Rate
Recoveries	499,971	+276	92.3% Case Recovery Rate

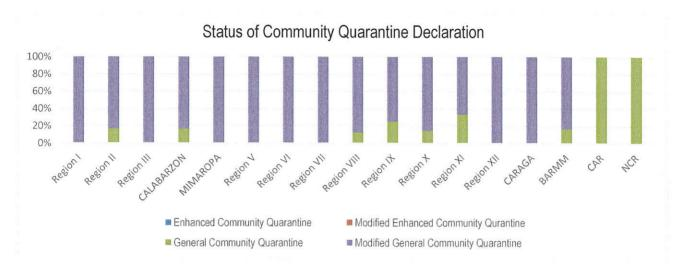


P-D-I-T-R STRATEGY

With reference to the National Action Plan (NAP) for COVID-19, the National Task Force is intensifying efforts to PREVENT the spread of the COVID-19, TEST individuals and communities, ISOLATE those that are identified to be confirmed cases, TREAT and provide with appropriate health care, and REINTEGRATE them back to the community.

PREVENT

PREVENT enables to change mindsets and behaviors to advocate for a shared responsibility in ensuring compliance to minimum public health standards and protocols and address stigma and division in the communities, workplaces, schools. To implement the PREVENT strategy, community quarantine declarations are made in various localities, enforcing stricter regulations and disease preventive measures particular for areas with high cases. Status of community quarantine declarations is summarized as follows:



DETECT

DETECT entails active screening of those presenting with signs and symptoms of COVID-19 in the community as well as other disease surveillance activities. For this purpose, contact tracing teams have been organized and provided with appropriate training. Summary is as follows:



The overall results of contact tracing are summarized as follows:

1:6
99.53%
2,257,631
Case: Close Contacts Ratio
Contact Tracing Done for All Close
Contacts of Confirmed Cases
Contacts Profiled

Also, part of DETECT strategy is the enhancement of the COVID-19 testing capacities of the country. For this purpose, testing laboratories are setup and provided with appropriate licensing. The summary is as follows:



The overall testing results is summarized as follows:

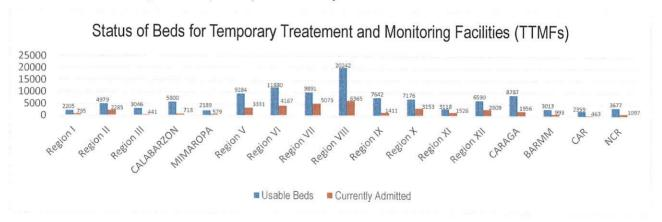
	TOTAL	NEW	
TESTS CONDUCTED	8,169,223	+33,368	
UNIQUE INDIVIDUALS TESTED	7,702,439	+31,380	
POSITIVITY RATE	7.9%		
BACKLOGS	0		

To aid in the testing efforts, Mega Swabbing Sites have been established. The outputs of the Mega Swabbing Sites are as follows:

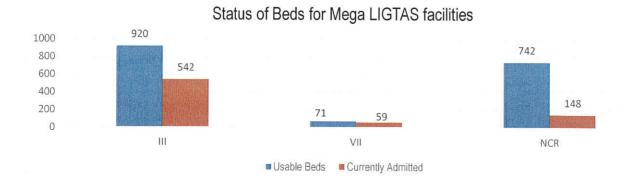
	TOTAL	NEW
ACT MOBILE TEAM	185,881	+227
MOA ARENA	186,170	+941
ENDERUN TENT	163,089	+245
PHILIPPINE SPORTS ARENA	248,342	+1670

ISOLATE

Isolate involves implementation of measures to separate those identified as exposed and confirmed cases and provide medical interventions to further prevent the spread of the disease. This strategy involves setting up of Temporary Treatment and Monitoring Facilities (TTMFs). The summary of TTMFs established is as follows:

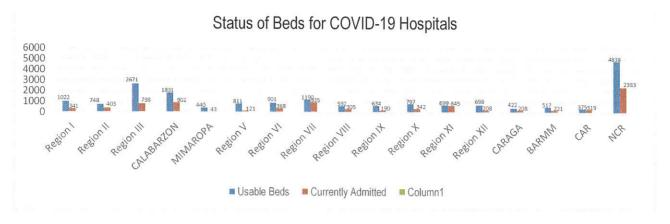


Aside from the TTMFs, Mega LIGTAS facilities have also been established. The summary of occupancies for the Mega LIGTAS facilities is as follows:



TREAT

For the TREAT strategy, One Hospital Command has been established to facilitate centralized referral system. Further, wards, isolation and intensive care units are in operation to provide treatment services for COVID-19 positives. The occupancy rate for all beds dedicated to COVID-19 (Ward, Isolation, Intensive Care) among reporting hospitals is summarized as follows.



PROCUREMENT AND DONATIONS

In terms of resources, the following is the summary of total domestic donations, international donations received by the Philippine government as well as the total procured personal protective equipment (PPE) distributed.

7,562

656

5,570,509

Total Domestic Donations

Total International Donations

Total Procured PPEs Distributed

MANAGEMENT OF RETURNING OVERSEAS FILIPINOS

Returning Overseas Filipinos are provided with assistance by facilitating their arrival from different points of origin abroad until their return to their respective homes, and attend to their medical and social needs, in order to give them comfort, ensure their safety, and prevent the spread of COVID-19. The following is the summary of ROFs

829,719

Total ROFs Arrivals

491,016

Total Hatid Probinsya Services Provided

For the Chairperson, NDRRMC:

UNDERSECRETARY RICARDO B JALAD

Executive Director, NDRRMC and

Administrator, OCD

REFERENCES: Reports from:

World Health Organization

Office of Civil Defense

Department of Health

Department of the Interior and Local Government

Department of Public Works and Highways

Department of Foreign Affairs

ANNEXES:

Community Quarantine Declaration per Region Breakdown of Returning Overseas Filipinos

NOTE

Other reports are available upon request

Community Quarantine Declaration per LGU As of 09 February 2021

PROVINCE/ CHARTERED CITY / MUNICIPALITY	COMMUNITY QUARANTINE DECLARATION (ECQ, MECQ, GCQ, MGCQ)	EFFECTIVITY DATE
NCR		
Caloocan	GCQ	01-28 February 2021
Malabon	GCQ	01-28 February 2021
Navotas	GCQ	01-28 February 2021
Valenzuela	GCQ	01-28 February 2021
Pasig	GCQ	01-28 February 2021
Pateros	GCQ	01-28 February 2021
Marikina	GCQ	01-28 February 2021
Taguig	GCQ	01-28 February 2021
Quezon City	GCQ	01-28 February 2021
Manila	GCQ	01-28 February 2021
Makati	GCQ	01-28 February 2021
Mandaluyong	GCQ	01-28 February 2021
San Juan	GCQ	01-28 February 2021
Muntinlupa	GCQ	01-28 February 2021
Paranaque	GCQ	01-28 February 2021
Las Pinas	GCQ	01-28 February 2021
Pasay	GCQ	01-28 February 2021
CAR		
Abra	GCQ	01-28 February 2021
Арауао	GCQ	01-28 February 2021
Benguet	GCQ	01-28 February 2021
lfugao	GCQ	01-28 February 2021
Kalinga	GCQ	01-28 February 2021
Mt. Province	GCQ	01-28 February 2021
Baguio City	GCQ	01-28 February 2021
Region I		Ţ
La Union	MGCQ	01-28 February 2021
Pangasinan	MGCQ	01-28 February 2021
lloco Sur	MGCQ	01-28 February 2021
Ilocos Norte	MGCQ	01-28 February 2021
Dagupan City	MGCQ	01-28 February 2021
Region II		5 . 25 ! Oblidally 202 !
Batanes	MGCQ	01-28 February 2021
Cagayan	MGCQ	01-28 February 2021
Isabela	MGCQ	01-28 February 2021
Santiago City	GCQ	01-26 February 2021 01-28 February 2021
Quirino	MGCQ	,
		01-28 February 2021
Nueva Vizcaya	MGCQ	01-28 February 2021
Region III	14000	04.00 Fahruaru 0004
Aurora	MGCQ	01-28 February 2021
Bataan	MGCQ	01-28 February 2021

Bulacan	MGCQ	01-28 February 2021
Nueva Ecija	MGCQ	01-28 February 2021
Pampanga	MGCQ	01-28 February 2021
Tarlac	MGCQ	01-28 February 2021
Zambales	MGCQ	01-28 February 2021
Angeles City	MGCQ	01-28 February 2021
Olongapo City	MGCQ	01-28 February 2021
CALABARZON		
Cavite	MGCQ	01-28 February 2021
Laguna	MGCQ	01-28 February 2021
Batangas	GCQ	01-28 February 2021
Rizal	MGCQ	01-28 February 2021
Quezon	MGCQ	01-28 February 2021
Lucena City	MGCQ	01-28 February 2021
MIMAROPA	ooq	0 : 20 : 02 : daily 202 :
Oriental Mindoro	MGCQ	01-28 February 2021
Occidental Mindoro	MGCQ	01-28 February 2021
Marinduque	MGCQ	01-28 February 2021
Rombion	MGCQ	01-28 February 2021
Palawan	MGCQ	01-28 February 2021
Puerto Princesa City	MGCQ	01-28 February 2021
Region V	MGCQ	01-201 Ebiliary 2021
Albay	MGCQ	01-28 February 2021
Camarines Norte	MGCQ	01-28 February 2021 01-28 February 2021
Camarines Sur	MGCQ	01-28 February 2021 01-28 February 2021
Naga City	MGCQ	01-28 February 2021 01-28 February 2021
Catanduanes	MGCQ	01-28 February 2021 01-28 February 2021
Masbate	MGCQ	01-28 February 2021 01-28 February 2021
		·
Sosorgon	MGCQ	01-28 February 2021
Region VI Aklan	MGCQ	01.29 Fahruary 2021
Antique	MGCQ	01-28 February 2021 01-28 February 2021
-	<u> </u>	,
Capiz Guimaras	MGCQ	01-28 February 2021
	MGCQ	01-28 February 2021
lloilo	MGCQ	01-28 February 2021
Iloilo City	MGCQ	01-28 February 2021
Negros Occidental	MGCQ	01-28 February 2021
Bacolod City	MGCQ	01-28 February 2021
Region VII	14000	04 00 Fabruary 0004
Bohol	MGCQ	01-28 February 2021
Cebu	MGCQ	01-28 February 2021
Cebu City	MGCQ	01-28 February 2021
Lapulapu City	MGCQ	01-28 February 2021
Mandaue City	MGCQ	01-28 February 2021
Negros Oriental	MGCQ	01-28 February 2021
Siquijor	MGCQ	01-28 February 2021
Region VIII		04.00 = 1
Leyte	MGCQ	01-28 February 2021
Tacloban City	GCQ	01-28 February 2021
Southern Leyte	MGCQ	01-28 February 2021
Biliran	MGCQ	01-28 February 2021
Samar	MGCQ	01-28 February 2021

Eastern Samar	MGCQ	01-28 February 2021
Northern Samar	MGCQ	01-28 February 2021
Ormoc City	MGCQ	01-28 February 2021
Region IX		
Zamboanga Del Norte	MGCQ	01-28 February 2021
Zamboanga Del Sur	MGCQ	01-28 February 2021
Zamboanga Sibugay	GCQ	01-28 February 2021
Zamboanga City	MGCQ	01-28 February 2021
Region X		
Bukidnon	MGCQ	01-28 February 2021
Camiguin	MGCQ	01-28 February 2021
Lanao del Norte	MGCQ	01-28 February 2021
Iligan City	GCQ	01-28 February 2021
Misamis Occidental	MGCQ	01-28 February 2021
Misamis Oriental	MGCQ	01-28 February 2021
Cagayan de Oro City	MGCQ	01-28 February 2021
Region XI		
Davao del Norte	GCQ	01-28 February 2021
Davao del Sur	MGCQ	01-28 February 2021
Davao City	GCQ	01-28 February 2021
Davao de Oro	MGCQ	01-28 February 2021
Davao Occidental	MGCQ	01-28 February 2021
Davao Oriental	MGCQ	01-28 February 2021
Region XII		
North Cotabato	MGCQ	01-28 February 2021
Sarangani	MGCQ	01-28 February 2021
South Cotabato	MGCQ	01-28 February 2021
Sultan Kudarat	MGCQ	01-28 February 2021
General Santos City	MGCQ	01-28 February 2021
CARAGA		
Agusan del Norte	MGCQ	01-28 February 2021
Butuan City	MGCQ	01-28 February 2021
Agusan del Sur	MGCQ	01-28 February 2021
Surigao del Norte	MGCQ	01-28 February 2021
Surigao del Sur	MGCQ	01-28 February 2021
Dinagat Islands	MGCQ	01-28 February 2021
BARMM		
Maguindanao	MGCQ	01-28 February 2021
Cotabato City	MGCQ	01-28 February 2021
Lanao del Sur	GCQ	01-28 February 2021
Basilan	MGCQ	01-28 February 2021
Sulu	MGCQ	01-28 February 2021
Tawi-Tawi	MGCQ	01-28 February 2021



FOR THE MANAGEMENT OF EMERGING INFECTIOUS DISEASE NATIONAL TASK FORCE - COVID 19 INTER-AGENCY TASK FORCE Republic of the Philippines



Task Group on Management of Returning Overseas Filipinos

Summary Report

February 9, 2021

TOTAL of ROFs TESTED THRU RT-PCR

(9 May 2020 - 31 Jan. 2021)

TOTAL of ROFs TESTED on the **5TH DAY SWAABBING** OPERATIONS (01 Feb. - 05 Feb. 2021)

TOTAL ARRIVAL OF ROFS 829,719

810,134

22,237

391,662

LAND-BASED

285,975

SEA-BASED

TOTAL of ROFs WERE PROVIDED **ASSISTANCES**

708,122

149,398

NON-OFWS

2,684

DECEASED OFS

HEALTH STATUS of ROFs

ADMITTED

286

CONFIRMED QUARANTINE

00 RECOVERED 12,934

DEATHS

35

RED FLAGGED COUNTRIES

TOTAL ASSISTED ROFS: 491,016 HATID PROBINSYA SEA 75,449 AIR 228,152

LAND 187,415



Republic of the Philippines INTER-AGENCY TASK FORCE FOR THE MANAGEMENT OF EMERGING INFECTIOUS DISEASE



NATIONAL TASK FORCE COVID19

Task Group on Management of Returning Overseas Filipinos

TG-MROF Daily Operational Report as of 9 February 2021

						-	AIRPORTS							
ROFs			N	AIA[1]							CEBU INTL ORT[1]	GRAND TOTAL		
		Apr 2020 - b 2021)	100000000000000000000000000000000000000	Apr 2020 - eb 2021)			8 July 2020 - Feb 2021)		June 2020 - ' Feb 2021)		ie 2020 - b 2021)	AKKIVAL	ARRIVAL OF ROFs	
	Now	Cumulative	Now	Cumulati	re e	Now	Cumulative	Now	Cumulative	Now	Cumulative	Now	Cumulative	
SUBTOTAL	555	196,405	964	275,9	80	710	190,700	-	68,796	469	44,208	2,723	829,719	
OFWs	500	167,563	730	206.9	38	512	156,613	-	62,392	402	33,113	2,166	677,637	
Land-Based	312	109,046	648	148,5	31	298	87,170		35,850	92	11.065	1,350	391,662	
Sea-Based	188	58,517	82	58.	107	214	69,443		26,542	310	22,048	816	285,975	
NON-OFWs	55	28,842	234	68.9	70	198	34,087		6,404	67	11.095	554	149,398	
Deceased OFs[3]			3	2,684							111000	3	2,684	

	-				<u> </u>		5	EAPOR	RIS				
ROFs	MANILA[2]		С	CEBU[2]		SUBIC[2]		LIP BALAANIN			/I-TAWI / CANGA[2]	DA	VAO[2]
	Now	Cumulative	Now	Cumulati	ve	Now	Cumulative	Now	Cumulative	Now	Cumulative	Now	Cumulative
SUBTOTAL	22	47,755	-		19	-	453		697	-	1986		8
OFWs	22	47,755	- 1		119		453		697		1986	14	8
Sea-Based	22	47,755	-		119		453		697		1986		8

					1	AIRPORTS	-				C CANADA		-
ROFs		NAIA[1] Terminal 1 Terminal 2			Terminal 3		CLARK INTL. AIRPORT[1]		MACTAN-CEBU INTL. AIRPORT[1]		C. Charles Co. Co.	GRAND TOTAL OF TESTED ROFs	
	Now	Cumulative	Now	Cumulative	Now	Cumulative	Now	Cumulative	Now	Н	Cumulative	Now	Cumulative
SUBTOTAL	-	193,297		270,090		186,044		67,026		-	42,925	-	810,134
RT-PCR (Viral	Test)				1000								
Conducted by PCG		170,310	7	210,044		161,860	-	67,026			42,925	0	700,938
Arranged by LMA		2,256		2,011	14				-	-	-	0	4,267
Arranged by Marikina LGU		20		27		44				-	-	0	9
Arranged by Pampanga LGU		907		1,747		592					+	0	3,246
Conducted by PAGSS / PADL		19,804				23,548	-					0	43,352
Conducted by PAL / Detoxicare				56,261								0	56,26
						S	EAPOR	TS	A SA				
ROFs	МА	NILA[2]	С	EBU[2]	s	UBIC[2]	В	ATAAN[2]			TAWI / ANGA[2]	DAVAO(2)	
	Now	Cumulative	Now	Cumulative	Now	Cumulative	Now	Cumulative	Now		Cumulative	Now	Cumulative
SUBTOTAL		47,504	-	119		453	1570	697		-	1986		
RT-PCR (Viral	Test)												
Conducted by PCG		47,504	-	119		453		697		-	1986	-	{

5TH DAY SWABBING OPERATIONS (23 January - 7 February 2021)

		AIRPORTS		GRAND	TOTAL OF		
Agency	NAIA	CLARK	CEBU		TESTED ROFs		
	Now	Now	Now	Now	Cumulative		
SUBTOTAL	980	167	256	1,403	22,237		
RT-PCR (Viral Tes	t)						
PCG	602	0	0	602	15,811		
BOQ	0	154	0	154	3,306		
DETOXICARE	189	0	0	189	1,579		
PADL	189	13	0	202	1,285		
PRIMECARE	0	0	256	256	256		

Sources: 1) OSS Report as of 7 February 2021.

Note: Figures from previous reports may differ due to data ventication process.





Republic of the Philippines INTER-AGENCY TASK FORCE FOR THE MANAGEMENT OF EMERGING INFECTIOUS DISEASE





Task Group on Management of Returning Overseas Filipinos

TG-MROF Daily Report as of 9 February2021

		ROFs in TR	EATMEN	IT AND MONI	TORING	FACILITIES			ROFs in A	ссомморати	ON ESTABLISHMENTS (AEs)
No. of QFs	Confirm	ned Positive	Ad	mitted	Re	ecovered	Deaths		No.	of AEs	NON-OFWs
14	Now	Cumulative	Now	Total	Now	Cumulative	Now	Cumulative			//
14 5	13,228		286	43	12,934	4 -	8		2	243	

	Mo	ion			
ROFs Assisted	Air (NAIA T2)[1]	Land (PITX)[2]	Sea (N. HARBOR)[3]	GRAND TOTAL	
thru their destination	Cumulative	Cumulative	Cumulative	Cumulative	
	228,152	187,415	75,449	491,016	

Source: 1) OSS Report as of 7 February 2021, 2) PITX Report (Uwian Note: Figures from previous reports may differ due data verification prox

ASSISTANCE	TOTAL ROFS ASSISTED	
ASSISTANCE	709 122	
KINDS	708,122	
Hatid - Sundo	200 405	
(Free Iransportation from ports to hotel and vice-versa)	269,495	
OFW Kalinga	410.007	
(Free food and accompdation to stranded OFW returnees)	412,037	
Tulong Marino	7 100	
(Free food packs for locally stranded seafarers)	7,123	
Assistance to stranded OFWs in the Regions	10 107	
(Provided with food: accommodation and transportation)	19,467	

Remains of DECEASED OFs

COUNTRY OF REGION			CAUSE OF DEATH	
COUNTRY	NOW	CUMULATIVE		CUMULATIVE
TOTAL	3	2,684		2,684
Saudi Arabia	0	798	COVID-19	349
USA	0	285	NON-COVID-19	2,335
United Arab Emirates	0	142		
Qatar	0	67		
Kuwait	0	51		
OIL	0	1.011		

Returning Filipinos from SABAH

Total No of Filipinos From Sabah from Sabah for Transfer (per letter from Sabah dated 09 June 2020)	Total No of Filipinos from Sabah Transferred (as of 01 September 2020)	Remaining No of Filipinos in Sabah for Transfer (as of 01 September)
5,300	1,963	3,337
ватсн	DATE OF TRANSFER	TOTAL NO. OF RETURNEES
First Batch	July 03, 2020	394
Second Batch	July 28, 2020	390
Third Batch	August 12,2020	400
Fourth Batch	August 27, 2020	379
Fifth Batch	September 23,2020	400
	Total	1,963

Source: TG-MROF Secretariat as of 30 September 2020 (6th batch of REFs arrived on 24 September 2020). Note: Figures from previous reports may differ due data verification process.

Red Flag ed Countries

Country	Period	Country	Period	
Australia		Pakistan	Dec. 29,2020- Jan.31,2021	
Canada	Dec. 29,2020 Jan.31,2021	Jamaica		
Denmark		Luxembourg		
France		Oman		
Germany		PR China		
Hongkong		USA	January 2- 31,2021	
Iceland		\$ingapore		
Ireland		Brazil	January 8-31, 2021	
Israel		Finland		
Italy		India		
Japan		Jordan		
Lebanon	11	Norway		
Netherlands		Portugal		
South Korea		Austria	January 10-31, 2021	
South Africa		UK	Dec. 22,2020-Jan. 31,2021	
Spain		UAE	January 17-31,2021	
Sweden		Hungary		
Switzerland				

Prepared by: ARIANNE EWEL G PEROLA Reviewed by: MR. MARVINT MANZANO Approved by

DIR. BERNARDO RAFAELITO R ALEJANDRO IV, CESO IV

Republic of the Philippines Inter-Agency Task Force FOR THE MANAGEMENT OF EMERGENCY INFECTIOUS DISEASE NATIONAL TASK FORCE COVID-19

Task Group on Management of Returning Overseas Filipinos

NARRATIVE REPORT 9 February 2021

ACTIONS TAKEN: Management of Returning Overseas Filipinos (MROF)

The Task Group on Management of Returning Overseas Filipinos (TG-MROF) was created by the National Incident Command-National Task Force COVID 19 to solely cater to the medical and social needs of Returning Overseas Filipinos (ROFs). The TG-MROF in coordination with various government agencies, private entities, and other task groups created to respo nse with the prevailing crisis, regional task units, and local government agencies that are task to facilitate the safe return of the ROFs back to their home provinces.

Members: DND, DOTr, DOLE, DILG, DFA, DOT, DSWD, DOH, OCD, OWWA, BOQ, CAAP, MARINA, PCG, PNP and AFP

ARRIVALS: As of 7 February 2021, a total of <u>829,719</u> Returning Overseas Filipinos (ROFs) arrived at the NAIA Terminals 1, 2, and 3, Clark International Airport, Mactan-Cebu International Airport, South Harbor, Subic, Bataan, and Zamboanga Port. Of which, <u>391,662</u> are land-based OFWs, <u>285,975</u> are sea-based OFWs and <u>149,398</u> are Non-OFWs.

A total of <u>2,684</u> deceased OFs had arrived in the country from 01 July - 8 February 2021. Of which, <u>349</u> died due to COVID-19.

TESTING: From May 9, 2020 to 31 January 2021, a total of 810,134 ROFs were tested thru RT-PCR.

5TH DAY OF SWABBING: As of 7 February 2021, a total of <u>22,237</u> **Returning Overseas Filipinos** (ROFs) were tested thru RT-PCR on the 5th day of their quarantine period. Of which, <u>15,811</u> were tested by PCG, <u>3,306</u> were tested by BOQ, <u>1,579</u> were tested by Detoxicare, <u>1,285</u> were tested by PADL, and <u>256</u> were tested by PrimeCare.

QUARANTINE: As of 8 February 2021, a total of <u>13,228</u> ROFs were confirmed positive with COVID-19. Of which, <u>286</u> are admitted at <u>14</u> quarantine facilities, <u>12,934</u> were able to recover and <u>8</u> died.

As of 31 December 2020, a total of $\underline{243}$ Non-OFWs under quarantine in $\underline{2}$ Accommodation Establishments (AEs) in Batangas.

DEPARTURES: As of 7 February 2021, TG-MROF was able to assist <u>491,016</u> ROFs back to their home provinces. Of which, <u>187,415</u> were assisted by land, <u>228,152</u> by air, and <u>75,449</u> by sea.

ASSISTANCE: As of 28 January 2021, a total of <u>708,122</u> OFWs were assisted thru OWWA. Of which, <u>269,495</u> were assisted through the "Hatid-sundo" Program, <u>412,037</u> through the "OFW Kalinga" and <u>19,467</u> assistances to stranded OFWs in the region.

RETURNING FILIPINOS (REFs) from SABAH: As of 30 September 2020, a total of <u>1,963</u> REFs from Sabah arrived in the country and were assisted to go back in their home provinces.

TRAVEL BANNED COUNTRIES: As of 15 January 2021, Philippines bans entry by foreign nationals from <u>35 countries</u> due to concerns over COVID-19 variant.

Prepared by:

Reviewed by

MS. ARIANNE JEWEL G. PEROLA

Duty Staff

MR MARVIN T. MANZANO

Officer

Approved by:

DIR. BERNARDO RAFAELITO R. ALEJANDRO IV, CESO IV

Head