

REPUBLIC OF THE PHILIPPINES

NATIONAL DISASTER RISK REDUCTION AND MANAGEMENT COUNCIL

National Disaster Risk Reduction and Management Center, Camp Aguinaldo, Quezon City, Philippines

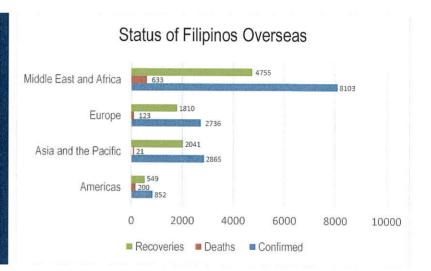
NATIONAL TASK FORCE

CORONAVIRUS DISEASE-2019 SITUATIONAL REPORT NO. 316

Issued on 1200H, 11 February 2021 Report Coverage: 10 February 2021

GLOBAL SITUATION



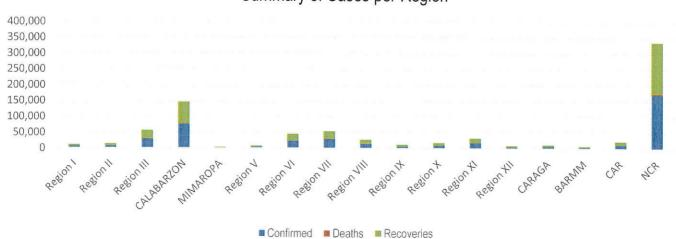


Source: WHO as of 11 February 2021

PHILIPPINE SITUATION

	TOTAL	NEW	REMARKS
TOTAL CASES	543,282	+1734	
ACTIVE CASES	31,478	+1,396	
DEATHS	11,469	+68	2.11% Case Fatality Rate
RECOVERIES	500,335	+423	92.1% Case Recovery Rate

Summary of Cases per Region

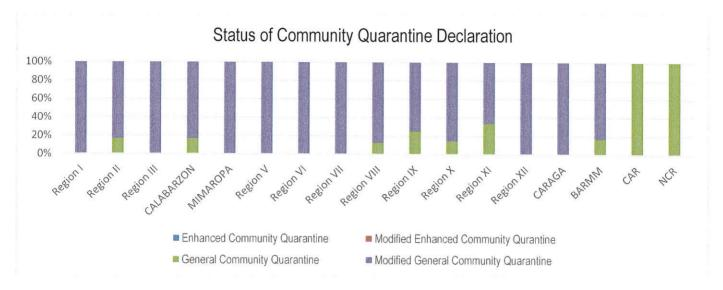


P-D-I-T-R STRATEGY

With reference to the National Action Plan (NAP) for COVID-19, the National Task Force is intensifying efforts to PREVENT the spread of the COVID-19, TEST individuals and communities, ISOLATE those that are identified to be confirmed cases, TREAT and provide with appropriate health care, and REINTEGRATE them back to the community.

PREVENT

PREVENT enables to change mindsets and behaviors to advocate for a shared responsibility in ensuring compliance to minimum public health standards and protocols and address stigma and division in the communities, workplaces, schools. To implement the PREVENT strategy, community quarantine declarations are made in various localities, enforcing stricter regulations and disease preventive measures particular for areas with high cases. Status of community quarantine declarations is summarized as follows:



DETECT

DETECT entails active screening of those presenting with signs and symptoms of COVID-19 in the community as well as other disease surveillance activities. For this purpose, contact tracing teams have been organized and provided with appropriate training. Summary is as follows:



The overall results of contact tracing are summarized as follows:

1:6

99.53%

2,257,631

Case: Close Contacts Ratio

Contact Tracing Done for All Close Contacts of Confirmed Cases

Contacts Profiled

Also, part of DETECT strategy is the enhancement of the COVID-19 testing capacities of the country. For this purpose, testing laboratories are setup and provided with appropriate licensing. The summary is as follows:



The overall testing results is summarized as follows:

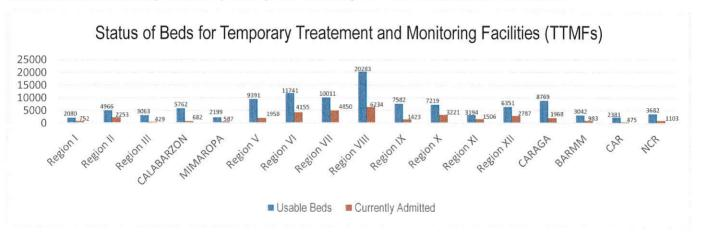
	TOTAL	NEW
TESTS CONDUCTED	8,210,357	+37,925
UNIQUE INDIVIDUALS TESTED	7,740,942	+35,326
POSITIVITY RATE	7.8	9%
BACKLOGS	1	1

To aid in the testing efforts, Mega Swabbing Sites have been established. The outputs of the Mega Swabbing Sites are as follows:

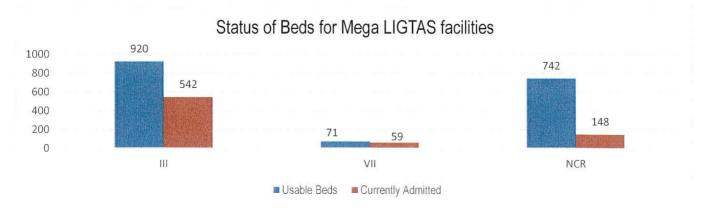
	TOTAL	NEW
ACT MOBILE TEAM	185,881	
MOA ARENA	186,170	-
ENDERUN TENT	163,089	-
PHILIPPINE SPORTS ARENA	248,342	-

ISOLATE

Isolate involves implementation of measures to separate those identified as exposed and confirmed cases and provide medical interventions to further prevent the spread of the disease. This strategy involves setting up of Temporary Treatment and Monitoring Facilities (TTMFs). The summary of TTMFs established is as follows:

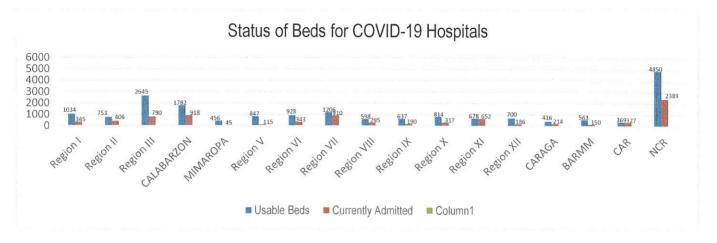


Aside from the TTMFs, Mega LIGTAS facilities have also been established. The summary of occupancies for the Mega LIGTAS facilities is as follows:



TREAT

For the TREAT strategy, One Hospital Command has been established to facilitate centralized referral system. Further, wards, isolation and intensive care units are in operation to provide treatment services for COVID-19 positives. The occupancy rate for all beds dedicated to COVID-19 (Ward, Isolation, Intensive Care) among reporting hospitals is summarized as follows.



PROCUREMENT AND DONATIONS

In terms of resources, the following is the summary of total domestic donations, international donations received by the Philippine government as well as the total procured personal protective equipment (PPE) distributed.

7,562

656

5,570,509

Total Domestic Donations

Total International Donations

Total Procured PPEs Distributed

MANAGEMENT OF RETURNING OVERSEAS FILIPINOS

Returning Overseas Filipinos are provided with assistance by facilitating their arrival from different points of origin abroad until their return to their respective homes, and attend to their medical and social needs, in order to give them comfort, ensure their safety, and prevent the spread of COVID-19. The following is the summary of ROFs

832,916

Total ROFs Arrivals

491,933

Total Hatid Probinsya Services Provided

For the Chairperson, NDRRMC:

UNDERSECRETARY RICARDO B JALAD

Executive Director, NDRRMC and

Administrator, OCD

REFERENCES: Reports from:

World Health Organization

Office of Civil Defense

Department of Health

 $\label{lem:condition} \mbox{Department of the Interior and Local Government}$

Department of Public Works and Highways

Department of Foreign Affairs

ANNEXES:

Community Quarantine Declaration per Region Breakdown of Returning Overseas Filipinos

NOTE:

Other reports are available upon request

Community Quarantine Declaration per LGU As of 10 February 2021

PROVINCE/ CHARTERED CITY / MUNICIPALITY	COMMUNITY QUARANTINE DECLARATION (ECQ, MECQ, GCQ, MGCQ)	EFFECTIVITY DATE
NCR		
Caloocan	GCQ	01-28 February 2021
Malabon	GCQ	01-28 February 2021
Navotas	GCQ	01-28 February 2021
Valenzuela	GCQ	01-28 February 2021
Pasig	GCQ	01-28 February 2021
Pateros	GCQ	01-28 February 2021
Marikina	GCQ	01-28 February 2021
Taguig	GCQ	01-28 February 2021
Quezon City	GCQ	01-28 February 2021
Manila	GCQ	01-28 February 2021
Makati	GCQ	01-28 February 2021
Mandaluyong		01-28 February 2021
San Juan	GCQ	01-28 February 2021
Muntinlupa	GCQ	01-28 February 2021
Paranaque	GCQ	01-28 February 2021
Las Pinas	GCQ	01-28 February 2021
Pasay	GCQ	01-28 February 2021
CAR		
Abra	GCQ	01-28 February 2021
Арауао	GCQ	01-28 February 2021
Benguet	GCQ	01-28 February 2021
Ifugao	GCQ	01-28 February 2021
Kalinga	GCQ	01-28 February 2021
Mt. Province	GCQ	01-28 February 2021
Baguio City		01-28 February 2021
Region I	300	01 201 coldary 2021
La Union	MGCQ	01-28 February 2021
Pangasinan	MGCQ	01-28 February 2021
lloco Sur	MGCQ	01-28 February 2021
llocos Norte		· · · · · · · · · · · · · · · · · · ·
	MGCQ	01-28 February 2021
Dagupan City	MGCQ	01-28 February 2021
Region II	11000	04.00 5.1
Batanes	MGCQ	01-28 February 2021
Cagayan	MGCQ	01-28 February 2021
Isabela	MGCQ	01-28 February 2021
Santiago City	GCQ	01-28 February 2021
Quirino	MGCQ	01-28 February 2021
Nueva Vizcaya	MGCQ	01-28 February 2021
Region III		
Aurora	MGCQ	01-28 February 2021
Bataan	MGCQ	01-28 February 2021

Bulacan	MGCQ	01-28 February 2021
Nueva Ecija	MGCQ	01-28 February 2021
Pampanga	MGCQ	01-28 February 2021
Tarlac	MGCQ	01-28 February 2021
Zambales	MGCQ	01-28 February 2021
Angeles City	MGCQ	01-28 February 2021
Olongapo City	MGCQ	01-28 February 2021
CALABARZON		
Cavite	MGCQ	01-28 February 2021
Laguna	MGCQ	01-28 February 2021
Batangas	GCQ	01-28 February 2021
Rizal	MGCQ	01-28 February 2021
Quezon	MGCQ	01-28 February 2021
Lucena City	MGCQ	01-28 February 2021
MIMAROPA	ooq	0 : 20 : 02 : daily 202 :
Oriental Mindoro	MGCQ	01-28 February 2021
Occidental Mindoro	MGCQ	01-28 February 2021
Marinduque	MGCQ	01-28 February 2021
Romblon	MGCQ	01-28 February 2021
Palawan	MGCQ	01-28 February 2021
Puerto Princesa City	MGCQ	01-28 February 2021
Region V	MGCQ	01-201 Ebiliary 2021
Albay	MGCQ	01-28 February 2021
Camarines Norte	MGCQ	01-28 February 2021 01-28 February 2021
Camarines Sur	MGCQ	01-28 February 2021 01-28 February 2021
Naga City	MGCQ	01-28 February 2021 01-28 February 2021
Catanduanes	MGCQ	01-28 February 2021 01-28 February 2021
Masbate	MGCQ	01-28 February 2021 01-28 February 2021
		·
Sosorgon	MGCQ	01-28 February 2021
Region VI Aklan	MGCQ	01.29 Fahruary 2021
Antique	MGCQ	01-28 February 2021 01-28 February 2021
-	<u> </u>	,
Capiz Guimaras	MGCQ	01-28 February 2021
	MGCQ	01-28 February 2021
lloilo	MGCQ	01-28 February 2021
Iloilo City	MGCQ	01-28 February 2021
Negros Occidental	MGCQ	01-28 February 2021
Bacolod City	MGCQ	01-28 February 2021
Region VII	14000	04 00 Fabruary 0004
Bohol	MGCQ	01-28 February 2021
Cebu	MGCQ	01-28 February 2021
Cebu City	MGCQ	01-28 February 2021
Lapulapu City	MGCQ	01-28 February 2021
Mandaue City	MGCQ	01-28 February 2021
Negros Oriental	MGCQ	01-28 February 2021
Siquijor	MGCQ	01-28 February 2021
Region VIII		24.00 = 1
Leyte	MGCQ	01-28 February 2021
Tacloban City	GCQ	01-28 February 2021
Southern Leyte	MGCQ	01-28 February 2021
Biliran	MGCQ	01-28 February 2021
Samar	MGCQ	01-28 February 2021

Eastern Samar	MGCQ	01-28 February 2021
Northern Samar	MGCQ	01-28 February 2021
Ormoc City	MGCQ	01-28 February 2021
Region IX		
Zamboanga Del Norte	MGCQ	01-28 February 2021
Zamboanga Del Sur	MGCQ	01-28 February 2021
Zamboanga Sibugay	GCQ	01-28 February 2021
Zamboanga City	MGCQ	01-28 February 2021
Region X		
Bukidnon	MGCQ	01-28 February 2021
Camiguin	MGCQ	01-28 February 2021
Lanao del Norte	MGCQ	01-28 February 2021
Iligan City	GCQ	01-28 February 2021
Misamis Occidental	MGCQ	01-28 February 2021
Misamis Oriental	MGCQ	01-28 February 2021
Cagayan de Oro City	MGCQ	01-28 February 2021
Region XI		
Davao del Norte	GCQ	01-28 February 2021
Davao del Sur	MGCQ	01-28 February 2021
Davao City	GCQ	01-28 February 2021
Davao de Oro	MGCQ	01-28 February 2021
Davao Occidental	MGCQ	01-28 February 2021
Davao Oriental	MGCQ	01-28 February 2021
Region XII		
North Cotabato	MGCQ	01-28 February 2021
Sarangani	MGCQ	01-28 February 2021
South Cotabato	MGCQ	01-28 February 2021
Sultan Kudarat	MGCQ	01-28 February 2021
General Santos City	MGCQ	01-28 February 2021
CARAGA		
Agusan del Norte	MGCQ	01-28 February 2021
Butuan City	MGCQ	01-28 February 2021
Agusan del Sur	MGCQ	01-28 February 2021
Surigao del Norte	MGCQ	01-28 February 2021
Surigao del Sur	MGCQ	01-28 February 2021
Dinagat Islands	MGCQ	01-28 February 2021
BARMM		
Maguindanao	MGCQ	01-28 February 2021
Cotabato City	MGCQ	01-28 February 2021
Lanao del Sur	GCQ	01-28 February 2021
Basilan	MGCQ	01-28 February 2021
Sulu	MGCQ	01-28 February 2021
Tawi-Tawi	MGCQ	01-28 February 2021



FOR THE MANAGEMENT OF EMERGING INFECTIOUS DISEASE NATIONAL TASK FORCE - COVID 19 INTER-AGENCY TASK FORCE Republic of the Philippines



Task Group on Management of Returning Overseas Filipinos

Summary Report

February 10, 2021

TOTAL of ROFs TESTED THRU RT-PCR

TOTAL of ROFs TESTED on the **5TH DAY SWAABBING** OPERATIONS (01 Feb. - 05 Feb. 2021)

TOTAL ARRIVAL OF ROFS 832,916

(9 May 2020 - 31 Jan. 2021) 810,134

22,992

393,193

LAND-BASED

286,938

SEA-BASED

TOTAL of ROFs WERE PROVIDED ASSISTANCES

708,122

150,086

NON-OFWS

2,699

DECEASED OFS

HEALTH STATUS of ROFs

ADMITTED

CONFIRMED POSITIVE QUARANTINE +##

251



DEATHS 00

RED FLAGGED
COUNTRIES 35

AIR 228,616

TOTAL ASSISTED ROFS: 491,933

HATID PROBINSYA

75,449

LAND 187,868 SEA



Republic of the Philippines INTER-AGENCY TASK FORCE FOR THE MANAGEMENT OF EMERGING INFECTIOUS DISEASE



NATIONAL TASK FORCE COVID19

Task Group on Management of Returning Overseas Filipinos

TG-MROF Daily Operational Report as of 10 February 2021

ARRIVALS

				- 11										
						AIRPORTS	NAME OF TAXABLE PARTY.					-		
ROFs			NAIA[1]					ARK INTL. IRPORT[1]		CEBU INTL		TOTAL		
		Apr 2020 - eb 2021)		3 Apr 2020 - Feb 2021)		8 July 2020 - Feb 2021)		June 2020 - Feb 2021)		ne 2020 - eb 2021)	ARRIVAL OF ROFs			
	Now	Cumulative	Now	Cumulative	Now	Cumulative	Now	Cumulative	Now	Cumulative	Now	Cumulative		
SUBTOTAL	562	196,967	937	276,845	863	191,563	63	69,607		44,208	3,197	832,916		
OFWs	469	168,032	568	207,506	700	157,313		63,140	- 1	33,113	2,494	680,131		
Land Based	338	109,384	424	148,955	408	87,578	361	36,211		11,065	1.531	393,193		
Sea Based	131	58,648	144	58,551	292	69,735	387	26,929	- 11	22,048	963	286,938		
NON-OFWs	93	28,935	369	69,339	163	34,250	63	6,467		11,095	688	150,086		
Deceased OFs[3]			15	2,699						11,000	15	2,699		
	·					S	EAPOF	RTS			10	2,000		
ROFs	MAI	VILA[2]	С	EBU _[2]	s	SUBIC[2]		SUBIC[2]		ATAAN[2]		I-TAWI / DANGA[2]	DAV	AO[2]
	Now	Cumulative	Now	Cumulative	Now	Cumulative	Now	Cumulative	Now	Cumulative	Now	Cumulative		
SUBTOTAL	9	47,764		119	-	453		697		1986	7.47	9		
OFWs	9	47,764		119	-	453	+	697		1986		8		
Sea-Based	9	47,764		119		453		697	. 1	1986		0		

ources: 1) OSS Report as of 8 February 2021, 2) BOO Report No. 265 as of 9 February 2021, and 3) BOO Report No. 206 re Deceased OFs as of 9 February 202

TESTING (9 May 2020 - 31 January 2021)

						AIRPORTS	1000 000000				The same of the sa		
ROFs		NAIA(1)		THE RESERVE AND DESCRIPTION OF THE PERSON NAMED IN	-			ARK INTL.		-CEBU INTL.	GRAND TOTAL OF		
	Ter	minal 1	Ter	minal 2	Te	erminal 3	Al	RPORT[1]	AIR	PORT[1]	TESTED ROFs		
	Now	Cumulative	Now	Cumulative	Now	Cumulative	Now	Cumulative	Now	Cumulative	Now	Cumulative	
SUBTOTAL		193,297	-	270,090	-	186,044	-	67,026		42,925	-	810,134	
RT-PCR (Viral	Test)												
Conducted by PCG		170,310		210,044		161,860		67,026		42,925	0	700,938	
Arranged by LMA	-	2,256	-	2.011		-					0	4,267	
Arranged by Marikina LGU		20		27		44					0	91	
Arranged by Pampanga LGU		907		1,747		592					0	3,246	
Conducted by PAGSS / PADL		19,804	-			23,548					0	43,352	
Conducted by PAL / Detoxicare		-		56,261						-	0	56,261	
						S	EAPOR	TS					
ROFs		NILA _[2]	C	EBU[2]	S	UBIC[2]	В	ATAAN[2]		I-TAWI / OANGA[2]	DAV	AO[2]	
	Now	Cumulative	Now	Cumulative	Now	Cumulative	Now	Cumulative	Now	Cumulative	Now	Cumulative	
SUBTOTAL	-	47,504		119		453		697		1986	-	8	
RT-PCR (Viral	Test)												
Conducted by PCG		47,504		119		453		697		1986	-	8	

Sources: 1) OSS Report as of 31 January 2021, and 2) BOQ Report No. 258 as of 2 February 2021 Note: Figures from previous reports may differ due to data ventication process.

5TH DAY SWABBING OPERATIONS (23 January - 8 February 2021)

		AIRPORTS		GRAND	TOTAL OF		
Agency	NAIA	CLARK	CEBU	TESTED ROFs			
	Now	Now	Now	Now	Cumulative		
SUBTOTAL	312	196	247	755	22,992		
RT-PCR (Viral Tes	t)						
PCG	TBC	0	0	0	15,811		
BOQ	0	160	0	160	3,466		
DETOXICARE	42	0	0	42	1,621		
PADL	270	36	0	306	1,591		
PRIMECARE	0	0	247	247	503		

Sources: 1) OSS Report as of 8 February 2021

Note: Figures from previous reports may differ due to data verification process.



Republic of the Philippines INTER-AGENCY TASK FORCE FOR THE MANAGEMENT OF EMERGING INFECTIOUS DISEASE

NATIONAL TASK FORCE COVID19



Task Group on Management of Returning Overseas Filipinos

TG-MROF Daily Report as of 10 February2021

		ROFs in TR	EATMEN	T AND MC	ONITO	RING	FACILITIES			ROFs in ACCOMMODATIO	ON ESTABLISHMENTS (AES)
No. of QFs	Confirm	ned Positive	Ad	mitted		Re	covered		Deaths	No. of AEs	NON-OFWs
14	Now	Cumulative	Now	Total	N	low	Cumulative	Now	Cumulative		11011 01 113
14	15	13,243	-	25	51	50	12,984	12	8	2	243

Sources: 1) BOQ report No. 265 as of 9 February 2021 Note: Figures from previous reports may differ due data verification process

Balik Probinsya

	Mo			
ROFs Assisted	Air (NAIA T2)[1]	Land (PITX)[2]	Sea (N. HARBOR)[3]	GRAND TOTAL
thru their destination	Cumulative	Cumulative	Cumulative	Cumulative
	228,616	187,868	75,449	491,933

Source: 1) OSS Report as of 8 February 2021, 2) PITX Report (Uwian Na Pilog Note, Figures from previous reports may differ due data verification process.

ASSISTANCE	TOTAL ROFs ASSISTED
ASSISTANCE	708,122
KINDS	700,122
Hatid - Sundo	200 405
(Free transportation from ports to hotel and vice-versa)	269,495
OFW Kalinga	410.007
(Free food and accomodation to stranded OFW returnees)	412,037
Tulong Marino	7.400
(Free food packs for locally stranded seafarers)	7,123
Assistance to stranded OFWs in the Regions	
(Provided with food, accommodation and transportation)	19,467

Remains of DECEASED OFS

COUNTRY OF REGION			CAUSE OF DEATH	
COUNTRY	NOW	CUMULATIVE		CUMULATIVE
TOTAL	15	2,699		2,699
Saudi Arabia	0	798	COVID-19	352
USA	0	285	NON-COVID-19	2,347
United Arab Emirates	0	142	110.1. 00 112 10	2,071
Qatar	0	67		
Kuwait	0	51		
Others	15	1 356		

Returning Filipinos from SABAH

Total No of Filipinos From Sabah from Sabah for Transfer (per letter from Sabah dated 09 June 2020)	Total No of Filipinos from Sabah Transferred (as of 01 September 2020)	Remaining No of Filipinos in Sabah for Transfer (as of 01 September)	
5,300	1,963	3,337	
ВАТСН	DATE OF TRANSFER	TOTAL NO. OF RETURNEES	
First Batch	July 03, 2020	394	
Second Batch	July 28, 2020	390	
Third Batch	August 12,2020	400	
Fourth Batch	August 27, 2020	379	
Fifth Batch	September 23,2020	400	
	Total	1,963	

Source: TG-MROF Secretarial as of 30 September 2020 (5th batch of REFs arrived on Note: Figures from previous reports may differ due data verification process:

Red Flagged Countries

Country	Period	Country	Period	
Australia		Pakistan		
Canada		Jamaica	Dec. 29,2020- Jan.31,2021	
Denmark		Luxembourg		
France		Oman		
Germany		PR China		
Hongkong	Dec. 29,2020-	USA	January 2- 31,2021	
Iceland		Singapore		
Ireland		Brazil	January 8-31, 2021	
Israel		Finland		
Italy	Jan.31,2021	India		
Japan		Jordan		
Lebanon		Norway		
Netherlands		Portugal		
South Korea		Austria	January 10-31, 2021	
South Africa		UK	Dec. 22,2020-Jan. 31,2021	
Spain		UAE		
Sweden		Hungary	January 17-31,2021	
Switzerland				

n 5, 8 12 and 15 2021

Prepared by: MS. ARIANNE JEWEL G PEROLA

Reviewed by: MR MARVIN T MANZANO

Officer

Approved by:

DIR. BERNARDO RAFAELTO R ALEJANDRO IV, CESO IV

Republic of the Philippines Inter-Agency Task Force FOR THE MANAGEMENT OF EMERGENCY INFECTIOUS DISEASE NATIONAL TASK FORCE COVID-19

Task Group on Management of Returning Overseas Filipinos

NARRATIVE REPORT 10 February 2021

ACTIONS TAKEN: Management of Returning Overseas Filipinos (MROF)

The Task Group on Management of Returning Overseas Filipinos (TG-MROF) was created by the National Incident Command-National Task Force COVID 19 to solely cater to the medical and social needs of Returning Overseas Filipinos (ROFs). The TG-MROF in coordination with various government agencies, private entities, and other task groups created to respo nse with the prevailing crisis, regional task units, and local government agencies that are task to facilitate the safe return of the ROFs back to their home provinces.

DND, DOTr, DOLE, DILG, DFA, DOT, DSWD, DOH, OCD, OWWA, BOQ, CAAP, Members: MARINA, PCG, PNP and AFP

ARRIVALS: As of 8 February 2021, a total of 832,916 Returning Overseas Filipinos (ROFs) arrived at the NAIA Terminals 1, 2, and 3, Clark International Airport, Mactan-Cebu International Airport, South Harbor, Subic, Bataan, and Zamboanga Port. Of which, 393,193 are land-based OFWs, 286,938 are sea-based OFWs and 150,086 are Non-OFWs.

A total of 2,699 deceased OFs had arrived in the country from 01 July - 9 February 2021. Of which, 352 died due to COVID-19.

TESTING: From May 9, 2020 to 31 January 2021, a total of 810,134 ROFs were tested thru RT-PCR.

6TH DAY OF SWABBING: As of 8 February 2021, a total of 22,992 Returning Overseas Filipinos (ROFs) were tested thru RT-PCR on the 5th day of their quarantine period. Of which, 15,811 were tested by PCG, 3,466 were tested by BOQ, 1,621 were tested by Detoxicare, 1,591 were tested by PADL, and 503 were tested by PrimeCare

QUARANTINE: As of 9 February 2021, a total of 13,243 ROFs were confirmed positive with COVID-19. Of which, 251 are admitted at 14 quarantine facilities, 12,984 were able to recover and 8 died.

As of 31 December 2020, a total of 243 Non-OFWs under quarantine in 2 Accommodation Establishments (AEs) in Batangas.

DEPARTURES: As of 8 February 2021, TG-MROF was able to assist 491,933 ROFs back to their home provinces. Of which, 187,868 were assisted by land, 228,616 by air, and 75,449 by sea.

ASSISTANCE: As of 28 January 2021, a total of 708,122 OFWs were assisted thru OWWA. Of which, 269,495 were assisted through the "Hatid-sundo" Program, 412,037 through the "OFW Kalinga" Program, 7,123 were assisted through the "Tulong Marino" Program and 19,467 assistances to stranded OFWs in the region.

RETURNING FILIPINOS (REFs) from SABAH: As of 30 September 2020, a total of 1,963 REFs from Sabah arrived in the country and were assisted to go back in their home provinces.

TRAVEL BANNED COUNTRIES: As of 15 January 2021, Philippines bans entry by foreign nationals from 35 countries due to concerns over COVID-19 variant.

Prepared by

Reviewed by:

MS. ARIANNE JEWEL G. PEROLA

Duty Staff

MR MARVIN T. MANZANO

Officer

Approved by:

DIR. BERNARDO RAFAELITO R. ALEJANDRO IV, CESO IV