

# REPUBLIC OF THE PHILIPPINES


# NATIONAL DISASTER RISK REDUCTION AND MANAGEMENT COUNCIL

National Disaster Risk Reduction and Management Center, Camp Aguinaldo, Quezon City, Philippines

# NATIONAL TASK FORCE CORONAVIRUS DISEASE-2019 SITUATIONAL REPORT NO. 274

Issued on 1200H, 31 December 2020 Report Coverage: 30 December 2020

# GLOBAL SITUATION

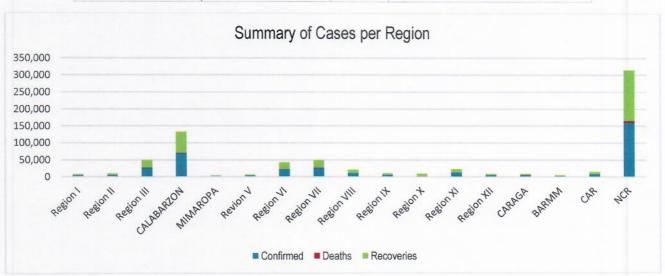




Source: WHO as of 30 December 2020

# PHILIPPINE SITUATION

	TOTAL	NEW	REMARKS
TOTAL CASES	474,064	+1,541	
ACTIVE CASES	25,024	+1,112	
DEATHS	9,244	+14	1.95% Case Fatality Rate
RECOVERIES	439,796	+296	92.8% Case Recovery Rate

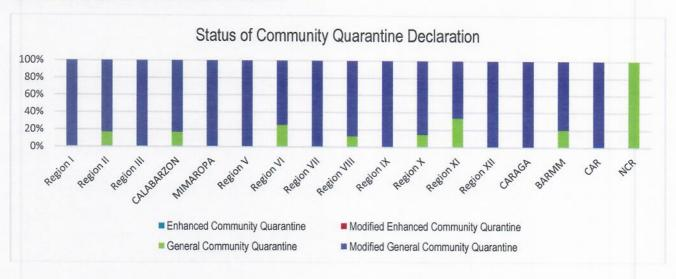


# P-D-I-T-R STRATEGY

With reference to the National Action Plan (NAP) for COVID-19, the National Task Force is intensifying efforts to PREVENT the spread of the COVID-19, TEST individuals and communities, ISOLATE those that are identified to be confirmed cases, TREAT and provide with appropriate health care, and REINTEGRATE them back to the community.

# PREVENT

PREVENT enables to change mindsets and behaviors to advocate for a shared responsibility in ensuring compliance to minimum public health standards and protocols and address stigma and division in the communities, workplaces, schools. To implement the PREVENT strategy, community quarantine declarations are made in various localities, enforcing stricter regulations and disease preventive measures particular for areas with high cases. Status of community quarantine declarations is summarized as follows:



# DETECT

DETECT entails active screening of those presenting with signs and symptoms of COVID-19 in the community as well as other disease surveillance activities. For this purpose, contact tracing teams have been organized and provided with appropriate training. Summary is as follows:



The overall results of contact tracing are summarized as follows:

1:6
See: Close Contacts Ratio
See: Close Con

Also, part of DETECT strategy is the enhancement of the COVID-19 testing capacities of the country. For this purpose, testing laboratories are setup and provided with appropriate licensing. The summary is as follows:



The overall testing results is summarized as follows:

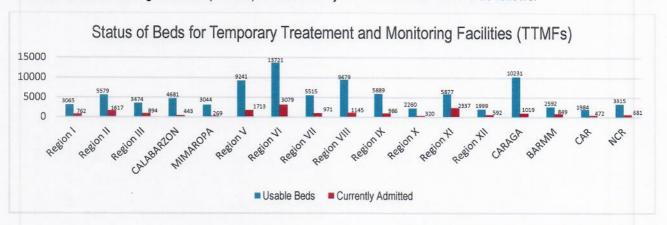
	TOTAL	NEW	
TESTS CONDUCTED	6,755,879	+23,378	
UNIQUE INDIVIDUALS TESTED	6,366,519	+21,805	
POSITIVITY RATE	8.40	%	
BACKLOGS	65		

To aid in the testing efforts, Mega Swabbing Sites have been established. The outputs of the Mega Swabbing Sites are as follows:

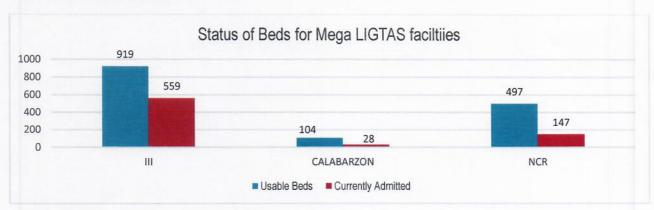
	TOTAL	NEW
PALACIO DE MAYNILA	100,766	-
MOA ARENA	106,831	1 -
ENDERUN TENT	65,678	1 -
PHILIPPINE SPORTS ARENA	93,423	-

# **ISOLATE**

Isolate involves implementation of measures to separate those identified as exposed and confirmed cases and provide medical interventions to further prevent the spread of the disease. This strategy involves setting up of Temporary Treatment and Monitoring Facilities (TTMFs). The summary of TTMFs established is as follows:

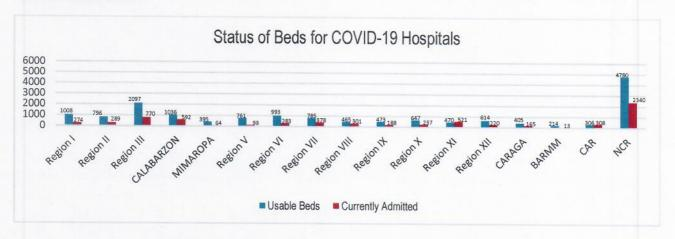


Aside from the TTMFs, Mega LIGTAS facilities have also been established. The summary of occupancies for the Mega LIGTAS facilities is as follows:



# TREAT

For the TREAT strategy, One Hospital Command has been established to facilitate centralized referral system. Further, wards, isolation and intensive care units are in operation to provide treatment services for COVID-19 positives. The occupancy rate for all beds dedicated to COVID-19 (Ward, Isolation, Intensive Care) among reporting hospitals is summarized as follows.



# PROCUREMENT AND DONATIONS

In terms of resources, the following is the summary of total domestic donations, international donations received by the Philippine government as well as the total procured personal protective equipment (PPE) distributed.

7,317 519 5,535,639
Total Domestic Donations Total International Donations Total Procured PPEs Distributed

# MANAGEMENT OF RETURNING OVERSEAS FILIPINOS

Returning Overseas Filipinos are provided with assistance by facilitating their arrival from different points of origin abroad until their return to their respective homes, and attend to their medical and social needs, in order to give them comfort, ensure their safety, and prevent the spread of COVID-19. The following is the summary of ROFs

725,801

**Total ROFs Arrivals** 

380,511

Total Hatid Probinsya Services Provided

For the Chairperson, NDRRMC:

UNDERSECRETARY RICARDO B JALAD Executive Director, NDRRMC and Administrator, OCD

REFERENCES: Reports from: World Health Organization Office of Civil Defense Department of Health

Department of the Interior and Local Government Department of Public Works and Highways

Department of Foreign Affairs

ANNEXES:

Community Quarantine Declaration per Region Breakdown of Returning Overseas Filipinos

NOTE:

Other reports are available upon request

# Community Quarantine Declaration per LGU As of 30 December 2020

PROVINCE/ CHARTERED CITY	COMMUNITY QUARANTINE DECLARATION (ECQ, MECQ, GCQ, MGCQ)	EFFECTIVITY DATE
Caloocan	000	04.04.0
Malabon	GCQ	01-31 December 2020 01-31 December 2020
Navotas	GCQ	
Valenzuela	GCQ	01-31 December 2020
	GCQ	01-31 December 2020
Pasig	GCQ	01-31 December 2020
Pateros	GCQ	01-31 December 2020
Marikina — ·	GCQ	01-31 December 2020
Taguig	GCQ	01-31 December 2020
Quezon City	GCQ	01-31 December 2020
Manila	GCQ	01-31 December 2020
Makati	GCQ	01-31 December 2020
Mandaluyong	GCQ	01-31 December 2020
San Juan	GCQ	01-31 December 2020
Muntinlupa	GCQ	01-31 December 2020
Paranaque	GCQ	01-31 December 2020
Las Pinas	GCQ	01-31 December 2020
Pasay	GCQ	01-31 December 2020
CAR		
Abra	MGCQ	01-31 December 2020
Apayao	MGCQ	01-31 December 2020
Benguet	MGCQ	01-31 December 2020
Ifugao	MGCQ	01-31 December 2020
Kalinga	MGCQ	01-31 December 2020
Mt. Province	MGCQ	01-31 December 2020
Baguio City	MGCQ	01-31 December 2020
Region I		
La Union	MGCQ	01-31 December 2020
Pangasinan	MGCQ	01-31 December 2020
Iloco Sur	MGCQ	01-31 December 2020
Ilocos Norte	MGCQ	01-31 December 2020
Dagupan City	MGCQ	01-31 December 2020
Region II		
Batanes	MGCQ	01-31 December 2020
Cagayan	MGCQ	01-31 December 2020
Isabela	GCQ	14-30 December 2020
Santiago City	MGCQ	14-30 December 2020
Quirino	MGCQ	01-31 December 2020
Nueva Vizcaya	MGCQ	01-31 December 2020
Region III		
Aurora	MGCQ	01-31 December 2020
Bataan	MGCQ	01-31 December 2020
Bulacan	MGCQ	01-31 December 2020
Nueva Ecija	MGCQ	01-31 December 2020
Pampanga	MGCQ	01-31 December 2020
. apanga	IVIOUS	01 01 0000111001 2020

PROVINCE/ CHARTERED CITY	COMMUNITY QUARANTINE DECLARATION (ECQ, MECQ, GCQ, MGCQ)	EFFECTIVITY DATE
Tarlac	MGCQ	01-31 December 2020
Zambales	MGCQ	01-31 December 2020
Angeles City	MGCQ	01-31 December 2020
Olongapo City	MGCQ	01-31 December 2020
CALABARZON		
Cavite	MGCQ	01-31 December 2020
Laguna	MGCQ	01-31 December 2020
Batangas	GCQ	01-31 December 2020
Rizal	MGCQ	01-31 December 2020
Quezon	MGCQ	01-31 December 2020
Lucena City	MGCQ	01-31 December 2020
MIMAROPA		
Oriental Mindoro	MGCQ	01-31 December 2020
Occidental Mindoro	MGCQ	01-31 December 2020
Marinduque	MGCQ	01-31 December 2020
Rombion	MGCQ	01-31 December 2020
Palawan	MGCQ	01-31 December 2020
Puerto Princesa City	MGCQ	01-31 December 2020
Region V		
Albay	MGCQ	01-31 December 2020
Camarines Norte	MGCQ	01-31 December 2020
Camarines Sur	MGCQ	01-31 December 2020
Naga City	MGCQ	01-31 December 2020
Catanduanes	MGCQ	01-31 December 2020
Masbate	MGCQ	01-31 December 2020
Sosorgon	MGCQ	01-31 December 2020
Region VI	11000	04.04.5
Aklan	MGCQ	01-31 December 2020
Antique	MGCQ	01-31 December 2020
Capiz	MGCQ	01-31 December 2020
Guimaras	MGCQ	01-31 December 2020
lloilo	MGCQ	01-31 December 2020
Iloilo City	GCQ	01-31 December 2020
Negros Occidental  Bacolod City	MGCQ	01-31 December 2020
-	GCQ	01-31 December 2020
Region VII	MCCO	04 24 Dagambar 2000
Bohol Cebu	MGCQ MGCQ	01-31 December 2020
	·	01-31 December 2020
Cebu City Lapulapu City	MGCQ MGCO	01-31 December 2020
Lapulapu City Mandaue City	MGCQ MGCQ	01-31 December 2020
Negros Oriental	MGCQ	01-31 December 2020 01-31 December 2020
Siquijor	MGCQ	01-31 December 2020 01-31 December 2020
Region VIII	IVIGCQ	01-31 December 2020
Leyte	MGCQ	01-31 December 2020
Tacloban City	GCQ	01-31 December 2020 01-31 December 2020
Southern Leyte	MGCQ	01-31 December 2020 01-31 December 2020
Biliran		
DIIII all	MGCQ	01-31 December 2020

PROVINCE/ CHARTERED CITY	COMMUNITY QUARANTINE DECLARATION (ECQ, MECQ, GCQ, MGCQ)	EFFECTIVITY DATE				
Samar	MGCQ	01-31 December 2020				
Eastern Samar	MGCQ	01-31 December 2020				
Northern Samar	MGCQ	01-31 December 2020				
Ormoc City	MGCQ	01-31 December 2020				
Region IX						
Zamboanga Del Norte	MGCQ	01-31 December 2020				
Zamboanga Del Sur	MGCQ	01-31 December 2020				
Zamboanga Sibugay	MGCQ	01-31 December 2020				
Zamboanga City	MGCQ	01-31 December 2020				
Region X						
Bukidnon	MGCQ	01-31 December 2020				
Camiguin	MGCQ	01-31 December 2020				
Lanao del Norte	MGCQ	01-31 December 2020				
lligan City	GCQ	01-31 December 2020				
Misamis Occidental	MGCQ	01-31 December 2020				
Misamis Oriental	MGCQ	01-31 December 2020				
Cagayan de Oro City	MGCQ	01-31 December 2020				
Region XI						
Davao del Norte	GCQ	01-31 December 2020				
Davao del Sur	MGCQ	01-31 December 2020				
Davao City	GCQ	01-31 December 2020				
Davao de Oro	MGCQ	01-31 December 2020				
Davao Occidental	MGCQ	01-31 December 2020				
Davao Oriental	MGCQ	01-31 December 2020				
Region XII						
North Cotabato	MGCQ	01-31 December 2020				
Sarangani	MGCQ	01-31 December 2020				
South Cotabato	MGCQ	01-31 December 2020				
Sultan Kudarat	MGCQ	01-31 December 2020				
General Santos City	MGCQ	01-31 December 2020				
Cotabato City	MGCQ	01-31 December 2020				
CARAGA	mood	01 01 B000111001 E020				
Agusan del Norte	MGCQ	01-31 December 2020				
Butuan City	MGCQ	01-31 December 2020				
Agusan del Sur	MGCQ	01-31 December 2020				
Surigao del Norte	MGCQ	01-31 December 2020				
Surigao del Sur	MGCQ	01-31 December 2020				
Dinagat Islands	MGCQ	01-31 December 2020				
BARMM	MOOQ	01 01 D000111001 2020				
Maguindanao	MGCQ	01-31 December 2020				
Lanao del Sur	GCQ	01-31 December 2020				
Basilan	MGCQ	01-31 December 2020 01-31 December 2020				
Sulu	MGCQ	01-31 December 2020 01-31 December 2020				
Tawi-Tawi	MGCQ	01-31 December 2020 01-31 December 2020				
	v on Community Quarantine Classification dated					

Sources: Memo from the Executive Secretary on Community Quarantine Classification dated 01 December 2020, IATF Resolution No 88, s. 2020 issued on 14 December 2020, and OCDROs



## Republic of the Philippines INTER-AGENCY TASK FORCE FOR THE MANAGEMENT OF EMERGING INFECTIOUS DISEASE **NATIONAL TASK FORCE COVID19**



# Task Group on Management of Returning Overseas Filipinos

# TG-MROF Daily Report as of 30 December 2020

		AIRPORTS												
ROFs			١	IAIA[1]		RK INTL. PORT[1]	MACTAN- CEBU INTL AIRPORT							
	T1 (23 A	Apr - 27 Dec)	T2 (2	5 Apr - 27 Dec)	T3 (	8 July - 27 Dec)	(5 Jun	e - 27 Dec)	(28 June - 27 Dec)					
	Now Cumulative		e Now Cumulative		Now	Cumulative	Now	Cumulative	Now Cumulative					
SUBTOTAL	399	176,195	1,506	240,114	1,140	159,499	243	58,867	319	39,472				
OFWs	193	149,675	1,103	178,921	901	131,429	0	53,208	142	29,311				
Land-Based	129	93,660	146	122,327	575	70,626	778	30,098	229	8,876				
Sea-Based	64	56,015	957	56,594	326	60,803	464	23,110	71	20,435				
NON-OFWs	206	26,520	403	61,193	239	28,070	243	5,659	177	10,161				
Deceased OFs[3]			-	2,391										

GRAND TOTAL ARRIVAL OF ROFs										
	Now	Cumulative								
	5,083	725,801								
OFWs	3,815	591,807								
Land-Based	1,857	325,587								
Sea-Based	1,958	266,220								
NON-OFWs	1,268	131,603								
Doccased Ofe	_	2 201								

ROFs MANILA[2]		NILA <sub>[2]</sub>	CEBU[2]		SUBIC <sub>[2]</sub>		BATAAN <sub>[2]</sub>		TAWI-TAWI / ZAMBOANGA[2]		DAVAO[2]	
	Now	Cumulative	Now	Cumulative	Now	Cumulative	Now	Cumulative	Now	Cumulative	Now	Cumulative
SUBTOTAL	76	46,071	-	119	-	438	-	640	0	1986	0	9
OFWs	76	46,071	-	119		438	-	640	0	1986	0	9
Sea-Based	76	46,071	-	119		438	-	640	0	1986	0	9
	Sources: 11 OSS Peport as of 28 December 2020, 2) BOQ Report No. 223 as of 29 December 2020, and 3) BOQ Report No. 166 re Deceased OFs as of 29 December 2020.  Jode: Figures from previous reports may differ due to data verification process.											

	AIRPORTS													
			N	IAIA[1]	CLAI	RK INTL.	MACTAN-	CEBU INTL.						
	Teri	minal 1	Те	rminal 2	Te	erminal 3	AIR	PORT[1]	AIRPORT[1]					
	Now	Cumulative	Now	Cumulative	Now	Now Cumulative		Now Cumulative		Now Cumulative		Cumulative	Now	Cumulative
SUBTOTAL	399	176,195	1,506	240,114	1,140	159,499	243	58,867	319	39,472				
RT-PCR (Viral	RT-PCR (Viral Test)													
Conducted by PCG	224	154,285	309	185,774	955	137,946	•	58,867	1	39,472				
Arranged by LMA	-	2,256	-	2,011	-	•	-	-	-	-				
Arranged by Marikina LGU		19	1	21	-	33								
Arranged by Pampanga LGU	4	859	37	1,649	2	562	,	-	-	-				
Conducted by PAGSS / PADL	171	18,776	1	1	183	20,958	1	1	1	-				
Conducted by PAL / Detoxicare	-	-	1,159	50,659	-		-	-	-	-				
Rapid Test Kit (Antibody Test)	-	9,066	-	3,921			-		-	•				

GRAND TOTAL OF TESTED ROFs										
Now Cumulative										
	3,647	723,450								
RT-PCR (Vira	l Test)									
Conducted by PCG	1,528	623,652								
Arranged by LMA	0	4,267								
Arranged by Marikina LGU	1	73								
Arranged by Pampanga LGU	43	3,070								
Conducted by PAGSS / PADL	354	39,734								
Conducted by PAL / Detoxicare	1,159	50,659								
Rapid Test Kit (Antibody Test)	-	12,987								

(Allibody Test)												(Allibouy Test)			
	SEAPORTS														
MANILA <sub>[2]</sub>		C	EBU <sub>[2]</sub>	SUBIC[2]		BATAAN[2]		TAWI-TAWI / ZAMBOANGA[2]		DAV	'AO <sub>[2]</sub>				
	Now	Cumulative	Now	Cumulative	Now	Cumulative	Now	Cumulative	Now	Cumulative	Now	Cumulative			
SUBTOTAL	40	46,111	-	119	-	438	-	640	0	1986	0	9			
Conducted by PCG		46,111	-	119	-	438	-	640	0	1986	0	9			

ROFs in TREATMENT AND MONITORING FACILITIES  ROFS in ACCOMMOD ESTABLISHMENTS											
No. of QFs	Confirmed Positive		A	dmitted Recovered		D	eaths	No. of AEs	NON-OFWs		
17	Now	Cumulative	Now	Total	Now	Cumulative	Now	Cumulative	141	642	
17	40	12,199		451	38	11,725	-	6	141	042	

Sources: 1) BOQ report No. 223 as of 29 December 2020 and 2) DOT Report as of 04 August 2020
Note: Figures from previous reports may differ due data verification process.



# Republic of the Philippines INTER-AGENCY TASK FORCE FOR THE MANAGEMENT OF EMERGING INFECTIOUS DISEASE NATIONAL TASK FORCE COVID19



# Task Group on Management of Returning Overseas Filipinos

# TG-MROF Daily Report as of 30 December 2020

# Balik Probinsya

	М	CDAND TOTAL		
ROFs Assisted	Air (NAIA T2)	Land (PITX)*	Sea (NORTH HARBOR)	GRAND TOTAL
thru their destination	Cumulative	Cumulative	Cumulative	Cumulative
	201,424	114,141	64,946	380,511
lloilo (ILO)	41,491			
Laguindingan (CGY)	25,992			
Mactan-Cebu ( CEB)	25,692			
Davao (DVO)	25,308			
General Santos (GES)	18,712			
Bacolod-Silay (BCD)	16,935			
Tacloban (TAC)	13,540			
Zamboanga (ZAM)	10,202			
Bohol-Panglao (TAG)	9,438			
Butuan (BXU)	7,858			
Dumaguete (DGT)	4,442			
Puerto Princesa (PPS)	1.802	Source: 1) OSS Report as of 27 De	ecember 2020, and 2) DOTR-PCG R	enort as of 18 December 2020

302 Source: 1) OSS Report as of 27 December 2020, and 2) DOTR-PCG Report as of 18 December 202 12 Note: Figures from previous reports may differ due data verification process.

### **ASSISTANCE**

Legazpi (LGP)

KINDS	OFWs
Hatid - Sundo	251,104
(Free transportation from ports to hotel and vice-versa)	231,104
OFW Kalinga	256 465
(Free food and accomodation to stranded OFW returnees)	256,465
Tulong Marino	7 100
(Free food packs for locally stranded seafarers)	7,123
Assistance to stranded OFWs in the Regions	10.467
(Provided with food, accommodation and transportation)	19,467

Source: OWWA Monitoring Reports as of 15 November 202

## Remains of DECEASED OFs

COU	NTRY OF REGIO	N	CAUSE OF DEATH			
COUNTRY	NOW	CUMULATIVE		NOW	CUMULATIVE	
TOTAL	0	2,391		0	2,391	
Saudi Arabia	0	798	COVID-19	-	341	
USA	0	285	NON-COVID-19	•	2,047	
United Arab Emirates	0	142				
Qatar	0	67				
Kuwait	0	51				
Others	0	1,048				

Source: BOQ Report No. 166 re Deceased OFs as of 29 December 2020

Note: Figures from previous reports may differ due data verification process

## Returning Filipinos from SABAH

Total No of Filipinos From Sabah from Sabah for Transfer (per letter from Sabah dated 09 June 2020)	Total No of Filipinos from Sabah Transferred (as of 01 September 2020)	Remaining No of Filipinos in Sabah for Transfer ( as of 01 September)	
5,300	1,963	3,337	
BATCH	DATE OF TRANSFER	OTAL NO. OF RETURNEE	
First Batch	July 03, 2020	394	
Second Batch	July 28, 2020	390	
Third Batch	August 12, 2020	400	
Fourth Batch	August 27, 2020	379	
Fifth Batch	September 23,2020	400	
	Total	1,963	

Source: TG-MROF Secretariat as of 30 September 2020 (5th batch of REFs arrived on 24 September 2020) Note: Figures from previous reports may differ due data verification process.

# Areas under Moratorium

REGION	Province/City	PERIOD
Region VI	Iloilo City	03 - 09 October 2020
BARMM	Lanao del Sur	05 - 31 October 2020
BARMM	Sulu	16 - 31 October 2020
Region VI	Iloilo City	21December- 1 January,2021

Source: RTF VI and BARMM

Prepared by:	Reviewed by:	
1 Toparca by.	Neviewed by.	
RONA MAY S SARTE	(SGD) MR. MARVIN T MANZANO	
Duty Otalf TOMBOE Canad Cantan	Officer, TGMROF Coord Center	
Duty Staff, TGMROF Coord Center	Officer, 1 Givin Officeriter	