

REPUBLIC OF THE PHILIPPINES

NATIONAL DISASTER RISK REDUCTION AND MANAGEMENT COUNCIL

National Disaster Risk Reduction and Management Center, Camp Aguinaldo, Quezon City, Philippines

NATIONAL TASK FORCE

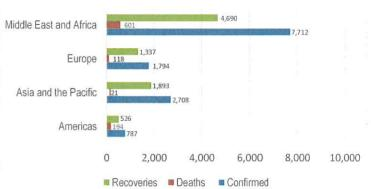
CORONAVIRUS DISEASE-2019 SITUATIONAL REPORT NO. 281

Issued on 1200H, 07 January 2021 Report Coverage: 06 January 2021

GLOBAL SITUATION



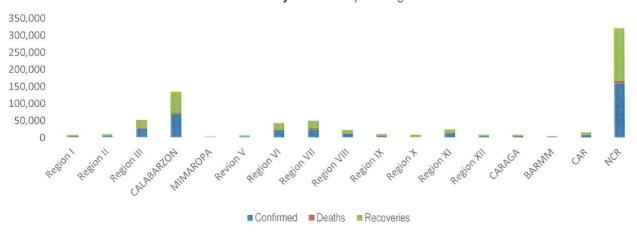
Status of Filipinos Overseas



PHILIPPINE SITUATION

	TOTAL	NEW	REMARKS
Total Cases	482,083	+1,353	
ACTIVE CASES	23,675	+995	
DEATHS	9,356	+9	1.94% Case Fatality Rate
Recoveries	449,052	+360	93.1% Case Recovery Rate

Summary of Cases per Region

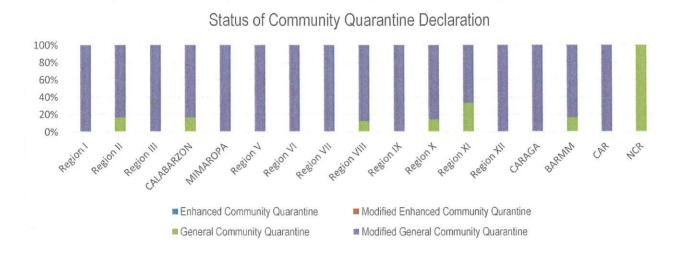


P-D-I-T-R STRATEGY

With reference to the National Action Plan (NAP) for COVID-19, the National Task Force is intensifying efforts to PREVENT the spread of the COVID-19, TEST individuals and communities, ISOLATE those that are identified to be confirmed cases, TREAT and provide with appropriate health care, and REINTEGRATE them back to the community.

PREVENT

PREVENT enables to change mindsets and behaviors to advocate for a shared responsibility in ensuring compliance to minimum public health standards and protocols and address stigma and division in the communities, workplaces, schools. To implement the PREVENT strategy, community quarantine declarations are made in various localities, enforcing stricter regulations and disease preventive measures particular for areas with high cases. Status of community quarantine declarations is summarized as follows:



DETECT

DETECT entails active screening of those presenting with signs and symptoms of COVID-19 in the community as well as other disease surveillance activities. For this purpose, contact tracing teams have been organized and provided with appropriate training. Summary is as follows:





The overall results of contact tracing are summarized as follows:

1:6 99.50% 2,024,215

Case: Close Contacts Ratio Contact Tracing Done for All Close Contacts of Confirmed Cases Contacts Profiled

Also, part of DETECT strategy is the enhancement of the COVID-19 testing capacities of the country. For this purpose, testing laboratories are setup and provided with appropriate licensing. The summary is as follows:



The overall testing results is summarized as follows:

	TOTAL	NEW		
TESTS CONDUCTED	6,925,040	+28,297		
UNIQUE INDIVIDUALS TESTED	6,527,534	+26,615		
POSITIVITY RATE	8.33%			
BACKLOGS	12			

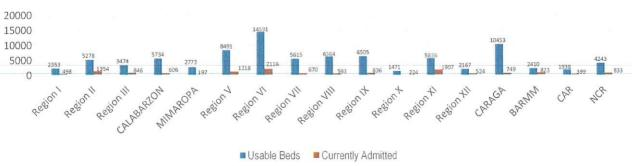
To aid in the testing efforts, Mega Swabbing Sites have been established. The outputs of the Mega Swabbing Sites are as follows:

	TOTAL	20 DEC 2020 – 6 JAN 2021 DATA
PALACIO DE MAYNILA	101,735	1 -
MOA ARENA	160,733	+52,758
ENDERUN TENT	145,857	+76,279
PHILIPPINE SPORTS ARENA	188,454	+91,247

ISOLATE

Isolate involves implementation of measures to separate those identified as exposed and confirmed cases and provide medical interventions to further prevent the spread of the disease. This strategy involves setting up of Temporary Treatment and Monitoring Facilities (TTMFs). The summary of TTMFs established is as follows:



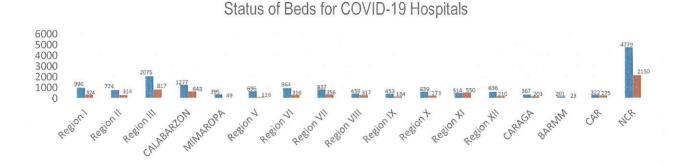


Aside from the TTMFs, Mega LIGTAS facilities have also been established. The summary of occupancies for the Mega LIGTAS facilities is as follows:

Status of Beds for Mega LIGTAS faciltiies 893 1000 800 569 474 600 400 146 200 112 20 0 Ш CALABARZON NCR ■ Usable Beds ■ Currently Admitted

TREAT

For the TREAT strategy, One Hospital Command has been established to facilitate centralized referral system. Further, wards, isolation and intensive care units are in operation to provide treatment services for COVID-19 positives. The occupancy rate for all beds dedicated to COVID-19 (Ward, Isolation, Intensive Care) among reporting hospitals is summarized as follows.



PROCUREMENT AND DONATIONS

■ Usable Beds ■ Currently Admitted

In terms of resources, the following is the summary of total domestic donations, international donations received by the Philippine government as well as the total procured personal protective equipment (PPE) distributed.



MANAGEMENT OF RETURNING OVERSEAS FILIPINOS

Returning Overseas Filipinos are provided with assistance by facilitating their arrival from different points of origin abroad until their return to their respective homes, and attend to their medical and social needs, in order to give them comfort, ensure their safety, and prevent the spread of COVID-19. The following is the summary of ROFs

745,148 383,886

Total ROFs Arrivals Total Hatid Probinsya Services Provided

For the Chairperson, NDRRMC:

UNDERSECRETARY RICARDO B JALAD Executive Director, NDRRMC and Administrator, OCD

REFERENCES: Reports from: World Health Organization Office of Civil Defense

Department of Health

Department of the Interior and Local Government Department of Public Works and Highways

Department of Foreign Affairs

ANNEXES:

Community Quarantine Declaration per Region Breakdown of Returning Overseas Filipinos

NOTE:

Other reports are available upon request

Community Quarantine Declaration per LGU As of 06 January 2021

PROVINCE/ CHARTERED CITY / MUNICIPALITY	COMMUNITY QUARANTINE DECLARATION (ECQ, MECQ, GCQ, MGCQ)	EFFECTIVITY DATE
NCR		
Caloocan	GCQ	01-31 January 2021
Malabon	GCQ	01-31 January 2021
Navotas	GCQ	01-31 January 2021
Valenzuela	GCQ	01-31 January 2021
Pasig	GCQ	01-31 January 2021
Pateros	GCQ	01-31 January 2021
Marikina	GCQ	01-31 January 2021
Taguig	GCQ	01-31 January 2021
Quezon City	GCQ	01-31 January 2021
Manila	GCQ	01-31 January 2021
Makati	GCQ	01-31 January 2021
Mandaluyong	GCQ	01-31 January 2021
San Juan	GCQ	01-31 January 2021
Muntinlupa	GCQ	01-31 January 2021
Paranaque	GCQ	01-31 January 2021
Las Pinas	GCQ	01-31 January 2021
Pasay	GCQ	01-31 January 2021
CAR		
Abra	MGCQ	01-31 January 2021
Apayao	MGCQ	01-31 January 2021
Benguet	MGCQ	01-31 January 2021
Ifugao	MGCQ	01-31 January 2021
Kalinga	MGCQ	01-31 January 2021
Mt. Province	MGCQ	01-31 January 2021
Baguio City	MGCQ	01-31 January 2021
Region I		
La Union	MGCQ	01-31 January 2021
Pangasinan	MGCQ	01-31 January 2021
Iloco Sur	MGCQ	01-31 January 2021
Ilocos Norte	MGCQ	01-31 January 2021
Dagupan City	MGCQ	01-31 January 2021
Region II		
Batanes	MGCQ	01-31 January 2021
Cagayan	MGCQ	01-31 January 2021
Isabela	MGCQ	01-31 January 2021
Santiago City	GCQ	01-31 January 2021
Quirino	MGCQ	01-31 January 2021
Nueva Vizcaya	MGCQ	01-31 January 2021
Region III		24.04.1
Aurora	MGCQ	01-31 January 2021
Bataan	MGCQ	01-31 January 2021
Bulacan	MGCQ	01-31 January 2021
Nueva Ecija	MGCQ	01-31 January 2021
Pampanga	MGCQ	01-31 January 2021

PROVINCE/ CHARTERED CITY / MUNICIPALITY	COMMUNITY QUARANTINE DECLARATION (ECQ, MECQ, GCQ, MGCQ)	EFFECTIVITY DATE
Tarlac	MGCQ	01-31 January 2021
Zambales	MGCQ	01-31 January 2021
Angeles City	MGCQ	01-31 January 2021
Olongapo City	MGCQ	01-31 January 2021
CALABARZON		
Cavite	MGCQ	01-31 January 2021
Laguna	MGCQ	01-31 January 2021
Batangas	GCQ	01-31 January 2021
Rizal	MGCQ	01-31 January 2021
Quezon	MGCQ	01-31 January 2021
Lucena City	MGCQ	01-31 January 2021
MIMAROPA		
Oriental Mindoro	MGCQ	01-31 January 2021
Occidental Mindoro	MGCQ	01-31 January 2021
Marinduque	MGCQ	01-31 January 2021
Rombion	MGCQ	01-31 January 2021
Palawan	MGCQ	01-31 January 2021
Puerto Princesa City	MGCQ	01-31 January 2021
Region V		·
Albay	MGCQ	01-31 January 2021
Camarines Norte	MGCQ	01-31 January 2021
Camarines Sur	MGCQ	01-31 January 2021
Naga City	MGCQ	01-31 January 2021
Catanduanes	MGCQ	01-31 January 2021
Masbate	MGCQ	01-31 January 2021
Sosorgon	MGCQ	01-31 January 2021
Region VI		
Aklan	MGCQ	01-31 January 2021
Antique	MGCQ	01-31 January 2021
Capiz	MGCQ	01-31 January 2021
Guimaras	MGCQ	01-31 January 2021
lloilo	MGCQ	01-31 January 2021
lloilo City	MGCQ	01-31 January 2021
Negros Occidental	MGCQ	01-31 January 2021
Bacolod City	MGCQ	01-31 January 2021
Region VII		
Bohol	MGCQ	01-31 January 2021
Cebu	MGCQ	01-31 January 2021
Cebu City	MGCQ	01-31 January 2021
Lapulapu City	MGCQ	01-31 January 2021
Mandaue City	MGCQ	01-31 January 2021
Negros Oriental	MGCQ	01-31 January 2021
Siquijor	MGCQ	01-31 January 2021
Region VIII		T. C. Garidary 2021
Leyte	MGCQ	01-31 January 2021
Tacloban City	GCQ	01-31 January 2021
Southern Leyte	MGCQ	01-31 January 2021
Biliran	MGCQ	01-31 January 2021
Samar	MGCQ	01-31 January 2021
Camai	MOOG	01-01 January 2021

PROVINCE/ CHARTERED CITY / MUNICIPALITY	COMMUNITY QUARANTINE DECLARATION (ECQ, MECQ, GCQ, MGCQ)	EFFECTIVITY DATE			
Eastern Samar	MGCQ	01-31 January 2021			
Northern Samar	MGCQ	01-31 January 2021			
Ormoc City	MGCQ	01-31 January 2021			
Region IX					
Zamboanga Del Norte	MGCQ	01-31 January 2021			
Zamboanga Del Sur	MGCQ	01-31 January 2021			
Zamboanga Sibugay	MGCQ	01-31 January 2021			
Zamboanga City	MGCQ	01-31 January 2021			
Region X					
Bukidnon	MGCQ	01-31 January 2021			
Camiguin	MGCQ	01-31 January 2021			
Lanao del Norte	MGCQ	01-31 January 2021			
Iligan City	GCQ	01-31 January 2021			
Misamis Occidental	MGCQ	01-31 January 2021			
Misamis Oriental	MGCQ	01-31 January 2021			
Cagayan de Oro City	MGCQ	01-31 January 2021			
Region XI					
Davao del Norte	GCQ	01-31 January 2021			
Davao del Sur	MGCQ	01-31 January 2021			
Davao City	GCQ	01-31 January 2021			
Davao de Oro	MGCQ	01-31 January 2021			
Davao Occidental	MGCQ	01-31 January 2021			
Davao Oriental	MGCQ	01-31 January 2021			
Region XII					
North Cotabato	MGCQ	01-31 January 2021			
Sarangani	MGCQ	01-31 January 2021			
South Cotabato	MGCQ	01-31 January 2021			
Sultan Kudarat	MGCQ	01-31 January 2021			
General Santos City	MGCQ	01-31 January 2021			
CARAGA					
Agusan del Norte	MGCQ	01-31 January 2021			
Butuan City	MGCQ	01-31 January 2021			
Agusan del Sur	MGCQ	01-31 January 2021			
Surigao del Norte	MGCQ	01-31 January 2021			
Surigao del Sur	MGCQ	01-31 January 2021			
Dinagat Islands	MGCQ	01-31 January 2021			
BARMM	11000	01011			
Maguindanao	MGCQ	01-31 January 2021			
Cotabato City	MGCQ	01-31 January 2021			
Lanao del Sur	GCQ	01-31 January 2021			
Basilan	MGCQ	01-31 January 2021			
Sulu	MGCQ	01-31 January 2021			
Tawi-Tawi	MGCQ	01-31 January 2021			

Sources: Memo from the Executive Secretary on Community Quarantine Classification dated 01 January 2021



Republic of the Philippines INTER-AGENCY TASK FORCE

FOR THE MANAGEMENT OF EMERGING INFECTIOUS DISEASE NATIONAL TASK FORCE - COVID 19



Task Group on Management of Returning Overseas Filipinos

Summary Report

As of January 6, 2021

TOTAL ARRIVAL OF ROFs: 745,148

LAND-BASED

338,770



268,593



135,330

DECEASED OFs

2,455

HATID PROBINSYA

TOTAL ASSISTED ROFs: 383,886

AIR 204,799

64,946

114,141

TOTAL of ROFs TESTEDTHRU RT-PCR

IRU RT-PCR TOTAL of ROFs WERE PROVIDED

742,693

534,159

ASSISTANCES

HEALTH STATUS of ROFs













Republic of the Philippines INTER-AGENCY TASK FORCE FOR THE MANAGEMENT OF EMERGING INFECTIOUS DISEASE NATIONAL TASK FORCE COVID19



Task Group on Management of Returning Overseas Filipinos

TG-MROF Daily Report as of 6 January 2021

ARRIVALS

						AIRPOR	TS		0-							
ROFs			N	AIA(1)		CLARK INTL. AIRPORT(1) MACTAN- CEBU INTL AIRPORT		AIRPORT								
KOIS	T1/23 Apr 2	020-04 Jan 2021)	T2(23 Apr	T2(23 Apr 2020-04 Jan 2021)		T2(23 Apr 2020-04 Jan 2021)		pr 2020-04 Jan 2021) T3		T3 (08 July 2020 - 04 Jan 2021)		2020 - 04 Jan 2021)	(28 June 2020 - 04 Jan 2021)			
	Now	Cumulative	Now	Cumulative	Now	Cumulative	Now	Cumulative	Now	Cumulative	Now	Cumulative				
SUBTOTAL	371	180,496	846	247,522	947	165,986	-	59,371	362	39,834	2,568	745,148				
OFWs	327	153,570	571	184,590	730	136,622	0	53,619	167	29,478	1,822	607,363				
Land-Based	305	97,321	548	127,770	557	74,238	-	30,419	146	9,022	1,556	338,770				
Sea-Based	22	56,249	23	56,820	173	62,384	-	23,200	21	20,456	266	268,593				
NON-OFWs	44	26,926	275	62,932	217	29,364	-	5,752	195	10,356	731	135,330				
Deceased OFs[3]			15	2,455							15	2,455				

	SEAPORTS											
ROFs MA	MANILA[2]		CEBU[2]		SUBIC _[2]		TAAN[2]	TAWI-TAWI / ZAMBOANGA(z)				
	Now Cumulative Now Cumulative		Now Cumulative		Now Cumulative		Now	Cumulative				
SUBTOTAL	-	46,274		119	-	438	27	667	0	1986		
OFWs		46,274		119		438	27	667	0	1986		
Sea-Based		46,274		119		438	27	667		1986		

Sources: 1) OSS Report as of 4 January 2021, 23 BOQ Report No. 230 as of 5 January 2021, and 3) BOQ Report No. 173 re Dece Note: Figures from previous reports may differ due to data verification process.

TESTING

				- harmanian		AIRPOR'	TS											
	econii.		١	IAIA(1)			CLARK INTL.											
	Teri	ninal 1	Те	rminal 2	Terminal 3		AIRPORT[1]								MACTAN-CEBU INTL.	AIRPORT[1]		
	Now	Cumulative	Now	Cumulative	Now	Cumulative	Now	Cumulative	Now	Cumulative	Now	Cumulative						
SUBTOTAL	371	180,496	846	247,522	947	165,986		59,371	362	39,834	2,553	742,693						
RT-PCR (Viral T	est)	-				AND DESCRIPTION OF THE PARTY OF	COMMUNICACION CO											
Conducted by PCG	355	158,381	809	190,562	853	143,932	-	59,371	-	39,834	2,044	639,578						
Arranged by LMA		2,256	12	2,011		- 1	-		-	-	0	4,267						
Arranged by Marikina LGU		19		21		33					0	73						
Arranged by Pampanga LGU	2	880	6	1,709	1	570	-	-	-	-	9	3, 159						
Conducted by PAGSS / PADL	14	18,960	-		93	21,451		-	2.	-	107	40,411						
Conducted by PAL / Detoxicare		-	31	53,219		-	-	-	-	-	31	53,219						
Rapid Test Kit (Antibody Test)	-	9,066		3,921	100	-						12,987						
COSTRUCTOR NAME AND ADDRESS OF THE PARTY AND						SEAPOR	RTS											

	SEAPORTS											
MANILA(2)		CEBU ₍₂₎		SUBIC _[2]		BATAAN		TAWI-TAWI / ZAMBOANGA[2]				
Now	Cumulative	Now	Cumulative	Now	Cumulative	Now	Cumulative	Now	Cumulative			
	46,274	-	119	-	438	27	667	0	1986			
est)												
	46,274		119	-	438	27	667	0	1986			
	Now -	Now Cumulative 46,274 est)	Now Cumulative Now - 46,274 -	Now Cumulative Now Cumulative - 46,274 - 119	Now Cumulative Now Cumulative Now - 46,274 - 119 - fest) -	MANILAR CEBUR SUBICRI Now Cumulative Now Cumulative - 46,274 - 119 - 438 est)	MANILArz CEBUrz SUBICrz BA Now Cumulative Now Cumulative <t< td=""><td>MANILArz CEBU(z) SUBIC(z) BATAAN(z) Now Cumulative Now Cumulative Now Cumulative - 46,274 - 119 - 438 27 667 est) -</td><td>Now Cumulative Now Cumulative Now Cumulative Now Cumulative Now - 46,274 - 119 - 438 27 667 0</td></t<>	MANILArz CEBU(z) SUBIC(z) BATAAN(z) Now Cumulative Now Cumulative Now Cumulative - 46,274 - 119 - 438 27 667 est) -	Now Cumulative Now Cumulative Now Cumulative Now Cumulative Now - 46,274 - 119 - 438 27 667 0			

	ROFs in ACCOMMODATION ESTABLISHMENTS (AEs)									
No. of QFs	of QFs Confirmed Positive		Adn	nitted	Recovered		Deaths		No. of AEs	
00	Now	Cumulative	Now	Total	Now	Cumulative	Now	Cumulative	2	
20	16	12,419	7 279		23 12,127		- 8		-	



Republic of the Philippines INTER-AGENCY TASK FORCE FOR THE MANAGEMENT OF EMERGING INFECTIOUS DISEASE **NATIONAL TASK FORCE COVID19**



Task Group on Management of Returning Overseas Filipinos

TG-MROF Daily Report as of 6 January 2021

Ralib			

ROFs Assisted thru their destination	Mode of Transportation			GRAND TOTAL	
	Air (NAIA T2)	Land (PITX)* Cumulative 114,141	Sea (NORTH HARBOR) Cumulative 64,946	GRAND TOTAL	
	Cumulative 204,799			Cumulative 383,886	
					Iloilo (ILO)
Mactan-Cebu (CEB)	26,383				
Laguindingan (CGY)	26,050				
Davao (DVO)	25,732				
Bacolod-Silay (BCD)	19,160				
General Santos (GES)	17,207				
Tacloban (TAC)	13,744				
Bohol-Panglao (TAG)	10,443				
Zamboanga (ZAM)	9,569				
Butuan (BXU)	7,983				
Dumaguete (DGT)	4,503				
Puerto Princesa (PPS)	1,852 s	lource: 1) OSS Report as of 2 Jan.	uary 2021, and 2) DOTR-PCG Report as o	f 18 December 2020	

KINDS	OFWs	
Hatid - Sundo	251,104	
(Free transportation from ports to hotel and vice-versa)		
OFW Kalinga	256,465	
(Free food and accomodation to stranded OFW returnees)		
Tulong Marino	7 100	
(Free food packs for locally stranded seafarers)	7,123	
Assistance to stranded OFWs in the Regions	19,467	
(Provided with food, accommodation and transportation)		

Remains of DECEASED OFs

COUNTRY OF REGION		CAUSE OF DEATH		
COUNTRY	NOW	CUMULATIVE		CUMULATIVE
TOTAL	15	2,455		2,455
Saudi Arabia	0	798	COVID-19	341
USA	0	285	NON-COVID-19	2,114
United Arab Emirates	0	142		
Qatar	0	67		
Kuwait	0	51		
Others	15	1.112		

Deceased OFs as of 5 J	anuary 2021	List of Travel Banned Countries
orts may differ due data v	enfication process	

Total No of Filipinos From Sabah from Sabah for Transfer (per letter from Sabah dated 09 June 2020)	Total No of Filipinos from Sabah Transferred (as of 01 September 2020)	Remaining No of Filipinos in Sabah for Transfer (as of 01 September)
5,300	1,963	3,337
BATCH	DATE OF TRANSFER	TOTAL NO. OF RETURNEES
First Batch	July 03, 2020	394
Second Batch	July 28, 2020	390
Third Batch	August 12,2020	400
Fourth Batch	August 27, 2020	379
Fifth Batch	September 23,2020	400
	Total	1,963

Source: TG-MROF Secretariat as of 30 September 2020 (5th batch of REFs arrived on 24 September 2020)	per 2020)

Country	Period	Country	Period
Australia	Dec 29,2020- Jan.15,2021	South Africa	Dec. 29,2020- Jan.15,2021
Canada	Dec. 29,2020- Jan.15,2021	Spain	Dec. 29,2020- Jan,15,2021
Denmark	Dec. 29,2020- Jan.15,2021	Sweden	Dec. 29,2020- Jan. 15,2021
France	Dec. 29,2020- Jan.15,2021	Switzerland	Dec. 29,2020- Jan.15,2021
Germany	Dec. 29,2020- Jan.15,2021	UK	Dec. 22,2020-Jan. 15,2021
Hongkong	Dec. 29,2020- Jan.15,2021	USA	January 2- 15,2021
Iceland	Dec. 29,2020- Jan.15,2021	Singapore	January 8-15, 2021
Ireland	Dec. 29,2020- Jan.15,2021		7
Israel	Dec. 29,2020- Jan.15,2021		
Italy	Dec. 29,2020- Jan.15,2021		
Japan	Dec. 29,2020- Jan.15,2021	1	
Lebanon	Dec. 29,2020- Jan.15,2021	1	
Netherlands	Dec. 29,2020- Jan.15,2021	1	
South Korea	Dec. 29,2020- Jan.15,2021	1	

Prepared by:

Reviewed by:

MR. MARVIN T MANZANO
Officer, TGMROF Coord Center

Approved by:

Dir. BERNARDO RAFAELITO R ALEJANDRO IV CESO IV Head, Coordination Center

Republic of the Philippines Inter-Agency Task Force FOR THE MANAGEMENT OF EMERGENCY INFECTIOUS DISEASE NATIONAL TASK FORCE COVID-19

Task Group on Management of Returning Overseas Filipinos

NARRATIVE REPORT 6 January 2021

ACTIONS TAKEN: Management of Returning Overseas Filipinos (MROF)

The Task Group on Management of Returning Overseas Filipinos (TG-MROF) was created by the National Incident Command-National Task Force COVID 19 to solely cater to the medical and social needs of Returning Overseas Filipinos (ROFs). The TG-MROF in coordination with various government agencies, private entities, and other task groups created to respo nse with the prevailing crisis, regional task units, and local government agencies that are task to facilitate the safe return of the ROFs back to their home provinces.

Members: DND, DOTr, DOLE, DILG, DFA, DOT, DSWD, DOH, OCD, OWWA, BOQ, CAAP, MARINA, PCG, PNP and AFP

ARRIVALS: As of 4 January 2021, a total of <u>745,148</u> Returning Overseas Filipinos (ROFs) arrived at the NAIA Terminals 1, 2, and 3, Clark International Airport, Mactan-Cebu International Airport, South Harbor, Subic, Bataan, and Zamboanga Port. Of which, <u>338,770</u> are land-based OFWs,218 <u>268,593</u> are sea-based OFWs and <u>135,330</u> are Non-OFWs.

A total of <u>2,455</u> deceased OFs had arrived in the country from 01 July – 5 January 2021. Of which, <u>341</u> died due to COVID-19.

TESTING: As of 4 January 2021, a total of 742,693 ROFs were tested thru RT-PCR.

QUARANTINE: As of 5 January 2021, a total of <u>12,419</u> ROFs were confirmed positive with COVID-19. Of which, <u>279</u> are admitted at <u>20</u> quarantine facilities, <u>12,127</u> were able to recover and <u>8</u> died.

As of 31 December 2020, a total of **243** Non-OFWs under quarantine in **2** Accommodation Establishments (AEs) in Batangas.

DEPARTURES: As of 2 January 2021, TG-MROF was able to assist <u>383,886</u> ROFs back to their home provinces. Of which, <u>114,141</u> were assisted by land, <u>204,799</u> by air, and <u>64,946</u> by sea.

ASSISTANCE: As of 15 November 2020, a total of <u>534,159</u> OFWs were assisted thru OWWA. Of which, <u>251,104</u> were assisted through the "Hatid-sundo" Program, <u>256,465</u> through the "OFW Kalinga" Program, <u>7,123</u> were assisted through the "Tulong Marino" Program and <u>19,467</u> assistances to stranded OFWs in the region.

RETURNING FILIPINOS (REFs) from SABAH: As of 23 September 2020, a total of <u>1,963</u> REFs from Sabah arrived in the country and were assisted to go back in their home provinces.

TRAVEL BANNED COUNTRIES: As of 22 December 2020, Philippines bans entry by foreign nationals from <u>21 countries</u> due to concerns over COVID-19 variant.

Prepared by:

MS. JAMELAH KAY E. JOSE
Duty Staff, TGMROF Coord Center

Reviewed by:

Officer, TGMROF Coord Center

Approved by:

DIR. BERNARDO RAFAELITO R. ALEJANDRO IV, CESO IV

Head, Coordination Center