

REPUBLIC OF THE PHILIPPINES

NATIONAL DISASTER RISK REDUCTION AND MANAGEMENT COUNCIL

National Disaster Risk Reduction and Management Center, Camp Aguinaldo, Quezon City, Philippines

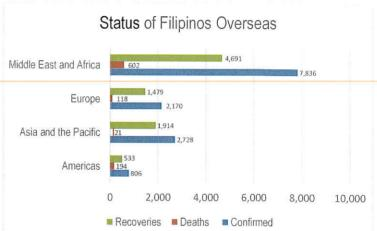
NATIONAL TASK FORCE

CORONAVIRUS DISEASE-2019 SITUATIONAL REPORT NO. 290

Issued on 1200H, 16 January 2021 Report Coverage: 15 January 2021

GLOBAL SITUATION

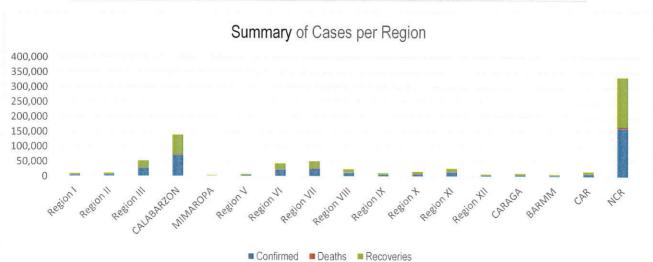




Source: WHO as of 16 January 2020

PHILIPPINE SITUATION

	TOTAL	NEW	REMARKS
TOTAL CASES	498,691	+2,058	
ACTIVE CASES	28,674	+1,072	
DEATHS	9,884	+8	1.98% Case Fatality Rate
RECOVERIES	460,133	+406	92.3% Case Recovery Rate

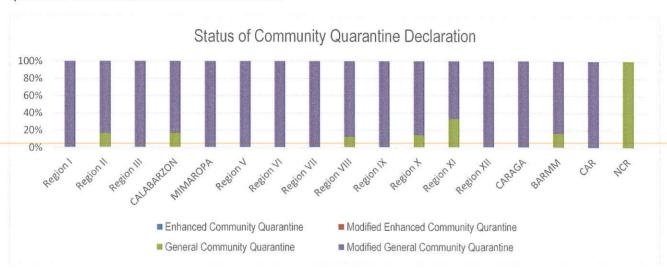


P-D-I-T-R STRATEGY

With reference to the National Action Plan (NAP) for COVID-19, the National Task Force is intensifying efforts to PREVENT the spread of the COVID-19, TEST individuals and communities, ISOLATE those that are identified to be confirmed cases, TREAT and provide with appropriate health care, and REINTEGRATE them back to the community.

PREVENT

PREVENT enables to change mindsets and behaviors to advocate for a shared responsibility in ensuring compliance to minimum public health standards and protocols and address stigma and division in the communities, workplaces, schools. To implement the PREVENT strategy, community quarantine declarations are made in various localities, enforcing stricter regulations and disease preventive measures particular for areas with high cases. Status of community quarantine declarations is summarized as follows:



DETECT

DETECT entails active screening of those presenting with signs and symptoms of COVID-19 in the community as well as other disease surveillance activities. For this purpose, contact tracing teams have been organized and provided with appropriate training. Summary is as follows:



The overall results of contact tracing are summarized as follows:

1:6 99.47% 2,071,479

Case: Close Contacts Ratio Contact Tracing Done for All Close Contacts of Confirmed Cases Contacts Profiled

Also, part of DETECT strategy is the enhancement of the COVID-19 testing capacities of the country. For this purpose, testing laboratories are setup and provided with appropriate licensing. The summary is as follows:



The overall testing results is summarized as follows:

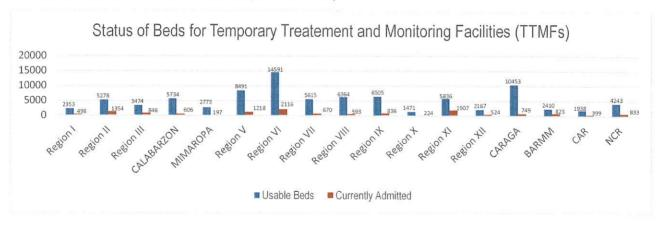
	TOTAL	NEW
TESTS CONDUCTED	7,263,767	+29,177
UNIQUE INDIVIDUALS TESTED	6,849,336	+27,004
POSITIVITY RATE	8.19	%
BACKLOGS	643	3

To aid in the testing efforts, Mega Swabbing Sites have been established. The outputs of the Mega Swabbing Sites are as follows:

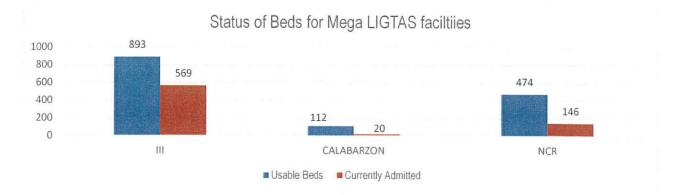
	TOTAL	NEW
ACT MOBILE TEAM	173,829	1-
MOA ARENA	166,687	1-
ENDERUN TENT	153,510	1-
PHILIPPINE SPORTS ARENA	198,206	1-

ISOLATE

Isolate involves implementation of measures to separate those identified as exposed and confirmed cases and provide medical interventions to further prevent the spread of the disease. This strategy involves setting up of Temporary Treatment and Monitoring Facilities (TTMFs). The summary of TTMFs established is as follows:

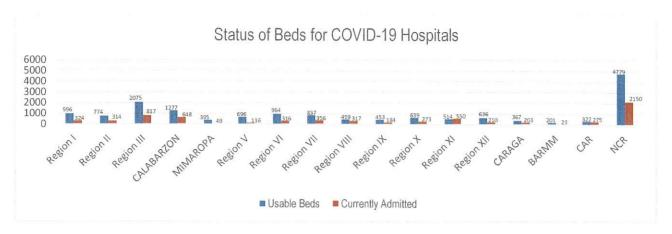


Aside from the TTMFs, Mega LIGTAS facilities have also been established. The summary of occupancies for the Mega LIGTAS facilities is as follows:



TREAT

For the TREAT strategy, One Hospital Command has been established to facilitate centralized referral system. Further, wards, isolation and intensive care units are in operation to provide treatment services for COVID-19 positives. The occupancy rate for all beds dedicated to COVID-19 (Ward, Isolation, Intensive Care) among reporting hospitals is summarized as follows.



PROCUREMENT AND DONATIONS

In terms of resources, the following is the summary of total domestic donations, international donations received by the Philippine government as well as the total procured personal protective equipment (PPE) distributed.

7,431 539 5,602,869
Total Domestic Donations Total International Donations Total Procured PPEs Distributed


MANAGEMENT OF RETURNING OVERSEAS FILIPINOS

Returning Overseas Filipinos are provided with assistance by facilitating their arrival from different points of origin abroad until their return to their respective homes, and attend to their medical and social needs, in order to give them comfort, ensure their safety, and prevent the spread of COVID-19. The following is the summary of ROFs

771,746 388,822

Total ROFs Arrivals Total Hatid Probinsya Services Provided

For the Chairperson, NDRRMC:



REFERENCES: Reports from:
World Health Organization
Office of Civil Defense
Department of Health
Department of the Interior and Local Government
Department of Public Works and Highways
Department of Foreign Affairs

ANNEXES:

Community Quarantine Declaration per Region Breakdown of Returning Overseas Filipinos

NOTE:

Other reports are available upon request

Community Quarantine Declaration per LGU As of 15 January 2021

	HARTERED CITY / CIPALITY	COMMUNITY QUARANTINE DECLARATION (ECQ, MECQ, GCQ, MGCQ)	EFFECTIVITY DATE
NCR			
·	Caloocan	GCQ	01-31 January 2021
	Malabon	GCQ	01-31 January 2021
	Navotas	GCQ	01-31 January 2021
	Valenzuela	GCQ	01-31 January 2021
	Pasig	GCQ	01-31 January 2021
	Pateros	GCQ	01-31 January 2021
	Marikina	GCQ	01-31 January 2021
	Taguig	GCQ	01-31 January 2021
	Quezon City	GCQ	01-31 January 2021
	Manila	GCQ	01-31 January 2021
	Makati	GCQ	01-31 January 2021
	Mandaluyong	GCQ	01-31 January 2021
	San Juan	GCQ	01-31 January 2021
	Muntinlupa	GCQ	01-31 January 2021
	Paranaque	GCQ	01-31 January 2021
	Las Pinas	GCQ	01-31 January 2021
	Pasay	GCQ	01-31 January 2021
CAR			
Abra		MGCQ	01-31 January 2021
Apayao		MGCQ	01-31 January 2021
Benguet		MGCQ	01-31 January 2021
Ifugao		MGCQ	01-31 January 2021
Kalinga		MGCQ	01-31 January 2021
Mt. Province		MGCQ	01-31 January 2021
	Baguio City	MGCQ	01-31 January 2021
Region I	<u> </u>		,
La Union		MGCQ	01-31 January 2021
Pangasinan		MGCQ	01-31 January 2021
Iloco Sur		MGCQ	01-31 January 2021
Ilocos Norte		MGCQ	01-31 January 2021
	Dagupan City	MGCQ	01-31 January 2021
Region II	zagapan ony	MOOG	51 51 dandary 2021
Batanes		MGCQ	01-31 January 2021
Cagayan		MGCQ	01-31 January 2021
Isabela		MGCQ	01-31 January 2021
IJabola	Santiago City	GCQ	01-31 January 2021
Quirino	Samayo Gily	MGCQ	01-31 January 2021
Nueva Vizcaya		MGCQ	·
		IVIGCQ	01-31 January 2021
Region III Aurora		MCCO	01 21 January 2024
		MGCQ	01-31 January 2021
Bataan		MGCQ	01-31 January 2021
Bulacan		MGCQ	01-31 January 2021
Nueva Ecija		MGCQ	01-31 January 2021

Pampanga	MGCQ	01-31 January 2021
Tarlac	MGCQ	01-31 January 2021
Zambales	MGCQ	01-31 January 2021
Angeles City	MGCQ	01-31 January 2021
Olongapo City	MGCQ	01-31 January 2021
CALABARZON CALABARZON	MGCQ	01-31 Sandary 2021
Cavite	MGCQ	01-31 January 2021
Laguna	MGCQ	01-31 January 2021
Batangas	GCQ	01-31 January 2021
Rizal	MGCQ	01-31 January 2021 01-31 January 2021
Quezon	MGCQ	01-31 January 2021 01-31 January 2021
		<u> </u>
Lucena City MIMAROPA	MGCQ	01-31 January 2021
Oriental Mindoro	MGCQ	04 24 January 2024
Occidental Mindoro		01-31 January 2021
	MGCQ	01-31 January 2021
Marinduque Romblon	MGCQ	01-31 January 2021
	MGCQ	01-31 January 2021
Palawan Suarta Britanaa Citu	MGCQ	01-31 January 2021
Puerto Princesa City	MGCQ	01-31 January 2021
Region V	14000	04.04 1 0004
Albay	MGCQ	01-31 January 2021
Camarines Norte	MGCQ	01-31 January 2021
Camarines Sur	MGCQ	01-31 January 2021
Naga City	MGCQ	01-31 January 2021
Catanduanes	MGCQ	01-31 January 2021
Masbate	MGCQ	01-31 January 2021
Sosorgon	MGCQ	01-31 January 2021
Region VI	14000	04.04.1
Aklan	MGCQ	01-31 January 2021
Antique	MGCQ	01-31 January 2021
Capiz	MGCQ	01-31 January 2021
Guimaras	MGCQ	01-31 January 2021
lloilo	MGCQ	01-31 January 2021
Iloilo City	MGCQ	01-31 January 2021
Negros Occidental	MGCQ	01-31 January 2021
Bacolod City	MGCQ	01-31 January 2021
Region VII Bohol	MGCQ	01 21 January 2021
Cebu	MGCQ	01-31 January 2021
Cebu City	MGCQ	01-31 January 2021
Lapulapu City		01-31 January 2021
Mandaue City	MGCQ MGCQ	01-31 January 2021
Negros Oriental	MGCQ	01-31 January 2021
· ·		01-31 January 2021
Siquijor	MGCQ	01-31 January 2021
Region VIII	MGCQ	01-31 January 2021
Leyte Tacloban City	GCQ	01-31 January 2021
-	MGCQ	01-31 January 2021
Southern Leyte Biliran	MGCQ MGCQ	01-31 January 2021
		01-31 January 2021
Samar	MGCQ	01-31 January 2021
Eastern Samar	MGCQ	01-31 January 2021
Northern Samar	MGCQ	01-31 January 2021

Ormoc City	MGCQ	01-31 January 2021
Region IX		
Zamboanga Del Norte	MGCQ	01-31 January 2021
Zamboanga Del Sur	MGCQ	01-31 January 2021
Zamboanga Sibugay	MGCQ	01-31 January 2021
Zamboanga City	MGCQ	01-31 January 2021
Isabela City	MGCQ	01-31 January 2021
Region X		·
Bukidnon	MGCQ	01-31 January 2021
Camiguin	MGCQ	01-31 January 2021
Lanao del Norte	MGCQ	01-31 January 2021
Iligan City	GCQ	01-31 January 2021
Misamis Occidental	MGCQ	01-31 January 2021
Misamis Oriental	MGCQ	01-31 January 2021
Cagayan de Oro City	MGCQ	01-31 January 2021
Region XI		-
Davao del Norte	GCQ	01-31 January 2021
Davao del Sur	MGCQ	01-31 January 2021
Davao City	GCQ	01-31 January 2021
Davao de Oro	MGCQ	01-31 January 2021
Davao Occidental	MGCQ	01-31 January 2021
Davao Oriental	MGCQ	01-31 January 2021
Region XII		
North Cotabato	MGCQ	01-31 January 2021
Sarangani	MGCQ	01-31 January 2021
South Cotabato	MGCQ	01-31 January 2021
Sultan Kudarat	MGCQ	01-31 January 2021
General Santos City	MGCQ	01-31 January 2021
CARAGA		
Agusan del Norte	MGCQ	01-31 January 2021
Butuan City	MGCQ	01-31 January 2021
Agusan del Sur	MGCQ	01-31 January 2021
Surigao del Norte	MGCQ	01-31 January 2021
Surigao del Sur	MGCQ	01-31 January 2021
Dinagat Islands	MGCQ	01-31 January 2021
BARMM		
Maguindanao	MGCQ	01-31 January 2021
Cotabato City	MGCQ	01-31 January 2021
Lanao del Sur	GCQ	01-31 January 2021
Basilan	MGCQ	01-31 January 2021
Sulu	MGCQ	01-31 January 2021
Tawi-Tawi	MGCQ	01-31 January 2021

Sources: Memo from the Executive Secretary on Community Quarantine Classification dated 01 January 2021



Republic of the Philippines INTER-AGENCY TASK FORCE FOR THE MANAGEMENT OF EMERGING INFECTIOUS DISEASE NATIONAL TASK FORCE - COVID 19



Task Group on Management of Returning Overseas Filipinos

Summary Report

As of January 15, 2021

TOTAL ARRIVAL OF ROFs: 771,746

LAND-BASED

357,701

SEA-BASED

272,157

NON-OFWs

139,398

DECEASED OFs

2,490

HATID PROBINSYA

TOTAL ASSISTED ROFs: 388,822

AIR 209,735

SEA 64,946

114,141

TOTAL of ROFs TESTEDTHRU RT-PCR

769,256

ASSISTANCES
TOTAL of ROFs WERE PROVIDED

534,159

HEALTH STATUS of ROFs



necovered DEATHS
12,407

12,665 240



ADMITTED



Republic of the Philippines INTER-AGENCY TASK FORCE FOR THE MANAGEMENT OF EMERGING INFECTIOUS DISEASE NATIONAL TASK FORCE COVID19



1986

Task Group on Management of Returning Overseas Filipinos

TG-MROF Daily Operational Report as of 15 January 2021

ARRIVALS

						AIRPORTS							
ROFs			N	AlA(1)			CLARK IN	TL. AIRPORT[1]		CEBU INTL PORT[1]	GRAND TOTA		
KOFS	T1(23 Apr 2	T1(23 Apr 2020-13 Jan 2021) T2(23 Apr 2020-13 Jan 2021) T3 (08 July 2020-13 Jan 2021) (05 June 2020 -13 Jan 2021) (28 June 2020 -13 Jan 2021)		T2(23 Apr 2020-13 Jan 2021)		T3 (08 July 2020 -13 Jan 2021)				0 -13 Jan 2021)			
	Now	Cumulative	Now	Cumulative	Now	Cumulative	Now	Cumulative	Now	Cumulative	Now	Cumulative	
SUBTOTAL	577	186,754	961	257,298	1,012	174,748	-	60,325	-	40,267	2,551	771,746	
OFWs	547	159,187	800	192,706	849	143,873	0	54,477	-	29,751	2,196	629,858	
Land-Based	536	102,485	781	135,451	560	79,503	-	31,044	-	9,218	1,877	357,701	
Sea-Based	11	56,702	19	57,255	289	64,370	-	23,433	-	20,533	319	272,157	
NON-OFWs	30	27,567	161	64,592	163	30,875	-	5,848		10,516	354	139,398	
Deceased OFs[3]		1	1	2,490							1	2,490	

							SEAPO	RTS				
ROFs	MA	NILA[2]	c	EBU _[2]	S	SUBIC _[2]	В	ATAAN _[2]		/I-TAWI / BOANGA[2]	DAN	/AO _[2]
	Now	Cumulative	Now	Cumulative	Now	Cumulative	Now	Cumulative	Now	Cumulative	Now	Cumulative
SUBTOTAL	-	46,646		119	-	438		667	-	1986		8
OFWs	-	46,646	-	119	-	438	-	667	-	1986		8
Sea-Based		46,646	-	119	-	438		667		1986	-	8

TESTING

					- 4	AIRPORTS							
DOF-			N	AIA[1]			CLA	RK INTL.		CEBU INTL.	GRAND TO		
ROFs	Terr	ninal 1	Ter	minal 2	Te	rminal 3	AIF	AIRPORT[1] AIRPORT[1]		ORT[1]	ILOILD ROIS		
	Now	Cumulative	Now	Cumulative	Now	Cumulative	Now	Cumulative	Now	Cumulative	Now	Cumulative	
SUBTOTAL	577	186,754	961	257,298	1,012	174,748	-	60,325	-	40,267	2,550	769,256	
RT-PCR (Viral T	est)			Application of the									
Conducted by PCG	549	164,363	826	199,687	884	151,947	-	60,325	-	40,267	2,259	664,459	
Arranged by LMA		2,256	-	2,011		-	-	-		-	0	4,267	
Arranged by Marikina LGU		19	1	24	-	41			1100-11-00		1	84	
Arranged by Pampanga LGU	5	892	3	1,724	5	588	-	-			13	3,204	
Conducted by PAGSS / PADL	23	19,224	•		123	22,172	-	•	-	-	146	41,396	
Conducted by PAL / Detoxicare		2	131	53,852		-	-	-		-	131	53,852	
							SEAPO	RTS					
ROFs	MAI	NILA _[2]	С	EBU _[2]	s	UBIC[2]	В	ATAAN _[2]		-TAWI / DANGA[2]	DAVA	O[2]	
	Now	Cumulative	Now	Cumulative	Now	Cumulative	Now	Cumulative	Now	Cumulative	Now	Cumulative	
SUBTOTAL	-	46,646	-	119		438	-	667		1986	0		
RT-PCR (Viral	Test)				No. of Contrast of								
		T		T	T						0		

Conducted by
PCG
Sources: 1) OSS Report Sources: 1) OSS Report as of 13 January 2021, and 2) BOQ Report No. 239 as of 14 January 2021
Note: Figures from previous reports may differ due to date verification process.

QUARANTINE

		ROFs in TR	EATMEN"	AND MONI	TORING	FACILITIES			ROFs in ACCOMMODATION	ON ESTABLISHMENTS (AEs)
No. of QFs	Confirm	ed Positive	Adn	nitted	Re	covered		Deaths	No. of AEs	NON-OFWs
00	Now	Cumulative	Now	Total	Now	Cumulative	Now	Cumulative	2	243
20	20	12,665	3	240	12	12,407	-	8	4	243

438

Sources: 1) BOQ report No. 239 as of 14 January 2021 Note: (Location Batangas Canyon Woods and Ch. Note: Figures from previous reports may differ due data verification process



Republic of the Philippines INTER-AGENCY TASK FORCE FOR THE MANAGEMENT OF EMERGING INFECTIOUS DISEASE NATIONAL TASK FORCE COVID19



Task Group on Management of Returning Overseas Filipinos

TG-MROF Daily Report as of 15 January 2021

Balik Probinsya

	N	l
ROFs Assisted	Air (NAIA T2)	
thru their destination	Cumulative	i
	209,735	Ī
lloilo (ILO)	42,720	S
Mactan-Cebu (CEB)	26,457	٨
Laguindingan (CGY)	27,033	,
Davao (DVO)	26,526	
Bacolod-Silay (BCD)	17,514	1
General Santos (GES)	20,112	
Tacloban (TAC)	13,992	
Bohol-Panglao (TAG)	9,697	
Zamboanga (ZAM)	10,926	
Butuan (BXU)	8,227	
Dumaguete (DGT)	4,583	
Puerto Princesa (PPS)	1,880	
Legazpi (LGP)	68	

Mode of Transportation Land (PITX)* Sea (NORTH HARBOR) Cumulative Cumulative Cumulative 5 114,141 64,946 388,822

Source: 1) OSS Report as of 10 January 2021, and 2) DOTR-PCG Report as of Note: Figures from previous reports may differ due data verification process.

ASSISTANCE

KINDS	OFWs
Hatid - Sundo	
(Free transportation from ports to hotel and vice-versa)	251,104
OFW Kalinga	200 100
(Free food and accomodation to stranded OFW returnees)	256,465
Tulong Marino	
(Free food packs for locally stranded seafarers)	7,123
Assistance to stranded OFWs in the Regions	
(Provided with food, accommodation and transportation)	19,467

Source: OWWA Monitoring Reports as of 15 November 2020

Remains of DECEASED OFs

COUNTRY OF REGION			CAUSE OF DEATH	
COUNTRY	NOW	CUMULATIVE		CUMULATIVE
TOTAL	1	2,490		2,490
Saudi Arabia	0	798	COVID-19	341
USA	0	285	NON-COVID-19	2,149
United Arab Emirates	0	142		2,140
Qatar	0	67		
Kuwait	0	51		
Others	1	1,147		

Source: BOQ Report No. 182 re Deceased OFs as of 14 January 2021 Note: Figures from previous reports may differ due data verification process

Returning Filipinos from SABAH

Total No of Filipinos From Sabah from Sabah for Transfer (per letter from Sabah dated 09 June 2020)	Total No of Filipinos from Sabah Transferred (as of 01 September 2020)	Remaining No of Filipinos in Sabah for Transfer (as of 01 September)	
5,300	1,963	3,337	
ВАТСН	DATE OF TRANSFER	TOTAL NO. OF RETURNEES	
First Batch	July 03, 2020	394	
Second Batch	July 28, 2020	390	
Third Batch	August 12,2020	400	
Fourth Batch	August 27, 2020	379	
Fifth Batch	September 23,2020	400	
	Total	1,963	

Source: TG-MROF Secretariat as of 30 September 2020 (5th batch of REFs armived on 24 September 2020) Note: Figures from previous reports may differ due data verification process.

Red Flagged Countries

Country	Period	Country	Period	
Australia		Pakistan	Dec. 29,2020- Jan.31,202	
Canada		Jamaica		
Denmark		Luxembourg		
France		Oman		
Germany		PR China		
Hongkong		USA	January 2- 31,2021	
lceland	1	Singapore		
Ireland	Dec. 29,2020-	Brazil	January 8-31, 2021	
Israel		Finland		
Italy	Jan.31,2021	India		
Japan		Jordan		
Lebanon	1	Norway		
Netherlands		Portugal		
South Korea	7 1	Austria	January 10-31, 2021	
South Africa		UK	Dec. 22,2020-Jan. 31,2021	
Spain				
Sweden				
Switzerland	1			

Source: Memo from the E.S, OP dated Jan 5, 8 and 12 2021

Prepared	by
----------	----

Reviewed by:

Approved by:

MS. JAMELAH KAY L JOSE Duty Staff

(SGD) MR. MARVIN T MANZANO Officer (SGD) DIR. BERNARDO RAFAELITO R ALEJANDRO IV CESO IV

Head

Republic of the Philippines Inter-Agency Task Force FOR THE MANAGEMENT OF EMERGENCY INFECTIOUS DISEASE NATIONAL TASK FORCE COVID-19

Task Group on Management of Returning Overseas Filipinos

NARRATIVE REPORT 15 January 2021

ACTIONS TAKEN: Management of Returning Overseas Filipinos (MROF)

The Task Group on Management of Returning Overseas Filipinos (TG-MROF) was created by the National Incident Command-National Task Force COVID 19 to solely cater to the medical and social needs of Returning Overseas Filipinos (ROFs). The TG-MROF in coordination with various government agencies, private entities, and other task groups created to respo nse with the prevailing crisis, regional task units, and local government agencies that are task to facilitate the safe return of the ROFs back to their home provinces.

Members: DND, DOTr, DOLE, DILG, DFA, DOT, DSWD, DOH, OCD, OWWA, BOQ, CAAP, MARINA, PCG, PNP and AFP

ARRIVALS: As of 13 January 2021, a total of <u>771,746</u> Returning Overseas Filipinos (ROFs) arrived at the NAIA Terminals 1, 2, and 3, Clark International Airport, Mactan-Cebu International Airport, South Harbor, Subic, Bataan, and Zamboanga Port. Of which, <u>357,701</u> are land-based OFWs,218 <u>272,157</u> are sea-based OFWs and <u>139,398</u> are Non-OFWs.

A total of <u>2,490</u> deceased OFs had arrived in the country from 01 July – 14 January 2021. Of which, <u>341</u> died due to COVID-19.

TESTING: As of 13 January 2021, a total of 769,256 ROFs were tested thru RT-PCR.

QUARANTINE: As of 14 January 2021, a total of <u>12,665</u> ROFs were confirmed positive with COVID-19. Of which,<u>240</u> are admitted at <u>20</u> quarantine facilities,<u>12,407</u> were able to recover and <u>8</u> died.

As of 31 December 2020, a total of **243** Non-OFWs under quarantine in **2** Accommodation Establishments (AEs) in Batangas.

DEPARTURES: As of 10 January 2021, TG-MROF was able to assist <u>388,822</u> ROFs back to their home provinces. Of which, <u>114,141</u> were assisted by land, <u>209,735</u> by air, and <u>64,946</u> by sea.

ASSISTANCE: As of 15 November 2020, a total of <u>534,159</u> OFWs were assisted thru OWWA. Of which, <u>251,104</u> were assisted through the "Hatid-sundo" Program, <u>256,465</u> through the "OFW Kalinga" Program, <u>7,123</u> were assisted through the "Tulong Marino" Program and <u>19,467</u> assistances to stranded OFWs in the region.

RETURNING FILIPINOS (REFs) from SABAH: As of 23 September 2020, a total of <u>1,963</u> REFs from Sabah arrived in the country and were assisted to go back in their home provinces.

TRAVEL BANNED COUNTRIES: As of 14 January 2021, Philippines bans entry by foreign nationals from 33 countries due to concerns over COVID-19 variant.

Prepared by:

Reviewed by:

MS. JAMELAH KAY L JOSE Duty Staff

(SGD) MR MARVIN T. MANZANO Officer

Approved by:

(SGD) DIR. BERNARDO RAFAELITO R. ALEJANDRO IV, CESO IV

Head