

REPUBLIC OF THE PHILIPPINES

NATIONAL DISASTER RISK REDUCTION AND MANAGEMENT COUNCIL

National Disaster Risk Reduction and Management Center, Camp Aguinaldo, Quezon City, Philippines

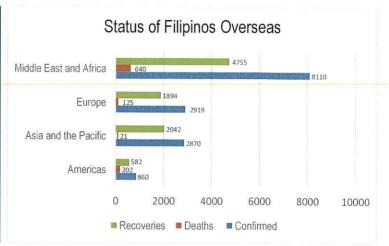
NATIONAL TASK FORCE

CORONAVIRUS DISEASE-2019 SITUATIONAL REPORT NO. 324

Issued on 1200H, 19 February 2021 Report Coverage: 18 February 2021

GLOBAL SITUATION

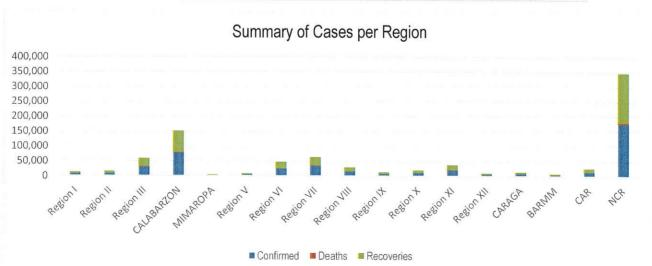




Source: WHO COVID-19 Dashboard as of 19 February 2021

PHILIPPINE SITUATION

	TOTAL	NEW	REMARKS
TOTAL CASES	557,058	+1,901	
ACTIVE CASES	32,440	+1,605	
DEATHS	11,829	+157	2.12% Case Fatality Rate
Recoveries	512,789	+537	92.1% Case Recovery Rate

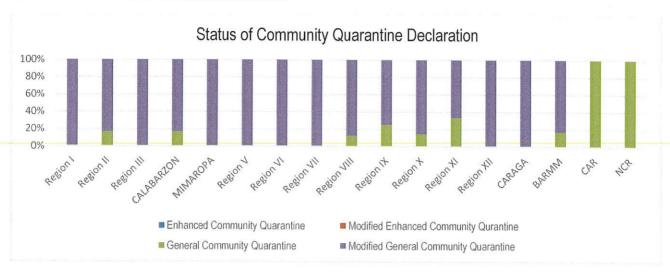


P-D-I-T-R STRATEGY

With reference to the National Action Plan (NAP) for COVID-19, the National Task Force is intensifying efforts to PREVENT the spread of the COVID-19, TEST individuals and communities, ISOLATE those that are identified to be confirmed cases, TREAT and provide with appropriate health care, and REINTEGRATE them back to the community.

PREVENT

PREVENT enables to change mindsets and behaviors to advocate for a shared responsibility in ensuring compliance to minimum public health standards and protocols and address stigma and division in the communities, workplaces, schools. To implement the PREVENT strategy, community quarantine declarations are made in various localities, enforcing stricter regulations and disease preventive measures particular for areas with high cases. Status of community quarantine declarations is summarized as follows:



DETECT

DETECT entails active screening of those presenting with signs and symptoms of COVID-19 in the community as well as other disease surveillance activities. For this purpose, contact tracing teams have been organized and provided with appropriate training. Summary is as follows:



The overall results of contact tracing are summarized as follows:

1:6 99.55% 2,367,540

Case: Close Contacts Ratio Contacts of Confirmed Cases Contacts Profiled Contacts of Confirmed Cases

Also, part of DETECT strategy is the enhancement of the COVID-19 testing capacities of the country. For this purpose, testing laboratories are setup and provided with appropriate licensing. The summary is as follows:



The overall testing results is summarized as follows:

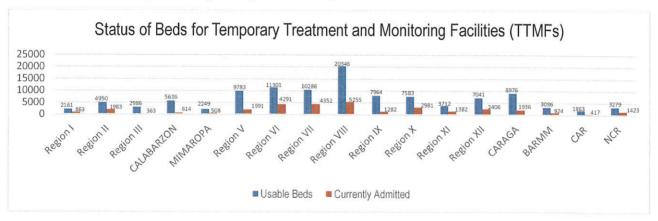
	TOTAL	NEW
TESTS CONDUCTED	8,480,653	+36,697
UNIQUE INDIVIDUALS TESTED	7,993,342	+34,244
POSITIVITY RATE	7.83	3%
BACKLOGS	10	2

To aid in the testing efforts, Mega Swabbing Sites have been established. The outputs of the Mega Swabbing Sites are as follows:

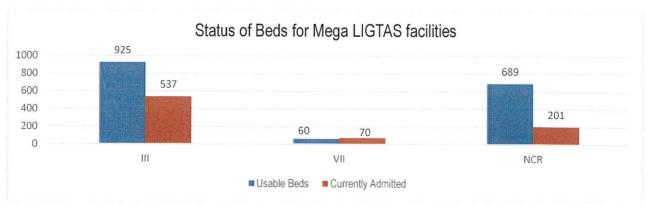
	TOTAL	NEW
ACT MOBILE TEAM	189,974	+1,041
MOA ARENA	192,277	+726
ENDERUN TENT	166,012	+839
PHILIPPINE SPORTS ARENA	256,105	1,026

ISOLATE

Isolate involves implementation of measures to separate those identified as exposed and confirmed cases and provide medical interventions to further prevent the spread of the disease. This strategy involves setting up of Temporary Treatment and Monitoring Facilities (TTMFs). The summary of TTMFs established is as follows:

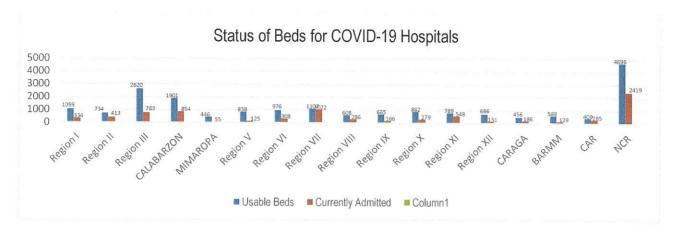


Aside from the TTMFs, Mega LIGTAS facilities have also been established. The summary of occupancies for the Mega LIGTAS facilities is as follows:



TREAT

For the TREAT strategy, One Hospital Command has been established to facilitate centralized referral system. Further, wards, isolation and intensive care units are in operation to provide treatment services for COVID-19 positives. The occupancy rate for all beds dedicated to COVID-19 (Ward, Isolation, Intensive Care) among reporting hospitals is summarized as follows.



PROCUREMENT AND DONATIONS

In terms of resources, the following is the summary of total domestic donations, international donations received by the Philippine government as well as the total procured personal protective equipment (PPE) distributed.

7,606 655 5,570,509
Total Domestic Donations Total International Donations Total Procured PPEs Distributed

MANAGEMENT OF RETURNING OVERSEAS FILIPINOS

Returning Overseas Filipinos are provided with assistance by facilitating their arrival from different points of origin abroad until their return to their respective homes, and attend to their medical and social needs, in order to give them comfort, ensure their safety, and prevent the spread of COVID-19. The following is the summary of ROFs

856,389

Total ROFs Arrivals

500,659

Total Hatid Probinsya Services Provided

For the Chairperson, NDRRMC:

UNDERSECRETARY RICARDO B JALAD

Executive Director, NDRRMC and

Administrator, OCD

REFERENCES: Reports from:

World Health Organization

Office of Civil Defense

Department of Health

Department of the Interior and Local Government

Department of Public Works and Highways

Department of Foreign Affairs

ANNEXES:

Community Quarantine Declaration per Region Breakdown of Returning Overseas Filipinos

NOTE:

Other reports are available upon request

Community Quarantine Declaration per LGU As of 18 February 2021

PROVINCE/ CHARTERED CITY / MUNICIPALITY	COMMUNITY QUARANTINE DECLARATION (ECQ, MECQ, GCQ, MGCQ)	EFFECTIVITY DATE
NCR		
Caloocan	GCQ	01-28 February 2021
Malabon	GCQ	01-28 February 2021
Navotas	GCQ	01-28 February 2021
Valenzuela	GCQ	01-28 February 2021
Pasig	GCQ	01-28 February 2021
Pateros	GCQ	01-28 February 2021
Marikina	GCQ	01-28 February 2021
Taguig	GCQ	01-28 February 2021
Quezon City	GCQ	01-28 February 2021
Manila	GCQ	01-28 February 2021
Makati	GCQ	01-28 February 2021
Mandaluyong	GCQ	01-28 February 2021
San Juan	GCQ	01-28 February 2021
Muntinlupa	GCQ	01-28 February 2021
Paranaque	GCQ	01-28 February 2021
Las Pinas	GCQ	01-28 February 2021
Pasay	GCQ	01-28 February 2021
CAR		
Abra	GCQ	01-28 February 2021
Apayao	GCQ	01-28 February 2021
Benguet	GCQ	01-28 February 2021
Ifugao	GCQ	01-28 February 2021
Kalinga	GCQ	01-28 February 2021
Mt. Province	GCQ	01-28 February 2021
Baguio City	GCQ	01-28 February 2021
Region I		
La Union	MGCQ	01-28 February 2021
Pangasinan	MGCQ	01-28 February 2021
Iloco Sur	MGCQ	01-28 February 2021
Ilocos Norte	MGCQ	01-28 February 2021
Dagupan City	MGCQ	01-28 February 2021
Region II	MOOQ	5. 25 i obidary 202 i
Batanes	MGCQ	01-28 February 2021
Cagayan	MGCQ	01-28 February 2021
Isabela	MGCQ	01-28 February 2021
Santiago City		01-28 February 2021
Quirino	MGCQ	01-28 February 2021
Nueva Vizcaya	MGCQ	01-28 February 2021 01-28 February 2021
Region III	IVIOUQ	01-201 Ebiliary 2021
Aurora	MGCQ	01-28 February 2021
Bataan	MGCQ	01-28 February 2021 01-28 February 2021
		,
Bulacan	MGCQ	01-28 February 2021
Nueva Ecija	MGCQ	01-28 February 2021

Pampanga	MGCQ	01-28 February 2021
Tarlac	MGCQ	01-28 February 2021
Zambales	MGCQ	01-28 February 2021
Angeles City	MGCQ	01-28 February 2021
Olongapo City	MGCQ	01-28 February 2021
CALABARZON		
Cavite	MGCQ	01-28 February 2021
Laguna	MGCQ	01-28 February 2021
Batangas	GCQ	01-28 February 2021
Rizal	MGCQ	01-28 February 2021
Quezon	MGCQ	01-28 February 2021
Lucena City	MGCQ	01-28 February 2021
MIMAROPA		
Oriental Mindoro	MGCQ	01-28 February 2021
Occidental Mindoro	MGCQ	01-28 February 2021
Marinduque	MGCQ	01-28 February 2021
Rombion	MGCQ	01-28 February 2021
Palawan	MGCQ	01-28 February 2021
Puerto Princesa City	MGCQ	01-28 February 2021
Region V		
Albay	MGCQ	01-28 February 2021
Camarines Norte	MGCQ	01-28 February 2021
Camarines Sur	MGCQ	01-28 February 2021
Naga City	MGCQ	01-28 February 2021
Catanduanes	MGCQ	01-28 February 2021
Masbate	MGCQ	01-28 February 2021
Sosorgon	MGCQ	01-28 February 2021
Region VI		
Aklan	MGCQ	01-28 February 2021
Antique	MGCQ	01-28 February 2021
Capiz	MGCQ	01-28 February 2021
Guimaras	MGCQ	01-28 February 2021
lloilo	MGCQ	01-28 February 2021
Iloilo City	MGCQ	01-28 February 2021
Negros Occidental	MGCQ	01-28 February 2021
Bacolod City	MGCQ	01-28 February 2021
Region VII		
Bohol	MGCQ	01-28 February 2021
Cebu	MGCQ	01-28 February 2021
Cebu City	MGCQ	01-28 February 2021
Lapulapu City	MGCQ	01-28 February 2021
Mandaue City	MGCQ	01-28 February 2021
Negros Oriental	MGCQ	01-28 February 2021
Siquijor	MGCQ	01-28 February 2021
Region VIII		
Leyte	MGCQ	01-28 February 2021
Tacloban City	GCQ	01-28 February 2021
Southern Leyte	MGCQ	01-28 February 2021
Biliran	MGCQ	01-28 February 2021
Samar	MGCQ	01-28 February 2021
Eastern Samar	MGCQ	01-28 February 2021
Northern Samar	MGCQ	01-28 February 2021

Ormoc City	MGCQ	01-28 February 2021
Region IX		
Zamboanga Del Norte	MGCQ	01-28 February 2021
Zamboanga Del Sur	MGCQ	01-28 February 2021
Zamboanga Sibugay	GCQ	01-28 February 2021
Zamboanga City	MGCQ	01-28 February 2021
Region X		·
Bukidnon	MGCQ	01-28 February 2021
Camiguin	MGCQ	01-28 February 2021
Lanao del Norte	MGCQ	01-28 February 2021
Iligan City	GCQ	01-28 February 2021
Misamis Occidental	MGCQ	01-28 February 2021
Misamis Oriental	MGCQ	01-28 February 2021
Cagayan de Oro City	MGCQ	01-28 February 2021
Region XI		•
Davao del Norte	GCQ	01-28 February 2021
Davao del Sur	MGCQ	01-28 February 2021
Davao City	GCQ	01-28 February 2021
Davao de Oro	MGCQ	01-28 February 2021
Davao Occidental	MGCQ	01-28 February 2021
Davao Oriental	MGCQ	01-28 February 2021
Region XII		·
North Cotabato	MGCQ	01-28 February 2021
Sarangani	MGCQ	01-28 February 2021
South Cotabato	MGCQ	01-28 February 2021
Sultan Kudarat	MGCQ	01-28 February 2021
General Santos City	MGCQ	01-28 February 2021
CARAGA		
Agusan del Norte	MGCQ	01-28 February 2021
Butuan City	MGCQ	01-28 February 2021
Agusan del Sur	MGCQ	01-28 February 2021
Surigao del Norte	MGCQ	01-28 February 2021
Surigao del Sur	MGCQ	01-28 February 2021
Dinagat Islands	MGCQ	01-28 February 2021
BARMM		
Maguindanao	MGCQ	01-28 February 2021
Cotabato City	MGCQ	01-28 February 2021
Lanao del Sur	GCQ	01-28 February 2021
Basilan	MGCQ	01-28 February 2021
Sulu	MGCQ	01-28 February 2021
Tawi-Tawi	MGCQ	01-28 February 2021

Source: Memo from the Executive Secretary on Community Quarantine Classification dated 29 January 2021



Republic of the Philippines INTER-AGENCY TASK FORCE FOR THE MANAGEMENT OF EMERGING INFECTIOUS DISEASE NATIONAL TASK FORCE - COVID 19



Task Group on Management of Returning Overseas Filipinos

TOTAL ARRIVAL OF ROFs 856,389

404,335

SEA-BASED 293,430

NON-OFWS 155,889

DECEASED OFS 2,735

HATID PROBINSYA

TOTAL ASSISTED ROFS: 500,659



Summary Report February 18, 2021

TOTAL of ROFs TESTED THRU RT-PCR

(9 May 2020 - 31 Jan. 2021)

810,134


TOTAL of ROFs TESTED on the 5TH DAY SWAABBING OPERATIONS (01 Feb. - 15 Feb. 2021)

31,322

ASSISTANCES
TOTAL of ROFs WERE PROVIDED

732,807

HEALTH STATUS of ROFs





Republic of the Philippines INTER-AGENCY TASK FORCE FOR THE MANAGEMENT OF EMERGING INFECTIOUS DISEASE NATIONAL TASK FORCE COVID19



Task Group on Management of Returning Overseas Filipinos

TG-MROF Daily Operational Report as of 18 February 2021

ARRIVALS

	AIRPORTS											
ROFs			N	AIA[1]				ARK INTL. RPORT[1]		CEBU INTL ORT[1]	GRAND	OF ROFs
1.015		Apr 2020 - eb 2021)		Apr 2020 - eb 2021)	The second second	8 July 2020 - Feb 2021)		June 2020 - Feb 2021)		ne 2020 - b 2021)		
i i	Now	Cumulative	Now	Cumulative	Now	Cumulative	Now	Cumulative	Now	Cumulative	Now	Cumulative
SUBTOTAL	744	201,896	1,147		717	198,128	524	71,652	170	45,519	3,444	856,389
)FWs	621	172.130	904	212.983	500		524	64,977	148	34,121	2,839	697,765
Land-Based	436	112,222	788	153.067	227	90,299	524	37,260	111	11,487	2,086	404,335
Sea-Based	185	59,908	116	1000000	273			27,717	37	22,634	753	293,430
ION-OFWs	123	0.00 20.4 (0.000 0.00	243		217	AT A RESTAL		6.675	22	11,398	605	155,889
eceased OFs(3)	120	29,700	243	2,735	211	30,930		0,070		CHARLES IN LOCA	STREET, S	2,735

						S	EAPOF	RTS				ALIE COMMON
ROFs	MANILA[2]		MANILA[2] CEBU[2]		SUBIC[2]		BATAAN[2]		TAWI-TAWI / ZAMBOANGA[2]		DAVAO[2]	
	Now	Cumulative	Now	Cumulative	Now	Cumulative	Now	Cumulative	Now	Cumulative	Now	Cumulative
SUBTOTAL	132	48,083		119	10	463	2 1 1 2	697		1986		
OFWs ·	132	48,083		119	10	463		697	-	1986		
Sea-Based	132	48,083	-	119	10	463	-	697	0	1986	-	

Sources: 1) OSS Report as of 16 Febuary 2021, 2) BOQ Report No. 273 as of 17 February 2021, and 3) BOQ Report No. 216 re Deceased OFs as of 17 February 20

TESTING (9 May 2020 - 31 January 2021)

					A	IRPORTS					GRAND T	OTAL OF
ROFs	Terr	minal 1		AIA[1] minal 2	Ter	minal 3		RK INTL.	MACTAN-CEBU INTL. AIRPORT[1]		TESTED ROFs	
	Now	Cumulative	Now	Cumulative	Now	Cumulative	Now	Cumulative	Now	Cumulative	Now	Cumulative
SUBTOTAL		193,297	NOW	270,090	-	186,044	-	67,026		42,925		810,134
RT-PCR (Viral	Test)			210,000							The Marie Sh	
Conducted by PCG		170,310		210,044	-	161,860	la la	67,026		42,925	0	700,948
Arranged by LMA		2,256	-	2,011	-	-	-	3	20	¥	0	4,267
Arranged by Marikina LGU		20	-	27	3.53	44		-		e/	0	91
Arranged by Pampanga LGU	141	907		1,747		592			ď	2	0	3,246
Conducted by PAGSS / PADL	(7)	19,804				23,548		5	*	-	0	43,352
Conducted by PAL / Detoxicare		1,20		56,261		72				5	0	56,261
						S	EAPOF	RTS	in the second			
ROFs	MA	NILA[2]	С	EBU[2]	S	UBIC[2]	В	ATAAN[2]		I-TAWI / DANGA[2]	DAV	/AO[2]
	Now	Cumulative	Now	Cumulative	Now	Cumulative	Now	Cumulative	Now	Cumulative	Now	Cumulative
SUBTOTAL		47,504	100000000000000000000000000000000000000	119		463		697	0	1986		
RT-PCR (Viral	Test)											
Conducted by PCG		47,504	-	119	-	463		697	0	1986	-	

Sources: 1) DSS Report as of 31 January 2021, and 2) BOO Report No. 258 as of 2 February 2021 Note: Figures from previous reports may differ due to data verification process.

5TH DAY SWABBING OPERATIONS (23 January - 16 February 2021)

		AIRPORTS		GRANE	AND TOTAL OF			
Agency	NAIA	CLARK	CEBU	TEST	ED ROFs			
	Now	Now	Now	Now	Cumulative			
SUBTOTAL	467	176	78	721	31,322			
RT-PCR (Viral Test	t)							
PCG	TBC	0	0	0	17,193			
BOQ	0	148	0	148	5,101			
DETOXICARE	211	0	0	211	3,538			
PADL	256	28	0	284	3,728			
PRIMECARE	0	0	78	78	1,762			

Sources: 1) OSS Report as of 16 February 2021

Note: Figures from previous reports may differ due to data verification process.



Republic of the Philippines INTER-AGENCY TASK FORCE FOR THE MANAGEMENT OF EMERGING INFECTIOUS DISEASE NATIONAL TASK FORCE COVID19



Task Group on Management of Returning Overseas Filipinos

TG-MROF Daily Report as of 18 February2021

QUARANTINE

ROFs in TREATMENT AND MONITORING FACILITIES							ROFs in ACCOMMODATIO	N ESTABLISHMENTS (AE		
lo. of QFs	Confirmed Positive		Admitted		Recovered			Deaths	No. of AEs	NON-OFWs
	Now	Cumulative	Now	Total	Now	Cumulative	Now	Cumulative 2		243
14	22	13,637	9	408	13	13,220	-	9	2	

Sources: 1) BOQ report No. 273 as of 17 February 2021

Note: Figures from previous reports may differ due data verification process

Balik Probinsya

	Mo	de of Transportat	ion	GRAND TOTAL
ROFs Assisted thru their destination	Air (NAIA T2)[1]	Land (PITX)[2]	Sea (N. HARBOR)[3]	Charles To The
	Cumulative	Cumulative	Cumulative	Cumulative
	233,840	191,370	75,449	500,659

Source: 1) OSS Report as of 16 February 2021, 2) PITX Report (Uwian Na Program) as of 17 February 2021, and 3) DOTR (Hatid Tulong Program) Report as of 06 February 2021. Note: Figures from previous reports may differ due data verification process.

ASSISTANCE	TOTAL ROFs ASSISTED	
ASSISTANCE	732,807	
KINDS	102,001	
Hatid - Sundo	269,495	
(Free transportation from ports to hotel and vice-versa)		
OFW Kalinga	436,722	
(Free food and accomodation to stranded OFW returnees)		
Tulong Marino	7,123	
(Free food packs for locally stranded seafarers)	7,123	
Assistance to stranded OFWs in the Regions	10.467	
(Provided with food, accommodation and transportation)	19,467	

Source: OWWA Monitoring Reports as of 14 February 202

Remains of DECEASED OFS

COUNTRY OF REGION		CAUSE OF DEATH		
COUNTRY	NOW	CUMULATIVE		CUMULATIVE
TOTAL	0	2,735		2,735
Saudi Arabia	0	798	COVID-19	381
USA	0	285	NON-COVID-19	2,354
United Arab Emirates	0	142		
Qatar	0	67		
Kuwait	0	51		

1,392

Others

Returning Filipinos from SABAH

Total No of Filipinos From Sabah from Sabah for Transfer (per letter from Sabah dated 09 June 2020)	Total No of Filipinos from Sabah Transferred (as of 01 September 2020)	Remaining No of Filipinos in Sabah for Transfer (as of 01 September)	
5,300	1,963		
ватсн	DATE OF TRANSFER	TOTAL NO. OF RETURNEES	
First Batch	July 03, 2020	394	
Second Batch	July 28, 2020	390	
Third Batch	August 12,2020	400	
Fourth Batch	August 27, 2020	379	
Fifth Batch	September 23,2020	400	
	Total	1,963	

0

arce: TG-MROF Secretariat as of 30 September 2020 (5th batch of REFs arrived on 24 September 2020)

Red Flagged Countries

Country	Period	Country	Period	
Australia	l F	Pakistan		
Canada		Jamaica		
Denmark		Luxembourg	Dec. 29,2020- Jan.31,2021	
France		Oman		
Germany		PR China		
Hongkong] [USA	January 2- 31,2021	
Iceland]	Singapore		
Ireland		Brazil		
Israel	Dec. 29,2020	Finland		
Italy	Jan.31,2021 India January 8-3 Jordan		January 8-31, 2021	
Japan				
Lebanon		Norway		
Netherlands	1	Portugal		
South Korea	7	Austria	January 10-31, 2021	
South Africa		UK	Dec. 22,2020-Jan. 31,2021	
Spain	1	UAE	January 17-31,2021	
Sweden		Hungary		
Switzerland	7			

Source: Memo from the E.S. OP dated Jan 5, 8,12 and 15 2021

Prepared by:

MS. JAMELAH KAY L JOSE Duly Sjaid

Reviewed by

MR. MARVINT MANZANO Officer

Approved by:

DIR. BERNARDO RAFACLUO R ALEJANDRO IV, CESO IV

Republic of the Philippines Inter-Agency Task Force FOR THE MANAGEMENT OF EMERGENCY INFECTIOUS DISEASE NATIONAL TASK FORCE COVID-19

Task Group on Management of Returning Overseas Filipinos

NARRATIVE REPORT 18 February 2021

ACTIONS TAKEN: Management of Returning Overseas Filipinos (MROF)

The Task Group on Management of Returning Overseas Filipinos (TG-MROF) was created by the National Incident Command-National Task Force COVID 19 to solely cater to the medical and social needs of Returning Overseas Filipinos (ROFs). The TG-MROF in coordination with various government agencies, private entities, and other task groups created to respo nse with the prevailing crisis, regional task units, and local government agencies that are task to facilitate the safe return of the ROFs back to their home provinces.

Members: DND, DOTr, DOLE, DILG, DFA, DOT, DSWD, DOH, OCD, OWWA, BOQ, CAAP, MARINA, PCG, PNP and AFP

ARRIVALS: As of 16 February 2021, a total of <u>856,389</u> Returning Overseas Filipinos (ROFs) arrived at the NAIA Terminals 1, 2, and 3, Clark International Airport, Mactan-Cebu International Airport, South Harbor, Subic, Bataan, and Zamboanga Port. Of which, <u>404,335</u> are land-based OFWs, <u>293,430</u> are sea-based OFWs and <u>155,889</u> are Non-OFWs.

A total of <u>2,735</u> deceased OFs had arrived in the country from 01 July – 17 February 2021. Of which, <u>381</u> died due to COVID-19.

TESTING: From May 9, 2020 to 31 January 2021, a total of **810,134** ROFs were tested thru RT-PCR.

5TH **DAY OF SWABBING:** As of 16 February 2021, a total of <u>31,322</u> **Returning Overseas Filipinos** (ROFs) were tested thru RT-PCR on the 5th day of their quarantine period. Of which, <u>17,193</u> were tested by PCG, <u>5,101</u> were tested by BOQ, <u>3,538</u> were tested by Detoxicare, <u>3,728</u> were tested by PADL, and <u>1,762</u> were tested by PrimeCare.

QUARANTINE: As of 17 February 2021, a total of <u>13,637</u> ROFs were confirmed positive with COVID-19. Of which, <u>408</u> are admitted at <u>14</u> quarantine facilities, <u>13,220</u> were able to recover and <u>9</u> died.

As of 31 December 2020, a total of $\underline{\bf 243}$ Non-OFWs under quarantine in $\underline{\bf 2}$ Accommodation Establishments (AEs) in Batangas.

DEPARTURES: As of 16 February 2021, TG-MROF was able to assist <u>500,659</u> ROFs back to their home provinces. Of which, <u>191,370</u> were assisted by land, <u>233,840</u> by air, and <u>75,449</u> by sea.

ASSISTANCE: As of 14 February 2021, a total of <u>732,807</u> OFWs were assisted thru OWWA. Of which, <u>269,495</u> were assisted through the "Hatid-sundo" Program, <u>436,722</u> through the "OFW Kalinga" Program, <u>7,123</u> were assisted through the "Tulong Marino" Program and <u>19,467</u> assistances to stranded OFWs in the region.

RETURNING FILIPINOS (REFs) from SABAH: As of 30 September 2020, a total of <u>1,963</u> REFs from Sabah arrived in the country and were assisted to go back in their home provinces.

TRAVEL BANNED COUNTRIES: As of 15 January 2021, Philippines bans entry by foreign nationals from <u>35 countries</u> due to concerns over COVID-19 variant.

Prepared by:

MS. JAMELAH KAY L. JOSE

Reviewed by:

MR MARYIN T MANZANO

Officer

Approved by:

DIR. BERNARDO RAFAELITO R. ALEJANDRO IV, CESO IV

Head M