

NATIONAL DISASTER RISK REDUCTION AND MANAGEMENT COUNCIL

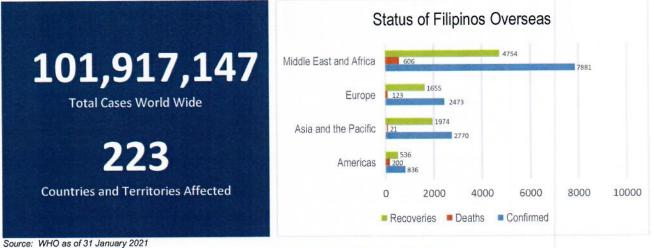
National Disaster Risk Reduction and Management Center, Camp Aguinaldo, Quezon City, Philippines

NATIONAL TASK FORCE

CORONAVIRUS DISEASE-2019 SITUATIONAL REPORT NO. 305

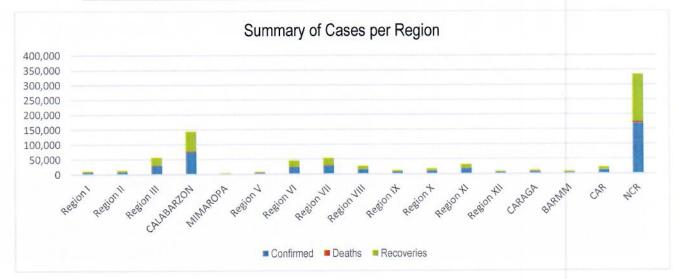
Issued on 1200H, 31 January 2021 Report Coverage: 30 January 2021

GLOBAL SITUATION



PHILIPPINE SITUATION

	TOTAL	NEW	REMARKS
TOTAL CASES	525,618	+2,103	
ACTIVE CASES	27,318	+1,545	
Deaths	10,749	+80	2.05% Case Fatality Rate
RECOVERIES	487,551	+11,653	92.8% Case Recovery Rate

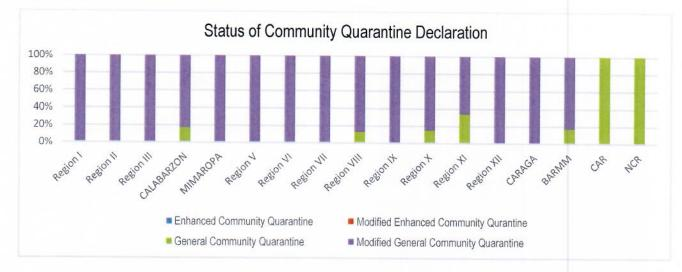


P-D-I-T-R STRATEGY

With reference to the National Action Plan (NAP) for COVID-19, the National Task Force is intensifying efforts to PREVENT the spread of the COVID-19, TEST individuals and communities, ISOLATE those that are identified to be confirmed cases, TREAT and provide with appropriate health care, and REINTEGRATE them back to the community.

PREVENT

PREVENT enables to change mindsets and behaviors to advocate for a shared responsibility in ensuring compliance to minimum public health standards and protocols and address stigma and division in the communities, workplaces, schools. To implement the PREVENT strategy, community quarantine declarations are made in various localities, enforcing stricter regulations and disease preventive measures particular for areas with high cases. Status of community quarantine declarations is summarized as follows:



DETECT

DETECT entails active screening of those presenting with signs and symptoms of COVID-19 in the community as well as other disease surveillance activities. For this purpose, contact tracing teams have been organized and provided with appropriate training. Summary is as follows:



The overall results of contact tracing are summarized as follows:



Also, part of DETECT strategy is the enhancement of the COVID-19 testing capacities of the country. For this purpose, testing laboratories are setup and provided with appropriate licensing. The summary is as follows:

213	49
Licensed RT-PCR and GeneXpert Laboratories	Laboratories with Ongoing Licensing Applications

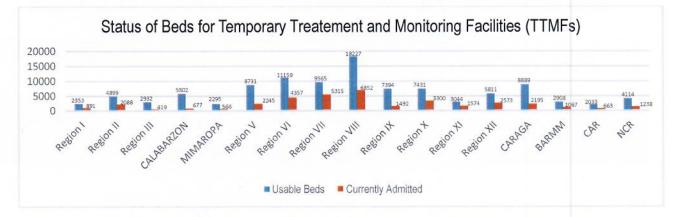
	TOTAL	NEW
TESTS CONDUCTED	7,819,749	+33,656
UNIQUE INDIVIDUALS TESTED	7,373,093	+31,024
POSITIVITY RATE	8.0	1%
BACKLOGS	9)

To aid in the testing efforts, Mega Swabbing Sites have been established. The outputs of the Mega Swabbing Sites are as follows:

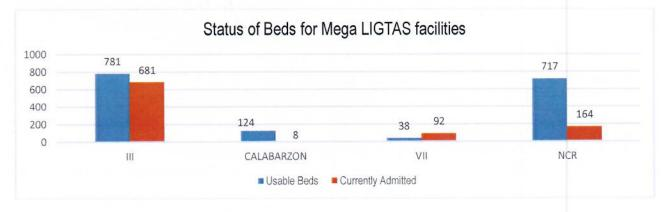
	TOTAL	NEW
ACT MOBILE TEAM	176,177	-
MOA ARENA	168,809	I -
ENDERUN TENT	157,360	1-
PHILIPPINE SPORTS ARENA	203,150	1-

ISOLATE

Isolate involves implementation of measures to separate those identified as exposed and confirmed cases and provide medical interventions to further prevent the spread of the disease. This strategy involves setting up of Temporary Treatment and Monitoring Facilities (TTMFs). The summary of TTMFs established is as follows:

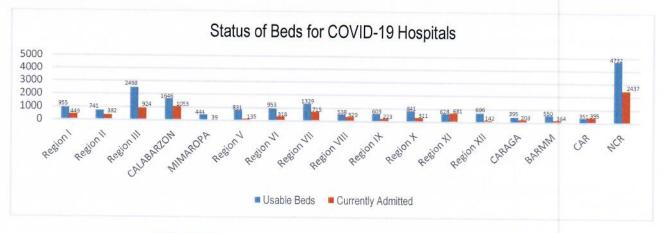


Aside from the TTMFs, Mega LIGTAS facilities have also been established. The summary of occupancies for the Mega LIGTAS facilities is as follows:



TREAT

For the TREAT strategy, One Hospital Command has been established to facilitate centralized referral system. Further, wards, isolation and intensive care units are in operation to provide treatment services for COVID-19 positives. The occupancy rate for all beds dedicated to COVID-19 (Ward, Isolation, Intensive Care) among reporting hospitals is summarized as follows.



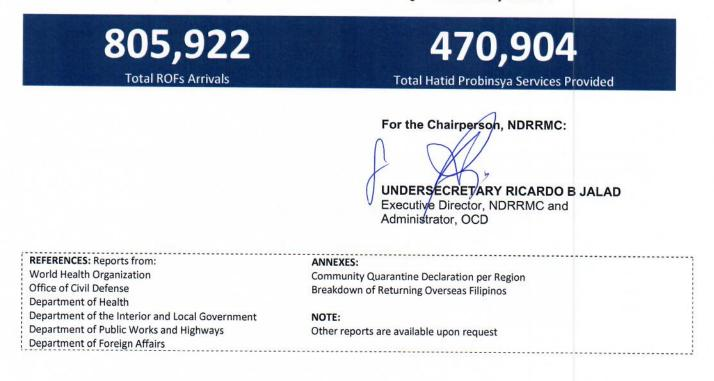
PROCUREMENT AND DONATIONS

In terms of resources, the following is the summary of total domestic donations, international donations received by the Philippine government as well as the total procured personal protective equipment (PPE) distributed.



MANAGEMENT OF RETURNING OVERSEAS FILIPINOS

Returning Overseas Filipinos are provided with assistance by facilitating their arrival from different points of origin abroad until their return to their respective homes, and attend to their medical and social needs, in order to give them comfort, ensure their safety, and prevent the spread of COVID-19. The following is the summary of ROFs



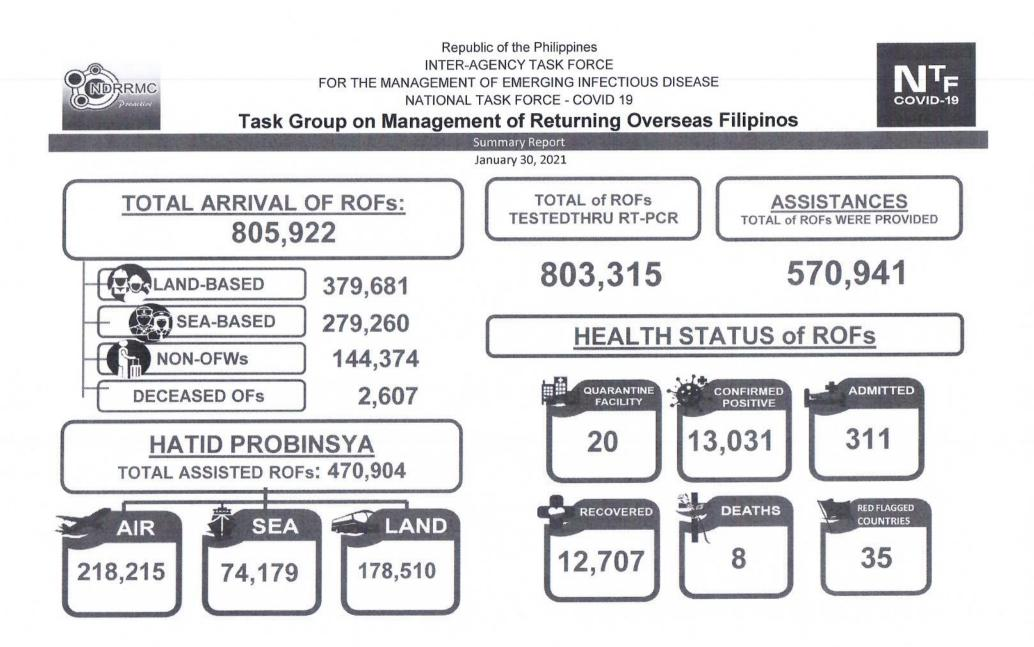
Community Quarantine Declaration per LGU As of 30 January 2021

PROVINCE/ CHARTERED CITY / MUNICIPALITY	COMMUNITY QUARANTINE DECLARATION (ECQ, MECQ, GCQ, MGCQ)	EFFECTIVITY DATE
NCR		
Caloocan	GCQ	01-28 February 2021
Malabon	GCQ	01-28 February 2021
Navotas	GCQ	01-28 February 2021
Valenzuela	GCQ	01-28 February 2021
Pasig	GCQ	01-28 February 2021
Pateros	GCQ	01-28 February 2021
Marikina	GCQ	01-28 February 2021
Taguig	GCQ	01-28 February 2021
Quezon City	GCQ	01-28 February 2021
Manila	GCQ	01-28 February 2021
Makati	GCQ	01-28 February 2021
Mandaluyong	GCQ	01-28 February 2021
San Juan	GCQ	01-28 February 2021
Muntinlupa	GCQ	01-28 February 2021
Paranaque	GCQ	01-28 February 2021
Las Pinas	GCQ	01-28 February 2021
Pasay	GCQ	01-28 February 2021
CAR		
Abra	GCQ	01-28 February 2021
Арауао	GCQ	01-28 February 2021
Benguet	GCQ	01-28 February 2021
lfugao	GCQ	01-28 February 2021
Kalinga	GCQ	01-28 February 2021
Mt. Province	GCQ	01-28 February 2021
Baguio City	GCQ	01-28 February 2021
Region I		
La Union	MGCQ	01-28 February 2021
Pangasinan	MGCQ	01-28 February 2021
lloco Sur	MGCQ	01-28 February 2021
llocos Norte	MGCQ	01-28 February 2021
Dagupan City	MGCQ	01-28 February 2021
Region II	MCCQ	
Batanes	MGCQ	01-28 February 2021
Cagayan	MGCQ	01-28 February 2021
Isabela	MGCQ	01-28 February 2021
Santiago City	MGCQ	01-28 February 2021
Quirino	MGCQ	01-28 February 2021
Nueva Vizcaya	MGCQ	
-		01-28 February 2021
Region III	MCCO	01 28 Echryony 2021
Aurora	MGCQ	01-28 February 2021
Bataan	MGCQ	01-28 February 2021
Bulacan	MGCQ	01-28 February 2021
Nueva Ecija	MGCQ	01-28 February 2021

Pampanga	MGCQ	01-28 February 2021
Tarlac	MGCQ	01-28 February 2021
Zambales	MGCQ	01-28 February 2021
Angeles City	MGCQ	01-28 February 2021
Olongapo City	MGCQ	01-28 February 2021
CALABARZON	MOCQ	
Cavite	MGCQ	01-28 February 2021
Laguna	MGCQ	01-28 February 2021
Batangas	GCQ	01-28 February 2021
Rizal	MGCQ	01-28 February 2021
Quezon	MGCQ	01-28 February 2021
Lucena City	MGCQ	01-28 February 2021
MIMAROPA	MGCQ	01-26 February 2021
Oriental Mindoro	MGCQ	01-28 February 2021
Occidental Mindoro	MGCQ	01-28 February 2021
Marinduque	MGCQ	01-28 February 2021
Rombion	MGCQ	01-28 February 2021 01-28 February 2021
Palawan	MGCQ	01-28 February 2021 01-28 February 2021
Puerto Princesa City	MGCQ	
	MGCQ	01-28 February 2021
Region V Albay	MGCQ	01-28 February 2021
Camarines Norte	MGCQ	01-28 February 2021
	MGCQ	
Camarines Sur		01-28 February 2021
Naga City	MGCQ	01-28 February 2021
Catanduanes	MGCQ	01-28 February 2021
Masbate	MGCQ	01-28 February 2021
Sosorgon	MGCQ	01-28 February 2021
Region VI Aklan	MCCO	01.29 Estructure 2021
	MGCQ	01-28 February 2021
Antique	MGCQ	01-28 February 2021
Capiz	MGCQ	01-28 February 2021
Guimaras	MGCQ	01-28 February 2021
lloilo	MGCQ	01-28 February 2021
lloilo City	MGCQ	01-28 February 2021
Negros Occidental	MGCQ	01-28 February 2021
Bacolod City	MGCQ	01-28 February 2021
Region VII	MCCO	01.29 Estructure 2021
Bohol	MGCQ	01-28 February 2021
Cebu	MGCQ	01-28 February 2021
Cebu City	MGCQ	01-28 February 2021
Lapulapu City	MGCQ	01-28 February 2021
Mandaue City	MGCQ	01-28 February 2021
Negros Oriental	MGCQ	01-28 February 2021
Siquijor	MGCQ	01-28 February 2021
Region VIII	1000	
Leyte	MGCQ	01-28 February 2021
Tacloban City	GCQ	01-28 February 2021
Southern Leyte	MGCQ	01-28 February 2021
Biliran	MGCQ	01-28 February 2021
Samar	MGCQ	01-28 February 2021
Eastern Samar	MGCQ	01-28 February 2021
Northern Samar	MGCQ	01-28 February 2021

Ormoc City	MGCQ	01-28 February 2021
Region IX		
Zamboanga Del Norte	MGCQ	01-28 February 2021
Zamboanga Del Sur	MGCQ	01-28 February 2021
Zamboanga Sibugay	MGCQ	01-28 February 2021
Zamboanga City	MGCQ	01-28 February 2021
Isabela City	MGCQ	01-31 January 2021
Region X		
Bukidnon	MGCQ	01-28 February 2021
Camiguin	MGCQ	01-28 February 2021
Lanao del Norte	MGCQ	01-28 February 2021
	GCQ	01-28 February 2021
Misamis Occidental	MGCQ	01-28 February 2021
Misamis Oriental	MGCQ	01-28 February 2021
Cagayan de Oro City	MGCQ	01-28 February 2021
Region XI		
Davao del Norte	GCQ	01-28 February 2021
Davao del Sur	MGCQ	01-28 February 2021
Davao City	GCQ	01-28 February 2021
Davao de Oro	MGCQ	01-28 February 2021
Davao Occidental	MGCQ	01-28 February 2021
Davao Oriental	MGCQ	01-28 February 2021
Region XII		
North Cotabato	MGCQ	01-28 February 2021
Sarangani	MGCQ	01-28 February 2021
South Cotabato	MGCQ	01-28 February 2021
Sultan Kudarat	MGCQ	01-28 February 2021
General Santos City	MGCQ	01-28 February 2021
CARAGA		
Agusan del Norte	MGCQ	01-28 February 2021
Butuan City	MGCQ	01-28 February 2021
Agusan del Sur	MGCQ	01-28 February 2021
Surigao del Norte	MGCQ	01-28 February 2021
Surigao del Sur	MGCQ	01-28 February 2021
Dinagat Islands	MGCQ	01-28 February 2021
BARMM		
Maguindanao	MGCQ	01-28 February 2021
Cotabato City	MGCQ	01-28 February 2021
Lanao del Sur	GCQ	01-28 February 2021
Basilan	MGCQ	01-28 February 2021
Sulu	MGCQ	01-28 February 2021
Tawi-Tawi	MGCQ	01-28 February 2021
Sources: Memo from the Executive Secretary on Com		

Sources: Memo from the Executive Secretary on Community Quarantine Classification dated 29 January 2021





Republic of the Philippines INTER-AGENCY TASK FORCE FOR THE MANAGEMENT OF EMERGING INFECTIOUS DISEASE NATIONAL TASK FORCE COVID19



Task Group on Management of Returning Overseas Filipinos

TG-MROF Daily Operational Report as of 30 January 2021

ARRIVALS

					1	AIRPORTS		CAN STREET				-
ROFs			N				CLARK IN	TL. AIRPORT[1]		CEBU INTL	GRAND TOTA	
	T1(23 Apr 2020-28 Jan 2021) T2(23 Apr 2020-28 Jan 2021) T3 (08 July 2020-28 Jan 2021) (05 J		(05 Jun	e 2020 -28 Jan 2021)	(28 June 2020 -28 Jan 2021)			513				
	Now	Cumulative	Now	Cumulative	Now	Cumulative	Now	Cumulative	Now	Cumulative	Now	Cumulative
SUBTOTAL	305	192,374	734	267,877	573	184,276	-	65,869		42,259	1,639	805,922
OFWs	276	164,244	657	201,055	458	151,832	0	59,667		31,483	1,414	658,941
Land-Based	248	106,655	601	143,455	269	84,477	-	34,636		10,458	1,118	379,681
Sea-Based	28	57,589	56	57,600	189	67,355		25,031		21,025	296	279,260
NON-OFWs	29	28,130	77	66,822	115	32,444	-	6,202		10,776	221	144,374
Deceased OFs[3]			4	2,607							4	2,607
				-			SEAPO	RTS				

ROFs	MAN	ILA[2]	c	EBU[2]	5	SUBIC[2]	BA	TAAN		VI-TAWI / BOANGA[2]	DAY	/AO[2]
	Now	Cumulative	Now	Cumulative								
SUBTOTAL	14	47,412	-	119	-	438	9	697	-	1986	*	8
OFWs	14	47,412	-	119	-	438	9	697	-	1986	-	8
Sea-Based	14	47,412	-	119	•	438	9	697	-	1986	-	8

TESTING

					+	IRPORTS						
ROFs			N				CLA	RK INTL.	MACTAN-	CEBU INTL.	GRAND TO	ROFs <u>Cumulative</u> 803,315 694,76 4,26 9 3,22 43,02
RUFS	Terr	ninal 1	Ter	minal 2	Te	rminal 3	All	AIRPORT[1] AIRPORT[1]		TESTED ROFs		
	Now	Cumulative	Now	Cumulative	Now			Cumulative	Now	Cumulative	Now	Cumulative
SUBTOTAL	305	192,374	734	267,877	573	184,276	(54)	65,869	-	42,259	1,635	803,315
RT-PCR (Viral T	'est)		and the section of							International Sector Sector		
Conducted by PCG	261	169,478	663	208, 162	496	160,335	-	65,869	-	42,259	1,443	694,769
Arranged by LMA	•	2,256	-	2,011	-		-	-	-	-	0	4,267
Arranged by Marikina LGU		20		27	-	44					0	91
Arranged by Pampanga LGU		899	-	1,740		590	-				0	3,229
Conducted by PAGSS / PADL	44	19,721		-	77	23,307	-	-			121	43,028
Conducted by PAL / Detoxicare		-	71	55,937				-	-		71	55,937
		and the state of the					SEAPO	RTS				
ROFs	MAI	NILA[2]	c	EBU _[2]	S		B	ATAAN(2)		-TAWI / DANGA[2]	DAVA	O[2]
	Now	Cumulative	Now	Cumulative	Now	Cumulative	Now	Cumulative	Now	Cumulative	Now	Cumulative
SUBTOTAL	14	47,412	-	119	-	438	9	697	-	1986	0	8
RT-PCR (Viral T	Test)			Statement of the local statement		Construction of the second	and source	A Martin Contraction of the				
Conducted by PCG	14	47,412		119	-	438	9	697	-	1986	0	8

Sources: 1) OSS Report as of 28 January 2021, and 2) BOQ Report No. 254 as of 29 . Note: Figures from previous reports may differ due to data verification process.

QUARANTINE

		ROFs in TR	EATMEN'	AND MONI	TORING	FACILITIES			ROFs in ACCOMMODATI	ON ESTABLISHMENTS (AEs
No. of QFs	Confirme	ed Positive	Adn	nitted	Re	covered		Deaths	No. of AEs	NON-OFWs
20	Now	Cumulative	Now	Total	Now	Cumulative	Now	Cumulative	•	0.40
20	25	13,031	25	311	15	12,707	-	8	2	243



Republic of the Philippines INTER-AGENCY TASK FORCE FOR THE MANAGEMENT OF EMERGING INFECTIOUS DISEASE NATIONAL TASK FORCE COVID19



Task Group on Management of Returning Overseas Filipinos

TG-MROF Daily Report as of 30 January 2021

	Mc	de of Transportati	GRAND TOTAL		
ROFs Assisted	Air (NAIA T2)	Land (PITX)[3]	Sea (N. HARBOR)(2)	GRAND TOTAL	
thru their destination	Cumulative	Cumulative	Cumulative	Cumulative	
	218,215	178,510	74,179	470,904	
lloilo (ILO)	43,921 s	ource: 1) OSS Report as of 23 Jan	wary 2021, 2) DOTR-PCG Report as of	29 January 2021 and 3) One-Stop-Shop	MROF Report as of 17 January 2021
Mactan-Cebu (CEB)	27,213	lote: Figures from previous reports	may differ due data verification process		
Laguindingan (CGY)	28,107				
Davao (DVO)	27,727	ASSIST	ANCE		
Bacolod-Silay (BCD)	18,224				
General Santos (GES)	21,404		KINDS		OFWs
Tacloban (TAC)	14,500		Hatid - Sun	do	269,495
Bohol-Panglao (TAG)	9,970	and the second second	(Free transportation from ports to h	iotel and vice-versa)	205,455
Zamboanga (ZAM)	11,692		OFW Kaling	ga	274,856
Butuan (BXU)	8,646		(Free food and accomodation to stra	nded OFW returnees)	274,000
Dumaguete (DGT)	4,772		Tulong Mari	no	7 102
Puerto Princesa (PPS)	1.971		(Free food packs for locally si	tranded seafarers)	7,123
Legazpi (LGP)	68		Assistance to stranded OFV	Vs in the Regions	
			(Provided with food, accommodatio	n and transportation)	19,467
			() is note in it is a second second		

Source: OWWA Monitoring Reports as of 23 November 2020

Remains of DECEASED OFs

COUNTRY OF REGION			CAUSE OF DEATH	
COUNTRY	NOW	CUMULATIVE		CUMULATIVE
TOTAL	4	2,607		2,607
Saudi Arabia	0	798	COVID-19	347
USA	0	285	NON-COVID-19	2,260
United Arab Emirates	0	142		
Qatar	0	67		
Kuwait	0	51		
Others	4	1.264		

Source: BOQ Report No. 197 re Deceased OFs as of 29 January 2021 Note: Figures from previous reports may differ due data ventication process.


Returning Filipinos from SABAH

Total No of Filipinos From Sabah from Sabah for Transfer (per letter from Sabah dated 09 June 2020)	Total No of Filipinos from Sabah Transferred (as of 01 September 2020)	Remaining No of Filipinos in Sabah for Transfer (as of 01 September) 3,337	
5,300	1,963		
BATCH	DATE OF TRANSFER	TOTAL NO. OF RETURNEES	
First Batch	July 03, 2020	394	
Second Batch	July 28, 2020	390	
Third Batch	August 12,2020	400	
Fourth Batch	August 27, 2020	379	
Fifth Batch	September 23,2020	400	
	Total	1,963	

Source: TG-MROF Secretariat as of 30 September 2020 (5th batch of REFs arrived on 24 September 20 Note: Figures from previous reports may differ due data verification process.

Country	Period	Country	Period	
Australia	Dec. 29,2020- Jan.31,2021	Pakistan	Dec. 29,2020- Jan.31,2021	
Canada		Jamaica		
Denmark		Luxembourg		
France		Oman		
Germany		PR China		
Hongkong		USA	January 2- 31,2021	
Iceland		Singapore	January 8-31, 2021	
Ireland		Brazil		
Israel		Finland		
Italy		India		
Japan		Jordan		
Lebanon		Norway		
Netherlands		Portugal		
South Korea		Austria	January 10-31, 2021	
South Africa		UK	Dec. 22,2020-Jan. 31,2021	
Spain		UAE	January 17-31,2021	
Sweden		Hungary		
Switzerland	1			

Source: Memo from the E.S, OP dated Jan 5, 8, 12 and 15 2021



Republic of the Philippines Inter-Agency Task Force FOR THE MANAGEMENT OF EMERGENCY INFECTIOUS DISEASE NATIONAL TASK FORCE COVID-19

Task Group on Management of Returning Overseas Filipinos

NARRATIVE REPORT 30 January 2021

ACTIONS TAKEN: Management of Returning Overseas Filipinos (MROF)

The Task Group on Management of Returning Overseas Filipinos (TG-MROF) was created by the National Incident Command-National Task Force COVID 19 to solely cater to the medical and social needs of Returning Overseas Filipinos (ROFs). The TG-MROF in coordination with various government agencies, private entities, and other task groups created to respo nse with the prevailing crisis, regional task units, and local government agencies that are task to facilitate the safe return of the ROFs back to their home provinces.

Members: DND, DOTr, DOLE, DILG, DFA, DOT, DSWD, DOH, OCD, OWWA, BOQ, CAAP, MARINA, PCG, PNP and AFP

ARRIVALS: As of 28 January 2021, a total of <u>805,922</u> Returning Overseas Filipinos (ROFs) arrived at the NAIA Terminals 1, 2, and 3, Clark International Airport, Mactan-Cebu International Airport, South Harbor, Subic, Bataan, and Zamboanga Port. Of which, <u>379,681</u> are **land-based** OFWs,218 <u>279,260</u> are **sea-based** OFWs and <u>144,374</u> are **Non-OFWs**.

A total of <u>2,607</u> deceased OFs had arrived in the country from 01 July – 29 January 2021. Of which, <u>345</u> died due to COVID-19.

TESTING: As of 28 January 2021, a total of 803,315 ROFs were tested thru RT-PCR.

QUARANTINE: As of 29 January 2021, a total of <u>13,031</u> ROFs were confirmed positive with COVID-19. Of which,<u>311</u> are admitted at <u>20</u> quarantine facilities,<u>12,707</u> were able to recover and <u>8</u> died.

As of 31 December 2020, a total of <u>243</u> Non-OFWs under quarantine in <u>2</u> Accommodation Establishments (AEs) in Batangas.

DEPARTURES: As of 29 January 2021, TG-MROF was able to assist <u>470, 904</u> ROFs back to their home provinces. Of which,<u>178,510</u> were assisted by land, <u>218,215</u> by air, and <u>74,179</u> by sea.

ASSISTANCE: As of 23 November 2020, a total of **570,941** OFWs were assisted thru OWWA. Of which, **269,495** were assisted through the "Hatid-sundo" Program, **274,856** through the "OFW Kalinga" Program, **7,123** were assisted through the "Tulong Marino" Program and **19,467** assistances to stranded OFWs in the region.

RETURNING FILIPINOS (REFs) from SABAH: As of 23 September 2020, a total of <u>1,963</u> REFs from Sabah arrived in the country and were assisted to go back in their home provinces.

TRAVEL BANNED COUNTRIES: As of 15 January 2021, Philippines bans entry by foreign nationals from <u>35 countries</u> due to concerns over COVID-19 variant.

Prepared by:	Reviewed by
MS. JAMELAN, KAY L JOSE Duty Staff	MR MARVIN T. MANZANO
Approved by:	Officér
- A	ITOR. ALEJANDRO IV, CESO IV
	Head