

REPUBLIC OF THE PHILIPPINES

NATIONAL DISASTER RISK REDUCTION AND MANAGEMENT COUNCIL

National Disaster Risk Reduction and Management Center, Camp Aguinaldo, Quezon City, Philippines

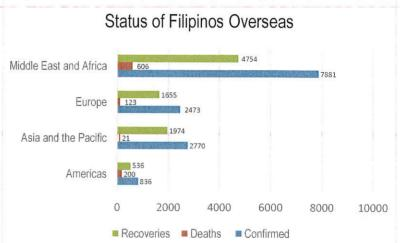
NATIONAL TASK FORCE

CORONAVIRUS DISEASE-2019 SITUATIONAL REPORT NO. 306

Issued on 1200H, 1 February 2021 Report Coverage: 31 January 2021

GLOBAL SITUATION



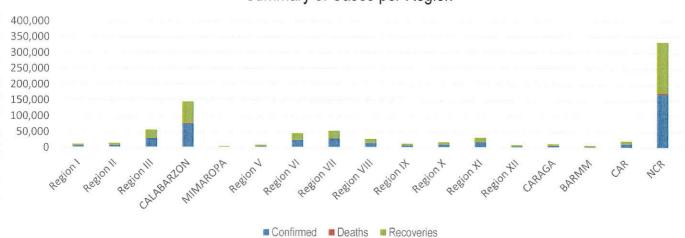


Source: WHO as of 01 February 2021

PHILIPPINE SITUATION

	TOTAL	NEW	REMARKS
TOTAL CASES	527,272	+1,658	
ACTIVE CASES	28,891	+1,046	
DEATHS	10,807	+58	2.05% Case Fatality Rate
Recoveries	487,574	+27	92.5% Case Recovery Rate



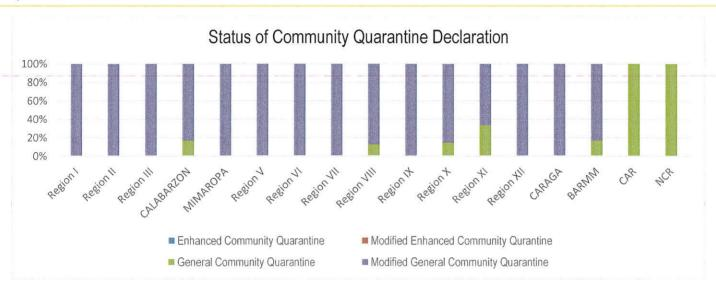


P-D-I-T-R STRATEGY

With reference to the National Action Plan (NAP) for COVID-19, the National Task Force is intensifying efforts to PREVENT the spread of the COVID-19, TEST individuals and communities, ISOLATE those that are identified to be confirmed cases, TREAT and provide with appropriate health care, and REINTEGRATE them back to the community.

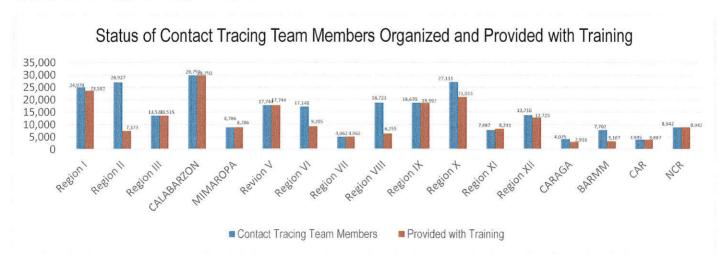
PREVENT

PREVENT enables to change mindsets and behaviors to advocate for a shared responsibility in ensuring compliance to minimum public health standards and protocols and address stigma and division in the communities, workplaces, schools. To implement the PREVENT strategy, community quarantine declarations are made in various localities, enforcing stricter regulations and disease preventive measures particular for areas with high cases. Status of community quarantine declarations is summarized as follows:



DETECT

DETECT entails active screening of those presenting with signs and symptoms of COVID-19 in the community as well as other disease surveillance activities. For this purpose, contact tracing teams have been organized and provided with appropriate training. Summary is as follows:



The overall results of contact tracing are summarized as follows:

1:6
99.48%
Case: Close Contacts Ratio
Contact Tracing Done for All Close
Contacts of Confirmed Cases
Contacts Profiled
Contacts Profiled

Also, part of DETECT strategy is the enhancement of the COVID-19 testing capacities of the country. For this purpose, testing laboratories are setup and provided with appropriate licensing. The summary is as follows:



The overall testing results is summarized as follows:

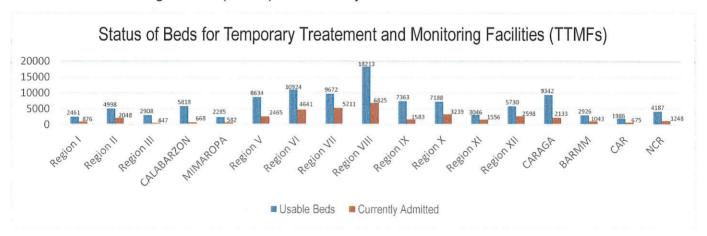
		TOTAL	NEW
İ	TESTS CONDUCTED	7,857,086	+28,236
	UNIQUE INDIVIDUALS TESTED	7,408,783	+26,665
	POSITIVITY RATE	89	%
	BACKLOGS	3	

To aid in the testing efforts, Mega Swabbing Sites have been established. The outputs of the Mega Swabbing Sites are as follows:

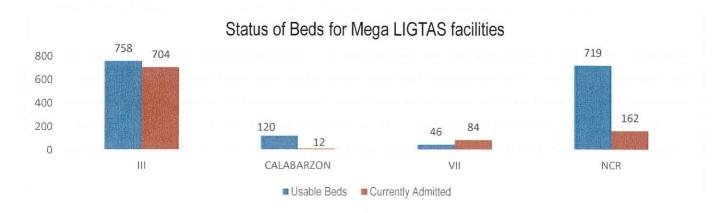
	TOTAL	NEW
ACT MOBILE TEAM	176,177	1-
MOA ARENA	168,809	[-
ENDERUN TENT	157,360	[-
PHILIPPINE SPORTS ARENA	203,150	1-

ISOLATE

Isolate involves implementation of measures to separate those identified as exposed and confirmed cases and provide medical interventions to further prevent the spread of the disease. This strategy involves setting up of Temporary Treatment and Monitoring Facilities (TTMFs). The summary of TTMFs established is as follows:

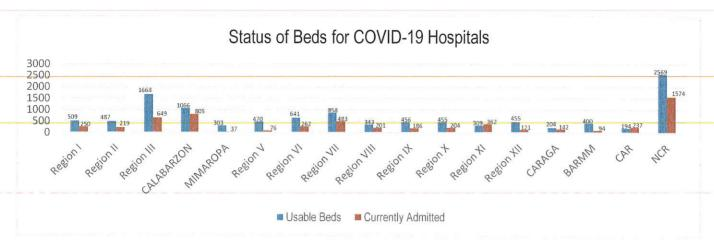


Aside from the TTMFs, Mega LIGTAS facilities have also been established. The summary of occupancies for the Mega LIGTAS facilities is as follows:



TREAT

For the TREAT strategy, One Hospital Command has been established to facilitate centralized referral system. Further, wards, isolation and intensive care units are in operation to provide treatment services for COVID-19 positives. The occupancy rate for all beds dedicated to COVID-19 (Ward, Isolation, Intensive Care) among reporting hospitals is summarized as follows.



PROCUREMENT AND DONATIONS

In terms of resources, the following is the summary of total domestic donations, international donations received by the Philippine government as well as the total procured personal protective equipment (PPE) distributed.

7,431

539

5,602,869

Total Domestic Donations

Total International Donations

Total Procured PPEs Distributed

MANAGEMENT OF RETURNING OVERSEAS FILIPINOS

Returning Overseas Filipinos are provided with assistance by facilitating their arrival from different points of origin abroad until their return to their respective homes, and attend to their medical and social needs, in order to give them comfort, ensure their safety, and prevent the spread of COVID-19. The following is the summary of ROFs

807,584

Total ROFs Arrivals

470,904

Total Hatid Probinsya Services Provided

For the Chairperson, NDRRMC:

UNDERSECKE ARY RICARDO B JALAD

Executive Director, NDRRMC and

Administrator, OCD

REFERENCES: Reports from:

World Health Organization

Office of Civil Defense

Department of Health

Department of the Interior and Local Government

Department of Public Works and Highways

Department of Foreign Affairs

ANNEXES:

Community Quarantine Declaration per Region Breakdown of Returning Overseas Filipinos

NOTE:

Other reports are available upon request

Community Quarantine Declaration per LGU As of 31 January 2021

PROVINCE/ CHARTERED CITY / MUNICIPALITY	COMMUNITY QUARANTINE DECLARATION (ECQ, MECQ, GCQ, MGCQ)	EFFECTIVITY DATE
NCR		
Caloocan	GCQ	01-28 February 2021
Malabon	GCQ	01-28 February 2021
Navotas	GCQ	01-28 February 2021
Valenzuela	GCQ	01-28 February 2021
Pasig	GCQ	01-28 February 2021
Pateros	GCQ	01-28 February 2021
Marikina	GCQ	01-28 February 2021
Taguig	GCQ	01-28 February 2021
Quezon City	GCQ	01-28 February 2021
Manila	GCQ	01-28 February 2021
Makati	GCQ	01-28 February 2021
Mandaluyong	GCQ	01-28 February 2021
San Juan	GCQ	01-28 February 2021
Muntinlupa	GCQ	01-28 February 2021
Paranaque	GCQ	01-28 February 2021
Las Pinas	GCQ	01-28 February 2021
Pasay	GCQ	01-28 February 2021
CAR		
Abra	GCQ	01-28 February 2021
Apayao	GCQ	01-28 February 2021
Benguet	GCQ	01-28 February 2021
Ifugao	GCQ	01-28 February 2021
Kalinga	GCQ	01-28 February 2021
Mt. Province	GCQ	01-28 February 2021
Baguio City	GCQ	01-28 February 2021
Region I		, ,
La Union	MGCQ	01-28 February 2021
Pangasinan	MGCQ	01-28 February 2021
Iloco Sur	MGCQ	01-28 February 2021
llocos Norte	MGCQ	01-28 February 2021
Dagupan City	MGCQ	01-28 February 2021
Region II	234	
Batanes	MGCQ	01-28 February 2021
Cagayan	MGCQ	01-28 February 2021
Isabela	MGCQ	01-28 February 2021
Santiago City	MGCQ	01-28 February 2021
Quirino	MGCQ	01-28 February 2021
Nueva Vizcaya	MGCQ	01-28 February 2021
Region III	MOOQ	01 201 Oblidally 2021
Aurora	MGCQ	01-28 February 2021
Bataan	MGCQ	01-28 February 2021
Bulacan	MGCQ	01-28 February 2021
	<u> </u>	
Nueva Ecija	MGCQ	01-28 February 2021

Pampanga	MGCQ	01-28 February 2021
Tarlac	MGCQ	01-28 February 2021
Zambales	MGCQ	01-28 February 2021
Angeles City	MGCQ	01-28 February 2021
Olongapo City	MGCQ	01-28 February 2021
CALABARZON		
Cavite	MGCQ	01-28 February 2021
Laguna	MGCQ	01-28 February 2021
Batangas	GCQ	01-28 February 2021
Rizal	MGCQ	01-28 February 2021
Quezon	MGCQ	01-28 February 2021
Lucena City	MGCQ	01-28 February 2021
MIMAROPA		
Oriental Mindoro	MGCQ	01-28 February 2021
Occidental Mindoro	MGCQ	01-28 February 2021
Marinduque	MGCQ	01-28 February 2021
Rombion	MGCQ	01-28 February 2021
Palawan	MGCQ	01-28 February 2021
Puerto Princesa City	MGCQ	01-28 February 2021
Region V		
Albay	MGCQ	01-28 February 2021
Camarines Norte	MGCQ	01-28 February 2021
Camarines Sur	MGCQ	01-28 February 2021
Naga City	MGCQ	01-28 February 2021
Catanduanes	MGCQ	01-28 February 2021
Masbate	MGCQ	01-28 February 2021
Sosorgon	MGCQ	01-28 February 2021
Region VI		
Aklan	MGCQ	01-28 February 2021
Antique	MGCQ	01-28 February 2021
Capiz	MGCQ	01-28 February 2021
Guimaras	MGCQ	01-28 February 2021
lloilo	MGCQ	01-28 February 2021
lloilo City	MGCQ	01-28 February 2021
Negros Occidental	MGCQ	01-28 February 2021
Bacolod City	MGCQ	01-28 February 2021
Region VII		
Bohol	MGCQ	01-28 February 2021
Cebu	MGCQ	01-28 February 2021
Cebu City	MGCQ	01-28 February 2021
Lapulapu City	MGCQ	01-28 February 2021
Mandaue City	MGCQ	01-28 February 2021
Negros Oriental	MGCQ	01-28 February 2021
Siquijor	MGCQ	01-28 February 2021
Region VIII		
Leyte	MGCQ	01-28 February 2021
Tacloban City	GCQ	01-28 February 2021
Southern Leyte	MGCQ	01-28 February 2021
Biliran	MGCQ	01-28 February 2021
Samar	MGCQ	01-28 February 2021
Eastern Samar	MGCQ	01-28 February 2021
Northern Samar	MGCQ	01-28 February 2021
-	-	. ,

Ormoc City	MGCQ	01-28 February 2021
Region IX		0. 20. 001001, 2021
Zamboanga Del Norte	MGCQ	01-28 February 2021
Zamboanga Del Sur	MGCQ	01-28 February 2021
Zamboanga Sibugay	MGCQ	01-28 February 2021
Zamboanga City	MGCQ	01-28 February 2021
Isabela City	MGCQ	01-31 January 2021
Region X		01 01 04114411 2021
Bukidnon	MGCQ	01-28 February 2021
Camiguin	MGCQ	01-28 February 2021
Lanao del Norte	MGCQ	01-28 February 2021
lligan City	GCQ	01-28 February 2021
Misamis Occidental	MGCQ	01-28 February 2021
Misamis Oriental	MGCQ	01-28 February 2021
Cagayan de Oro City	MGCQ	01-28 February 2021
Region XI		0. 20. 001001, 2021
Davao del Norte	GCQ	01-28 February 2021
Davao del Sur	MGCQ	01-28 February 2021
Davao City	GCQ	01-28 February 2021
Davao de Oro	MGCQ	01-28 February 2021
Davao Occidental	MGCQ	01-28 February 2021
Davao Oriental	MGCQ	01-28 February 2021
Region XII		j
North Cotabato	MGCQ	01-28 February 2021
Sarangani	MGCQ	01-28 February 2021
South Cotabato	MGCQ	01-28 February 2021
Sultan Kudarat	MGCQ	01-28 February 2021
General Santos City	MGCQ	01-28 February 2021
CARAGA		
Agusan del Norte	MGCQ	01-28 February 2021
Butuan City	MGCQ	01-28 February 2021
Agusan del Sur	MGCQ	01-28 February 2021
Surigao del Norte	MGCQ	01-28 February 2021
Surigao del Sur	MGCQ	01-28 February 2021
Dinagat Islands	MGCQ	01-28 February 2021
BARMM		
Maguindanao	MGCQ	01-28 February 2021
Cotabato City	MGCQ	01-28 February 2021
Lanao del Sur	GCQ	01-28 February 2021
Basilan	MGCQ	01-28 February 2021
Sulu	MGCQ	01-28 February 2021
Tawi-Tawi	MGCQ	01-28 February 2021
Sources: Memo from the Evecutive Secretary on Comp		

Sources: Memo from the Executive Secretary on Community Quarantine Classification dated 29 January 2021



Republic of the Philippines INTER-AGENCY TASK FORCE FOR THE MANAGEMENT OF EMERGING INFECTIOUS DISEASE NATIONAL TASK FORCE - COVID 19



Task Group on Management of Returning Overseas Filipinos


Summary Report

January 31, 2021

TOTAL ARRIVAL OF ROFs: 807,584

LAND-BASED

380,855



279,555

NON-OFWs

144,550

DECEASED OFs

2,624

HATID PROBINSYA

TOTAL ASSISTED ROFs: 470,904

AIR 218,215

74,179

178,510

TOTAL of ROFs TESTEDTHRU RT-PCR

804,960

ASSISTANCES
TOTAL of ROFs WERE PROVIDED

570,941

HEALTH STATUS of ROFs















Republic of the Philippines INTER-AGENCY TASK FORCE FOR THE MANAGEMENT OF EMERGING INFECTIOUS DISEASE NATIONAL TASK FORCE COVID19



Task Group on Management of Returning Overseas Filipinos

TG-MROF Daily Operational Report as of 31 January 2021

ARRIVALS

					-	AIRPORTS						
ROFs			N	AIA(1)			CLARK IN	ITL. AIRPORT[1]		CEBU INTL	GRAND TOTA	
KOIS	T1(23 Apr 2	1020-29 Jan 2021)	T2(23 Apr	2020-29 Jan 2021)	T3 (08 Jul	y 2020 -29 Jan 2021)	(05 Jun	e 2020 -29 Jan 2021)	(28 June 202	0 -29 Jan 2021)	Or inc	13
	Now	Cumulative	Now	Cumulative	Now	Cumulative	Now	Cumulative	Now	Cumulative	Now	Cumulative
SUBTOTAL	268	192,642	764	268,641	613	184,889	-	65,869	-	42,259	1,662	807,584
OFWs	267	164,511	726	201,781	476	152,308	0	59,667		31,483	1,469	660,410
Land-Based	197	106,852	723	144,178	254	84,731	-	34,636		10,458	1,174	380,855
Sea-Based	70	57,659	3	57,603	222	67,577	-	25,031		21,025	295	279,555
NON-OFWs	1	28,131	38	66,860	137	32,581		6,202	-	10,776	176	144,550
Deceased OFs[3]			17	2,624							17	2,624

1							SEAPO	RTS				
ROFs	МА	NILA(2)	c	EBU(Z)	8	SUBIC _[2]	В	ATAAN(Z)	10000000	VI-TAWI / BOANGA[2]	DAY	VAO(z)
	Now	Cumulative	Now	Cumulative	Now	Cumulative	Now	Cumulative	Now	Cumulative	Now	Cumulative
SUBTOTAL	-	47,412		119	-	438	100	697		1986		8
OFWs	-	47,412	-	119		438	-	697		1986		8
Sea-Based	- 10	47,412	2	119	-	438	-	697		1986		8

Sources: 1) OSS Report as of 29 January 2021, 2) BOQ Report No. 255 as of 30 January 2021, and 3) BOQ Report No. 198 re Deceased OFs as of 30 January 2021

TESTING

	V				-	IRPORTS						
			N	AIA[1]			CLA	RK INTL.	MACTAN-	CEBU INTL.	GRAND TO	
ROFs	Terr	ninal 1	Ter	minal 2	Te	rminal 3	AIF	RPORT[1]		PORT(1)	TESTED	ROFs
	Now	Cumulative	Now	Cumulative	Now	Cumulative	Now	Cumulative	Now	Cumulative	Now	Cumulative
SUBTOTAL	268	192,642	764	268,641	613	184,889	- 1	65,869		42,259	1,645	804,960
RT-PCR (Viral 7	Test)											
Conducted by PCG	254	169,732	710	208,872	516	160,851	- 0	65, 869	-	42,259	1,480	696,249
Arranged by LMA		2,256	-	2,011				-		-	0	4,267
Arranged by Marikina LGU		20	-	27		44					0	91
Arranged by Pampanga LGU	6	905	2	1,742	-	590	-				8	3,237
Conducted by PAGSS / PADL	8	19,729		-	97	23,404	-	-		- 8	105	43,133
Conducted by PAL / Detoxicare			52	55, 989	2	2	-		8	-	52	55,989
							SEAPO	RTS				
ROFs	MAI	NILA(2)	С	EBU(2)	s	UBIC(2)	В	ATAAN(2)		-TAWI / DANGA[2]	DAVA	O[2]
	Now	Cumulative	Now	Cumulative	Now	Cumulative	Now	Cumulative	Now	Cumulative	Now	Cumulative
SUBTOTAL		47,412	-	119	-	438	-	697		1986	0	8
RT-PCR (Viral	Test)										time to the second second second	manager and the contract of th
Conducted by PCG	-	47,412	-	119	-	438	-	697	-	1986	0	8

Sources: 1) OSS Report as of 29 January 2021, and 2) BOQ Report No. 255 as of 30 January 2021.

Note: Figures from previous reports may differ due to data verification process.

QUARANTINE

		ROFs in TR	REATMEN	T AND MONI	TORING	FACILITIES			ROFs in ACCOMMODATE	ON ESTABLISHMENTS (AEs)
No. of QFs	Confirm	ed Positive	Adr	nitted	Re	covered		Deaths	No. of AEs	NON-OFWs
20	Now	Cumulative	Now	Total	Now	Cumulative	Now	Cumulative	2	243
20	58	13.089	10	321	13	12,720	-	8	2	243

Sources: 1) BOQ report No. 255 as of 30 January 2021 Note: (Locaton Batangas Canyon Woods and Chateau Royale)
Note: Figures from previous reports may differ due data verification process

NERMO

Republic of the Philippines INTER-AGENCY TASK FORCE FOR THE MANAGEMENT OF EMERGING INFECTIOUS DISEASE NATIONAL TASK FORCE COVID19



Task Group on Management of Returning Overseas Filipinos

TG-MROF Daily Report as of 31 January 2021

	N
-	
ROFs Assisted	Air (NAIA T2)
thru their destination	Cumulative
	218,215
Iloilo (ILO)	43,921
Mactan-Cebu (CEB)	27,213
Laguindingan (CGY)	28,107
Davao (DVO)	27,727
Bacolod-Silay (BCD)	18,224
General Santos (GES)	21,404
Tacloban (TAC)	14,500
Bohol-Panglao (TAG)	9,970
Zamboanga (ZAM)	11,692
Butuan (BXU)	8,646
Dumaguete (DGT)	4,772
Puerto Princesa (PPS)	1,971
Legazpi (LGP)	68

Mc	de of Transportati	ion	GRAND TOTAL
	Land (PITX)[3]	Sea (N. HARBOR)[2]	GRAND TOTAL
	Cumulative	Cumulative	Cumulative
15	178,510	74,179	470,904

KINDS	OFWs	
Hatid - Sundo	269,495	
(Free transportation from ports to hotel and vice-versa)	209,495	
OFW Kalinga	274.856	
(Free food and accomodation to stranded OFW returnees)	274,000	
Tulong Marino	7,123	
(Free food packs for locally stranded seafarers)	7,120	
Assistance to stranded OFWs in the Regions	40.407	
(Provided with food, accommodation and transportation)	19,467	

Source: OWWA Monitoring Reports as of 23 November 2020

Remains of DECEASED OFs

COU	NTRY OF REGIO	N	CAUSE OF	DEATH
COUNTRY	NOW	CUMULATIVE		CUMULATIVE
TOTAL	17	2,624		2,624
Saudi Arabia	0	798	COVID-19	347
USA	0	285	NON-COVID-19	2,277
United Arab Emirates	0	142		
Qatar	0	67		
Kuwait	0	51		
Others	17	1,281	Pod Florand Co	

Others 17 Source: BOQ Report No. 198 re Deceased OFs as of 30 January 2021 Note: Figures from previous reports may offer due data verification process. Returning Filipinos from SABAH

Total No of Filipinos From Sabah from Sabah for Transfer (per letter from Sabah dated 09 June 2020)	Total No of Filipinos from Sabah Transferred (as of 01 September 2020)	Remaining No of Filipinos in Sabah for Transfer (as of 01 September)
5,300	1,963	3,337
BATCH	DATE OF TRANSFER	TOTAL NO. OF RETURNEES
First Batch	July 03, 2020	394
Second Batch	July 28, 2020	390
Third Batch	August 12,2020	400
Fourth Batch	August 27, 2020	379
Fifth Batch	September 23,2020	400
	Total	1,963

Source: TG-MROF Secretariat as of 30 September 2020 (5th batch of REFs arrived on 24 September 2020)
Note: Figures from previous reports may differ due data verification process.

Red Flagged Countries

Country	Period	Country	Period
Australia]	Pakistan	
Canada		Jamaica	
Denmark		Luxembourg	Dec. 29,2020- Jan.31,2021
France		Oman	
Germany		PR China	
Hongkong		USA	January 2- 31,2021
Iceland		Singapore	
Ireland		Brazil	
Israel		Finland	
Italy		India	January 8-31, 2021
Japan	1	Jordan	
Lebanon		Norway	
Netherlands		Portugal	
South Korea		Austria	January 10-31, 2021
South Africa		UK	Dec. 22,2020-Jan. 31,2021
Spain		UAE	January 17-31,2021
Sweden		Hungary	January 17-31,2021
Switzerland	7		

Source: Memo from the E.S. OP dated Jan 5, 8,12 and 15 2021

Prepared by:

Reviewed by:

Approved by:

MS. JAMEL

MR. MARVIN T MANZANO Officer

(SGD)DIR. BERNARDO RAFAELITO R ALEJANDRO IV, CESO IV

Republic of the Philippines Inter-Agency Task Force FOR THE MANAGEMENT OF EMERGENCY INFECTIOUS DISEASE NATIONAL TASK FORCE COVID-19

Task Group on Management of Returning Overseas Filipinos

NARRATIVE REPORT 31 January 2021

ACTIONS TAKEN: Management of Returning Overseas Filipinos (MROF)

The Task Group on Management of Returning Overseas Filipinos (TG-MROF) was created by the National Incident Command-National Task Force COVID 19 to solely cater to the medical and social needs of Returning Overseas Filipinos (ROFs). The TG-MROF in coordination with various government agencies, private entities, and other task groups created to response with the prevailing crisis, regional task units, and local government agencies that are task to facilitate the safe return of the ROFs back to their home provinces.

Members: DND, DOTr, DOLE, DILG, DFA, DOT, DSWD, DOH, OCD, OWWA, BOQ, CAAP, MARINA, PCG, PNP and AFP

ARRIVALS: As of 29 January 2021, a total of <u>807,584</u> Returning Overseas Filipinos (ROFs) arrived at the NAIA Terminals 1, 2, and 3, Clark International Airport, Mactan-Cebu International Airport, South Harbor, Subic, Bataan, and Zamboanga Port. Of which, <u>380,855</u> are land-based OFWs,218 <u>279,555</u> are sea-based OFWs and <u>144,550</u> are Non-OFWs.

A total of <u>2,624</u> deceased OFs had arrived in the country from 01 July – 30 January 2021. Of which, <u>345</u> died due to COVID-19.

TESTING: As of 29 January 2021, a total of 804,960 ROFs were tested thru RT-PCR.

QUARANTINE: As of 29 January 2021, a total of <u>13,089</u> ROFs were confirmed positive with COVID-19. Of which, <u>321</u> are admitted at <u>20</u> quarantine facilities, <u>12,720</u> were able to recover and <u>8</u> died.

As of 31 December 2020, a total of $\underline{243}$ Non-OFWs under quarantine in $\underline{2}$ Accommodation Establishments (AEs) in Batangas.

DEPARTURES: As of 29 January 2021, TG-MROF was able to assist <u>470, 904</u> ROFs back to their home provinces. Of which, <u>178,510</u> were assisted by land, <u>218,215</u> by air, and <u>74,179</u> by sea.

ASSISTANCE: As of 23 November 2020, a total of <u>570,941</u> OFWs were assisted thru OWWA. Of which, <u>269,495</u> were assisted through the "Hatid-sundo" Program, <u>274,856</u> through the "OFW Kalinga" Program, <u>7,123</u> were assisted through the "Tulong Marino" Program and <u>19,467</u> assistances to stranded OFWs in the region.

RETURNING FILIPINOS (REFs) from SABAH: As of 23 September 2020, a total of <u>1,963</u> REFs from Sabah arrived in the country and were assisted to go back in their home provinces.

TRAVEL BANNED COUNTRIES: As of 15 January 2021, Philippines bans entry by foreign nationals from <u>35 countries</u> due to concerns over COVID-19 variant.

Prepared by:

MS. JAMELAH KAY L JOSE

Duty Staff

Reviewed by:

MR MARVIN T. MANZANO

Officer

Approved by:

(SGD) DIR. BERNARDO RAFAELITO R. ALEJANDRO IV, CESO IV Head