

REPUBLIC OF THE PHILIPPINES

NATIONAL DISASTER RISK REDUCTION AND MANAGEMENT COUNCIL

National Disaster Risk Reduction and Management Center, Camp Aguinaldo, Quezon City, Philippines

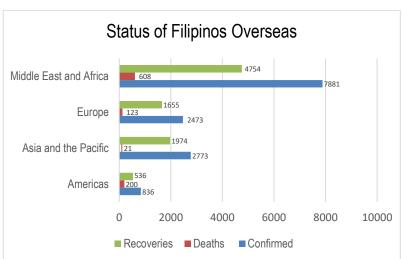
NATIONAL TASK FORCE

CORONAVIRUS DISEASE-2019 SITUATIONAL REPORT NO. 307

Issued on 1200H, 02 February 2021 Report Coverage: 01 February 2021

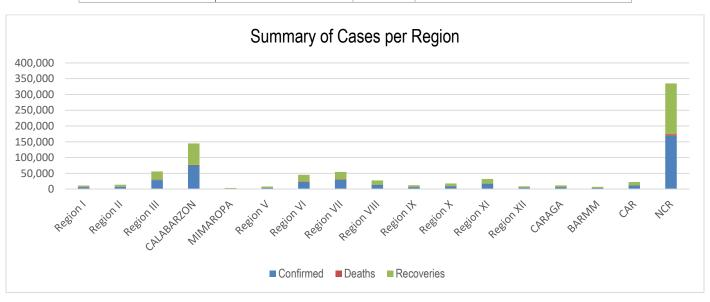
GLOBAL SITUATION





PHILIPPINE SITUATION

	TOTAL	NEW	REMARKS
TOTAL CASES	528,853	+1,583	
ACTIVE CASES	30,368	+997	
DEATHS	10,874	+67	2.06% Case Fatality Rate
RECOVERIES	487,611	+39	92.2% Case Recovery Rate

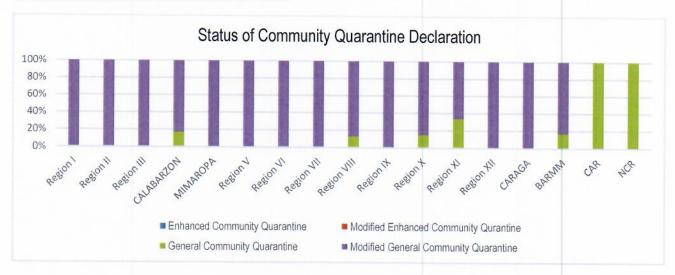


P-D-I-T-R STRATEGY

With reference to the National Action Plan (NAP) for COVID-19, the National Task Force is intensifying efforts to PREVENT the spread of the COVID-19, TEST individuals and communities, ISOLATE those that are identified to be confirmed cases, TREAT and provide with appropriate health care, and REINTEGRATE them back to the community.

PREVENT

PREVENT enables to change mindsets and behaviors to advocate for a shared responsibility in ensuring compliance to minimum public health standards and protocols and address stigma and division in the communities, workplaces, schools. To implement the PREVENT strategy, community quarantine declarations are made in various localities, enforcing stricter regulations and disease preventive measures particular for areas with high cases. Status of community quarantine declarations is summarized as follows:



DETECT

DETECT entails active screening of those presenting with signs and symptoms of COVID-19 in the community as well as other disease surveillance activities. For this purpose, contact tracing teams have been organized and provided with appropriate training. Summary is as follows:



The overall results of contact tracing are summarized as follows:

2,198,335

Case: Close Contacts Ratio

Contact Tracing Done for All Close Contacts of Confirmed Cases

Contacts Profiled

Also, part of DETECT strategy is the enhancement of the COVID-19 testing capacities of the country. For this purpose, testing laboratories are setup and provided with appropriate licensing. The summary is as follows:



The overall testing results is summarized as follows:

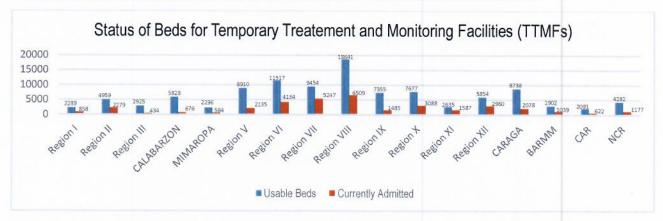
	TOTAL	NEW
TESTS CONDUCTED	7,884,027	+25,397
UNIQUE INDIVIDUALS TESTED	7,434,190	+23,688
POSITIVITY RATE	7.9	9%
BACKLOGS	5	•

To aid in the testing efforts, Mega Swabbing Sites have been established. The outputs of the Mega Swabbing Sites are as follows:

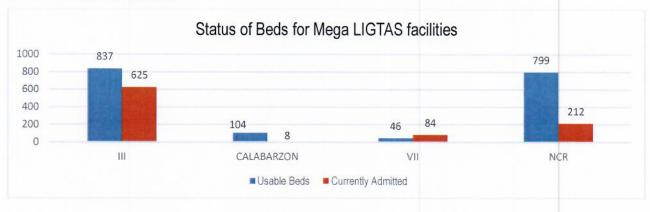
	TOTAL	NEW (As of 29 January 2021)
ACT MOBILE TEAM	181,412	+702
MOA ARENA	179,529	+1,152
ENDERUN TENT	160,222	+371
PHILIPPINE SPORTS ARENA	233,757	+2,756

ISOLATE

Isolate involves implementation of measures to separate those identified as exposed and confirmed cases and provide medical interventions to further prevent the spread of the disease. This strategy involves setting up of Temporary Treatment and Monitoring Facilities (TTMFs). The summary of TTMFs established is as follows:

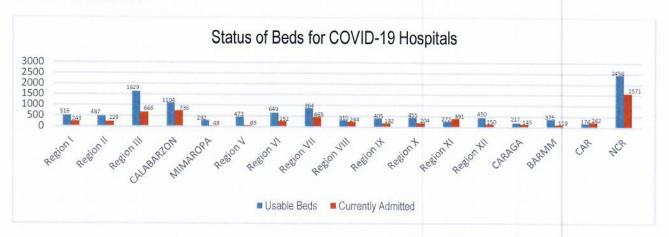


Aside from the TTMFs, Mega LIGTAS facilities have also been established. The summary of occupancies for the Mega LIGTAS facilities is as follows:



TREAT

For the TREAT strategy, One Hospital Command has been established to facilitate centralized referral system. Further, wards, isolation and intensive care units are in operation to provide treatment services for COVID-19 positives. The occupancy rate for all beds dedicated to COVID-19 (Ward, Isolation, Intensive Care) among reporting hospitals is summarized as follows.



PROCUREMENT AND DONATIONS

In terms of resources, the following is the summary of total domestic donations, international donations received by the Philippine government as well as the total procured personal protective equipment (PPE) distributed.

7,562

656

5,570,509

Total Domestic Donations

Total International Donations

Total Procured PPEs Distributed

MANAGEMENT OF RETURNING OVERSEAS FILIPINOS

Returning Overseas Filipinos are provided with assistance by facilitating their arrival from different points of origin abroad until their return to their respective homes, and attend to their medical and social needs, in order to give them comfort, ensure their safety, and prevent the spread of COVID-19. The following is the summary of ROFs

810,787

Total ROFs Arrivals

476,751

Total Hatid Probinsya Services Provided

For the Chairperson, NDRRMC:

UNDERSECRETARY RICARDO B JALAD

Executive Director, NDRRMC and

Administrator, OCD

REFERENCES: Reports from:

World Health Organization

Office of Civil Defense

Department of Health

Department of the Interior and Local Government

Department of Public Works and Highways

Department of Foreign Affairs

ANNEXES:

Community Quarantine Declaration per Region Breakdown of Returning Overseas Filipinos

NOTE:

Other reports are available upon request

Community Quarantine Declaration per LGU As of 01 February 2021

PROVINCE/ CHARTERED CITY MUNICIPALITY	COMMUNITY QUARANTINE DECLARATION (ECQ, MECQ, GCQ, MGCQ)	EFFECTIVITY DATE
NCR		
Calooca	n GCQ	01-28 February 2021
Malabo		01-28 February 2021
Navota	s GCQ	01-28 February 2021
Valenzuei	a GCQ	01-28 February 2021
Pasi	g GCQ	01-28 February 2021
Patero	s GCQ	01-28 February 2021
Marikin	a GCQ	01-28 February 2021
Tagui	g GCQ	01-28 February 2021
Quezon Cit	y GCQ	01-28 February 2021
Manii	a GCQ	01-28 February 2021
Maka	ti GCQ	01-28 February 2021
Mandaluyon	g GCQ	01-28 February 2021
San Jua	n GCQ	01-28 February 2021
Muntinlup	a GCQ	01-28 February 2021
Paranaqu	e GCQ	01-28 February 2021
Las Pina	s GCQ	01-28 February 2021
Pasa	y GCQ	01-28 February 2021
CAR		·
Abra	GCQ	01-28 February 2021
Apayao	GCQ	01-28 February 2021
Benguet	GCQ	01-28 February 2021
Ifugao	GCQ	01-28 February 2021
Kalinga	GCQ	01-28 February 2021
Mt. Province	GCQ	01-28 February 2021
Baguio Cit		01-28 February 2021
Region I	,	01 201 oblidary 2021
La Union	MGCQ	01-28 February 2021
Pangasinan	MGCQ	01-28 February 2021
lloco Sur	MGCQ	01-28 February 2021
llocos Norte	MGCQ	01-28 February 2021
Dagupan Cit	I I	
•	y MGCQ	01-28 February 2021
Region II	MOOO	04.00 Faharram 2004
Batanes	MGCQ	01-28 February 2021
Cagayan	MGCQ	01-28 February 2021
Isabela	MGCQ	01-28 February 2021
Santiago Cit		01-28 February 2021
Quirino	MGCQ	01-28 February 2021
Nueva Vizcaya	MGCQ	01-28 February 2021
Region III		
Aurora	MGCQ	01-28 February 2021
Bataan	MGCQ	01-28 February 2021
Bulacan	MGCQ	01-28 February 2021
Nueva Ecija	MGCQ	01-28 February 2021

Pampanga	MGCQ	01-28 February 2021
Tarlac	MGCQ	01-28 February 2021
Zambales	MGCQ	01-28 February 2021
Angeles City	MGCQ	01-28 February 2021
Olongapo City	MGCQ	01-28 February 2021
CALABARZON		
Cavite	MGCQ	01-28 February 2021
Laguna	MGCQ	01-28 February 2021
Batangas	GCQ	01-28 February 2021
Rizal	MGCQ	01-28 February 2021
Quezon	MGCQ	01-28 February 2021
Lucena City	MGCQ	01-28 February 2021
MIMAROPA		•
Oriental Mindoro	MGCQ	01-28 February 2021
Occidental Mindoro	MGCQ	01-28 February 2021
Marinduque	MGCQ	01-28 February 2021
Rombion	MGCQ	01-28 February 2021
Palawan	MGCQ	01-28 February 2021
Puerto Princesa City	MGCQ	01-28 February 2021
Region V		
Albay	MGCQ	01-28 February 2021
Camarines Norte	MGCQ	01-28 February 2021
Camarines Sur	MGCQ	01-28 February 2021
Naga City	MGCQ	01-28 February 2021
Catanduanes	MGCQ	01-28 February 2021
Masbate	MGCQ	01-28 February 2021
Sosorgon	MGCQ	01-28 February 2021
Region VI		
Aklan	MGCQ	01-28 February 2021
Antique	MGCQ	01-28 February 2021
Capiz	MGCQ	01-28 February 2021
Guimaras	MGCQ	01-28 February 2021
lloilo	MGCQ	01-28 February 2021
lloilo City	MGCQ	01-28 February 2021
Negros Occidental	MGCQ	01-28 February 2021
Bacolod City	MGCQ	01-28 February 2021
Region VII		
Bohol	MGCQ	01-28 February 2021
Cebu	MGCQ	01-28 February 2021
Cebu City	MGCQ	01-28 February 2021
Lapulapu City	MGCQ	01-28 February 2021
Mandaue City	MGCQ	01-28 February 2021
Negros Oriental	MGCQ	01-28 February 2021
Siquijor	MGCQ	01-28 February 2021
Region VIII		
Leyte	MGCQ	01-28 February 2021
Tacloban City	GCQ	01-28 February 2021
Southern Leyte	MGCQ	01-28 February 2021
Biliran	MGCQ	01-28 February 2021
Samar	MGCQ	01-28 February 2021
Eastern Samar	MGCQ	01-28 February 2021
Northern Samar	MGCQ	01-28 February 2021
		· · · · · · · · · · · · · · · · · · ·

Ormoc City	MGCQ	01-28 February 2021
Region IX		
Zamboanga Del Norte	MGCQ	01-28 February 2021
Zamboanga Del Sur	MGCQ	01-28 February 2021
Zamboanga Sibugay	MGCQ	01-28 February 2021
Zamboanga City	MGCQ	01-28 February 2021
Region X		
Bukidnon	MGCQ	01-28 February 2021
Camiguin	MGCQ	01-28 February 2021
Lanao del Norte	MGCQ	01-28 February 2021
lligan City	GCQ	01-28 February 2021
Misamis Occidental	MGCQ	01-28 February 2021
Misamis Oriental	MGCQ	01-28 February 2021
Cagayan de Oro City	MGCQ	01-28 February 2021
Region XI		
Davao del Norte	GCQ	01-28 February 2021
Davao del Sur	MGCQ	01-28 February 2021
Davao City	GCQ	01-28 February 2021
Davao de Oro	MGCQ	01-28 February 2021
Davao Occidental	MGCQ	01-28 February 2021
Davao Oriental	MGCQ	01-28 February 2021
Region XII		
North Cotabato	MGCQ	01-28 February 2021
Sarangani	MGCQ	01-28 February 2021
South Cotabato	MGCQ	01-28 February 2021
Sultan Kudarat	MGCQ	01-28 February 2021
General Santos City	MGCQ	01-28 February 2021
CARAGA		
Agusan del Norte	MGCQ	01-28 February 2021
Butuan City	MGCQ	01-28 February 2021
Agusan del Sur	MGCQ	01-28 February 2021
Surigao del Norte	MGCQ	01-28 February 2021
Surigao del Sur	MGCQ	01-28 February 2021
Dinagat Islands	MGCQ	01-28 February 2021
BARMM	1/000	04.00 5 1
Maguindanao	MGCQ	01-28 February 2021
Cotabato City	MGCQ	01-28 February 2021
Lanao del Sur	GCQ	01-28 February 2021
Basilan	MGCQ	01-28 February 2021
Sulu	MGCQ	01-28 February 2021
Tawi-Tawi	MGCQ	01-28 February 2021

Sources: Memo from the Executive Secretary on Community Quarantine Classification dated 29 January 2021



Republic of the Philippines INTER-AGENCY TASK FORCE FOR THE MANAGEMENT OF EMERGING INFECTIOUS DISEASE NATIONAL TASK FORCE - COVID 19



Task Group on Management of Returning Overseas Filipinos


Summary Report

February 1, 2021

TOTAL ARRIVAL OF ROFs: 810,787

LAND-BASED

382,507



280,662

NON-OFWs

144,978

DECEASED OFs

2,640

HATID PROBINSYA

TOTAL ASSISTED ROFs: 476,751

AIR 224,062 SEA

74,179

LAND

178,510

TOTAL of ROFs **TESTEDTHRU RT-PCR**

808,147

ASSISTANCES TOTAL of ROFs WERE PROVIDED

570,941

HEALTH STATUS of ROFs













Republic of the Philippines INTER-AGENCY TASK FORCE FOR THE MANAGEMENT OF EMERGING INFECTIOUS DISEASE NATIONAL TASK FORCE COVID19



Task Group on Management of Returning Overseas Filipinos

TG-MROF Daily Operational Report as of 1 February 2021

ADDIN/ALG

						AIRPORTS						
ROFs			N	AIA[1]			CLARK IN	ITL. AIRPORT[1]		CEBU INTL PORT(1)	GRAND TOTA	
100,000,000	T1(23 Apr 2	020-30 Jan 2021)	T2(23 Apr	2020-30 Jan 2021)	T3 (08 Jul.	y 2020 -30 Jan 2021)	(05 Jun	e 2020 -30 Jan 2021)	(28 June 202	0 -30 Jan 2021)	OF RC	Jrs .
	Now	Cumulative	Now	Cumulative	Now	Cumulative	Now	Cumulative	Now	Cumulative	Now	Cumulative
SUBTOTAL	340	192,982	703	269,344	608	185,497	1,157	67,026	379	42,638	3,203	810,787
OFWs	298	164,809	538	202,319	526	152,834	1,091	60,758	306	31,789	2,759	663,169
Land-Based	212	107,064	521	144,699	370	85,101	400	35,036	149	10,607	1,652	382,507
Sea-Based	86	57,745	17	57,620	156	67,733	691	25,722	157	21,182	1,107	280,662
NON-OFWs	42	28,173	165	67,025	82	32,663	66	6,268	73	10,849	428	144,978
Deceased OFs[3]			16	2,640							16	2,640

							SEAFO	NIO .				
ROFs	MA	NILA(2)	(CEBU(2)	8	SUBIC _[2]	ВА	ATAAN(2)		VI-TAWI / BOANGA(2)	DAY	/AO(2)
	Now	Cumulative	Now	Cumulative	Now	Cumulative	Now	Cumulative	Now	Cumulative	Now	Cumulative
SUBTOTAL	-	47,412	-	119	-	438	-	697		1986		8
OFWs	-	47,412	-	119	-	438	-	697		1986		8
Sea-Based	_	47,412	-	119	-	438	-	697		1986	-	8

Sources: 1) OSS Report as of 30 January 2021, 2) BOQ Report No. 256 as of 31 January 2021, and 3) BOQ Report No. 199 re Deceased OFs as of 31 January 202

TESTING

					-	AIRPORTS						
ROFs			N	IAIA[1]			CLA	RK INTL.	MACTAN-	CEBU INTL.	GRAND TOTAL OF	
KOFS	Terr	ninal 1	Ter	minal 2	Te	rminal 3	AIF	RPORT[1]		ORT(1)	TESTED	ROFs
	Now	Cumulative	Now	Cumulative	Now	Cumulative	Now	Cumulative	Now	Cumulative	Now	Cumulative
SUBTOTAL	340	192,982	703	269,344	608	185,497	1,157	67,026	379	42,638	3,187	808,147
RT-PCR (Viral 1	Test)											
Conducted by PCG	287	170,019	546	209,418	551	161,402	-	67,026		42,638	1,384	699,169
Arranged by LMA	*	2,256		2,011			-			-	0	4,267
Arranged by Marikina LGU	25	20		27		44					0	91
Arranged by Pampanga LGU	- 5	905	1	1,743	2	590	20		5		1	3,238
Conducted by PAGSS / PADL	53	19,782	-	5	57	23,461	-	- 3		-	110	43,243
Conducted by PAL / Detoxicare			156	56,145	2	-	-			-	156	56,145
	-						SEAPO	RTS				
ROFs	MA	MANILA(2) CEBU(2)		EBU ₍₂₎	SUBIC _[2] BAT		BATAAN(2) TAWI-TAWI / ZAMBOANGA(2)			DAVAO _[2]		
	Now	Cumulative	Now	Cumulative	Now	Cumulative	Now	Cumulative	Now	Cumulative	Now	Cumulative
SUBTOTAL	-	47,412	-	119		438	-	697	-	1986	0	- 1
RT-PCR (Viral 1	Test)				and the second				THE REAL PROPERTY.	Water the second	The state of the s	
Conducted by PCG	-	47,412	-	119	-	438	-	697	5	1986	0	

Sources. 1) OSS Report as of 30 January 2021, and 2) BOQ Report No. 256 as of 31 January 202 Note: Figures from previous reports may differ due to data verification process.

QUARANTINE

		ROFs in TR	EATMENT	AND MONI	TORING	FACILITIES			ROFs in ACCOMMODATI	ON ESTABLISHMENTS (AEs)
No. of QFs	Confirm	ed Positive	Adn	nitted	Re	covered		Deaths	No. of AEs	NON-OFWs
20	Now	Cumulative	Now	Total	Now	Cumulative	Now	Cumulative		0.40
20	44	13,133	54	375	6	12,726		8	2	243

Sources: 1) BOQ report No. 256 as of 31 January 2021. Note: (Location Batangas Carryon Woods and Chateau Roy



PORRMC

Republic of the Philippines INTER-AGENCY TASK FORCE FOR THE MANAGEMENT OF EMERGING INFECTIOUS DISEASE NATIONAL TASK FORCE COVID19



Task Group on Management of Returning Overseas Filipinos

TG-MROF Daily Report as of 1 February2021

	M	ode of Transportati	ion
ROFs Assisted	Air (NAIA T2)	Land (PITX)[3]	Sea
thru their destination	Cumulative	Cumulative	
	224,062	178,510	
Iloilo (ILO)	45,116	Source. 1) OSS Report as of 30 Jan	nuary 20
Mactan-Cebu (CEB)	27,835	Note: Figures from previous reports	may dill
Laguindingan (CGY)	28,749		
Davao (DVO)	28,459	ASSIST	AN
Bacolod-Silay (BCD)	18,742		
General Santos (GES)	22,070		
Tacloban (TAC)	14,837		
Bohol-Panglao (TAG)	10,233		(Fr
Zamboanga (ZAM)	12,057		
Butuan (BXU)	8,886		(Fre
Dumaguete (DGT)	5,010	**************************************	
Puerto Princesa (PPS)	2,000		(Fre
Legazpi (LGP)	68		Assi

GRAND TOTAL Land (PITX)[3] Sea (N. HARBOR)[2] Cumulative Cumulativa 178,510 476,751 74,179 Source. 1) OSS Report as of 30 January 2021, 2) DOTR-PCG Report as of 29 January 2021 and 3) One-Sto,

ASSISTANCE

late: Figures from previous reports may differ due data verification process

KINDS	OFWs	
Hatid - Sundo	269,495	
(Free transportation from ports to hotel and vice-versa)	209,495	
OFW Kalinga	274.856	
(Free food and accomodation to stranded OFW returnees)	274,000	
Tulong Marino	7,123	
(Free food packs for locally stranded seafarers)	7,123	
Assistance to stranded OFWs in the Regions	10 107	
(Provided with food, accommodation and transportation)	19,467	

rce: OWWA Monitoring Reports as of 23 Nov

Remains of DECEASED OFs

COUNTRY OF REGION			CAUSE OF DEATH	
COUNTRY	NOW	CUMULATIVE		CUMULATIVE
TOTAL	16	2,640		2,640
Saudi Arabia	0	798	COVID-19	349
USA	0	285	NON-COVID-19	2,291
United Arab Emirates	0	142		
Qatar	0	67		
Kuwait	0	51		
Others	16	1,297		

Others

Source: BOQ Report No. 199 re Deceased OFs as of 31 January 2021
Note: Figures from previous reports may differ due data verification proc

Returning Filipinos from SABAH

Total No of Filipinos From Sabah from Sabah for Transfer (per letter from Sabah dated 09 June 2020)	Total No of Filipinos from Sabah Transferred (as of 01 September 2020)	Remaining No of Filipines in Sabah for Transfer (as of 01 September) 3,337	
5,300	1,963		
ватсн	DATE OF TRANSFER	TOTAL NO. OF RETURNEES	
First Batch	July 03, 2020	394	
Second Batch	July 28, 2020	390	
Third Batch	August 12,2020	400	
Fourth Batch	August 27, 2020	379	
Fifth Batch	September 23,2020	400	
	Total	1,963	

Source: TG-MROF Secretariat as of 30 September 2020 (5th batch of REFs arrived on 24 September 2020)
Note: Figures from previous reports may differ due data verification process.

Red Flagged Countries

Country	Period	Country	Period
Australia	Dec. 29,2020	Pakistan	Dec. 29,2020- Jan.31,2021
Canada		Jamaica	
Denmark		Luxembourg	
France		Oman	
Germany		PR China	
Hongkong		USA	January 2- 31,2021
Iceland		Singapore	January 8-31, 2021
Ireland		Brazil	
Israel		Finland	
Italy		India	
Japan		Jordan	
Lebanon		Norway	
Netherlands		Portugal	
South Korea		Austria	January 10-31, 2021
South Africa		UK	Dec. 22,2020-Jan. 31,2021
Spain		UAE	January 17-31,2021
Sweden		Hungary	
Switzerland			

Source: Memo from the E.S., OP dated Jan 5, 8,12 and 15 2021

MS. JAMELAFKARL JOSE MR. MARVIN T MANZANO DIR. BERNARDO RAFAELYTO R ALEJANDRO IV, CESO IV Officer Head A	Prepared by:	Reviewed by:	Approved by:
- //-	Liver	May	- Ti
Duty & faff / Officer Head Adv		MR. MARVIN T MANZANO	DIR. BERNARDO RAFAELITO R ALEJANDRO IV, CESO IV
	Duty & faff	Officer	Head A

Republic of the Philippines Inter-Agency Task Force FOR THE MANAGEMENT OF EMERGENCY INFECTIOUS DISEASE NATIONAL TASK FORCE COVID-19

Task Group on Management of Returning Overseas Filipinos

NARRATIVE REPORT 1 February 2021

ACTIONS TAKEN: Management of Returning Overseas Filipinos (MROF)

The Task Group on Management of Returning Overseas Filipinos (TG-MROF) was created by the National Incident Command-National Task Force COVID 19 to solely cater to the medical and social needs of Returning Overseas Filipinos (ROFs). The TG-MROF in coordination with various government agencies, private entities, and other task groups created to response with the prevailing crisis, regional task units, and local government agencies that are task to facilitate the safe return of the ROFs back to their home provinces.

Members: DND, DOTr, DOLE, DILG, DFA, DOT, DSWD, DOH, OCD, OWWA, BOQ, CAAP, MARINA, PCG, PNP and AFP

ARRIVALS: As of 30 January 2021, a total of <u>810,787</u> Returning Overseas Filipinos (ROFs) arrived at the NAIA Terminals 1, 2, and 3, Clark International Airport, Mactan-Cebu International Airport, South Harbor, Subic, Bataan, and Zamboanga Port. Of which, <u>382,507</u> are land-based OFWs,218 <u>280,662</u> are sea-based OFWs and <u>144,978</u> are Non-OFWs.

A total of $\underline{2,640}$ deceased OFs had arrived in the country from 01 July – 31 January 2021. Of which, $\underline{345}$ died due to COVID-19.

TESTING: As of 30 January 2021, a total of <u>808,147</u> ROFs were tested thru RT-PCR.

QUARANTINE: As of 31 January 2021, a total of <u>13,133</u> ROFs were confirmed positive with COVID-19. Of which, <u>375</u> are admitted at <u>20</u> quarantine facilities, <u>12,726</u> were able to recover and <u>8</u> died.

As of 31 December 2020, a total of **243** Non-OFWs under quarantine in **2** Accommodation Establishments (AEs) in Batangas.

DEPARTURES: As of 30 January 2021, TG-MROF was able to assist <u>476, 751</u> ROFs back to their home provinces. Of which, <u>224,062</u> were assisted by land, <u>218,215</u> by air, and <u>74,179</u> by sea.

ASSISTANCE: As of 23 November 2020, a total of <u>570,941</u> OFWs were assisted thru OWWA. Of which, <u>269,495</u> were assisted through the "Hatid-sundo" Program, <u>274,856</u> through the "OFW Kalinga" Program, <u>7,123</u> were assisted through the "Tulong Marino" Program and <u>19,467</u> assistances to stranded OFWs in the region.

RETURNING FILIPINOS (REFs) from SABAH: As of 23 September 2020, a total of <u>1,963</u> REFs from Sabah arrived in the country and were assisted to go back in their home provinces.

TRAVEL BANNED COUNTRIES: As of 15 January 2021, Philippines bans entry by foreign nationals from **35 countries** due to concerns over COVID-19 variant.

Prepared by:

Reviewed by:

MS. JAMELAH KAY L JOSE

outy Staff

MR MARVIN T. MANZANO

Officer

Approved by:

DIR. BERNARDO RAFAELITO R. ALEJANDRO IV, CESO IV

Head M